



2017-2018 COLORADO AVALANCHE

# MEDIA GUIDE





Milan Hejduk will have his jersey number retired on January 6, 2018 prior to the Avalanche's game against the Minnesota Wild.

# TABLE OF CONTENTS

Table of Contents.....	1
Hockey Hall of Fame.....	2

## THE COLORADO AVALANCHE

Avalanche Directory.....	4-5
E. Stanley Kroenke.....	6-7
Josh Kroenke.....	8
Joe Sakic.....	9
Craig Billington / Chris MacFarland.....	10
Avalanche Staff.....	11-12

## AVALANCHE COACHING STAFF

Jared Bednar.....	14-15
Assistant Coaches.....	16-18

## AVALANCHE PLAYERS

Sven Andrighetto.....	20-21
Mark Barberio.....	22-23
Tyson Barrie.....	24-27
Jonathan Bernier.....	28-29
Chris Bigras.....	30-31
Joe Colborne.....	32-33
Blake Comeau.....	34-35
J.T. Compher.....	36-37
Matt Duchene.....	38-41
A.J. Greer.....	42-43
Erik Johnson.....	44-47
Tyson Jost.....	48-49
Gabriel Landeskog.....	50-53
Anton Lindholm.....	54-55
Nathan MacKinnon.....	56-59
Andrei Mironov.....	60-61
Matt Nieto.....	62-63
Mikko Rantanen.....	64-65
Carl Soderberg.....	66-67
Semyon Varlamov.....	68-71
Colin Wilson.....	72-73
Nail Yakupov.....	74-75
Nikita Zadorov.....	76-77
The Last Time It Happened.....	78

## AVALANCHE SYSTEM

Avalanche Organizational Roster.....	80-81
System Players.....	82-106

## MINOR LEAGUE AFFILIATES

San Antonio Rampage (AHL).....	108-109
Colorado Eagles (ECHL).....	110

## 2016-2017 SEASON RECAP

Regular Season Standings.....	112
Season Notes.....	113
Team Game-by-Game Summary.....	114-115
Scoring Summary.....	116
Season Breakdown.....	117-118
Transactions.....	119
Injuries.....	120

## 2017-2018 MEDIA GUIDE CREDITS

The 2017-18 Colorado Avalanche Media Guide was written and edited by Brendan McNicholas, along with Danielle Bernstein. Editorial and writing assistance provided by Ron Krabbenbauer, as well as Miranda Einhorn and Erin Hodges. Design and layout by Joey Maestas, Sara True and Brendan McNicholas. Art direction by Ryan Hanke. Photographers include Michael Martin, Tim DeFrisco, Getty Images, Hockey Hall of Fame, USA Hockey, Montreal Canadiens and Andy Devlin. The book was printed by Henry Wurst, Inc, Denver, Colorado. Statistics provided by the National Hockey League, Elias Sports Bureau and STATS Inc. Special thanks to Bob Waterman and Randy Robles of the Elias Sports Bureau, Benny Ercolani of the NHL and Dan Diamond. The information contained in this publication was compiled by the Colorado Avalanche Communications Department. Any commercial use of this information in whole or in part is prohibited without the prior written consent of the Colorado Avalanche Hockey Club. All NHL and team logos within are the property of NHL Enterprises and the respective teams and may not be reproduced commercially without the prior written consent of NHL Enterprises.

All information as of Sept. 8, 2017.  
Copyright © 2017-2018 - All Rights Reserved

Player Game-by-Game.....	121-128
Season Highs & Lows.....	129-132

## FRANCHISE RECORD BOOK

All-Time Record.....	134-136
Attendance.....	137
Head Coaches.....	138
GM's, Asst Coaches, Captains.....	139
Franchise Leaders.....	140
Single-Season Leaders.....	141-142
Year-by-Year Leaders.....	142-144
Scoring Streaks.....	145
Hat Tricks.....	146-148
Penalty Shots.....	149-150
Team Records.....	151-153
Winning / Losing Streaks.....	154
Individual Franchise Records.....	155-157
Power Play/Penalty Kill.....	158
All-Time Scoring Leaders.....	159-165
All-Time Goaltenders.....	166
Overtime Results.....	167-169
Shootouts.....	170-174
Franchise Awards.....	175
Olympics.....	176
All-Star Games.....	177
Retired Numbers.....	178-180
All-Time Roster.....	181-183
Sweater Numbers.....	184-186
Draft Selections.....	187-190
Year-by-Year Player Statistics.....	191-203
Year-by-Year Team Statistics.....	204-216
All-Time Record vs. Opponents.....	217-218

## PLAYOFF RECORD BOOK

1996 Stanley Cup.....	220
2001 Stanley Cup.....	221
All-Time Playoff Record.....	222
Franchise Playoff Records.....	223-224
Franchise Playoff Records, Individual.....	225
Franchise Playoff Leaders.....	226
Single Season Playoff Leaders.....	227
All-Time Playoff Scoring Leaders.....	228-230
Year-by-Year Playoff Results.....	231-232


## MISCELLANEOUS

Media Information.....	234
Avalanche Broadcast Team.....	235
KSE Executive Staff / Mission Statement.....	236
Pepsi Center Map.....	237
Avalanche in the Community.....	237
2017-2018 Season Schedule.....	238

ANDREYCHUK

SELANNE

KARIYA



CONGRATULATIONS  
CLASS OF 2017



# **COLORADO AVALANCHE**



## COLORADO AVALANCHE HOCKEY CLUB

Pepsi Center | 1000 Chopper Circle | Denver, CO 80204 | 303/405-1100 | F: 303/893-0614  
 www.coloradoavalanche.com | Twitter: @Avalanche | facebook.com/coloradoavalanche | Instagram.com/ColoradoAvalanche

### EXECUTIVE STAFF

Owner/Chairman, Kroenke Sports & Entertainment, LLC.....	E. Stanley Kroenke
President & Governor .....	Josh Kroenke
Exec. VP/General Manager/Alternate Governor.....	Joe Sakic
Assistant General Manager .....	Craig Billington
Assistant General Manager .....	Chris MacFarland
Vice President of Hockey Administration .....	Charlotte Grahame

### COACHING STAFF

Head Coach.....	Jared Bednar
Assistant Coach.....	Ray Bennett
Assistant Coach.....	Nolan Pratt
Goaltending Coach.....	Jussi Parkkila
Video Coach.....	Brett Heimlich

### MEDICAL STAFF

Head Athletic Trainer .....	Matthew Sokolowski
Assistant Athletic Trainer/Physical Therapist.....	Scott Woodward
Assistant Medical Trainer .....	Dustin Hibdon

### EQUIPMENT STAFF

Head Equipment Manager .....	Mark Miller
Assistant Equipment Manager.....	Cliff Halstead
Assistant Equipment Manager.....	Brad Lewkow
Inventory Manager.....	Wayne Flemming

### STRENGTH & CONDITIONING/MASSAGE STAFF

Strength & Conditioning Coach .....	Casey Bond
Massage Therapist.....	Gregorio Pradera

### PRO SCOUTING STAFF

Director, Reserve List Scouting .....	Brad Smith
Sr. Pro Scout.....	Garth Joy
Pro Scout.....	Mike Battaglia
Pro Scout.....	Dan Laperriere
Pro Scout.....	Terry Martin
Pro Scout (Europe).....	Miroslav Zalesak
Hockey Analyst.....	Arik Parnass

### AMATEUR SCOUTING STAFF

Director of Amateur Scouting .....	Alan Hepple
Head, European Scouting.....	Joni Lehto
Scout.....	Anton Edlund
Scout.....	John Funk
Scout.....	Wade Klippenstein
Scout.....	Jerome Mesonero
Scout.....	Don Paarup
Scout.....	Norm Robert
Scout.....	Neil Shea
Scout.....	Lyle Wingert

### PLAYER DEVELOPMENT STAFF

Director of Player Development.....	David Oliver
Development Consultant .....	Brett Clark
Development Consultant .....	Brian Willisie
Skating Coach.....	Tracy Tutton

### COMMUNICATIONS/TEAM SERVICES/WEBSITE STAFF

Senior VP, Communications & Team Services.....	Jean Martineau
Executive Director of Media Services .....	Brendan McNicholas
Director, Team Services & Immigration.....	Erin DeGraff
Website Coordinator .....	Ron Knabenbauer
Media Relations Assistant .....	Danielle Bernstein

# AVALANCHE DIRECTORY

## SAN ANTONIO RAMPAGE (AHL AFFILIATE)

Head Coach .....	Eric Veilleux
Assistant Coach .....	Randy Ladouceur
Goaltending Coach .....	Jean-Ian Filiatrault
Business/Video Coordinator .....	Steven Petrovek
Head Athletic Trainer .....	Brent Woodside
Strength & Conditioning Coach .....	Tim Martin
Head Equipment Manager .....	Steven Passineau
Assistant Equipment Manager .....	Jack Markwardt

## TEAM INFORMATION

Team Colors .....	Burgundy, Silver, Blue and Black
Team Founded .....	1979 Quebec Nordiques – Relocated to Colorado 1995
Home Ice .....	Pepsi Center (17,809)
Practice Facility .....	South Suburban Family Sports Center
Minor League Affiliate .....	San Antonio Rampage (AHL), Colorado Eagles (ECHL)
Television Outlet .....	Altitude Sports & Entertainment Network
Radio .....	Altitude Radio Network (flagship: Altitude Sports Radio 950 AM)





## E. STANLEY KROENKE

OWNER/CHAIRMAN, KROENKE SPORTS & ENTERTAINMENT, LLC

Mr. E. Stanley Kroenke became owner of the Colorado Avalanche on July 6, 2000. Under Kroenke's ownership, the Avalanche has won a Stanley Cup (2001), captured four division championships (2000-03, 2013-14), won the Presidents' Trophy (2001) and hosted the NHL All-Star Game (2001). During his first five years, the Avalanche sold out every home game and went on to post an NHL-record 487 consecutive game sellout streak.

In the summer of 2013, Kroenke oversaw the elevation of Josh Kroenke to team President. Josh Kroenke then appointed Joe Sakic as head of hockey operations. The Avalanche went on to tie a franchise record with 52 wins and finish third in the NHL with 112 points en route to winning the 2014 Central Division championship.

The 2015-16 season featured yet another landmark event under Kroenke's ownership with the Avalanche hosting the Coors Light NHL Stadium Series outdoor game on Feb. 27, 2016 at Coors Field. More than 50,000 fans attended the first-ever NHL outdoor game in the Mile High City between the Avalanche and Red Wings.

Off the ice, one of Kroenke's primary focuses has been the Colorado community. More than \$16 million in contributions have been made to Colorado charities through Kroenke Sports Charities and the Colorado Avalanche and Denver Nuggets Community Funds. The Avalanche continues to be a strong supporter of youth hockey in the State of Colorado through initiatives such as donating all game program sales to youth hockey teams and sponsoring the Quebec Pee Wee Qualifier Tournament.

The Denver Nuggets, also under Kroenke's direct ownership, were one of only two NBA teams to make the playoffs in all 10 seasons from 2003 through 2013, including a run to the 2009 Western Conference Finals. The Nuggets hosted the NBA All-Star Game in 2005.

Denver-based Kroenke Sports & Entertainment owns Major League Soccer's Colorado Rapids and the National Lacrosse League's Colorado Mammoth. The Rapids hosted the MLS All-Star Game in 2007 and 2015 and won the MLS Cup Championship in 2010. The Mammoth has been a playoff participant in 14 of its 15 seasons and won the NLL championship in 2006. The Mammoth also hosted the NLL All-Star Game in 2004 and 2009.

In June 2011, Kroenke became the majority shareholder of Arsenal FC, the storied English Premier League football club. The St. Louis Rams (now the Los Angeles Rams) won the Super Bowl in 2000 while Mr. Kroenke was a co-owner; he became the team's principal owner in August 2010.

Overall, the Avalanche, Nuggets, Rapids and Mammoth have made 39 playoff appearances, won three league championships and hosted five All-Star Games since 2000-01. Arsenal won the 2014, 2015 and 2017 FA Cup and qualified for the Champions League in 19 consecutive seasons from 1998-99 to 2015-16, the second longest run ever.

In addition to his success as a team owner, Kroenke has been a pioneer in television programming. In September 2004, Kroenke launched Altitude Sports & Entertainment, a 24-hour regional television network that is the broadcast home for the Avalanche, Nuggets, Mammoth and Rapids. Altitude also airs professional, collegiate and high school sporting events throughout the Rocky Mountain region. KSE expanded its media position in 2013 with the acquisition of Outdoor Channel. The independent cable network is received by nearly 40 million U.S. households, making it the largest outdoor TV footprint in the country. In 2014 KSE added to its outdoor media holdings with the acquisition of Sportsman Channel, which reaches more than 36 million U.S. households, along with a number of well-known outdoor enthusiast print and digital publications. KSE also owns World Fishing Network.

On Dec. 31, 2015, KSE announced the acquisition of three Denver FM radio stations, KIMN-FM (Mix 100.3), KXKL-FM (Kool 105), and KWOF-FM (92.5 the Wolf). KSE also acquired 950AM, now known as Altitude Sports Radio, the radio broadcast home for the Avalanche, Nuggets, Mammoth and Rapids. The Pepsi Center, a KSE-owned facility and the largest indoor arena, event center and concert venue in Colorado, is the home arena for the Avalanche, Nuggets and Mammoth, seating 17,809 fans for hockey and 19,520 for basketball.

On April 7, 2007, KSE opened Dick's Sporting Goods Park, one of the largest soccer-specific complexes in the



## EXECUTIVE STAFF

world. The state-of-the-art sports facility sits on more than 160 acres in Commerce City, CO, and holds 18,000 fans for field sports and up to 27,000 for concerts. KSE also owns the Paramount Theatre, a historic landmark in downtown Denver, and through Peak Entertainment, LLC, a joint venture between KSE and AEG Live Rocky Mountains, co-manages 1STBANK Center in Broomfield, CO, a multi-use arena accommodating up to 6,500 people for a variety of events. Pepsi Center, Dick's Sporting Goods Park, the Paramount Theatre and 1STBANK Center are home to more than 300 events annually, including world renowned acts such as Garth Brooks, U2, Madonna, Taylor Swift, Phish, Aerosmith and Bruce Springsteen.

Kroenke's enthusiasm and vision ensure that Denver will continue to be the top entertainment destination in the Rocky Mountain region for generations to come. Local media outlets have consistently named Kroenke one of the most significant people in the Denver arts and entertainment community, saying "no other person entertains more people more often."

Kroenke is chairman and owner of The Kroenke Group, a private real estate investment and development company with properties located throughout the United States and Canada. Over the past four decades, he has built a reputation as one of the nation's leading real estate developers.

A member of the Missouri Sports Hall of Fame Kroenke holds undergraduate and graduate degrees from the University of Missouri. In addition to their son Josh, who is also President and Governor of the Nuggets, Stan and his wife, Ann, have a daughter, Whitney, an award-winning documentary film producer.





## JOSH KROENKE

### PRESIDENT & GOVERNOR

Josh Kroenke was named Team President of the Avalanche on May 10, 2013. Prior to being named President, Kroenke spent four seasons as Governor of the Avalanche, working closely with the organization and representing the Avalanche at NHL ownership meetings.

Following his appointment, Kroenke named Joe Sakic as head of hockey operations, giving Sakic the responsibility of overseeing all hockey-related decisions. In Kroenke's first season as President, the Avalanche tied a franchise record with 52 wins and won the Central Division championship.

This upcoming season, the Avalanche was selected by the NHL to participate in the 2017 SAP NHL Global Series, which features a pair of regular-season games against the Ottawa Senators in Stockholm, Sweden, on Nov. 10-11.

Kroenke, in conjunction with the National Hockey League, was instrumental in bringing the 2016 Coors Light NHL Stadium Series Game to Denver. The historic event saw 50,095 fans attend the first-ever NHL outdoor game in the Mile High City between the Avalanche and Red Wings. The night before, 43,000 fans were in attendance for the Avalanche-Red Wings Alumni Game, a memorable contest that featured 12 Hall of Famers. The Stadium Series Game was the headline event of the Avalanche's 20th Anniversary Season in Denver, a year-long celebration that included the unveiling of the 20th Anniversary Team.

In addition to his responsibilities with the Avalanche, Kroenke, 37, serves as President and Governor of the NBA's Denver Nuggets. Over the past seven years as Team President, Kroenke has been involved in every aspect of the Nuggets' day-to-day operations and helped them to a franchise-record 57 wins during the 2012-13 campaign. This season will mark his 11th overall with the team's front office.

In 2014, Kroenke was named to the SportsBusiness Daily's prestigious "Forty Under 40" list. The annual list honors the most promising young executives in sports business under the age of 40.

Athletic competition has always been a passion for Kroenke, who attended the University of Missouri on a basketball scholarship. He was a contributor during Missouri's trip to the Elite Eight as a sophomore in 2002, and he earned Academic All-Big XII First Team honors while serving as team captain during his junior and senior seasons. After graduating with a degree in financial management, Kroenke completed a six-month internship with the NBA's League Office, working in their Player Development Department. Upon finishing his internship, Kroenke worked as an analyst and underwriter for Lehman Brothers in their Global Real Estate Group, where he assisted with the securitization of numerous commercial real estate transactions.

Aside from his duties with the Avalanche and Nuggets, Kroenke serves as an Alternate Governor for the Colorado Rapids (Major League Soccer) and on the Board of Directors for Arsenal Football Club (English Premier League) in London. Kroenke is an active supporter of Kroenke Sports Charities, which provides programs and support to assist, encourage, and enrich the lives of those in need. He is also involved in several other charitable endeavors, including the Todd Peglow Memorial Scholarship Fund at the University of Missouri. In addition, he is a major supporter of the Playing For Change Foundation, which was co-founded by his sister, Whitney, and benefits children worldwide by building schools that specialize in teaching music and arts. He currently serves on the Board of Strategic Development for the Trulaske College of Business at the University of Missouri.



### JOE SAKIC

EXECUTIVE VICE PRESIDENT/GENERAL MANAGER/  
ALTERNATE GOVERNOR

Former Avalanche captain Joe Sakic begins his fifth season as Executive Vice President of Hockey Operations, his seventh year overall in the organization's front office. He was named to his current position on May 10, 2013.

Prior to assuming his present role, Sakic, 48, spent two years as the club's Executive Advisor/Alternate Governor, a position he was hired for on March 25, 2011.

Under Sakic's leadership, the Avalanche has continued to become a younger team through the NHL Draft, where Colorado selected forwards Mikko Rantanen (No. 10 overall in 2015), Tyson Jost (No. 10 overall in 2016) and defenseman Cale Makar (No. 4 overall in 2017) with its last three first-round picks. Rantanen led the Avs with 20 goals during his rookie campaign in 2016-17, tying for fifth among the league's first-year players. Jost joined the Avalanche following his freshman season at North Dakota and played the final six games of the season with Colorado, notching his first NHL goal on April 6 vs. Minnesota. Makar was the top-ranked North American defenseman in NHL Central Scouting's final rankings for the 2017 draft.

In Sakic's first season of overseeing all hockey-related decisions, the Avalanche won the 2013-14 Central Division championship and tied a franchise record with 52 wins. Colorado took home three trophies at the 2014 NHL Awards, tying Boston for the most of any team.

Sakic announced his retirement from the game of hockey on July 9, 2009, following a career that spanned 20 seasons and 1,378 games with the same organization. He wore the 'C' as team captain for 16 consecutive seasons (17 seasons overall), making him the second-longest serving captain in NHL history. Sakic led the Avalanche to two Stanley Cup titles (1996, 2001), which included the city of Denver's first major professional sports championship in 1996. The Burnaby, B.C., native captured the franchise's first Hart Trophy as league MVP in 2001, won the Conn Smythe Trophy as playoff MVP in 1996, earned the Lester B. Pearson Award (NHLPA MVP) and Lady Byng Trophy (sportsmanship) in 2001 and was named to the NHL's First All-Star Team on three occasions (2001, 2002 and 2004).

Sakic was elected to the Hockey Hall of Fame in 2012, his first year of eligibility. The only player who spent his entire career with the Avalanche organization to achieve that honor, Sakic was officially inducted into the Hockey Hall of Fame on Nov. 12, 2012.

Sakic retired as the eighth-highest scorer in NHL history with 1,641 career points. He ranked seventh all-time in both playoff goals (84) and playoff points (188-tied), and still holds the NHL record with eight postseason overtime goals.

Selected by the Quebec Nordiques in the first round (15th overall) of the 1987 Entry Draft, Sakic is the franchise's all-time leader in nearly every statistical category. With Sakic as team captain, the Avalanche/Nordiques captured an NHL-record nine consecutive division championships from 1995 to 2003. In addition to its two Stanley Cup titles, the Avalanche also won two Presidents' Trophies and made six appearances in the Western Conference Finals during that time span.

Sakic's No. 19 jersey was retired by the Avalanche during a pre-game ceremony on Oct. 1, 2009.

Joe and his wife, Debbie, have three children: Mitchell and twins Chase and Kamryn. The Sakics are active with the Food Bank of the Rockies charity, and Joe hosts his own charity golf tournament to benefit the Food Bank every summer in Denver. Sakic was awarded the 2007 NHL Foundation Player Award in recognition of his commitment and service to charities in his community.



## **CRAIG BILLINGTON**

### ASSISTANT GENERAL MANAGER

Craig Billington begins his 16th year with the Avalanche's front office and his fifth as Assistant General Manager. He primarily works with the organization's minor league affiliates, the San Antonio Rampage of the American Hockey League and the Colorado Eagles of the ECHL.

Billington manages the team's rookie camp each year and in 2016, he oversaw Colorado's inaugural Rookie Showcase, a three-day tournament that included the Anaheim Ducks and San Jose Sharks at the Ice Centre at the Promenade in Westminster, Colorado.

Prior to assuming this current role, Billington, 51, most recently held the title of Vice President of Player Development/Minor League Operations. The London, Ontario native started as the club's goaltending consultant before being named Director of Player Development. He added the title of vice president in the summer of 2008 and was named to his current role on June 24, 2013.

The former netminder enjoyed a 15-year playing career in the NHL, compiling a 110-149-31 record in 332 appearances. He spent three years with the Avalanche from 1996-97 to 1998-99, where he still ranks fourth in franchise history in career goals-against average (2.61) and fifth in save percentage (.910).

Billington was New Jersey's second choice (23rd overall) in the 1984 Entry Draft. He played two full seasons with New Jersey in 1991-92 and 1992-93 before joining the Ottawa Senators. In 1993, Billington was selected to play in the NHL All-Star Game. He also spent time with Boston and finished his career with the Washington Capitals.

Billington played in two world junior championships and backstopped Canada to the gold medal at the 1985 IIHF World Junior Championship in Finland.

Craig resides in Denver with his family.



## **CHRIS MacFARLAND**

### ASSISTANT GENERAL MANAGER

Chris MacFarland was hired by the Colorado Avalanche on May 21, 2015 and begins his third season as Assistant General Manager.

MacFarland, 47, works closely with Executive Vice President/General Manager Joe Sakic regarding all hockey-related matters.

A member of Columbus Blue Jackets' hockey operations department for 16 years, MacFarland most recently assisted the team in scouting at the professional and amateur level, player contract research and negotiations, salary cap management and arbitration, collective bargaining agreement administration, budgeting and team scheduling issues. He also served as a liaison to the National Hockey League regarding matters pertaining to the collective bargaining agreement and oversaw the hockey operations efforts of the Blue Jackets' minor-league affiliates.

MacFarland joined Columbus prior to the 1999-00 NHL campaign and served as the club's manager of hockey operations from 2001-07 before being promoted to assistant to the general manager in July 2007. He moved to the position of assistant general manager a year later in July 2008.

Born on March 28, 1970, in the Bronx, New York, he played college hockey at Pace University where he received a bachelor's degree in business in 1992 and later graduated from the university's law school in 1998.

He began his career on the business side of the sport as an intern in the National Hockey League's New York office from 1993-94 and worked in the NHL Productions office while attending law school.

Chris and his wife, Chandra, have three sons, Jake, Gavin and Sawyer, and a daughter, Cara.

# AVALANCHE STAFF



**MIKE BATTAGLIA**  
PRO SCOUT



**DANIELLE BERNSTEIN**  
MEDIA RELATIONS ASSISTANT



**CASEY BOND**  
STRENGTH & CONDITIONING  
COACH



**BRETT CLARK**  
DEVELOPMENT CONSULTANT



**ERIN DeGRAFF**  
DIRECTOR OF TEAM SERVICES &  
IMMIGRATION



**ANTON EDLUND**  
SCOUT



**WAYNE FLEMING**  
INVENTORY MANAGER



**JOHN FUNK**  
SCOUT



**CHARLOTTE GRAHAME**  
VICE PRESIDENT OF HOCKEY  
ADMINISTRATION



**CLIFF HALSTEAD**  
ASSISTANT EQUIPMENT MANAGER



**ALAN HEPPLE**  
DIRECTOR OF  
AMATEUR SCOUTING



**DUSTY HIBDON**  
ASSISTANT MEDICAL TRAINER



**GARTH JOY**  
SR. PRO SCOUT



**WADE KLIPPENSTEIN**  
SCOUT



**RON KNABENBAUER**  
WEBSITE COORDINATOR



**DAN LAPERRIERE**  
PRO SCOUT



**JONI LEHTO**  
HEAD, EUROPEAN SCOUTING



**BRAD LEWKOW**  
ASSISTANT EQUIPMENT MANAGER



**TERRY MARTIN**  
PRO SCOUT



**JEAN MARTINEAU**  
SR. VP, COMMUNICATIONS &  
BUSINESS OPERATIONS

## AVALANCHE STAFF



**BRENDAN McNICOLAS**  
EXECUTIVE DIRECTOR OF  
MEDIA SERVICES



**JEROME MESONERO**  
SCOUT



**MARK MILLER**  
HEAD EQUIPMENT MANAGER



**DAVID OLIVER**  
DIRECTOR OF PLAYER  
DEVELOPMENT



**DON PAARUP**  
SCOUT



**ARIK PARNASS**  
HOCKEY ANALYST



**GREGORIO PRADERA**  
MASSAGE THERAPIST



**NORM ROBERT**  
SCOUT



**NEIL SHEA**  
SCOUT



**BRAD SMITH**  
DIRECTOR, RESERVE LIST SCOUTING



**MATTHEW SOKOLOWSKI**  
HEAD ATHLETIC TRAINER



**TRACY TUTTON**  
SKATING COACH



**BRIAN WILLISIE**  
DEVELOPMENT CONSULTANT



**LYLE WINGERT**  
SCOUT



**SCOTT WOODWARD**  
ASSISTANT ATHLETIC TRAINER/  
PHYSICAL THERAPIST



**MIROSLAV ZALESAK**  
PRO SCOUT (EUROPE)



# COACHING STAFF





## JARED BEDNAR

HEAD COACH

Jared Bednar enters his second season as head coach of the Avalanche after being hired on Aug. 25, 2016. He is the seventh head coach in Avalanche history and the 15th in the history of the franchise.

The 2016-17 campaign was the first as an NHL coach for Bednar, 45, who has spent 15 seasons coaching professional hockey, seven of which have been as a head coach. He owns a 273-214-46 (.555) record, which includes four seasons in the AHL and two in the ECHL.

Prior to joining the Avalanche organization, Bednar guided the Columbus Blue Jackets' American Hockey League affiliate, the Lake Erie Monsters, to the 2016 Calder Cup as AHL champions. The Monsters finished second in the Central Division with a 43-22-6-5 record (97 points) and then proceeded to go 15-2 during the postseason, sweeping both the Western Conference Final and Calder Cup Final.

Bednar served as the head coach of the Blue Jackets' previous AHL affiliate, the Springfield Falcons, in 2014-15 and also spent two seasons as the head coach of the AHL's Peoria Rivermen from 2010-12.

Bednar began his coaching career as an assistant with the South Carolina Stingrays of the ECHL in 2002-03. He took over the Stingrays' head coaching job in 2007-08 and in his second season led South Carolina to the 2009 Kelly Cup as ECHL champions. He posted a .654 winning percentage (89-45-9) in two years as an ECHL head coach.

The Yorkton, Saskatchewan, native was an assistant coach in the AHL with Abbotsford in 2009-10 and later served two seasons as an assistant with Springfield from 2012-14.

Bednar played nine seasons of professional hockey, a career that spanned parts of six seasons in the ECHL with the Huntington Blizzard and South Carolina Stingrays (1993-2002), parts of three seasons in the AHL with the St. John's Maple Leafs and Rochester Americans (1996-2000), and one season in the IHL with the Grand Rapids Griffins in 1998-99. The defenseman was part of two Kelly Cup championship teams as a player, 1997 and 2001 with South Carolina. Prior to turning pro, Bednar spent three seasons in the Western Hockey League from 1990-93, competing with the Saskatoon Blades, Spokane Chiefs, Medicine Hat Tigers and Prince Albert Raiders.

Jared and his wife, Susan, have a son, Kruz (17) and a daughter, Savega (12).



# COACHING STAFF

## BEDNAR'S NHL COACHING RECORD

Year	Team	LGE	REGULAR SEASON							Div	PLAYOFFS			
			GP	W	L	OL	SL	PTS	W%		GP	W	L	Playoff Result
2016-17	Colorado	NHL	82	22	54	2	2	48	.293	7th/Central	-	-	-	---
<b>Totals</b>			<b>82</b>	<b>22</b>	<b>54</b>	<b>2</b>	<b>2</b>	<b>48</b>	<b>.293</b>		-	-	-	---

## BEDNAR'S MINOR LEAGUE COACHING RECORD

Year	Team	LGE	REGULAR SEASON							Div	PLAYOFFS			
			GP	W	L	OL	SL	PTS	W%		GP	W	L	Playoff Result
2007-08	South Carolina	ECHL	72	47	22	2	1	97	.674	2nd/South	20	10	10	Lost Conf. Final
2008-09	South Carolina	ECHL	71	42	23	2	4	90	.634	2nd/South	23	16	7	Won Kelly Cup
2010-11	Peoria	AHL	80	42	30	3	5	92	.575	3rd/West	4	0	4	Lost 1st round
2011-12	Peoria	AHL	76	39	33	2	2	82	.539	4th/Midwest	-	-	-	---
2014-15	Springfield	AHL	76	38	28	8	2	86	.566	3rd/NE	-	-	-	---
2015-16	Lake Erie	AHL	76	43	22	6	5	97	.638	2nd/Central	17	15	2	Won Calder Cup
<b>Professional Totals</b>			<b>451</b>	<b>251</b>	<b>158</b>	<b>23</b>	<b>19</b>	<b>544</b>	<b>.603</b>		<b>64</b>	<b>41</b>	<b>23</b>	<b>.641</b>
<b>AHL Totals</b>			<b>308</b>	<b>162</b>	<b>113</b>	<b>19</b>	<b>14</b>	<b>357</b>	<b>.580</b>		<b>21</b>	<b>15</b>	<b>6</b>	<b>.714</b>
<b>ECHL Totals</b>			<b>143</b>	<b>89</b>	<b>45</b>	<b>4</b>	<b>5</b>	<b>187</b>	<b>.654</b>		<b>43</b>	<b>26</b>	<b>17</b>	<b>.605</b>

## BEDNAR'S CAREER PLAYING STATISTICS

Season	Team	Lge	REGULAR SEASON						PIM	PLAYOFFS				
			GP	G	A	Pts	PIM	GP		G	A	Pts	PIM	
1990-91	Saskatoon	WHL	28	1	5	6	30		-	-	-	-	-	
1991-92	Spokane	WHL	62	7	17	24	200		7	2	1	3	9	
1992-93	Spokane	WHL	16	2	14	16	62		-	-	-	-	-	
	Medicine Hat	WHL	9	1	4	5	20		-	-	-	-	-	
	Prince Albert	WHL	37	6	16	22	56		-	-	-	-	-	
1993-94	Huntington	ECHL	66	8	11	19	115		-	-	-	-	-	
1994-95	Huntington	ECHL	64	9	36	45	211		2	0	2	2	4	
1995-96	Huntington	ECHL	25	4	10	14	90		-	-	-	-	-	
	South Carolina	ECHL	39	2	22	24	126		8	0	0	0	26	
1996-97	St. John's	AHL	55	1	2	3	151		-	-	-	-	-	
	South Carolina	ECHL	15	1	2	3	28		15	1	4	5	59	
1997-98	Rochester	AHL	19	0	2	2	49		-	-	-	-	-	
	South Carolina	ECHL	36	4	4	8	126		5	1	2	3	17	
1998-99	Grand Rapids	IHL	74	3	18	21	220		-	-	-	-	-	
1999-00	South Carolina	ECHL	61	4	13	17	214		10	0	2	2	25	
	Rochester	AHL	-	-	-	-	-		1	0	0	0	0	
2000-01	South Carolina	ECHL	57	6	9	15	155		15	0	5	5	24	
2001-02	South Carolina	ECHL	71	5	23	28	145		1	0	0	0	2	



## RAY BENNETT

### ASSISTANT COACH

Ray Bennett enters his first season with the Avalanche after being named Assistant Coach on July 7, 2017.

Bennett served as an assistant coach with the St. Louis Blues for the last 10 seasons, handling a variety of different roles, including managing team preparation, offensive play evaluation and in-game analysis as the team's eye in the sky. Prior to his time with the Blues, the Innisfail, Alberta, native spent seven seasons as an assistant coach with the Los Angeles Kings (1999-2006), where he specialized in video analysis and statistical support and was involved in all areas of tactical and technical play.

On the international stage, Bennett, served as the manager of high performance/video for the Canadian Hockey Association for two years. He was an assistant coach in charge of video for Canada's silver medal-winning entry at the 1999 IIHF World Junior Championship, the gold medal-winning Canadian National Women's Team at the 1999 IIHF World Women's Championship and a fourth-place finish with Canada's Men's National Team at the 1999 IIHF World Championship. Bennett, 55, was also an assistant coach with Canada's silver medal-winning women's team at the 1998 Winter Olympics in Nagano, Japan.

Bennett has also been the head coach at Red Deer College and held positions with the Spokane Chiefs, the World Junior Hockey Championship Association, Hockey Canada, the Moose Jaw Warriors and the Alberta Amateur Hockey Association.



## NOLAN PRATT

### ASSISTANT COACH

Nolan Pratt is entering his second season with the Avalanche after being named Assistant Coach on July 15, 2016.

The 2016-17 campaign was Pratt's first behind the bench in the NHL after spending five seasons as an assistant coach in the American Hockey League with the Lake Erie Monsters (2015-16) and the Springfield Falcons (2011-15). Pratt, 42, helped guide the Monsters to the 2016 Calder Cup as AHL champions and has coached alongside current Avalanche head coach Jared Bednar since the two served as assistant coaches for Springfield during the 2012-13 campaign.

A native of Fort McMurray, Alberta, Pratt spent 11 seasons in the NHL, playing 592 games with Hartford/Carolina, Colorado, Tampa Bay and Buffalo. He was a member of the Avalanche's 2001 Stanley Cup championship team, and also won a Cup as a member of the Lightning in 2003-04. Selected by the Whalers in the fifth round (115th overall) of the 1993 Entry Draft, Pratt finished with 65 points (nine goals, 56 assists) and 537 penalty minutes during his career, which included three points (one goal, two assists) in 46 games during his lone season with the Avs in 2000-01.

Nolan and his wife, Deborah, have two daughters, Ella (14) and Kira (8).

## COACHING STAFF



### **JUSSI PARKKILA**

#### GOALTENDING COACH

Jussi Parkkila enters his first season with Colorado after being named Goaltending Coach on July 7, 2017.

Parkkila, 40, has spent the last 12 seasons coaching goaltenders in Europe, which included a five-year stint in Russia's KHL and two seasons in Finland's top professional league (Liiga). He spent the 2016-17 campaign coaching goalies for the Grazz 99ers in Austria. Prior to that, Parkkila served as goaltending coach in the KHL with Omsk (2014-15), St. Petersburg (2011-14) and Mytitschi (2010-11).

After three years with the Ilves U-20 team in Finland, Parkkila began his pro coaching career with Yaroslavl Lokomotiv in 2007-08, where he tutored current Avalanche netminder Semyon Varlamov. The Tampere, Finland, native then moved on to coach with Tappara in Finland's top league for two seasons (2008-10).



### **BRETT HEIMLICH**

#### VIDEO COACH

Brett Heimlich enters his third season with the Avalanche and first as Video Coach after spending the previous two seasons as the club's Video Coordinator.

In his current role, Heimlich presents video breakdowns of game situations to coaches and players during intermissions, formulates scouting reports on opposing clubs and creates highlight and specialty films for use by the coaches and players.

In addition, he provides video reports for postgame individual-player performance reviews as well as statistical analysis for the coaching staff.

Heimlich, 31, comes to Colorado after nine years with the San Jose Sharks. He first joined the Sharks organization in 2004 in event services before working his way up to video assistant, where he directly assisted the coaching staff. He was later promoted to video coordinator, where he communicated on headset with the club's assistant coaches during games while controlling the team's video capture and editing system.

Brett resides in Englewood with his wife Amanda.



COACHING STAFF



# AVALANCHE PLAYERS





## 10 SVEN ANDRIGHETTO

**POSITION:** RIGHT WING

**HEIGHT:** 5' 10"

**WEIGHT:** 188 LBS.

**SHOOTS:** LEFT

**BORN:** MARCH 21, 1993

**BIRTHPLACE:** ZURICH, SWITZERLAND

### TRANSACTIONS

Montreal's sixth pick (third round, 86th overall) in the 2013 NHL Draft. ...Acquired by Colorado in exchange for Andreas Martinsen, March 1, 2017.

### CAREER HIGHS

**Goals/Game:** 2 (2x), last: March 27, 2017 at Calgary

**Assists/Game:** 2 (4x), last: April 8, 2017 at Dallas

**Points/Game:** 2 (8x), last: April 8, 2017 at Dallas

**Point Streak:** 4 games, March 23-29, 2017

**Goal Streak:** 2 games (2x), last: March 25-27, 2017

**Assist Streak:** 3 games (3x), last: April 6-9, 2017

**Shots/Game:** 6, April 4, 2017 vs. Chicago

**Ice Time/Game:** 20:49, March 27, 2017 at Calgary

**Plus/Minus:** +2 (6x), last: April 9, 2017 at St. Louis

**Consec. Games:** 19, March 5, 2017 - present

**Mult. Pt. Games:** 8 total - 2 pts (8)

**Career Shootouts:** 2-4 (50%), 2 GDG

**Career Penalty Shots:** No attempts

### 2016-2017 SEASON

Was acquired from the Montreal Canadiens at the trade deadline on March 1 and totaled 16 points (5g/11a) in 19 contests after joining Colorado. ...His 16 points led all Avalanche skaters from March 1 until the end of the season. ...Prior to being acquired by the Avs, Andrighetto split time between the Canadiens and the American Hockey League's St. John's IceCaps, tallying eight points (2g/6a) in 27 games for Montreal and 22 points (8g/14a) in 20 contests for St. John's. ...His 24 combined NHL points with Montreal and Colorado were

a career best. ...Made his Avalanche debut on March 5 vs. St. Louis and scored his first goal with Colorado on March 11 vs. Ottawa. ...Led the team in scoring during the month of March with 11 points and five goals, which included a career-long four-game point streak from March 23-29. ...Tied his career high with two goals on March 27 at Calgary, his second multi-goal game (Feb. 12, 2016 at Buffalo). ...Appeared in his 100th NHL game on April 6 vs. Minnesota. ...Began the year with St. John's where he was named the AHL's Player of the Week for Oct. 17-23. ...Was recalled by Montreal on Nov. 7 and made his season debut with the Canadiens on Nov. 10. ...Was reassigned to the AHL on Nov. 19. ...Had three separate stints with the Canadiens during the month of December, Dec. 7-13, Dec. 15-22, Dec. 23-31. ...After being reassigned on Dec. 31, Andrighetto was recalled for the final time on Jan. 5 and spent the rest of the year in the NHL.

### CAREER

**2015-16:** Split the season between the Canadiens and their AHL affiliate in St. John's. ...Skated in 44 games for Montreal, tallying 17 points (7g/10a). ...Began the year with the IceCaps before being recalled by Montreal for the first time on Nov. 22. ...Tallied his first career multi-goal game on Feb. 12 at Buffalo. **2014-15:** Spent the majority of the season with Hamilton (AHL) but did see his first action with Montreal, appearing in 12 games (2g/1a). ...Scored a goal in his NHL debut on Dec. 6 at Dallas. ...Picked up points in each of his first three games, which included his first career assist on Dec. 9 vs. Vancouver. ...Finished fourth on the AHL Bulldogs with 43 points (14g/29a) in 60 games. **2013-14:** Spent his first professional season with the Hamilton Bulldogs (AHL) where he finished second on the club with 44 points (17g/27a) in 64 games. **2012-13:** Led Rouyn-Noranda in scoring during the regular season with 98 points (31g/67a) in 53 games and also during the playoffs with 30 points (8g/22a) in 14 contests. ...Finished with 172 career points (67g/105a) in 115 games with Rouyn. **2011-12:** Was named to QMJHL All-Rookie Team after leading Rouyn-Noranda with 74 points (36g/38a) in 62 contests. **Other:** Prior to joining the Huskies, Andrighetto played in his native Switzerland. ...Won the Swiss National League B Championship with Visp in 2010-11.

### INTERNATIONAL

Competed for Switzerland at the 2016 IIHF World Championship in Russia, recording a team-high seven points (3g/4a) in seven games. ...Played for his country at back-to-back world junior championships in 2012 and 2013. ...At the 2013 IIHF World Junior Championship in Russia, Andrighetto led Switzerland with five goals and eight points (5g/3a) in six contests. ...Also represented his nation at the 2011 and 2012 under-18 world championships.

### PERSONAL

Is just the third Swiss-born player to ever appear in a game for the Avalanche, joining goaltenders David Aebischer and Reto Berra.

# AVALANCHE PLAYERS



## STATISTICS

SEASON	TEAM	LEAGUE	REGULAR SEASON											PLAYOFFS				
			GP	G	A	PTS	PIM	+/-	PP	SH	GW	GP	G	A	PTS	PIM		
2010-11	GCK Lions	Swiss-B	36	11	12	23	20	-	-	-	-	-	-	-	-	-	-	-
	Visp EHC	Swiss-B	2	0	0	0	0	-	-	-	-	-	-	17	1	2	3	12
2011-12	Rouyn-Noranda	QMJHL	62	36	38	74	50	-	-	-	-	-	-	4	0	2	2	4
	Switzerland	WJC	6	1	1	2	2	-	-	-	-	-	-	-	-	-	-	-
2012-13	Rouyn-Noranda	QMJHL	53	31	67	98	45	-	-	-	-	-	-	14	8	22	30	14
	Switzerland	WJC	6	5	3	8	4	-	-	-	-	-	-	-	-	-	-	-
2013-14	Hamilton	AHL	64	17	27	44	40	-	-	-	-	-	-	-	-	-	-	-
2014-15	Hamilton	AHL	60	14	29	43	42	-	-	-	-	-	-	-	-	-	-	-
	<b>Montreal</b>	<b>NHL</b>	<b>12</b>	<b>2</b>	<b>1</b>	<b>3</b>	<b>0</b>	<b>0</b>	<b>0</b>	<b>0</b>	<b>0</b>	<b>0</b>	-	-	-	-	-	-
2015-16	St. John's	AHL	26	10	13	23	22	-	-	-	-	-	-	-	-	-	-	-
	<b>Montreal</b>	<b>NHL</b>	<b>44</b>	<b>7</b>	<b>10</b>	<b>17</b>	<b>6</b>	<b>+1</b>	<b>1</b>	<b>0</b>	<b>0</b>	<b>0</b>	-	-	-	-	-	-
	Switzerland	WC	7	3	4	7	4	-	-	-	-	-	-	-	-	-	-	-
2016-17	St. John's	AHL	20	8	14	22	8	-	-	-	-	-	-	-	-	-	-	-
	<b>Montreal</b>	<b>NHL</b>	<b>27</b>	<b>2</b>	<b>6</b>	<b>8</b>	<b>4</b>	<b>+1</b>	<b>0</b>	<b>0</b>	<b>0</b>	<b>0</b>	-	-	-	-	-	-
	<b>Colorado</b>	<b>NHL</b>	<b>19</b>	<b>5</b>	<b>11</b>	<b>16</b>	<b>8</b>	<b>0</b>	<b>2</b>	<b>0</b>	<b>0</b>	<b>0</b>	-	-	-	-	-	-
<b>NHL TOTALS</b>			<b>102</b>	<b>16</b>	<b>28</b>	<b>44</b>	<b>18</b>	<b>+2</b>	<b>3</b>	<b>0</b>	<b>0</b>	<b>0</b>	-	-	-	-	-	-

## VS. NHL

	GP	G	A	PTS	PIM		GP	G	A	PTS	PIM		GP	G	A	PTS	PIM
Anaheim	1	0	0	0	0	Edmonton	4	1	1	2	2	Pittsburgh	4	1	0	1	0
Arizona	3	0	0	0	0	Florida	6	0	0	0	0	San Jose	3	0	0	0	0
Boston	2	0	0	0	0	Los Angeles	3	1	0	1	0	St. Louis	5	0	1	1	4
Buffalo	6	2	2	4	0	Minnesota	4	0	4	4	0	Tampa Bay	5	0	2	2	0
Calgary	2	2	1	3	4	Montreal	-	-	-	-	-	Toronto	3	0	1	1	0
Carolina	6	1	1	2	0	Nashville	1	0	0	0	0	Vancouver	1	0	1	1	0
Chicago	4	1	0	1	0	New Jersey	8	1	1	2	2	Vegas	-	-	-	-	-
Columbus	1	0	0	0	0	NY Islanders	3	0	0	0	0	Washington	5	0	2	2	0
Colorado	3	0	3	3	0	NY Rangers	3	1	1	2	2	Winnipeg	2	1	1	2	0
Dallas	3	1	4	5	2	Ottawa	4	1	0	1	0						
Detroit	6	2	2	4	0	Philadelphia	1	0	0	0	2						



## 44 MARK BARBERIO

**POSITION: DEFENSEMAN**

**HEIGHT: 6' 1"**

**WEIGHT: 207 LBS.**

**SHOOTS: LEFT**

**BORN: MARCH 23, 1990**

**BIRTHPLACE: MONTREAL, QUEBEC**

### TRANSACTIONS

Tampa Bay's fifth selection (sixth round, 152nd overall) in the 2008 NHL Entry Draft...Signed by Montreal as a free agent, July 1, 2015...Claimed by Colorado on waivers, Feb. 2, 2017.

### CAREER HIGHS

**Goals/Game:** 2, Jan. 19, 2014 at Carolina  
**Assists/Game:** 2 (2x), last: Feb. 7, 2017 vs. Montreal  
**Points/Game:** 2 (3x), last: Feb. 7, 2017 vs. Montreal  
**Point Streak:** 3 games, March 10-15, 2016  
**Goal Streak:** 2 games, Jan. 25-28, 2014  
**Assist Streak:** 2 games (3x), last: Jan. 12-14, 2017  
**Shots/Game:** 6, Feb. 16, 2017 at Buffalo  
**Ice Time/Game:** 25:22, March 12, 2016 vs. Minnesota  
**Plus/Minus:** +3 (2x), last: Jan. 1, 2016 at Boston  
**Consec. Games:** 34 games, Feb. 4, 2017 - present  
**Mult. Pt. Games:** 3 total - 2 pts (3)  
**Career Shootouts:** No attempts  
**Career Penalty Shots:** No attempts

### 2016-2017 SEASON

Appeared in all 34 games for the Avalanche after being claimed on waivers from Montreal on Feb. 2, totaling nine points (2g/7a)...Skated in a career-high 60 games combined between Colorado and Montreal, and also set career bests in total points (13) and assists (11)...Prior to joining the Avs, he split time between the Canadiens and the St. John's IceCaps (AHL)...Appeared in 26 games for Montreal, tallying four points (0g/4a), and skated in 20 games for St. John's, recording 18 points

(3g/15a)...Began the season in the AHL before being recalled on Nov. 23...Was reassigned on Dec. 7, recalled on Dec. 9, reassigned on Dec. 13 and recalled again on Dec. 15...Made his Avalanche debut on Feb. 4 vs. Winnipeg...Tied his personal high with two assists/points in his second game with the Avalanche on Feb. 7 vs. Montreal...It marked his second career two-assist effort and third career multi-point game...Scored his first goal with Colorado on Feb. 14 at New Jersey...Had a career-high six shots on Feb. 16 at Buffalo.

### CAREER

**2015-16:** Split the season between the Canadiens and their AHL affiliate, the St. John's IceCaps...Played 30 games for Montreal, registering 10 points (2g/8a)...Was selected to participate in the 2016 AHL All-Star Classic. **2014-15:** Skated in 52 games for the Tampa Bay Lightning, scoring a goal with six assists. **PLAYOFFS:** Dressed in one playoff contest with the Lightning, who advanced to the Stanley Cup Final...Logged 8:44 of ice time in Game 4 of the Eastern Conference Final against the New York Rangers on May 22 in Tampa. **2013-14:** Recorded 10 points (5g/5a) in 49 games during his rookie season with the Lightning...Posted a +10 plus/minus rating, tied for fourth among all NHL rookie defensemen...Recorded a plus or even rating in 40 of his 49 games...Barberio's five goals finished second among Lightning blueliners behind only Victor Hedman (13)...Recorded his first NHL point with an assist on Nov. 2 vs. St. Louis...Scored his first two career NHL goals on Jan. 19 at Carolina, becoming only the second player in franchise history to score his first goals in the same game. **PLAYOFFS:** Made his Stanley Cup playoff debut, skating in two games with the Lightning in their first-round series loss to the Canadiens...Appeared in his first career playoff contest in Game 3 at Montreal on April 20...Also dressed in Game 4 in Montreal on April 22. **2012-13:** Made his NHL debut in 2012-13, skating in two April games with the Lightning...Appeared in his first NHL game on April 9 vs. Ottawa...Was Syracuse's top-scoring defenseman with 42 points (8g/34a) in 73 contests en route to being named to the AHL Second All-Star Team...Went on to lead all AHL defensemen in playoff scoring with 15 points (3g/12a) in 18 games as Syracuse advanced to the Calder Cup Final (lost 4-2 to Grand Rapids). **2011-12:** Won the Eddie Shore Award as the AHL's outstanding defenseman and was named to the AHL First All-Star Team...Led all league defensemen in scoring with 61 points (13g/48a) in 74 games for the Norfolk Admirals...His 48 assists also led all blueliners, while his 13 goals tied him for fourth...Led all AHL defenders with a +28 plus/minus rating...Helped Norfolk win the Calder Cup championship after collecting nine points (2g/7a) in 18 playoff contests. **2010-11:** Tallied 31 points (9g/22a) in 68 games for Norfolk (AHL) in his first professional season...Finished sixth among AHL rookie defensemen in goals and tied for eighth in points...Also dressed in six postseason games (1g/0a). **2009-10:** Was named to the QMJHL Second All-Star Team after recording 60 points (17g/43a) in 65 games for the Moncton Wildcats...Added 22 points (5g/17a) in 21 playoff games to help Moncton win the



# AVALANCHE PLAYERS

President's Cup as league champions and advance to the Memorial Cup tournament...Led all QMJHL defenders in postseason scoring, while his 60 regular-season points ranked fourth. **2008-09:** Led all Moncton defensemen with 45 points (15g/30a) in 66 games... Added four assists (0g/4a) in 10 playoff contests. **2007-08:** Ranked first among Moncton defensemen and second overall on the team with 46 points (11g/35a) in 70 games. **2006-07:** Split his first season in the QMJHL between Cape Breton and Moncton.

## PERSONAL

Co-hosted a floor hockey clinic with 70 intellectually disabled athletes from Special Olympics Colorado as part of the Avalanche Street/Floor Hockey program and Hockey is for Everyone month on Feb. 20, 2017 at Pepsi Center.



## STATISTICS

SEASON	TEAM	LEAGUE	REGULAR SEASON										PLAYOFFS			
			GP	G	A	PTS	PIM	+/-	PP	SH	GW	GP	G	A	PTS	PIM
2006-07	Cape Breton	QMJHL	41	2	8	10	42	-	-	-	-	-	-	-	-	-
		QMJHL	19	1	6	7	21	-	-	-	-	7	0	2	2	8
2007-08	Moncton	QMJHL	70	11	35	46	75	-	-	-	-	-	-	-	-	
2008-09	Moncton	QMJHL	66	15	30	45	42	-	-	-	-	10	0	4	4	8
2009-10	Moncton	QMJHL	65	17	43	60	72	-	-	-	-	21	5	17	22	12
2010-11	Norfolk	AHL	68	9	22	31	28	-	-	-	-	6	1	0	1	4
2011-12	Norfolk	AHL	74	13	48	61	39	-	-	-	-	18	2	7	9	12
2012-13	Syracuse	AHL	73	8	34	42	44	-	-	-	-	18	3	12	15	18
		NHL	2	0	0	0	0	-2	0	0	0	-	-	-	-	-
2013-14	Tampa Bay	NHL	49	5	5	10	28	+10	1	0	0	2	0	0	0	6
2014-15	Tampa Bay	NHL	52	1	6	7	16	-4	0	0	0	1	0	0	0	0
2015-16	St. John's	AHL	26	2	18	20	25	-	-	-	-	-	-	-	-	-
		NHL	30	2	8	10	6	0	0	0	0	-	-	-	-	-
2016-17	St. John's	AHL	20	3	15	18	28	-	-	-	-	-	-	-	-	-
		NHL	26	0	4	4	10	+1	0	0	0	-	-	-	-	-
		NHL	34	2	7	9	4	-6	1	0	0	-	-	-	-	-
<b>NHL TOTALS</b>			<b>193</b>	<b>10</b>	<b>30</b>	<b>40</b>	<b>64</b>	<b>-1</b>	<b>2</b>	<b>0</b>	<b>0</b>	<b>3</b>	<b>0</b>	<b>0</b>	<b>0</b>	<b>6</b>

## VS. NHL

	GP	G	A	PTS	PIM		GP	G	A	PTS	PIM		GP	G	A	PTS	PIM
Anaheim	7	0	1	1	6	Edmonton	6	0	1	1	2	Pittsburgh	9	0	0	0	2
Arizona	3	0	1	1	2	Florida	7	0	1	1	2	San Jose	4	0	1	1	2
Boston	8	2	3	5	4	Los Angeles	4	0	0	0	2	St. Louis	10	1	2	3	4
Buffalo	11	0	3	3	4	Minnesota	7	1	1	2	0	Tampa Bay	4	0	1	1	2
Calgary	5	0	1	1	0	Montreal	8	0	2	2	2	Toronto	7	1	0	1	0
Carolina	8	2	1	3	8	Nashville	6	0	1	1	2	Vancouver	1	0	1	1	0
Chicago	5	0	2	2	0	New Jersey	5	1	0	1	2	Vegas	-	-	-	-	-
Colorado	4	1	0	1	2	NY Islanders	6	0	1	1	2	Washington	8	0	1	1	0
Columbus	6	0	1	1	0	NY Rangers	7	0	1	1	0	Winnipeg	7	0	1	1	2
Dallas	6	0	1	1	0	Ottawa	7	0	0	0	6						
Detroit	11	1	0	1	4	Philadelphia	6	0	1	1	2						



## 4 TYSON BARRIE

**POSITION:** DEFENSEMAN

**HEIGHT:** 5' 10"

**WEIGHT:** 190 LBS.

**SHOOTS:** RIGHT

**BORN:** JULY 26, 1991

**BIRTHPLACE:** VICTORIA, B.C.

### TRANSACTIONS

Colorado's fourth selection (third round, 64th overall) in the 2009 NHL Entry Draft.

### CAREER HIGHS

**Goals/Game:** 2 (4x), last: Feb. 20, 2016 at Edmonton

**Assists/Game:** 3 (5x), last: Nov. 3, 2015 vs. Calgary

**Points/Game:** 4, Jan. 4, 2016 vs. Los Angeles

**Point Streak:** 5 games (2x), last: Dec. 23, 2016-Jan. 2, 2017

**Goal Streak:** 2 games (3x), last: March 18-20, 2016

**Assist Streak:** 4 games, Dec. 23-31, 2016

**Shots/Game:** 8 (2x), last: Dec. 22, 2016 vs. Toronto

**Ice Time/Game:** 29:12, Jan. 6, 2017 vs. NY Islanders

**Plus/Minus:** +3 (6x), last: Nov. 15, 2-016 vs. Los Angeles

**Consec. Games:** 86 games, Jan. 2, 2016 - Jan. 17, 2017

**Mult. Pt. Games:** 33 total - 2 pts (23), 3 pts (9), 4 pts (1)

**Career Shootouts:** 1-4 (25.0%), 1 GDG

**Career Penalty Shots:** No attempts

### 2016-2017 SEASON

Led all Colorado defensemen in scoring with 38 points (7g/31a) in 74 games...It marked the third straight year and fourth time in his five NHL seasons that Barrie has led the Avs defense in points...Also ranked first among team blueliners in goals and assists, with his 31 helpers finishing second on the club behind Nathan Mackinnon (37)...The 2016-17 campaign marked the fifth straight season that Barrie has led Colorado's blueline in goals...His 38 points tied him for third on the Avs...Led the Avalanche in ice time with an average of 23:18 per game...Also paced the club in even-strength ice time

(19:41) and power-play ice time (3:04)...Scored his 12th career game-winning goal on Opening Night (Oct. 15) vs. Dallas, passing Sandis Ozolinsh for the most GWG by a blueliner in franchise history...Had a career-high eight shots on Oct. 29 at Arizona and again on Dec. 22 vs. Toronto...Equaled his career high with a +3 rating on Nov. 15 vs. Los Angeles...Led the team with nine assists in December, becoming the first Avalanche defenseman to record nine or more assists in the month of December since Rob Blake (9) in 2005-06...Tied his career high with a five-game point streak from Dec. 23 to Jan. 2, which included a career-best four-game assist streak from Dec. 23-31...That five-game point streak was a season high by an Avalanche player in 2016-17...Appeared in his 300th NHL game on Dec. 31 vs. NY Rangers...Logged a career-high 29:12 of ice time on Jan. 6 vs. NY Islanders...Missed eight of 10 games due to a lower-body injury, Jan. 19 to Feb. 11...Placed on IR, Jan. 24 (retro to Jan. 17) and activated on Jan. 31...Had a season-high three points (1g/2a) on March 7 vs. Carolina.

### CAREER

**2015-16:** Led all Colorado defensemen in points (49), goals (13) and assists (36) while appearing in 78 games...Led the entire team with 21 power-play points (3g/18a), finished second on the club in assists and was third in average ice time (23:11)...Barrie's 13 goals tied his career high from 2013-14, while his five game-winning tallies also matched his personal best from that same year...Served a three-game suspension, Oct. 18-24, for "charging and interference" on Oct. 16 at Anaheim...Tied his career high with three assists on Nov. 3 vs. Calgary...Appeared in his 200th NHL game on Nov. 14 at Montreal...Did not dress on Dec. 31 vs. Chicago due to illness...Was named the NHL's Third Star of the Week for Jan. 4-10 after leading all defensemen with six points (3g/3a) in four games...Set a career high with four points (2g/2a) on Jan. 4 vs. Los Angeles, becoming the first Avalanche defenseman to record four points in a game since Derek Morris on Nov. 11, 2003 at San Jose...Tallied his first career short-handed goal on Jan. 14 vs. New Jersey...Picked up his 100th career assist on Jan. 22 vs. St. Louis...Recorded his first fighting major on Feb. 6 vs. Winnipeg. **2014-15:** Led all Colorado defensemen in points (53), goals (12-tied) and assists (41)...His 53 points ranked eighth among NHL defensemen and were the most by an Avalanche blueliner since 2001-02 (Rob Blake 56)...Barrie was the first Avs D to record that many assists since Ray Bourque had 52 in 2000-01...Led the entire team in assists and plus/minus rating (+5), while ranking second in average ice time (21:21) and power-play points (2g/14a)...Barrie and John-Michael Liles, who co-led the Avs with 40 helpers in 2010-11, are the only Avalanche/Nordiques defensemen to ever lead the team in assists...Tyson's 41 assists tied him for eighth among league rearguards...Was only the fourth Colorado defender to record 50 points in a season, joining Sandis Ozolinsh (four times), Blake (twice) and Bourque (once)...Recorded 37 of his points at even strength (10g/27a), tying the franchise record for a

# AVALANCHE PLAYERS

defenseman set by Steve Duchesne with Quebec in 1992-93...Only P.K. Subban (39) and John Carlson (38) had more even-strength points among league defenders (Barrie tied Roman Josi for third on that list)...Set career highs in games (80), points and assists...Had five three-point efforts during the 2014-15 season, tying his career high for a single game...Led the team with 10 assists (1g/10a) in November, the most by an Avalanche defenseman in that particular month since Blake had 11 in November of 2003...Missed two games due to a hip injury, Feb. 5-7...Tallied his second career two-goal game on Feb. 20 at Chicago (his other was also at Chicago, Jan. 14, 2014)...Recorded his 100th NHL point on March 28 vs. Buffalo...Following the season, Barrie helped Team Canada capture the gold medal at the 2015 IIHF World Championship held in the Czech Republic. **2013-14:** Led all Colorado defensemen with 13 goals, the most by an Avs blueliner since 2006-07 (John-Michael Liles 14)...Finished second among Avalanche defensemen in both points (38) and assists (25)...Scored three overtime goals, tying the single-season franchise record set by David Jones in 2010-11...Was the first NHL defenseman to score three OT goals in one season since Atlanta's Dustin Byfuglien in 2010-11...Has four career OT winners, the most by a blueliner in franchise history...Tallied five game-winning goals, tied for third among NHL defensemen and the second-most by a blueliner in franchise history (Derek Morris, 7, 2002-03)...Finished third on the team with a +17 plus/minus rating, the highest by an Avs D

since Kurt Sauer was +17 in 2007-08...Was the first Colorado defender to have at least 13 goals and a +17 rating since Rob Blake in 2002-03...Spent the first month of the season with the Avalanche before being reassigned to Lake Erie on Nov. 4...Was recalled on Nov. 17...Tallied the overtime winner on Jan. 8 vs. Ottawa...Did not dress on Jan. 11 at Minnesota due to a shoulder injury...Scored a career-high two goals, including the overtime winner, on Jan. 14 at Chicago...Was only the second defenseman in Avalanche/Nordiques history to post a multi-goal game that included an OT winner, joining Adam Foote on March 10, 2004 at Edmonton...Had a career-long five-game point streak (2g/4a) from Jan. 25 to Feb. 3...Scored his third OT goal of the year on March 27 vs. Vancouver, tying the franchise record...Appeared in his 100th NHL game on April 1 at Columbus...Scored the tying goal with 58 seconds left in regulation and converted his first career shootout attempt on April 3 vs. NY Rangers...Became just the third Avalanche defenseman to ever participate in a shootout, joining Liles and Jordan Leopold...Missed the regular season finale on April 13 at Anaheim due to an upper body injury suffered on April 11 at San Jose. **PLAYOFFS:** Collected two assists in three playoff games prior to suffering a knee injury in Game 3 of the first-round series at Minnesota on April 21...Missed the remainder of the playoffs...Tied for the team lead with a +3 plus/minus rating during the postseason...Recorded two assists and was +3 in his Stanley Cup Playoff debut on April 17 vs. Minnesota.

## STATISTICS

SEASON	TEAM	LEAGUE	REGULAR SEASON										PLAYOFFS			
			GP	G	A	PTS	PIM	+/-	PP	SH	GW	GP	G	A	PTS	PIM
2006-07	Kelowna	WHL	7	0	3	3	2	-	-	-	-	-	-	-	-	-
2007-08	Kelowna	WHL	64	9	34	43	32	-	-	-	-	7	1	3	4	0
2008-09	Kelowna	WHL	68	12	40	52	31	-	-	-	-	22	4	14	18	12
2009-10	Kelowna	WHL	63	19	53	72	31	-	-	-	-	12	3	8	11	6
2010-11	Kelowna	WHL	54	11	47	58	34	-	-	-	-	10	2	9	11	8
	Canada	WJC	7	1	2	3	0	-	-	-	-	-	-	-	-	-
2011-12	Lake Erie	AHL	49	5	27	32	24	-	-	-	-	-	-	-	-	-
	Colorado	NHL	10	0	0	0	0	-2	0	0	0	-	-	-	-	-
2012-13	Lake Erie	AHL	38	7	22	29	7	-	-	-	-	-	-	-	-	-
	Colorado	NHL	32	2	11	13	10	-11	1	0	1	-	-	-	-	-
2013-14	Colorado	NHL	64	13	25	38	20	+17	4	0	5	3	0	2	2	0
	Lake Erie	AHL	6	0	3	3	0	-	-	-	-	-	-	-	-	-
2014-15	Colorado	NHL	80	12	41	53	26	+5	2	0	0	-	-	-	-	-
	Canada	WC	10	1	5	6	0	-	-	-	-	-	-	-	-	-
2015-16	Colorado	NHL	78	13	36	49	31	-16	3	1	5	-	-	-	-	-
2016-17	Colorado	NHL	74	7	31	38	18	-34	1	0	2	-	-	-	-	-
	Canada	WC	3	2	5	7	0	-	-	-	-	-	-	-	-	-
<b>NHL TOTALS</b>			<b>338</b>	<b>47</b>	<b>144</b>	<b>191</b>	<b>105</b>	<b>-41</b>	<b>11</b>	<b>1</b>	<b>13</b>	<b>3</b>	<b>0</b>	<b>2</b>	<b>2</b>	<b>0</b>

## VS. NHL

	GP	G	A	PTS	PIM		GP	G	A	PTS	PIM		GP	G	A	PTS	PIM
Anaheim	12	0	6	6	2	Edmonton	14	6	8	14	0	Pittsburgh	6	1	4	5	0
Arizona	16	1	4	5	2	Florida	7	2	4	6	4	San Jose	10	0	4	4	2
Boston	8	0	2	2	4	Los Angeles	14	3	4	7	8	St. Louis	22	0	5	5	10
Buffalo	7	3	0	3	2	Minnesota	21	1	6	7	6	Tampa Bay	8	2	3	5	2
Calgary	16	1	10	11	4	Montreal	6	1	3	4	2	Toronto	8	0	3	3	0
Carolina	6	2	2	4	0	Nashville	22	3	6	9	4	Vancouver	16	3	5	8	4
Chicago	20	5	12	17	6	New Jersey	8	2	3	5	0	Vegas	-	-	-	-	-
Colorado	-	-	-	-	-	NY Islanders	8	0	4	4	0	Washington	6	1	2	3	0
Columbus	10	1	9	10	6	NY Rangers	7	1	5	6	2	Winnipeg	19	1	6	7	9
Dallas	17	5	12	17	18	Ottawa	8	1	6	7	4						
Detroit	9	1	3	4	4	Philadelphia	7	0	3	3	0						

**2012-13:** Led all Colorado defensemen in goals (2), assists (11) and points (13) while appearing in 32 games as a rookie...His 13 points ranked fifth among NHL rookie defensemen, trailing only Justin Schultz (27), Patrick Wiercioch (19), Dougie Hamilton (16) and Jake Muzzin (16)...All four of those players appeared in at least 10 more games than Barrie...Led the Avalanche in average ice time at 21:34 per game, the second-highest number among all rookie defensemen (Jonas Brodin 23:12)...Barrie's average ice time was the highest by an Avs rookie since the league began tracking the statistic...Made the Avalanche's Opening Night roster and appeared in 15 games for Colorado before being reassigned on March 12...Was recalled for the second time on March 25 and appeared in each of the final 17 games for the Avs...Recorded his first NHL point (assist) on Feb. 14 at Minnesota...Registered his first career multi-point game with a pair of assists on Feb. 16 at Edmonton...Tallied his first NHL goal on Feb. 18 vs. Nashville...Scored 50 seconds into overtime on March 30 vs. Nashville, becoming the first rookie defenseman in Avalanche history to score an OT goal...Was only the second rookie defenseman in NHL history to score an overtime winner in a 1-0 regular season game (Nashville's Cody Franson on March 20, 2010 vs. Columbus)...Logged 28:48 of ice time on April 26 at Phoenix, the most minutes by a rookie in Avalanche history...Prior to the start of the NHL season, Barrie spent the first half of the 2012-13 campaign with Lake Erie (AHL). **2011-12:** Spent most of his first professional season with Lake Erie (AHL) but also appeared in 10 games for the Avalanche...Led all Monsters defensemen in scoring with 32 points (5g/27a) despite playing only 49 games in the AHL...Was first recalled on Feb. 4 and made his NHL debut on Feb. 7 vs. Chicago...Appeared in four games with Colorado before being reassigned on Feb. 16...Recalled again on Feb. 23 and spent the next six weeks with the Avs, appearing in six games...Was reassigned to Lake Erie for the conclusion of the AHL season on April 8...Was selected to the Western Conference roster for the 2012 AHL All-Star Classic and scored a goal in the AHL All-Star Game on Jan. 30 in Atlantic City, N.J. **2010-11:** Selected to the WHL's Western Conference First All-Star Team and was a finalist for the Bill Hunter Memorial Trophy as WHL Defenseman of the Year...Led all Kelowna Rockets defensemen and finished sixth among league blueliners with 58 points (11g/47a) in 54 games...Led the entire team in assists and points-per-game (1.07), while finishing third in overall scoring...Named captain of the Rockets prior to the season on Sept. 23...Was Kelowna's top-scoring defenseman during the playoffs with 11 points (2g/9a) in 10 contests...Finished his junior career as the highest scoring defenseman in Kelowna history with 228 points (51g/177a) in 256 regular season games...Signed an entry-level contract with the Avalanche on March 25, 2011. **2009-10:** Won the Bill Hunter Memorial Trophy as the WHL Defenseman of the Year after totaling 72 points (19g/53a) in 63 games for the Kelowna Rockets...Selected to the WHL Western Conference First All-Star Team and the Canadian Hockey League

Second All-Star Team...Tied for first among league defensemen in scoring despite missing four weeks due to injury from Sept. 25 to Oct. 23 (knee/upper body)...Led all WHL blueliners in assists and points-per-game (1.14)...Ranked first on the team in points, assists, plus/minus (+14 -tied) and power-play goals (11)...Represented Team WHL at the 2009 Subway Super Series...Led all Kelowna defensemen in postseason scoring with 11 points (3g/8a) in 12 contests. **2008-09:** Led all Kelowna defensemen in goals (12), assists (40) and points (52)...Added 18 points (4g/14a) in 22 postseason contests to help the Rockets capture the WHL championship and advance to the 2009 Memorial Cup...Participated in the 2009 CHL Top Prospects Game. **2007-08:** Named to the CHL All-Rookie Team...Led Kelowna defensemen in goals (9), assists (34) and points (43)...Led all WHL rookie defensemen in points and tied for second in goals...Added four points (1g/3a) in seven postseason contests...Selected to play for Team Pacific at the World Under-17 Hockey Challenge.

## INTERNATIONAL

Has represented Canada at two world championships (2015, 2017) and one world junior championship (2011)...Played for Canada's silver-medal entry at the 2017 IIHF World Championship in Germany/France, where he recorded seven points (2g/5a) in three games before suffering a lower-body injury that forced him to miss the rest of the tournament...Helped Team Canada capture the gold medal at the 2015 IIHF World Championship held in the Czech Republic...Tallied six points (1g/5a) with a +12 plus/minus rating in 10 games at the tournament, helping the Canadians win their first gold medal at the world championships since 2007...His +12 rating tied him for third among all skaters at the event...Earned a silver medal with Team Canada at the 2011 IIHF World Junior Championship in Buffalo...Had a goal and two assists in seven games at the tournament.

## PERSONAL

Tyson's father, Len, played 184 NHL games over seven seasons with Philadelphia, Florida, Pittsburgh and Los Angeles...His uncle, Mike Barrie, was drafted by the Buffalo Sabres in 1993...On Martin Luther King Jr. Day in 2017, Tyson and Blake Comeau helped serve 1,200 meals at the annual Volunteers of America "Those Who Hunger Dinner"...As part of the NHL/NHLPA's Industry Growth Fund Grant Program, Tyson and Nathan MacKinnon joined 120 third to fifth graders for a Playworks Street Hockey clinic on Dec. 10, 2015 at High Tech Early College in Denver...Playworks is a non-profit aimed at improving the health and well-being of kids by increasing opportunities for physical activity...As part of Veterans Day in 2014, Tyson visited with military veterans at Fitzsimons Army Medical Center in Aurora, Colorado...Helped run a practice for the Avalanche's Pee Wee Team (University of Denver Jr. Pioneers) on Jan. 29, 2014 at Pepsi Center.





## 45 JONATAHAN BERNIER

**POSITION:** GOALTENDER  
**HEIGHT:** 6' 0"  
**WEIGHT:** 184 LBS.  
**CATCHES:** LEFT  
**BORN:** AUGUST 7, 1988  
**BIRTHPLACE:** LAVAL, QUEBEC

### TRANSACTIONS

Los Angeles' first choice (first round, 11th overall) in the 2006 NHL Entry Draft... Acquired by Toronto in exchange for Ben Scrivens, Matt Frattin and Toronto's second-round pick (later traded to Columbus, later traded back to Toronto - Toronto selected Travis Dermott) in the 2015 NHL Draft, June 23, 2013... Acquired by Anaheim for future considerations, July 8, 2016... Signed by Colorado as a free agent, July 1, 2017.

### CAREER HIGHS

**Most Saves:** 48, Dec. 5, 2013 vs. Dallas  
**Win Streak:** 5 games (2x), last: March 18-28, 2017  
**Streak w/o Regulation Loss:** 13 decisions (11-0-2)  
 March 7 - April 9, 2017  
**Shutout Streak:** 125:41, March 7-12, 2017  
**Consec. Starts:** 10 games, Dec. 15, 2015-Jan. 6, 2016  
**Shootouts:** 11-16 record, 108 att, 42 goals (.611%)  
**Penalty Shots:** 3 attempts, 3 saves (1.000%)

### 2016-2017 SEASON

Appeared in 39 games for the Anaheim Ducks, posting a 21-7-4 record with a 2.50 goals-against average and .915 save percentage... Compiled a 12-1-2 record over his final 15 starts, with his 12 wins leading all NHL goaltenders from March 1 until the end of the season... Was unbeaten in regulation in his final 13 starts from March 7 to April 9 (11-0-2), which included a career-high tying five-game winning streak from March 18-28... His .719 winning percentage for the season ranked fourth in the NHL behind only Matt Murray

(.739, 32-10-4), Braden Holtby (.738, 42-13-6) and Scott Darling (.732, 18-5-5)... Was named the NHL's Second Star of the Week for March 6-12 after going 3-0-0 with one shutout, a 1.62 GAA and .948 SV% in three games... He had a career-high scoreless streak of 125:41 during that stretch from March 7-12... Made 43 saves for his 100th NHL win on March 9 at Chicago, matching a career high for saves in a shutout (Dec. 23, 2014 at Dallas)... It marked the third-highest save total in a shutout by an Anaheim goaltender, trailing only Dominic Rouseil (45 saves) on Dec. 22, 1998 at Colorado and Jonas Hiller (45) on Dec. 20, 2010 at Boston. **PLAYOFFS:** Appeared in four playoff contests for the Ducks, including one start (1-2-0, 3.28 GAA)... Earned his first career playoff win on April 17 at Calgary (Game 3 of first round), stopping all 16 shots after relieving John Gibson in the second period... Made his first career playoff start in Game 6 of the Western Conference Final at Nashville on May 22, allowing four goals in a 6-3 loss.

### CAREER

**2015-16:** Saw action in 38 games for the Maple Leafs and tied his career high with three shutouts... Missed four games due to a lower body injury, Nov. 4-10... Was activated from the IR on Nov. 11... Was assigned to the Toronto Marlies (AHL) on a conditioning stint on Dec. 2... Posted a shutout in three of his four AHL starts, going 3-0-1 with a 1.25 GAA and .948 Sv%. **2014-15:** Compiled a record of 21-28-7 while appearing in a career-high 58 games with Toronto... Missed two games due to illness, Dec. 27-29, returning to the lineup on Dec. 31 at Boston... Missed another game due to illness on Feb. 7 vs. Edmonton. **2013-14:** Won a career-high 26 games (26-19-7) during his first season with the Maple Leafs... Ranked eighth in the NHL in save percentage (.923)... Posted an 8-3-2 record when facing 40 or more shots... Appeared in his 100th NHL game on Jan. 25 at Winnipeg... Left the game on April 3 vs. Boston due to knee injury, forcing him to miss the final four contests of the regular season... Also missed five games (March 16-23) due to a groin injury. **2012-13:** Appeared in 14 games for the Kings, posting a 9-3-1 record with a 1.88 GAA and .922 Sv%... Fashioned a 9-0-0 record in his first 10 starts of the season from Feb. 11 to April 4 (had two relief losses during that stretch)... Ended up 10-1-1 in his 12 starting assignments for the year with a 1.66 GAA and .930 Sv%... Prior to the NHL season, played for Heilbronner in Germany. **PLAYOFFS:** Made his Stanley Cup Playoff debut with Los Angeles in Game 2 of the Western Conference Final on June 2 at Chicago, stopping all nine shots he faced in relief. **2011-12:** Was a member of the Stanley Cup championship Los Angeles Kings, serving as the backup to Jonathan Quick... Dressed in 16 regular-season games, making 13 starts. **PLAYOFFS:** Dressed as the backup goaltender in all 20 playoff games as the Kings captured their first Stanley Cup. **2010-11:** Appeared in 25 games (22 starts) during his first full NHL season with the Kings. **2009-10:** Won the Aldege "Baz" Bastien Award as the American Hockey League's outstanding goaltender with the Manchester Monarchs... Was also named to the

45 | JONATHAN BERNIER

# AVALANCHE PLAYERS

AHL First All-Star Team...Led the league in shutouts (9) and save percentage (.936), while ranking second in goals-against average (2.03) and third in wins (30)...Went on to pace all netminders during the postseason in shutouts (3), GAA (1.81) and Sv% (.939)...Was recalled by the Kings twice in the month of March and won all three of his starts with Los Angeles, going 3-0 with a 1.30 GAA and .957 Sv%...Recorded his first NHL shutout on March 30 at Nashville, stopping all 34 shots in a 2-0 victory. **2008-09:** Ranked among the AHL leaders in shutouts (3rd-5), games played (9th-54), goals-against average (9th-2.40), saves (9th-1311) and minutes (10th-3101) for Manchester. **2007-08:** Made his NHL debut in the Kings' season opener against the Anaheim Ducks in London on Sept. 29, stopping 25-of-26 shots in a 4-1 victory...Appeared in three more games for the Kings before being sent to his junior team, the Lewiston MAINEiacs of the QMJHL...Appeared in 34 regular-season games and six postseason contests with Lewiston...Following his junior season, he joined the AHL's Manchester Monarchs, appearing in three regular-season and three postseason contests... Also played for Team Canada at the IIHF World Junior Championship. **2006-07:** Was selected to the QMJHL Second All-Star Team and Canadian Major Junior Second All-Star Team with the Lewiston MAINEiacs...

Backstopped Lewiston to the President's Cup as league champions and a berth in the Memorial Cup tournament...Finished 16-1 in 17 postseason starts, leading all QMJHL goaltenders in wins...He ranked second in the league in both regular season GAA (2.58) and Sv% (.905) and playoff GAA (2.34) and Sv% (.919)...Posted a 1-2-1 record during the Memorial Cup with a 2.07 goals-against average and .940 save percentage. **2005-06:** Appeared in a team-high 54 games during his first season with Lewiston, posting a 27-26 record...Also skated in six postseason contests. **2004-05:** Made his QMJHL debut with the Lewiston MAINEiacs.

## INTERNATIONAL

At the international level, Bernier represented Team Canada at 2011 IIHF World Championship in Slovakia and won a gold medal for his country at the 2008 IIHF World Junior Championship in the Czech Republic... He also competed for his nation at the 2006 IIHF World Under-18 Championship in Sweden.

## PERSONAL

Jonathan and his wife, Martine, have a son, Tyler (3)... Was the Kings' nominee for the 2013 Bill Masterton Memorial Trophy (perseverance, sportsmanship and dedication to hockey).

## STATISTICS

SEASON	CLUB	LGE	REGULAR SEASON								PLAYOFFS						
			GP	W	L	OT	MIN	GA	SO	GAA	Sv%	GP	W	L	MIN	SO	GAA
2004-05	Lewiston	QMJHL	23	7	12	3	1353	67	0	2.97	.909	1	0	0	20	0	0.00
2005-06	Lewiston	QMJHL	54	27	26	0	3241	146	2	2.70	.908	6	2	4	359	1	2.84
2006-07	Lewiston	QMJHL	37	26	10	0	2186	94	2	2.58	.905	17	16	1	1025	1	2.34
<b>2007-08</b>	<b>Los Angeles NHL</b>		<b>4</b>	<b>1</b>	<b>3</b>	<b>0</b>	<b>239</b>	<b>16</b>	<b>0</b>	<b>4.03</b>	<b>.864</b>	-	-	-	-	-	-
	Lewiston	QMJHL	34	18	15	0	2024	92	0	2.73	.908	6	2	4	348	0	2.93
	Manchester	AHL	3	1	1	1	184	5	0	1.63	.946	3	0	3	195	0	2.76
	Canada	WJC	2	1	1	0	120	4	1	2.00	.947	-	-	-	-	-	-
2008-09	Manchester	AHL	54	23	24	4	3101	124	5	2.40	.914	-	-	-	-	-	-
2009-10	Manchester	AHL	58	30	21	6	3424	116	9	2.03	.936	16	10	6	996	3	1.81
	Los Angeles NHL		<b>3</b>	<b>3</b>	<b>0</b>	<b>0</b>	<b>185</b>	<b>4</b>	<b>1</b>	<b>1.30</b>	<b>.957</b>	-	-	-	-	-	-
<b>2010-11</b>	<b>Los Angeles NHL</b>		<b>25</b>	<b>11</b>	<b>8</b>	<b>3</b>	<b>1379</b>	<b>57</b>	<b>3</b>	<b>2.48</b>	<b>.913</b>	-	-	-	-	-	-
	Canada	WC	3	2	1	0	179	6	0	2.01	.917	-	-	-	-	-	-
<b>2011-12</b>	<b>Los Angeles NHL</b>		<b>16</b>	<b>5</b>	<b>6</b>	<b>2</b>	<b>891</b>	<b>35</b>	<b>1</b>	<b>2.36</b>	<b>.909</b>	-	-	-	-	-	-
2012-13	Heilbronner	German-2	13	6	7	0	793	34	1	2.57	-	-	-	-	-	-	-
	Los Angeles NHL		<b>14</b>	<b>9</b>	<b>3</b>	<b>1</b>	<b>769</b>	<b>24</b>	<b>1</b>	<b>1.88</b>	<b>.922</b>	<b>1</b>	<b>0</b>	<b>0</b>	<b>30</b>	<b>0</b>	<b>0.00</b>
<b>2013-14</b>	<b>Toronto</b>	<b>NHL</b>	<b>55</b>	<b>26</b>	<b>19</b>	<b>7</b>	<b>3084</b>	<b>138</b>	<b>1</b>	<b>2.68</b>	<b>.923</b>	-	-	-	-	-	-
<b>2014-15</b>	<b>Toronto</b>	<b>NHL</b>	<b>58</b>	<b>21</b>	<b>28</b>	<b>7</b>	<b>3178</b>	<b>152</b>	<b>2</b>	<b>2.87</b>	<b>.912</b>	-	-	-	-	-	-
<b>2015-16</b>	<b>Toronto</b>	<b>NHL</b>	<b>38</b>	<b>12</b>	<b>21</b>	<b>3</b>	<b>2147</b>	<b>103</b>	<b>3</b>	<b>2.88</b>	<b>.908</b>	-	-	-	-	-	-
	Toronto	AHL	4	3	0	1	240	5	3	1.25	.948	-	-	-	-	-	-
<b>2016-17</b>	<b>Anaheim</b>	<b>NHL</b>	<b>39</b>	<b>21</b>	<b>7</b>	<b>4</b>	<b>1993</b>	<b>83</b>	<b>2</b>	<b>2.50</b>	<b>.915</b>	<b>4</b>	<b>1</b>	<b>2</b>	<b>183</b>	<b>0</b>	<b>3.28</b>
<b>NHL TOTALS</b>			<b>252</b>	<b>109</b>	<b>95</b>	<b>27</b>	<b>13860</b>	<b>612</b>	<b>14</b>	<b>2.65</b>	<b>.915</b>	<b>5</b>	<b>1</b>	<b>2</b>	<b>213</b>	<b>0</b>	<b>2.82</b>

## VS. NHL

	GP	MIN	W-L-O	SO	GAA	Sv%		GP	MIN	W-L-O	SO	GAA	Sv%		GP	MIN	W-L-O	SO	GAA	Sv%
Anaheim	9	535	6-2-1	1	1.91	.935	Edmonton	6	308	4-2-0	1	3.31	.893	Pittsburgh	10	555	1-6-2	0	3.14	.914
Arizona	8	405	4-3-0	2	1.93	.942	Florida	9	466	3-5-0	0	2.83	.919	San Jose	11	554	4-4-1	0	3.36	.890
Boston	11	631	5-5-0	0	3.33	.901	Los Angeles	6	317	2-3-0	1	2.27	.906	St. Louis	10	501	4-5-0	0	2.87	.911
Buffalo	10	560	3-4-2	1	2.36	.914	Minnesota	10	597	3-4-3	3	1.71	.936	Tampa Bay	8	483	4-2-2	0	2.24	.929
Calgary	9	540	7-2-0	0	2.44	.914	Montreal	13	781	1-9-3	0	3.38	.892	Toronto	1	60	1-0-0	0	2.00	.949
Carolina	8	436	4-4-0	0	2.61	.921	Nashville	14	758	9-4-0	2	2.37	.917	Vancouver	6	357	4-2-0	0	2.02	.941
Chicago	4	238	2-2-0	1	2.27	.935	New Jersey	6	372	3-2-1	0	2.26	.920	Vegas	-	-	-	-	-	-
Colorado	4	224	1-1-1	0	2.68	.910	NY Islanders	9	530	3-3-3	0	3.28	.901	Washington	8	473	4-4-0	0	2.79	.898
Columbus	8	403	4-2-0	0	2.08	.923	NY Rangers	10	538	3-4-2	0	3.12	.906	Winnipeg	6	343	3-0-3	0	2.10	.928
Dallas	10	521	5-3-1	0	2.19	.929	Ottawa	6	305	3-2-0	0	2.36	.923							
Detroit	13	657	5-3-2	1	2.56	.917	Philadelphia	9	412	4-3-0	0	4.22	.889							

45 | JONATHAN BERNIER



## 3 CHRIS BIGRAS

**POSITION: DEFENSEMAN**

**HEIGHT: 6' 1"**

**WEIGHT: 190 LBS.**

**SHOOTS: LEFT**

**BORN: FEBRUARY 22, 1995**

**BIRTHPLACE: ORILLIA, ONTARIO**

### TRANSACTIONS

Colorado's second selection (second round, 32nd overall) in the 2013 NHL Draft.

### CAREER HIGHS

**Goals/Game:** 1, March 1, 2016 at Minnesota

**Assists/Game:** 1 (2x), last: March 18, 2016 at Calgary

**Points/Game:** 1 (3x), last: March 18, 2016 at Calgary

**Point Streak:** -

**Goal Streak:** -

**Assist Streak:** -

**Shots/Game:** 2 (5x), last: March 28, 2016 at Nashville

**Ice Time/Game:** 19:25, April 1, 2016 vs. Washington

**Plus/Minus:** +1 (6x), last: Feb. 27, 2016 vs. Detroit

**Consec. Games:** 23 games, Jan. 14 - March 5, 2016

**Mult. Pt. Games:** -

**Career Shootouts:** No attempts

**Career Penalty Shots:** No attempts

### 2016-2017 SEASON

Spent the 2016-17 season with the San Antonio Rampage (AHL), recording 19 points (5g/14a) in 45 games...Missed two months due to an upper-body injury before returning to the ice on Dec. 27.

### CAREER

**2015-16:** Split his first full professional season between the Avalanche and the club's American Hockey League affiliate in San Antonio...Appeared in 31 games for the Avs, recording three points (1g/2a)...Spent the first half of the year with the Rampage, tallying 19 points

(6g/13a) in 37 contests...Was recalled from San Antonio on Jan. 13 and made his NHL debut on Jan. 14 vs. New Jersey...Picked up his first career point with an assist on Jan. 16 at Columbus...Scored his first NHL goal on March 1 at Minnesota...Missed four games due to a head injury, March 7-16...Prior to that, Bigras had appeared in all 23 contests since being recalled...Missed the final two games of the season, April 7-9, due to a foot injury. **2014-15:** Named to the Ontario Hockey League's First All-Star Team...Finished second among OHL defensemen in scoring with 71 points (20g/51a) in 62 games for Owen Sound...Ranked first among Owen Sound defensemen in all three scoring categories and led the entire team in assists...Scored 12 power-play goals, ranking second on the club and tied for first among OHL blueliners...Led Owen Sound and finished tied for sixth in the OHL with six game-winning goals...Scored two overtime goals, sharing the league lead in that category...Added three points (1g/2a) in five playoff games during the Attack's first-round series loss to Guelph...Signed an amateur tryout contract with Lake Erie (AHL) on April 7 and made his professional debut that night at the Chicago Wolves...Appeared in seven games overall for the Monsters, recording four assists (0g/4a)...Was named the second-best "Offensive Defenseman" and second-best "Defensive Defenseman" in the OHL Western Conference Coaches Poll...Also finished second in voting for the "Smartest Player" by the Western Conference coaches...Finished the season as the highest scoring defenseman in Owen Sound history with 155 points (35g/120a) in 234 career games...Played in both games for Team OHL in the CHL Subway Series vs. the Russian National Junior Team on Nov. 13 and 17...Was named the OHL Defenseman of the Month for December after collecting 13 points (4g/9a) in six games...Was named the OHL Player of the Week for Dec. 15-21 after recording seven points (2g/5a) in two games, which included a five-point night (2g/3a) on Dec. 17 vs. Plymouth...Registered two assists on Jan. 31 vs. Sudbury for 103 career helpers, breaking Jeremy Rebak's franchise record for assists by a blueliner...With a pair of assists on Feb. 19 at Barrie, Bigras became Owen Sound's all-time points leader among defensemen with his 143rd point, passing Bobby Sanguinetti...Prior to the season, was invited to Hockey Canada's National Junior Team Summer Development Camp in August and took part in the team's Selection Camp in December. **2013-14:** Appeared in 55 games for Owen Sound (OHL) and finished second among team defensemen with 26 points (4g/22a)...Added three points (1g/2a) in five playoff games for Owen Sound, tying him for second on the club in scoring...Was named the "Best Defensive Defenseman" in the OHL Western Conference Coaches Poll...Represented Canada at the 2014 IIHF World Junior Championship in Malmo, Sweden...Played in all seven games at the world juniors, posting a +2 plus/minus rating while helping Canada to a fourth-place finish...Participated in the Canadian Hockey League's Subway Super Series vs. Russia in November...Signed a three-year, entry-level contract with the Avalanche prior to the season on Sept. 17, 2013. **2012-13:** Led all Owen Sound



# AVALANCHE PLAYERS

defensemen with 38 points (8g/30a) while adding a +35 plus/minus rating in 68 games during the 2012-13 Ontario Hockey League season...Ranked second on the team in plus/minus, was third in assists (tied) and fifth in points...Was one of three Attack players to appear in all 68 games...Went on to skate in 12 postseason contests for Owen Sound, recording two assists...Won a gold medal with Team Canada at the 2013 IIHF World Under-18 Championship in Sochi, Russia...Recorded three assists and a +8 rating in seven games at the tournament...Prior to the 2012-13 campaign, Bigras helped lead Canada to the gold medal at the 2012 Ivan Hlinka Memorial Tournament in August...Was rated by NHL Central Scouting as the sixth-best North American defenseman in its final rankings for the 2013 Draft... Was tabbed as the 14th best North American skater overall. **2011-12:** Recorded 19 points (3g/16a) in 49 games during his first season with Owen Sound and was named the club's Rookie of the Year and Scholastic Player of the Year...Won a bronze medal with Team Ontario at the 2012 World Under-17 Hockey Challenge.

## INTERNATIONAL

Represented Canada at the 2014 IIHF World Junior Championship in Malmo, Sweden...Played in all seven games at the world juniors, posting a +2 plus/minus rating while helping Canada to a fourth-place finish... Won a gold medal with Team Canada at the 2013 IIHF World Under-18 Championship in Sochi, Russia... Recorded three assists and a +8 rating in seven games at the tournament...Prior to the 2012-13 campaign, Bigras helped lead Canada to the gold medal at the 2012 Ivan Hlinka Memorial Tournament in August.

## PERSONAL

Last name is pronounced *bee-GRAH*.



## STATISTICS

SEASON	TEAM	LEAGUE	GP	G	REGULAR SEASON							PLAYOFFS				
					A	PTS	PIM	+/-	PP	SH	GW	GP	G	A	PTS	PIM
2011-12	Owen Sound	OHL	49	3	16	19	33	-	-	-	-	5	2	3	5	0
2012-13	Owen Sound	OHL	68	8	30	38	34	-	-	-	-	12	0	2	2	8
2013-14	Owen Sound	OHL	55	4	22	26	46	-	-	-	-	5	1	2	3	4
	Canada	WJC	7	0	0	0	0	-	-	-	-	-	-	-	-	-
2014-15	Owen Sound	OHL	62	20	51	71	52	-	-	-	-	5	1	2	3	4
	Lake Erie	AHL	7	0	4	4	2	-	-	-	-	-	-	-	-	-
2015-16	San Antonio	AHL	37	6	13	19	6	-	-	-	-	-	-	-	-	-
	<b>Colorado</b>	<b>NHL</b>	<b>31</b>	<b>1</b>	<b>2</b>	<b>3</b>	<b>16</b>	<b>-2</b>	<b>0</b>	<b>0</b>	<b>0</b>	-	-	-	-	-
2016-17	San Antonio	AHL	45	5	14	19	37	-	-	-	-	-	-	-	-	-
<b>NHL TOTALS</b>			<b>31</b>	<b>1</b>	<b>2</b>	<b>3</b>	<b>16</b>	<b>-2</b>	<b>0</b>	<b>0</b>	<b>0</b>	-	-	-	-	-

## VS. NHL

	GP	G	A	PTS	PIM		GP	G	A	PTS	PIM		GP	G	A	PTS	PIM
Anaheim	-	-	-	-	-	Edmonton	2	0	0	0	0	Pittsburgh	-	-	-	-	-
Arizona	-	-	-	-	-	Florida	1	0	0	0	0	San Jose	2	0	0	0	0
Boston	-	-	-	-	-	Los Angeles	1	0	0	0	2	St. Louis	3	0	0	0	0
Buffalo	2	0	0	0	2	Minnesota	2	1	0	1	2	Tampa Bay	-	-	-	-	-
Calgary	1	0	1	1	0	Montreal	1	0	0	0	0	Toronto	-	-	-	-	-
Carolina	-	-	-	-	-	Nashville	2	0	0	0	0	Vancouver	2	0	0	0	0
Chicago	1	0	0	0	0	New Jersey	1	0	0	0	2	Vegas	-	-	-	-	-
Colorado	-	-	-	-	-	NY Islanders	-	-	-	-	-	Washington	1	0	0	0	2
Columbus	1	0	1	1	0	NY Rangers	-	-	-	-	-	Winnipeg	2	0	0	0	0
Dallas	2	0	0	0	0	Ottawa	1	0	0	0	2						
Detroit	2	0	0	0	4	Philadelphia	1	0	0	0	0						



## 8 JOE COLBORNE

**POSITION:** CENTER

**HEIGHT:** 6' 5"

**WEIGHT:** 221 LBS.

**SHOOTS:** LEFT

**BORN:** JANUARY 30, 1990

**BIRTHPLACE:** CALGARY, ALBERTA

### TRANSACTIONS

Boston's first choice (first round, 16th overall) in the 2008 NHL Entry Draft... Acquired by Toronto, along with Boston's first round choice (later traded to Anaheim - Anaheim selected Rickard Rakell) in the 2011 Entry Draft and Boston's second round choice (later traded to Colorado, later traded to Washington, later traded to Dallas - Dallas selected Mike Winther) in the 2012 Entry Draft, in exchange for Tomas Kaberle, Feb. 18, 2011... Acquired by Calgary in exchange for a fourth round choice (later traded to St. Louis - St. Louis selected Ville Husso) in the 2014 NHL Draft, Sept. 29, 2013... Signed by Colorado as a free agent, July 1, 2016.

### CAREER HIGHS

**Goals/Game:** 3, Oct. 15, 2016 vs. Dallas  
**Assists/Game:** 3, Oct. 9, 2014 at Edmonton  
**Points/Game:** 3 (3x), last: Oct. 15, 2016 vs. Dallas  
**Point Streak:** 4 games, March 1-7, 2014  
**Goal Streak:** 2 games (7x), last: March 20-21, 2016  
**Assist Streak:** 3 games, April 2-7, 2016  
**Shots/Game:** 6, Oct. 26, 2015 at NY Islanders  
**Ice Time/Game:** 23:54, Oct. 30, 2013 vs. Toronto  
**Plus/Minus:** +3 (3x), last: March 28, 2016 at Arizona  
**Consec. Games:** 65 games, Dec. 7, 2013 - Oct. 28, 2014  
**Multiple Point Games:** 23 total - 2 pts (20), 3 pts (3)  
**Career Shootouts:** 8-18 (44.4%), 2 GDG6  
**Career Penalty Shots:** No attempts

### 2016-2017 SEASON

Appeared in 62 games during his first season with the Avalanche, tallying eight points (4g/4a)...Recorded his

first career hat trick in the season opener against Dallas on Oct. 15 at Pepsi Center...Became the second player in Avalanche history to score a hat trick on Opening Night, joining Paul Stastny, who tallied three goals in the 2007-08 opener vs. Dallas (Oct. 3, 2007)...Was the first Avalanche player to record a hat trick in his debut with the team, and joined Real Cloutier as the only players in franchise history to accomplish that feat... Cloutier scored three times in the Quebec Nordiques' inaugural game on Oct. 10, 1979 against the Atlanta Flames...Two of Colborne's three goals came in the first period, making him the first Avs player to score two goals in the first period of season opener since Joe Sakic on Oct 10, 1998 vs. Ottawa...Missed two games due to a lower-body injury, Dec. 14-16...Recorded a season-high eight hits on Feb. 28 at Philadelphia, one shy of his career high (Oct. 31, 2015 at Edmonton).

### CAREER

**2015-16:** Set career highs in goals (19), assists (25) and points (44) while appearing in 73 games for the Calgary Flames...Finished fifth on the Flames in goals and was sixth in points...Missed the first five games of the season due to a broken thumb, Oct. 7-17... Played his 200th career game on Jan. 25 at Dallas... Ended the season with five multi-point efforts in his final seven games, tallying 11 points (3g/8a) during that stretch...Tied his career high with three points on April 7 vs. Vancouver. **2014-15:** Duplicated his point total from the previous season despite playing 16 fewer games...Recorded 28 points (8g/20a) in 64 contests for the Flames...Assisted on each of Mason Raymond's three goals for his first career three-assist night on Oct. 9 at Edmonton...Scored his first career shorthanded goal on Jan. 17 at San Jose. **PLAYOFFS:** Appeared in all 11 postseason games for the Flames... Scored his first career playoff goal, a shorthanded tally, on May 5 vs. Anaheim. **2013-14:** Appeared in a career-high 80 games with the Flames during his first full NHL season...Registered his first career multi-goal game on March 7 vs. NY Islanders. **2012-13:** Spent the majority of the year with the Toronto Marlies (AHL) before joining the Maple Leafs for five games at the end of the season...Finished second on the Marlies in points (42) and tied for the team lead in assists (28). **PLAYOFFS:** Made his Stanley Cup Playoff debut, appearing in Game 6 and 7 of Toronto's first-round series loss to Boston. **2011-12:** Appeared in 10 games for the Maple Leafs, tallying five points (1g/4a)...Scored his first NHL goal on Nov. 22 at Tampa Bay...Was selected to the 2011-12 AHL All-Star Classic with the Toronto Marlies... Named AHL Player of the Month for October. **2010-11:** Appeared in one game for the Maple Leafs, recording an assist in his NHL debut on April 9 vs. Montreal...Began the year with Boston's AHL affiliate in Providence before being acquired by Toronto on Feb. 18...Reported to the Toronto Marlies after the trade before his NHL call-up. **2009-10:** Was named to the WCHA Third All-Star Team as a sophomore at the University of Denver...Led the Pioneers with 22 goals and finished second with 41 points in 39 games...Scored a team-high 11 power-play goals, which tied him for sixth nationally...At the

8 | JOE COLBORNE

# AVALANCHE PLAYERS

completion of his college season, Colborne made his professional debut for the Providence Bruins (AHL)... Recorded two assists in six games. **2008-09:** Was named to the WCHA All-Rookie Team as a freshman at the University of Denver... Co-recipient of the Barry Sharp Memorial Award as DU's top freshman. **2007-08:** Tallied 90 points, including a league-leading 57 assists, in 55 games for Camrose of the Alberta Junior Hockey League... Named Canadian Junior A Player of the Year, AJHL playoff MVP and AJHL First-Team All-Star after leading Camrose to its second consecutive AJHL championship with a playoff-leading 16 points (8g/8a). **2006-07:** Earned co-Rookie of the Year honors for Camrose after netting 48 points (20g/28a) in 53 games... Helped Camrose to the AJHL and Doyle Cup titles in 2006-07.

## PERSONAL

Joe's father, Paul, played quarterback for the University of Calgary... Joe has three sisters who all played sports as well; his sister Melissa played professional basketball in Germany... Their grandfather (Paul's father) was a pitcher in the St. Louis Cardinals farm system... Participates in the Avalanche's "Break The Ice" community program, which gives kids with little or no skating experience the opportunity to receive free skating instruction.



## STATISTICS

SEASON	TEAM	LEAGUE	GP	REGULAR SEASON										PLAYOFFS				
				G	A	PTS	PIM	+/-	PP	SH	GW	GP	G	A	PTS	PIM		
2006-07	Camrose	AJHL	53	20	28	48	44	-	-	-	-	-	16	5	1	6	10	
2007-08	Camrose	AJHL	55	33	57	90	48	-	-	-	-	-	18	8	8	16	26	
2008-09	Univ. of Denver	WCHA	40	10	21	31	24	-	-	-	-	-	-	-	-	-	-	
2009-10	Univ. of Denver	WCHA	39	22	19	41	30	-	-	-	-	-	-	-	-	-	-	
	Providence	AHL	6	0	2	2	2	-	-	-	-	-	-	-	-	-	-	
2010-11	Providence	AHL	55	12	14	26	35	-	-	-	-	-	-	-	-	-	-	
	Toronto	AHL	20	8	8	16	8	-	-	-	-	-	-	-	-	-	-	
	<b>Toronto</b>	<b>NHL</b>	<b>1</b>	<b>0</b>	<b>1</b>	<b>1</b>	<b>0</b>	<b>+1</b>	<b>0</b>	<b>0</b>	<b>0</b>	-	-	-	-	-	-	
2011-12	Toronto	AHL	65	16	23	39	46	-	-	-	-	15	2	6	8	8		
	<b>Toronto</b>	<b>NHL</b>	<b>10</b>	<b>1</b>	<b>4</b>	<b>5</b>	<b>4</b>	<b>+2</b>	<b>0</b>	<b>0</b>	<b>0</b>	-	-	-	-	-		
2012-13	Toronto	AHL	65	14	28	42	53	-	-	-	-	4	0	1	1	2		
	<b>Toronto</b>	<b>NHL</b>	<b>5</b>	<b>0</b>	<b>0</b>	<b>0</b>	<b>2</b>	<b>-1</b>	<b>0</b>	<b>0</b>	<b>0</b>	<b>2</b>	<b>0</b>	<b>0</b>	<b>0</b>	<b>0</b>		
<b>2013-14</b>	<b>Calgary</b>	<b>NHL</b>	<b>80</b>	<b>10</b>	<b>18</b>	<b>28</b>	<b>34</b>	<b>-17</b>	<b>1</b>	<b>0</b>	<b>1</b>	-	-	-	-	-		
<b>2014-15</b>	<b>Calgary</b>	<b>NHL</b>	<b>64</b>	<b>8</b>	<b>20</b>	<b>28</b>	<b>43</b>	<b>+7</b>	<b>1</b>	<b>1</b>	<b>1</b>	<b>11</b>	<b>1</b>	<b>2</b>	<b>3</b>	<b>20</b>		
<b>2015-16</b>	<b>Calgary</b>	<b>NHL</b>	<b>73</b>	<b>19</b>	<b>25</b>	<b>44</b>	<b>27</b>	<b>-9</b>	<b>3</b>	<b>0</b>	<b>2</b>	-	-	-	-	-		
<b>2016-17</b>	<b>Colorado</b>	<b>NHL</b>	<b>62</b>	<b>4</b>	<b>4</b>	<b>8</b>	<b>34</b>	<b>-21</b>	<b>2</b>	<b>0</b>	<b>0</b>	-	-	-	-	-		
<b>NHL TOTALS</b>			<b>295</b>	<b>42</b>	<b>72</b>	<b>114</b>	<b>144</b>	<b>-38</b>	<b>7</b>	<b>1</b>	<b>4</b>	<b>13</b>	<b>1</b>	<b>2</b>	<b>3</b>	<b>20</b>		

## VS. NHL

	GP	G	A	PTS	PIM		GP	G	A	PTS	PIM		GP	G	A	PTS	PIM
Anaheim	14	1	5	6	2	Edmonton	16	5	8	13	18	Pittsburgh	8	2	2	4	8
Arizona	15	3	3	6	6	Florida	6	1	3	4	0	San Jose	15	3	3	6	7
Boston	10	0	1	1	4	Los Angeles	17	0	3	3	6	St. Louis	9	1	0	1	4
Buffalo	9	2	4	6	10	Minnesota	12	0	2	2	6	Tampa Bay	9	1	1	2	0
Calgary	3	0	0	0	2	Montreal	9	1	2	3	8	Toronto	6	1	2	3	2
Carolina	7	1	3	4	6	Nashville	12	0	0	0	2	Vancouver	14	2	5	7	5
Chicago	13	0	3	3	4	New Jersey	8	0	3	3	2	Vegas	-	-	-	-	
Colorado	7	1	2	3	4	NY Islanders	8	3	2	5	6	Washington	6	0	2	2	2
Columbus	6	1	0	1	2	NY Rangers	9	2	0	2	2	Winnipeg	12	2	4	6	8
Dallas	13	4	5	9	6	Ottawa	7	4	2	6	4						
Detroit	8	1	0	1	4	Philadelphia	7	0	2	2	4						



## 14 BLAKE COMEAU

**POSITION:** LEFT WING

**HEIGHT:** 6' 1"

**WEIGHT:** 202 LBS.

**SHOOTS:** RIGHT

**BORN:** FEBRUARY 18, 1986

**BIRTHPLACE:** MEADOW LAKE, SASK.

### TRANSACTIONS

NY Islanders' second choice (second round, 47th overall) in the 2004 NHL Entry Draft...Claimed off waivers by Calgary, Nov. 25, 2011...Acquired by Columbus in exchange for a fifth-round choice (Eric Roy) in the 2013 Entry Draft, April 3, 2013...Signed by Pittsburgh as a free agent, July 1, 2014...Signed as a free agent by Colorado, July 1, 2015.

### CAREER HIGHS

**Goals/Game:** 3 (2x), last: Nov. 26, 2014 vs. Toronto

**Assists/Game:** 3, March 14, 2010 vs. Toronto

**Points/Game:** 3 (7x), last: Feb. 21, 2015 at St. Louis

**Point Streak:** 6 games, March 2-12, 2009

**Goal Streak:** 3 games (3x), last: Jan. 11-15, 2011

**Assist Streak:** 4 games, March 11-16, 2010

**Shots/Game:** 7 (3x), last: March 5, 2016 vs. Nashville

**Ice Time/Game:** 23:40, Dec. 31, 2009 at Ottawa

**Plus/Minus:** +4, Jan. 21, 2012 at Edmonton

**Consec. Games:** 77 games, Feb. 11, 2015 - Jan. 22, 2016

**Multiple Point Games:** 42 total - 2 pts (35), 3 pts (7)

**Career Shootouts:** 2-5 (40.0%), 1 GDG6

**Career Penalty Shots:** No attempts

### 2016-2017 SEASON

Appeared in 77 games during his second season with the Avalanche, tallying 20 points (8g/12a)...Ranked fourth on the club in hits (129)...Missed four games due to a groin injury, Nov. 6-13...Returned to the lineup on Nov. 15 vs. Los Angeles, recording a goal and a team-high six hits...Tallied his sixth career short-handed goal on Dec. 11 at Toronto...Appeared in his

600th NHL game on Jan. 12 vs. Anaheim...Scored the game-winning goal, had an assist and was +3 on Feb. 25 vs. Buffalo...Did not dress on April 4 vs. Chicago due to injury (lower body).

### CAREER

**2015-16:** Set career highs in games played (81) and assists (24) during his first season with the Avalanche...His 36 points were the second-most of his career (46 with the New York Islanders in 2010-11)...Shared the team lead with two short-handed goals...Finished third on the Avs in hits (173)...Missed his only game of the season due to the birth of his daughter (Finley) on Jan. 22 vs. St. Louis...That snapped a career-high streak of 77 consecutive games played...Appeared in his 500th NHL game and recorded his 200th NHL point on Nov. 14 at Montreal...Equaled his career high with seven shots on March 5 vs. Nashville...Scored his 100th NHL goal on March 28 at Nashville. **2014-15:** Spent the 2014-15 season with the Pittsburgh Penguins where he recorded 16 goals and 15 assists for 31 points in 61 games...Shared the team lead with five game-winning goals, which included two overtime winners...All 16 of his tallies came at even strength, ranking fourth on the Penguins...Finished second on the team with 188 hits...Comeau's five game-winners were a career high, as was his +6 plus/minus rating...Recorded his second career hat trick, which included the overtime winner, on Nov. 26 vs. Toronto...Scored the OT winner in a 1-0 victory over the Avalanche on Dec. 18 at the CONSOL Energy Center. **PLAYOFFS:** Dressed in all five playoff games for the Pens, tallying one goal (1g/0a)...Scored a goal for his first career playoff point in Game 1 of the first-round series against the Rangers at Madison Square Garden on April 16. **2013-14:** Recorded a career-high 197 hits in 61 games for Columbus...His 197 hits ranked fifth on the team...Set a club record with 11 hits on Dec. 3 vs. Tampa Bay...Skated in his 400th career NHL game on Dec. 29 vs. Pittsburgh. **PLAYOFFS:** Appeared in all six playoff games for the Blue Jackets...Finished second on the club with 34 hits during the postseason...Made his Stanley Cup Playoff debut in Game 1 of the first-round series at Pittsburgh on April 16. **2012-13:** Spent most of the season with Calgary before joining Columbus on April 3...Dressed in 33 games for the Flames, tallying seven points (4g/3a), and nine contests for the Blue Jackets, notching five points (2g/3a)...Was leading Calgary in hits (72) at the time of the trade. **2011-12:** Split the season between the Islanders and Flames...Saw action in 16 games for New York (0g/0a) and 58 for Calgary (5g/10a)...Skated in his 300th NHL game on Feb. 18 at Los Angeles. **2010-11:** Set career highs in goals (24), assists (22), points (46), shots (182) and games played (77) with the New York Islanders...Finished fourth on the team in goals, while ranking fifth in both points and assists (tied)...Was second on the club in game-winning goals (3-tied), third in hits (120) and fourth in shots...Appeared in his 200th NHL game on Dec. 23, 2010 at New Jersey. **2009-10:** Spent his first full NHL season with the Islanders, totaling 35 points (17g/18a) in 61 games...Recorded his first career NHL hat trick

14 | BLAKE COMEAU

# AVALANCHE PLAYERS

on March 2 vs. Chicago. **2008-09:** Spent most of the year with the Islanders but also saw time with Bridgeport (AHL)...Dressed in his 100th career NHL game on March 21 at Ottawa. **2007-08:** Split the year between the Islanders and Bridgeport of the American Hockey League...Registered his first NHL goal (also GWG) and first career assist on Dec. 21 at Pittsburgh. **2006-07:** Made his NHL debut on Dec. 7 vs. Montreal and went on to appear in three games for the Islanders...Played most of the year with the Bridgeport Sound Tigers of the AHL, tallying 43 points (12g/31a) in 61 contests. **2005-06:** Was named to the WHL West First All-Star Team during his final season with Kelowna...Notched 74 points (21g/53a) in 60 regular-season games, while adding 13 points (4g/9a) in 12 playoff contests for the Rockets...Joined the Bridgeport Sound Tigers (AHL) at the conclusion of the WHL campaign, notching three assists in seven Calder Cup playoff games. **2004-05:** Helped Kelowna capture the WHL championship and advance to the Memorial Cup for the third straight year...Finished third on the Rockets in playoff scoring with 18 points (6g/12a) in 24 contests...Added three goals in three games at the Memorial Cup.

**2003-04:** Won the Memorial Cup as a member of the Kelowna Rockets...Appeared in all four games at the tournament (0g/0a). **2002-03:** Spent his first full season with the Kelowna Rockets, who won the WHL title and advanced to the Memorial Cup.

## INTERNATIONAL

Won a gold medal with Team Canada at the 2006 IIHF World Junior Championship held in British Columbia... Led the Canadians in scoring during the tournament with seven points (3g/4a) in six games...Also helped Canada capture gold at the 2004 IIHF U18 Junior World Cup.

## PERSONAL

Blake and his wife, Lacey, have two daughters, Zoie (4) and Finley (1)...On Martin Luther King Jr. Day in 2017, Blake and Tyson Barrie helped serve 1,200 meals at the annual Volunteers of America "Those Who Hunger Dinner"...Last name is pronounced *KOH-moh*.

## STATISTICS

SEASON	TEAM	LEAGUE	REGULAR SEASON										PLAYOFFS					
			GP	G	A	PTS	PIM	+/-	PP	SH	GW	GP	G	A	PTS	PIM		
2001-02	Sask. Contacts	SMHL	42	27	33	60	-	-	-	-	-	-	-	-	-	-	-	-
	Kelowna	WHL	3	0	0	0	4	-	-	-	-	-	-	-	-	-	-	-
2002-03	Kelowna	WHL	54	5	18	23	77	-	-	-	-	-	19	2	1	3	20	-
2003-04	Kelowna	WHL	71	10	23	33	123	-	-	-	-	-	17	4	2	6	23	-
2004-05	Kelowna	WHL	65	24	23	47	108	-	-	-	-	-	24	6	12	18	34	-
2005-06	Kelowna	WHL	60	21	53	74	85	-	-	-	-	-	12	4	9	13	22	-
	Bridgeport	AHL	-	-	-	-	-	-	-	-	-	-	7	0	3	3	0	-
2006-07	Canada	WJC	6	3	4	7	8	-	-	-	-	-	-	-	-	-	-	-
	Bridgeport	AHL	61	12	31	43	46	-	-	-	-	-	-	-	-	-	-	-
2007-08	NY Islanders	NHL	3	0	0	0	0	0	0	0	0	0	-	-	-	-	-	-
	Bridgeport	AHL	31	4	15	19	30	-	-	-	-	-	-	-	-	-	-	-
2008-09	NY Islanders	NHL	51	8	7	15	22	+1	1	0	1	-	-	-	-	-	-	-
	Bridgeport	AHL	19	4	15	19	22	-	-	-	-	-	2	0	0	0	0	-
2009-10	NY Islanders	NHL	53	7	18	25	32	-17	2	0	0	-	-	-	-	-	-	-
	NY Islanders	NHL	61	17	18	35	40	-2	0	1	2	-	-	-	-	-	-	-
2010-11	NY Islanders	NHL	77	24	22	46	43	-17	5	1	3	-	-	-	-	-	-	-
2011-12	NY Islanders	NHL	16	0	0	0	6	-11	0	0	0	-	-	-	-	-	-	-
	Calgary	NHL	58	5	10	15	24	0	0	0	0	-	-	-	-	-	-	-
2012-13	Calgary	NHL	33	4	3	7	14	-9	0	1	1	-	-	-	-	-	-	-
	Columbus	NHL	9	2	3	5	6	+5	0	0	0	-	-	-	-	-	-	-
2013-14	Columbus	NHL	61	5	11	16	36	-2	0	0	0	6	0	0	0	0	10	-
2014-15	Pittsburgh	NHL	61	16	15	31	65	+6	0	0	5	5	1	0	1	8	-	
2015-16	Colorado	NHL	81	12	24	36	58	-9	2	2	3	-	-	-	-	-	-	
2016-17	Colorado	NHL	77	8	12	20	58	-19	2	1	1	-	-	-	-	-	-	
<b>NHL TOTALS</b>			<b>641</b>	<b>108</b>	<b>143</b>	<b>251</b>	<b>404</b>	<b>-74</b>	<b>12</b>	<b>6</b>	<b>16</b>	<b>11</b>	<b>1</b>	<b>0</b>	<b>1</b>	<b>18</b>		

## VS. NHL

	GP	G	A	PTS	PIM		GP	G	A	PTS	PIM		GP	G	A	PTS	PIM
Anaheim	21	5	3	8	8	Edmonton	19	5	4	9	10	Pittsburgh	27	3	5	8	11
Arizona	19	2	3	5	15	Florida	26	3	4	7	21	San Jose	21	2	2	4	6
Boston	22	1	5	6	6	Los Angeles	22	1	4	5	8	St. Louis	19	3	5	8	8
Buffalo	17	4	6	10	16	Minnesota	25	2	2	4	30	Tampa Bay	21	1	5	6	10
Calgary	12	1	1	2	20	Montreal	22	5	3	8	8	Toronto	22	8	7	15	12
Carolina	25	1	10	11	26	Nashville	22	4	5	9	12	Vancouver	21	2	5	7	12
Chicago	17	4	4	8	4	New Jersey	29	7	9	16	14	Vegas	-	-	-	-	-
Columbus	18	3	4	7	10	NY Islanders	13	2	1	3	11	Washington	21	0	4	4	20
Colorado	16	4	4	8	8	NY Rangers	31	13	10	23	18	Winnipeg	24	4	7	11	26
Dallas	21	3	5	8	18	Ottawa	22	5	8	13	4						
Detroit	17	4	6	10	14	Philadelphia	29	6	2	8	18						

14 | BLAKE COMEAU



## 37 J.T. COMPHER

**POSITION:** LEFT WING

**HEIGHT:** 6' 0"

**WEIGHT:** 193 LBS.

**SHOOTS:** RIGHT

**BORN:** APRIL 8, 1995

**BIRTHPLACE:** NORTHBROOK, ILLINOIS

### TRANSACTIONS

Buffalo's third choice (second round, 35th overall) in the 2013 NHL Draft... Acquired by Colorado, along with Mikhail Grigorenko, Nikita Zadorov and a second-round pick (later traded to San Jose — San Jose selected Jeremy Roy) in the 2015 NHL Draft, in exchange for Jamie McGinn and Ryan O'Reilly, June 26, 2015.

### CAREER HIGHS

**Goals/Game:** 1 (3x), last: March 31, 2017 vs. St. Louis

**Assists/Game:** 1 (2x), last: April 6, 2017 vs. Minnesota

**Points/Game:** 1 (5x), last: April 6, 2017 vs. Minnesota

**Point Streak:** -

**Goal Streak:** -

**Assist Streak:** -

**Shots/Game:** 5, March 31, 2017 vs. St. Louis

**Ice Time/Game:** 18:38, April 2, 2017 at Minnesota

**Plus/Minus:** +3, April 4, 2017 vs. Chicago

**Consec. Games:** 21 games, March 2, 2017 - present

**Mult. Pt. Games:** -

**Career Shootouts:** No attempts

**Career Penalty Shots:** No attempts

### 2016-2017 SEASON

Split his first professional season between San Antonio (AHL) and the Avalanche... Spent the first half of the year with the Rampage, tallying 30 points (13g/17a) in 41 games... Was recalled by the Avs on March 1 and appeared in each of Colorado's final 21 games to end the year... Recorded five points (3g/2a) in his 21 NHL games... Made his NHL debut on March 2 at Ottawa...

Scored his first NHL goal, the game winner, on March 15 vs. Detroit (Jimmy Howard)... Talled a goal and a career-high five shots on March 31 vs. St. Louis... Picked up his first career assist on April 2 at Minnesota... Ranked third on the Rampage in scoring at the time of his recall... Following the season, Compher represented Team USA at the 2017 IIHF World Championship in Germany/France... Appeared in all eight games for the Americans, recording two goals (2g/0a).

### CAREER

**2015-16:** Named one of 10 finalists for the Hobey Baker Award after tallying 63 points (16g/47a) in 38 games while captaining the University of Michigan... Named a Second-Team All-American (West) and earned All-Big Ten First Team honors... Led the nation in assists and finished second in points behind teammate Kyle Connor (71)... His 47 assists were the most by a Michigan player since Brendan Morrison set the school record with 57 in 1996-97... The junior forward finished second in the country in points-per-game (1.66), trailing only Connor (1.87)... Led the team and conference and ranked fourth in the nation in plus/minus rating (+35)... Tied for first on the Wolverines in power-play scoring with 24 points (5g/19a)... Played most of the season on a line with Connor and Tyler Motte ("CCM Line"), with the trio contributing over half of the team's 136 goals (70 goals, 51.5%) after being put together on Dec. 4... Talled a career-high five points (2g/3a) on Jan. 8 at Michigan State and was later named the Big Ten First Star of the Week on Jan. 12... Became the 84th player in school history to join the 100-point club after recording two assists on Feb. 19 vs. Ferris State, the first junior player to do so since Carl Hagelin in 2010... Notched five assists against Penn State in the Big Ten Semifinal on March 18, becoming the first Michigan player to record five helpers in a game since Chad Kolarik on March 28, 2008... Recorded three points (1g/2a) vs. Minnesota in the Big Ten Championship Game on March 19... Was named to the NCAA Midwest Regional All-Tournament Team after scoring two goals in the Regional Final against North Dakota on March 26... Finished the season with points in 26 of his last 27 games, which included an 18-game point streak from Dec. 4 to Feb. 25 (10g/26a)... Was on an eight-game point streak (5g/11a) when Michigan's season ended in a loss to North Dakota in the Regional Final... Ended his college career with 118 points (39g/79a) in 107 games at Michigan... Signed a three-year, entry-level contract with Colorado after the season on April 25... Played for the U.S. Men's National Team at the 2016 IIHF World Championship held in Russia. **2014-15:** Registered 24 points (12g/12a) in 34 games during his sophomore season at the University of Michigan... Recorded two hat tricks, Feb. 28 vs. Wisconsin and March 7 at Penn State... Scored the game-winning goal in the Big Ten Semifinals vs. Michigan State on March 20... Represented the United States at the 2015 IIHF World Junior Championship in Toronto/Montreal, appearing in five games (0g/0a). **2013-14:** Was named the Big Ten Rookie of the Year after recording 31 points (11g/20a) in 35 games... Earned spots on the Big Ten Second All-

37 J.T. COMPHER

# AVALANCHE PLAYERS

Star Team and All-Rookie Team...Led the Wolverines in points, assists, plus/minus rating (+13) and short-handed goals (3)...Named the recipient of Michigan's Hal Downes Award as Team MVP, Hazel "Doc" Losh Award as the team's scoring leader and Decker Club Rookie of the Year Award...Registered two assists in his first collegiate game, the season opener on Oct. 10 vs. Boston College...Earned Big Ten First Star honors on Jan. 28 after notching five points (3g/2a) in the Jan. 23-24 series vs. Michigan State. **2012-13:** Recorded 50 points (18g/32a) in 52 games with the United States National Team Development Program's Under-18 Team, which included 24 points (7g/17a) in 21 USHL games for the squad...Played in the All-American Prospects Game. **2011-12:** Split time during the season between the U.S. National Team Development Program's Under-17 and Under-18 teams...Totaled 42 points (15g/27a) in 40 games for the Under-17 squad and 14 points (8g/6a) in 20 games for the Under-18 squad... Had 27 points (13g/14a) in 32 USHL contests.

## INTERNATIONAL

Represented Team USA at the 2017 IIHF World Championship in Germany/France...Appeared in all eight games for the Americans, recording two goals (2g/0a)...Also played for the U.S. Men's National Team at the 2016 IIHF World Championship in Russia... Registered three points (1g/2a) while playing in all 10 tournament games for Team USA...Represented the United States at the 2015 IIHF World Junior Championship in Toronto/Montreal, appearing in five games (0g/0a)...Captained Team USA to a silver medal

at the 2013 IIHF Under-18 World Championship... Named one of the top three players on the U.S. squad by tournament coaches after recording seven points (3g/4a) in seven games...Recorded five points (2g/3a) in six games at the 2012 IIHF Under-18 World Championship, helping the United States to the gold medal...Tallied five points (4g/1a) in four games at the 2013 Five Nations Tournament...Won a silver medal with Team USA at the World Under-17 Hockey Challenge in 2011-12 where he had nine points (3g/6a) in five contests.

## PERSONAL

Full name is Joseph Taylor Compher...Hosted a 3-on-3 hockey tournament near his hometown of Northbrook, Illinois in August 2017, which raised money for the Northbrooke Bluehawks Scholarship fund...Helped raise money for prostate cancer research in 2011 when the U.S. NTDP Under-17 team played the Chicago Steel (USHL), which is near his hometown of Northbrook after his father Bob's successful recovery from treatment.

## STATISTICS

SEASON	TEAM	LEAGUE	REGULAR SEASON										PLAYOFFS				
			GP	G	A	PTS	PIM	+/-	PP	SH	GW	GP	G	A	PTS	PIM	
2011-12	U.S. Nat'l U-17	NTDP	17	8	15	23	18	-	-	-	-	-	-	-	-	-	
	U.S. Nat'l U-17	USHL	32	13	14	27	37	-	-	-	-	-	-	-	-	-	
	U.S. Nat'l U-18	NTDP	9	4	3	7	4	-	-	-	-	-	-	-	-	-	
2012-13	U.S. Nat'l U-18	NTDP	31	11	15	26	18	-	-	-	-	-	-	-	-	-	
	U.S. Nat'l U-18	USHL	21	7	17	24	23	-	-	-	-	-	-	-	-	-	
2013-14	Univ. of Michigan	Big Ten	35	11	20	31	22	-	-	-	-	-	-	-	-	-	
2014-15	Univ. of Michigan	Big Ten	34	12	12	24	40	-	-	-	-	-	-	-	-	-	
	United States	WJC	5	0	0	0	0	-	-	-	-	-	-	-	-	-	
2015-16	Univ. of Michigan	Big Ten	38	16	47	63	28	-	-	-	-	-	-	-	-	-	
	United States	WC	10	1	2	3	2	-	-	-	-	-	-	-	-	-	
2016-17	San Antonio	AHL	41	13	17	30	22	-	-	-	-	-	-	-	-	-	
	<b>Colorado</b>	<b>NHL</b>	<b>21</b>	<b>3</b>	<b>2</b>	<b>5</b>	<b>4</b>	<b>0</b>	<b>1</b>	<b>0</b>	<b>1</b>	-	-	-	-	-	
	United States	WC	8	2	0	2	0	-	-	-	-	-	-	-	-	-	
<b>NHL TOTALS</b>			<b>21</b>	<b>3</b>	<b>2</b>	<b>5</b>	<b>4</b>	<b>0</b>	<b>1</b>	<b>0</b>	<b>1</b>	-	-	-	-	-	

## VS. NHL

	GP	G	A	PTS	PIM		GP	G	A	PTS	PIM		GP	G	A	PTS	PIM
Anaheim	-	-	-	-	-	Edmonton	2	1	0	1	0	Pittsburgh	-	-	-	-	-
Arizona	1	0	0	0	0	Florida	-	-	-	-	-	San Jose	-	-	-	-	-
Boston	-	-	-	-	-	Los Angeles	-	-	-	-	-	St. Louis	4	1	0	1	0
Buffalo	-	-	-	-	-	Minnesota	2	0	2	2	0	Tampa Bay	-	-	-	-	-
Calgary	1	0	0	0	0	Montreal	-	-	-	-	-	Toronto	-	-	-	-	-
Carolina	1	0	0	0	0	Nashville	-	-	-	-	-	Vancouver	-	-	-	-	-
Chicago	2	0	0	0	0	New Jersey	1	0	0	0	0	Vegas	-	-	-	-	-
Colorado	-	-	-	-	-	NY Islanders	-	-	-	-	-	Washington	1	0	0	0	2
Columbus	-	-	-	-	-	NY Rangers	-	-	-	-	-	Winnipeg	1	0	0	0	0
Dallas	1	0	0	0	0	Ottawa	2	0	0	0	2						
Detroit	2	1	0	1	0	Philadelphia	-	-	-	-	-						



## 9 MATT DUCHENE

**POSITION:** CENTER

**HEIGHT:** 5' 11"

**WEIGHT:** 195 LBS.

**SHOOTS:** LEFT

**BORN:** JANUARY 16, 1991

**BIRTHPLACE:** HALIBURTON, ONTARIO

### TRANSACTIONS

Colorado's first selection (first round, third overall) in the 2009 NHL Entry Draft.

### CAREER HIGHS

**Goals/Game:** 3, Nov. 4, 2011 at Dallas

**Assists/Game:** 3 (3x), last: Feb. 4, 2017 vs. Winnipeg

**Points/Game:** 4 (2x), last: March 8, 2013 vs. Chicago

**Point Streak:** 9 games, Feb. 8 - March 12, 2014

**Goal Streak:** 4 games (2x), last: Feb. 11-18, 2013

**Assist Streak:** 6 games, Feb. 26 - March 8, 2014

**Shots/Game:** 10, Oct. 18, 2014 at Montreal

**Ice Time/Game:** 25:51, Jan. 16, 2014 vs. New Jersey

**Plus/Minus:** +3 (10x), last: April 4, 2017 vs. Chicago

**Consec. Games:** 153, Oct. 9, 2014 - March 16, 2016

**Mult. Pt. Gm:** 101 total - 2 pts (77), 3 pts (22), 4 pts (2)

**Career Shootouts:** 18-48 (37.5%), 8 GDG

**Career Penalty Shots:** No attempts

### 2016-2017 SEASON

Finished second on the Avalanche in points (41) and goals (18-tied) while appearing in 77 games... Ranked second on the club in game-winning goals (3) and finished third in assists... Led the NHL in faceoff percentage at 62.6%, shattering the single-season Avalanche record set by Andrei Nikolishin (58.1) in 2003-04... It was the fifth-highest percentage since the NHL began tracking faceoffs in 1998-99, trailing only Yanic Perreault (65.2 in 2003-04), Joe Nieuwendyk (63.2 in 1998-99) and Perreault again in 2002-03 (62.9) and 2000-01 (62.7)... Duchene became the first

Avs player to lead the league in faceoff percentage... Won a league-best 66.5% of his draws at home and finished second on the road at 58.6%... Had a team-high five multi-goal games, the most by an Avalanche player since 2010-11, when he and David Jones both had five... Appeared in his 500th NHL game on Oct. 22 at Florida... Passed Paul Stastny (160) for ninth place on the franchise goals list on Oct. 29 at Arizona... Missed four games due to a head injury, Nov. 13-19... Led the Avs with six goals and shared the team lead with 10 points in December... Scored twice on Dec. 14 vs. Philadelphia to move into seventh place on the franchise goals list, passing Kamensky (166) and Alex Tanguay (167)... Picked up his 400th NHL point on Dec. 29 at Dallas... Did not dress on Jan. 23 vs. San Jose (illness)... Won 20-of-24 faceoffs (career-high 83.3%) and tied his personal best with three assists on Feb. 4 vs. Winnipeg... With a goal and two assists on April 4 against Chicago, Duchene took sole possession of 10th place on the franchise's all-time points list with 417, passing Valeri Kamensky (414)... Tied Kamensky with his 414th point on March 15 vs. Detroit... Following the season, he helped Team Canada to a silver medal at the 2017 IIHF World Championship in Germany/France... Prior to the season, he helped Canada win gold at the World Cup of Hockey in Toronto.

### CAREER

**2015-16:** Led the Avalanche with a career-high 30 goals, the first Avs player to hit the 30-goal mark since 2006-07 (Joe Sakic 36, Milan Hejduk 35)... Also led the club in points (59), game-winning goals (6-tied), faceoff percentage (57.9) and takeaways (43)... His 57.9 faceoff percentage ranked fourth in the NHL... Represented the Avalanche at the 2016 NHL All-Star Game in Nashville... Was named the NHL's Third Star for the month of November... Led all players with 11 goals during the month, breaking the Avalanche record for goals in November (10) set by Claude Lemieux in 1995... Was the first Avs player to score 11 goals in a single month since Milan Hejduk had 12 in March of 2003... Duchene's 20 points (11g/9a) were a career high for a single month and ranked second in the NHL behind Patrick Kane (23)... It was the most points by a Colorado player in November since Joe Sakic (22) in 2000... Named the NHL's Player of the Week for Nov. 9-15... Led the league with four goals and eight points in three games during the week, notching multi-point performances in each of his three outings... With a pair of goals on Nov. 19 at Pittsburgh, Duchene passed Mats Sundin for 11th place on the franchise's points list with 335 and 12th place on the franchise goal list with 136... Recoded his 200th NHL assist on Nov. 21 at Washington... Scored his 139th career goal on Dec. 1 at New Jersey, passing Adam Deadmarsh (138) for sole possession of 11th place on the franchise's all-time goals list... Missed six games due to a knee injury, March 18-29... Scored his 30th goal of the year on April 3 vs. St. Louis, the first Avs player in nine years to reach that mark... Following the season, helped Canada win the gold medal at the 2016 IIHF World Championship in Russia. **2014-15:** Appeared in all 82 games for the first



# AVALANCHE PLAYERS

time in his career...Shared the team lead in game-winning goals with four...Became the first player in Avalanche/Nordiques history to lead the team in game-winning goals for three straight seasons...Finished second on the Avs in shots (207), plus/minus rating (+3) and faceoff percentage (52.2%)...Led the team in even-strength scoring with 48 points (19g/29a)... Participated in all 14 shootouts for the Avs, going 6-for-14 (42.9%) with two game-deciding goals...Led Colorado in scoring during the month of October (3g/6a), January (3g/7a) and February (tied-3g/7a)... Fired a career-high 10 shots on Oct. 18 at Montreal, the most by an Avalanche player since Ryan Smyth had 11 on Oct. 16, 2007 vs. Calgary... Scored the fastest goal to begin a period by an Avalanche player in 2014-15, lighting the lamp 12 seconds into the third frame on Jan. 10 vs. Dallas... Recorded his 300th NHL point on Feb. 16 vs. Arizona and appeared in his 400th NHL game on Feb. 28 vs. Minnesota... Following the season, helped Team Canada win the gold medal at the 2015 IIHF World Championship held in the Czech Republic.

**2013-14:** Led the Avalanche in scoring with a career-high 70 points (23g/47a) in 71 games... His 70 points were the most by an Avalanche player since Paul Stastny had 78 in 2009-10... Also paced the club in assists and game-winning goals (6-tied), both career bests as well... Duchene's +8 plus/minus rating was

also his highest as an NHL player... Finished third on the squad with 217 shots... Scored nine goals in October, tying the Avalanche record for goals in the month of October... Shared the league lead with three game-winning goals in October... Scored the game winner in three straight Colorado victories, Oct. 12-19... Was the first Avalanche player to be credited with the GWG in three consecutive victories since Marek Svatos in November 2005... Scored twice on Oct. 15 vs. Dallas to reach 200 points for his NHL career... At 22 years, 272 days, he became the fourth-youngest player in franchise history to reach 200 points... Only Hall-of-Famers Joe Sakic (21.148), Michel Goulet (21.337), Mats Sundin (21.348) reached the mark at a younger age... Recorded his second career fighting major on Nov. 14 at St. Louis (both vs. Vladimir Sobotka)... Left in the third period on Nov. 16 vs. Florida due to injury (oblique), forcing him to miss three games from Nov. 19-23... Was named the NHL's Third Star of the Week for Dec. 16-22 after leading all players with nine points (2g/7a) in four games... Recorded four straight multi-point games, Dec. 16-21, the first Avs player to accomplish that feat since Paul Stastny in October 2008... Appeared in his 300th NHL game on Dec. 27 at Chicago... Logged a career-high 25:51 of ice time on Jan. 16 vs. New Jersey... Scored his 100th NHL goal on Feb. 8 at NY Islanders, becoming the 20th player in

## STATISTICS

SEASON	TEAM	LEAGUE	REGULAR SEASON										PLAYOFFS				
			GP	G	A	PTS	PIM	+/-	PP	SH	GW	GP	G	A	PTS	PIM	
2007-08	Brampton	OHL	64	30	20	50	22	-	-	-	-	5	1	1	2	10	
2008-09	Brampton	OHL	57	31	48	79	42	-	-	-	-	21	14	12	26	21	
2009-10	Colorado	NHL	81	24	31	55	16	+1	10	1	2	6	0	3	3	0	
	Canada	WC	7	4	3	7	0	-	-	-	-	-	-	-	-	-	
2010-11	Colorado	NHL	80	27	40	67	33	-8	3	0	2	-	-	-	-	-	
	Canada	WC	7	0	0	0	2	-	-	-	-	-	-	-	-	-	
2011-12	Colorado	NHL	58	14	14	28	8	-11	5	0	2	-	-	-	-	-	
2012-13	Frolunda	Sweden	19	4	10	14	12	-	-	-	-	-	-	-	-	-	
	Ambri-Piotta	Swiss	4	2	3	5	2	-	-	-	-	-	-	-	-	-	
	Colorado	NHL	47	17	26	43	12	-12	2	0	3	-	-	-	-	-	
2013-14	Canada	WC	8	4	1	5	0	-	-	-	-	-	-	-	-	-	
	Colorado	NHL	71	23	47	70	19	+8	5	0	6	2	0	3	3	2	
	Canada	Olympics	4	0	0	0	0	-	-	-	-	-	-	-	-	-	
2014-15	Colorado	NHL	82	21	34	55	16	+3	2	0	4	-	-	-	-	-	
	Canada	WC	10	4	8	12	2	-	-	-	-	-	-	-	-	-	
2015-16	Colorado	NHL	76	30	29	59	24	-8	8	0	6	-	-	-	-	-	
	Canada	WC	10	5	5	10	2	-	-	-	-	-	-	-	-	-	
2016-17	Colorado	NHL	77	18	23	41	12	-34	3	1	3	-	-	-	-	-	
	Canada	W-Cup	6	2	2	4	2	-	-	-	-	-	-	-	-	-	
	Canada	WC	10	1	0	1	0	-	-	-	-	-	-	-	-	-	
<b>NHL TOTALS</b>			<b>572</b>	<b>174</b>	<b>244</b>	<b>418</b>	<b>140</b>	<b>-61</b>	<b>38</b>	<b>2</b>	<b>28</b>	<b>8</b>	<b>0</b>	<b>6</b>	<b>6</b>	<b>2</b>	

## VS. NHL

	GP	G	A	PTS	PIM		GP	G	A	PTS	PIM		GP	G	A	PTS	PIM
Anaheim	23	6	9	15	6	Edmonton	30	7	22	29	12	Pittsburgh	10	4	0	4	0
Arizona	25	11	8	19	12	Florida	11	5	6	11	0	San Jose	23	7	7	14	16
Boston	10	3	6	9	0	Los Angeles	22	4	11	15	6	St. Louis	30	7	9	16	16
Buffalo	10	5	4	9	6	Minnesota	39	5	14	19	6	Tampa Bay	12	8	5	13	4
Calgary	33	7	9	16	4	Montreal	11	2	8	10	2	Toronto	11	3	4	7	2
Carolina	11	3	4	7	0	Nashville	30	11	17	28	6	Vancouver	31	10	10	20	2
Chicago	31	12	18	30	10	New Jersey	12	3	6	9	0	Vegas	-	-	-	-	-
Colorado	-	-	-	-	-	NY Islanders	12	2	2	4	0	Washington	11	1	3	4	2
Columbus	22	6	10	16	8	NY Rangers	11	3	5	8	0	Winnipeg	25	11	13	24	8
Dallas	32	11	18	29	4	Ottawa	11	4	4	8	4						
Detroit	23	9	9	18	2	Philadelphia	10	4	3	7	2						

9 | MATT DUCHENE

franchise history and ninth in Avalanche history to reach the century mark in goals...Had a career-high nine-game point streak from Feb. 8 to March 12...Also had a personal-best six-game assist streak during that stretch from Feb. 26 to March 8...Led the Avs with 17 points (4g/13a) in 14 games in March...Tallied his fourth career OT goal on March 10 vs. Winnipeg...Left after one shift on March 29 vs. San Jose due to a knee injury, forcing him to miss the final eight games of the regular season...Helped Canada win the gold medal at the 2014 Olympic Winter Games in Sochi, Russia.

**PLAYOFFS:** Appeared in two postseason games, tallying three assists (0g/3a)...Missed the first five games of the opening-round series against Minnesota due to injury (knee)...Returned to the lineup in Game 6 at Minnesota on April 28, recording one assist in 18:52 of ice time...Had a pair of assists in Colorado's Game 7 loss to the Wild on April 30 at Pepsi Center.

**2012-13:** Shared the team scoring lead with 43 points (17g/26a) in 47 games...Also led Colorado in assists, game-winning goals (3), shots (132), faceoff percentage (54.6%) and takeaways (44)...Finished second on the club in goals and led all Avs forwards in ice time (20:55)...Ranked sixth in the NHL in takeaways...Scored a goal in four straight games, Feb. 11-18, matching his career-long goal streak...Recorded back-to-back three-point games, Feb. 16 at Edmonton (1g/2a) and Feb. 18 vs. Nashville (1g/2a), the first Colorado player to register consecutive three-point games since Tomas Fleischmann from Dec. 13-15, 2010...Missed his only game of the season on Feb. 26 at San Jose (groin)...Set a career high with three assists and tied his career high with four points on March 8 vs. Chicago...Had another three-assist game on April 26 at Phoenix...Scored the latest overtime goal in franchise history on March 10 vs. San Jose, lighting the lamp with one second left in OT (4:59)...It was Duchene's third career OT winner and the first goal at the 4:59 mark of overtime in an NHL game since March 18, 2012 (Philadelphia's Scott Hartnell vs. Pittsburgh)...Won 24-of-29 faceoffs (82.8%) on March 27 at Calgary, equaling the second-most faceoff wins in Avalanche history...It was the most faceoff victories by an NHL player since Patrice Bergeron also won 24 on Nov. 15, 2011 vs. New Jersey...Duchene's 82.8% faceoff win percentage was the highest in Avs history among players who had taken at least 25 draws or won at least 20...Prior to the NHL season, Matt played in Sweden for Frolunda and in Switzerland for Ambri-Piotta.

**2011-12:** Was limited to 58 games due to injuries...Registered his first career hat trick and had a personal-high four points (3g/1a) on Nov. 4 at Dallas...Became only the second Colorado Avalanche player to record a hat trick before his 21st birthday, joining Radim Vrbata in 2001-02...Scored his second career overtime goal on Dec. 23 vs. Tampa Bay...Appeared in his 200th NHL game before leaving with a knee injury on Dec. 29 vs. Phoenix...That knee injury forced him to miss 20 games from Dec. 31 to Feb. 17...Was leading the Avalanche in goals (12) and ranked second in points (24) at the time of his injury...Was placed on IR, Dec. 31 (retro to Dec. 29), and activated on Feb. 18...Left with

an ankle injury on March 6 vs. Minnesota, forcing him to miss four games from March 8-14.

**2010-11:** Became the youngest player in franchise history to lead the team in scoring, collecting 67 points (27g/40a) in 80 games...Duchene was 20 years, 84 days on the final day of the regular season, breaking the previous mark of 20 years, 268 days set by Joe Sakic in 1989-90...Was also the youngest player to lead any NHL team in scoring during the 2010-11 campaign...Shared the team lead in games, goals and assists...24 of his 27 goals came at even strength...Fired a team-high 202 shots...Made his first career appearance at the NHL All-Star Game on Jan. 30 in Carolina, scoring a goal while also attempting the first penalty shot in All-Star Game history (unsuccessful)...Duchene, who turned 20 on Jan. 16, was the youngest Avalanche player to ever participate in an NHL All-Star Game and the second-youngest in franchise history behind Owen Nolan (19 years, 340 days in 1992)...Had 33 points at home (18g/15a) and 34 on the road (9g/25a)...Recorded his first career fighting major on Nov. 15 vs. St. Louis (Vladimir Sobotka)...Had three points (1g/2a) while appearing in his 100th NHL game on Nov. 19 vs. NY Rangers...Was named the NHL's First Star of the Week for Dec. 13-19 after collecting seven points (4g/3a) in four games...Tallied his first career overtime goal on Dec. 19 vs. Ottawa...Became the youngest player in franchise history to reach 100 career points, doing so at the age of 20 years, 10 days on Jan. 26 vs. Phoenix...Sakic held the previous record by notching his 100th point at the age of 20 years, 163 days...Suffered a hand injury on Feb. 14 vs. Calgary, forcing him to miss two games, Feb. 16-19.

**2009-10:** Named to the NHL All-Rookie Team and was a finalist for the Calder Trophy...Led all NHL rookies in scoring with 55 points (24g/31a) in 81 games...Shared the rookie goal scoring lead with John Tavares and ranked second among rookies in assists...Finished second on the Avalanche in goals and led the club in power-play goals (10) and multi-goal games (6)...Ranked among the league's top rookies in games (57th), power-play goals (2nd), shots (4th-180) and shooting percentage (1st-13.3%)...After totaling 10 points (3g/7a) and a -9 rating in his first 25 games, Duchene had 45 points (21g/24a) and a +10 rating over his last 56 contests...Made his NHL debut in the season opener on Oct. 1 vs. San Jose, recording an assist...He and Ryan O'Reilly became the first 18-year-olds to ever play for the Avalanche...Scored his first NHL goal on Oct. 17 at Detroit...Named the NHL's Third Star of the Week for Nov. 30 to Dec. 6...Scored two goals in back-to-back games, Nov. 30 at Tampa Bay and Dec. 2 at Florida...Became the first 18-year-old with consecutive multiple-goal games since Florida's Radek Dvorak in November 1995...Joined T.J. Hensick (Feb. 2-4, 2008) as the only rookies in Avalanche history to post back-to-back multi-goal games...Was the NHL Rookie of the Month for December after leading all first-year players with 13 points (5g/8a) in 14 games...Tallied the winning goal in the shootout to clinch a playoff spot for the Avs on April 6 at Vancouver...Left the April 9 game against Chicago due to injury (torso) and missed the season finale on

## AVALANCHE PLAYERS

April 11 vs. Los Angeles. **PLAYOFFS:** Appeared in all six postseason games for Colorado, recording three points (0g/3a)...Finished second on the team in assists and tied for third in scoring...Made his Stanley Cup playoff debut in Game 1 of the WCQF at San Jose on April 14, tallying an assist for his first career playoff point... Collected two assists and was +2 in Game 2 at San Jose on April 16. **2008-09:** Finished third on the Brampton Battalion (OHL) with 79 points (31g/48a) in 57 games...Ranked second on the club in assists and was third in goals and plus/minus (+32)...Shared the team lead in both power-play tallies (12) and short-handed goals (4)...Added 26 points (14g/12a) in 21 playoff games as the Battalion advanced to the OHL Finals...Led the league with six game-winning goals in the postseason...Participated in the 2009 OHL All-Star Classic and the CHL Top Prospects Game...Voted the "Best Playmaker" and "Best Stickhandler" in the OHL's Eastern Conference Coaches Poll...Captured the Bobby Smith Trophy as the OHL's Scholastic Player of the Year...Was ranked No. 2 among North American skaters in NHL Central Scouting's final rankings for the 2009 Entry Draft. **2007-08:** Recorded 50 points (30g/20a) in 64 games during his first season with Brampton...Ranked second on the team in goals and fifth in points...Won a gold medal with Team Ontario at the 2008 World Under-17 Challenge, registering 10 points (4g/6a) in six contests.

## INTERNATIONAL

Has won gold medals with Team Canada at the Olympics (2014), the World Cup of Hockey (2016), two world championships (2015, 2016) and one Under-18 world championship (2008)...Has represented his nation at six world championships overall (2010-11, 2013, 2015-17)...Won silver with Canada at the 2017 IIHF World Championship in Germany/France, notching a goal (1g/0a) in 10 games...Helped Canada win gold at the 2016 World Cup of Hockey in Toronto, recording four points (2g/2a) in six games...Won a gold medal with Canada at the 2014 Olympic Winter Games in Sochi, Russia...Skated in four of Canada's six games (0g/0a), including the semifinal and gold-medal game...Finished third among all tournament skaters in faceoff percentage (70.6%)...The 23-year old was the youngest member of the Canadian Olympic roster...Helped his country win gold at the 2016 IIHF World Championship in Russia...Recorded 10 points (5g/5a) with a +10 plus/minus rating in 10 games at the tournament, finishing tied for second on the Canadians in both goals and points...His +10 rating also ranked second on the team...Also won gold with Canada at the 2015 IIHF World Championship held in the Czech Republic...Recorded 12 points (4g/8a) with a +10 plus/minus rating in 10 games for the Canadians...His 12 points tied him for third on the team and also third among all tournament scorers...Appeared in all eight games for Canada at the 2013 IIHF World Championship in Stockholm and Helsinki, finishing second on the team with four goals while adding one assist for five points... Totaled seven points (4g/3a) in seven games at the 2010 IIHF World Championship in Germany, finishing

second on the team in goals and points (tied)...Led Canada with a +5 rating during that event...Won a gold medal as a member of Team Canada at the 2008 IIHF World Under-18 Championship in Kazan, Russia, recording eight points (5g/3a) in seven games... Captained Canada's gold medal-winning team at the 2008 Under-18 Ivan Hlinka tournament in Slovakia, totaling five points (1g/4a) in four contests.

## PERSONAL

Was a die-hard Avalanche fan growing up...Plays the guitar and is a big country music fan...In 2014, Matt performed a song on stage with country star Thomas Rhett in Loveland, Colorado...During the 2016 NHL All-Star Weekend in Nashville, Matt played guitar on stage with country artist Lee Brice...Is an avid fisherman...Lived with Adam Foote during each of his first two seasons...Matt's uncle, Newell Brown, is an assistant coach with the Vancouver Canucks...Newell was an assistant with the Ducks during their Stanley Cup championship season of 2006-07...Matt's father, Vince, backstopped the Ontario juvenile champion Minden Monarchs in 1984-85...Purchases tickets to every Avalanche home game, donating those tickets to numerous charity organizations...Was nominated for the 2016 NHL Player Foundation Award for his community efforts...In conjunction with the NHL/NHLPA's Hockey Fights Cancer Awareness Month, Matt has co-hosted a hockey clinic that benefits children who have or are impacted by cancer from Rocky Mountain Children's Health Foundation in each of the last three seasons (2014-15 to 2016-17)...Worked with CCM to create a one-of-a-kind pair of skates that he wore in the 2016 NHL Stadium Series game...The skates, which were auctioned off after the game, raised nearly \$18,000 for CureSearch for Children's Cancer, a national non-profit foundation that raises funds to help find treatments and cures for childhood cancer patients...On Dec. 8, 2015, Matt took part in the "Think It Up Live" event at George Washington High School in Denver, where over 200 students and teachers from Denver area school districts came together to brainstorm ideas for learning projects...The event was part of the "Think It Up" initiative, which supports students, teachers and schools in helping generate excitement about learning and building a sense of optimism about the changes underway in classrooms...On Dec. 3, 2013, Matt and Erik Johnson helped present 70 new bicycles and helmets to students from Emerald Elementary School in Broomfield, Colo., at a holiday party hosted by "A Precious Child"...During the 2013 National Salute to Veteran Patients Week, Matt visited the Denver VA Medical Center on Feb. 19 to visit military veterans who continue to fight personal battles of recuperation, pain and loneliness...Helps raise money for the Jessica Redfield Foundation, which funds scholarships to support upcoming young journalism students...Matt purchases and donates equipment for the giveSPORTS volunteer drive at Pepsi Center each summer, and volunteered at the event in 2015...Participates in the Avalanche's Player Clinics, which included spending an evening with players from Colorado Special Hockey on Nov. 5, 2010.



## 24<sup>A.J.</sup> GREER

**POSITION:** LEFT WING

**HEIGHT:** 6' 3"

**WEIGHT:** 204 LBS.

**SHOOTS:** LEFT

**BORN:** DECEMBER 14, 1996

**BIRTHPLACE:** JOLIETTE, QUEBEC

### TRANSACTIONS

Colorado's second selection (second round, 39th overall) in the 2015 NHL Draft.

### CAREER HIGHS

**Goals/Game:** -

**Assists/Game:** 1, Nov. 17, 2016 at Dallas

**Points/Game:** 1, Nov. 17, 2016 at Dallas

**Point Streak:** -

**Goal Streak:** -

**Assist Streak:** -

**Shots/Game:** 4, Nov. 21, 2016 at Columbus

**Ice Time/Game:** 16:34, Nov. 13, 2016 vs. Boston

**Plus/Minus:** +1, Nov. 17, 2016 at Dallas

**Consec. Games:** 4 games, Nov. 17-23, 2016

**Mult. Pt. Games:** -

**Career Shootouts:** No attempts

**Career Penalty Shots:** No attempts

### 2016-2017 SEASON

Spent most of the 2016-17 season with San Antonio (AHL) but also saw his first NHL action with the Avalanche...Was recalled by Colorado on Nov. 12 and made his NHL debut on Nov. 13 vs. Boston before being reassigned on Nov. 14...Was recalled for the second time in less than a week on Nov. 16 and skated in four more games for the Avs before being sent back to the Rampage on Nov. 24...Recorded his first NHL point with an assist on Nov. 17 at Dallas and finished with one point (0g/1a) in five games with Colorado...Ranked second on the Rampage in scoring with 38

points (15g/23a) in 63 games...Was also second on the club in goals, assists and power-play tallies (6)...Represented San Antonio at the 2017 AHL All-Star Classic on Jan. 30 in Allentown, Pennsylvania...Signed a three-year, entry-level contract with the Avalanche on July 1, 2016.

### CAREER

**2015-16:** Began the season at Boston University before joining the Rouyn-Noranda Huskies of the Quebec Major Junior Hockey League...Played in the first 18 games of BU's season, tallying five points (1g/4a)...Left the school on Dec. 17 and recorded 27 points (16g/11a) in 33 contests for Rouyn-Noranda, helping the Huskies win their first President's Cup championship...Added 57 PIM, 11 power-play points (6g/5a) and finished the season with a +8 plus/minus rating...Made his debut with Rouyn-Noranda on Dec. 28 at Gatineau...Finished third on the Huskies in QMJHL playoff scoring with 22 points (12g/10a) in 20 contests...His 12 goals tied for the club lead...Had a +14 plus/minus rating during the postseason...Scored two game-winning goals, Games 3 and 4 of the President's Cup Final on May 7-8...Tallied three points (1g/2a) in the series-clinching Game 6 of the President's Cup Final...Helped Rouyn-Noranda reach the Memorial Cup Final...Registered two points (1g/1a) and a tournament-high 30 PIM in five Memorial Cup contests...Scored his goal in the opening game of the Memorial Cup on May 21 vs. Brandon. **2014-15:** Completed his freshman season at Boston University, helping the Terriers to the Hockey East regular season and tournament championships, and to the NCAA Frozen Four title game...Recorded seven points (3g/4a) in 37 games as the youngest rookie forward in the NCAA...Made his collegiate hockey debut and scored his first goal on Oct. 10 at UMass...Registered an assist in the Hockey East championship game against UMass Lowell on March 21 and had another helper in the NCAA Northeast Regional Final win over Minnesota Duluth on March 28...Scored a goal in the NCAA Frozen Four semifinal win vs. No. 1-seed North Dakota on April 9. **2013-14:** Tallied 63 points (24g/39a) in 34 games as co-captain with Kimball Union Academy in New Hampshire...Registered six points (2g/4a) in eight games with the Boston Jr. Bruins under-18 team...Tallied two goals and added an assist in two contests with the Des Moines Buccaneers of the USHL. **2012-13:** Recorded 35 points (16g/19a) in 30 games with Kimball Union Academy. **Other:** Spent the 2011-12 season with Collège Esther-Blondin Phénix, helping the team to a silver medal in the 2012 Telus Cup—the Canadian Midget National Championship—and to the QMAAA Championship, where he scored the game-winning goal in the title game.

### PERSONAL

Was the winner of the Yanick Dupre Memorial Award as the 2016-17 IOA/American Specialty AHL Man of the Year...The award has been presented annually since 1998 to an AHL player for his outstanding contributions to his local community and charitable organizations...Greer made raising awareness of childhood cancer

## AVALANCHE PLAYERS

a top priority in San Antonio, from scheduling weekly visits during off-days to providing game tickets and locker room tours...Helped the Rampage's Face Off Against Kids Cancer initiative and exceeded a local St. Baldrick's Foundation event that raised more than \$88,000 for children's cancer research...In addition, Greer actively participated in the Rampage's Pink in the Rink event in support of breast cancer awareness, and volunteered his time to assist the efforts of Spurs Sports

& Entertainment's nonprofit partner Silver & Black Give Back through the Team Up Challenge, providing funding for youth-led service projects that better the San Antonio community...Became the second player in Rampage history to receive the award (Josh Tordjman, 2009-10)...First name is Anthony-John.



### STATISTICS

SEASON	TEAM	LEAGUE	GP	REGULAR SEASON										PLAYOFFS				
				G	A	PTS	PIM	+/-	PP	SH	GW	GP	G	A	PTS	PIM		
2012-13	Kimball Union	USHS	30	16	19	35	-	-	-	-	-	-	-	-	-	-	-	-
2013-14	Kimball Union	USHS	34	24	39	63	-	-	-	-	-	-	-	-	-	-	-	-
	Des Moines	USHL	2	2	1	3	2	-	-	-	-	-	-	-	-	-	-	-
2014-15	Boston Univ.	H-East	37	3	4	7	18	-	-	-	-	-	-	-	-	-	-	-
2015-16	Boston Univ.	H-East	18	1	4	5	10	-	-	-	-	-	-	-	-	-	-	-
	Rouyn-Noranda	QMJHL	33	16	11	27	57	-	-	-	-	-	20	12	10	22	28	
2016-17	San Antonio	AHL	63	15	23	38	78	-	-	-	-	-	-	-	-	-	-	-
	Colorado	NHL	5	0	1	1	4	-2	0	0	0	0	-	-	-	-	-	-
<b>NHL TOTALS</b>			<b>5</b>	<b>0</b>	<b>1</b>	<b>1</b>	<b>4</b>	<b>-2</b>	<b>0</b>	<b>0</b>	<b>0</b>	<b>0</b>	-	-	-	-	-	-

### VS. NHL

	GP	G	A	PTS	PIM		GP	G	A	PTS	PIM		GP	G	A	PTS	PIM
Anaheim	-	-	-	-	-	Edmonton	1	0	0	0	2	Pittsburgh	-	-	-	-	-
Arizona	-	-	-	-	-	Florida	-	-	-	-	-	San Jose	-	-	-	-	-
Boston	1	0	0	0	0	Los Angeles	-	-	-	-	-	St. Louis	-	-	-	-	-
Buffalo	-	-	-	-	-	Minnesota	1	0	0	0	2	Tampa Bay	-	-	-	-	-
Calgary	-	-	-	-	-	Montreal	-	-	-	-	-	Toronto	-	-	-	-	-
Carolina	-	-	-	-	-	New Jersey	-	-	-	-	-	Vancouver	-	-	-	-	-
Chicago	-	-	-	-	-	Nashville	-	-	-	-	-	Vegas	-	-	-	-	-
Colorado	-	-	-	-	-	NY Islanders	-	-	-	-	-	Washington	-	-	-	-	-
Columbus	1	0	0	0	0	NY Rangers	-	-	-	-	-	Winnipeg	-	-	-	-	-
Dallas	1	0	1	1	0	Ottawa	-	-	-	-	-						
Detroit	-	-	-	-	-	Philadelphia	-	-	-	-	-						



## 6<sup>ERIK</sup> JOHNSON

**POSITION: DEFENSEMAN**

**HEIGHT: 6' 4"**

**WEIGHT: 225 LBS.**

**SHOOTS: RIGHT**

**BORN: MARCH 21, 1988**

**BIRTHPLACE: BLOOMINGTON, MINN.**

### TRANSACTIONS

St. Louis' first choice (first round, first overall) in the 2006 NHL Entry Draft...Acquired by Colorado, along with Jay McClement and a first-round pick (Duncan Siemens) in the 2011 Entry Draft, in exchange for Kevin Shattenkirk, Chris Stewart and a second-round choice (Ty Rattie) in the 2011 Entry Draft, Feb. 18, 2011.

### CAREER HIGHS

**Goals/Game:** 2, Dec. 13, 2014 vs. St. Louis

**Assists/Game:** 3 (6x), last: March 4, 2014 at Chicago

**Points/Game:** 3 (6x), last: March 4, 2014 at Chicago

**Point Streak:** 5 games (2x), last: Nov. 19-27, 2009

**Goal Streak:** 4 games, Dec. 20-27, 2014

**Assist Streak:** 4 games (2x), last: Dec. 13-19, 2011

**Shots/Game:** 9, March 24, 2016 vs. Philadelphia

**Ice Time/Game:** 30:25, Nov. 15, 2014 at New Jersey

**Plus/Minus:** +4, Nov. 14, 2015 at Montreal

**Consec. Games:** 59, April 27, 2013 - Feb. 8, 2014

**Mult. Pt Games:** 40 total - 2 pts (34), 3 pts (6)

**Career Shootouts:** 0-3 (0.0%)

**Career Penalty Shots:** No attempts

### 2016-2017 SEASON

Ranked third among Colorado defensemen with 17 points (2g/15a) despite playing just 46 games...Missed 36 games due to a broken leg he suffered after blocking a shot on Dec. 3 vs. Dallas...Was placed on Injured Reserve, Dec. 6, and activated on Feb. 25...Was tied for first among Avalanche defensemen in scoring at the time of the injury with 11 points (1g/10a)...Finished

second on the team in blocked shots for the year with 98...Scored his fourth career overtime goal on April 4 vs. Chicago, his first as a member of the Avalanche...Prior to the season, Johnson represented Team USA at the World Cup of Hockey in Toronto.

### CAREER

**2015-16:** Finished second among Colorado defensemen in goals (11) and ranked third in points (27), while appearing in 73 games...Shared the team lead with two short-handed goals, the first Avalanche defenseman to tally two SHG in a season since Karlis Skrastins in 2005-06...Ranked second on the club in blocked shots (197) and ice time (23:26)...Opened the year by scoring in each of the first two games, Oct. 8-10, the first Avs defenseman to score a goal in each of his first two games of a season since Aaron Miller in 1996-97...Recorded his 200th NHL point on Nov. 12 at Boston...Was a career-high +4 on Nov. 14 at Montreal...Left the Jan. 4th contest due to a lower-body injury, forcing him to miss nine games...Was placed on IR, Jan. 13 (retro to Jan. 4) and activated on Jan. 23...Played in his 500th NHL game on Feb. 2 vs. Chicago, becoming the first defenseman from the 2006 draft class to reach 500 contests...Set a career high with nine shots on March 24 vs. Philadelphia, the most by an Avalanche defenseman in a single game since Rob Blake had nine on March 12, 2004 at Phoenix.

**2014-15:** Missed the final 34 games of the season due to a knee injury...Was selected to his first NHL All-Star Game but did not participate in the contest because of the injury...Johnson was the first Avalanche defenseman to be selected to the All-Star Game since Rob Blake in 2003-04...Set a career high with 12 goals, tied for first among Colorado defensemen...Johnson's 12 goals were tied for first among all NHL blueliners at the time of his injury...Led the Avalanche in average ice time at 24:25 per game...Finished second among team defensemen in scoring with 23 points (12g/11a)...Logged a career-high 30:25 of ice time on Nov. 15 at New Jersey, the most minutes by an Avalanche player in a non-overtime game since March 9, 2008 (Scott Hannan, 32:14, at Dallas)...EJ was the first Avs player to log over 30 minutes in a game since Kyle Quincey (30:18) on Jan. 11, 2010 at Calgary (shootout win)...Did not dress on Nov. 26 vs. Chicago due to injury (neck)...Led the team with six goals in December, the most by an Avs defenseman in a single month since Blake had seven in March of 2003...Recorded a career-high four-game goal streak from Dec. 20-27, the first Avs defenseman to score in four consecutive games since Sandis Ozolinsh from Nov 13-20, 1996...Tallied his first career two-goal game on Dec. 13 vs. St. Louis. **2013-14:** Led all Colorado defensemen with 39 points, tying his career high set in 2009-10 with St. Louis...Also led all Avs defensemen with a career-high 30 assists...Finished third among team blueliners in goals (9)...Led the club in ice time at 23:00 per game...Also paced the squad in even-strength ice time at 19:21 per game...Was second on the team in blocked shots (130)...Appeared in a career-high 80 games...Left with a back injury on Jan. 14 at

# AVALANCHE PLAYERS

Chicago but did not miss any games...Was suspended two games by the NHL for a slashing penalty on Feb. 8 at NY Islanders...Served the two-game suspension from Feb. 26-28...Tied his career high with three assists on Feb. 1 vs. Buffalo and March 4 at Chicago...Received a match penalty on March 14 vs. Anaheim...Appeared in his 400th career game on March 27 vs. Vancouver, becoming the first defenseman from the 2006 draft class to reach 400 contests (13th player overall). **PLAYOFFS:** Appeared in all seven postseason games and led Colorado in ice time with an average of 26:01 per contest...Logged a team-high 30:22 of ice time and had an assist in his Stanley Cup Playoff debut on April 17 vs. Minnesota...Scored his first career playoff goal in Game 7 vs. Minnesota on April 30. **2012-13:** Ranked fourth on the Avalanche in ice time (20:45)...Appeared in his 300th NHL contest on Jan. 22 vs. Los Angeles...Missed 11 games due to a head injury, Feb. 14 to March 6...Placed on IR, Feb. 22 (retroactive to Feb. 11) and activated on March 7...Recorded a career-high eight hits on March 23 at Dallas...Left in the first period on April 11 at Los Angeles due to a wrist injury, forcing him to sit out six games from April 13-26. **2011-12:** Led all

Colorado defensemen in scoring with 26 points (4g/22a) in 73 games...Missed five games due to a groin injury, Nov. 23 to Dec. 2...Placed on IR, Nov. 26 (retroactive to Nov. 21) and activated on Dec. 4...Had an assist in four straight games, Dec. 13-19, equaling the longest assist streak of his NHL career...Did not dress on Jan. 10 vs. Nashville due to a hand injury...Left in the first period on Feb. 22 vs. Los Angeles due to back spasms but returned the next game...Missed three contests because of a back injury, March 20-24...Recorded his 100th career assist on March 30 at Calgary. **2010-11:** Was acquired by Colorado on Feb. 18 and went on to appear in 22 games for the Avalanche, collecting 10 points (3g/7a)...Led the Avalanche in ice time in 20 of his 22 games after joining the team, averaging 24:33 per game...Appeared in 77 combined games with Colorado and St. Louis, notching 29 points (8g/21a)...Made his Avalanche debut on Feb. 19 at San Jose...Tied his personal high with three points (0g/3a) on March 24 vs. Toronto...Scored his third career overtime goal on Oct. 23 vs. Pittsburgh...Tallied his first career short-handed goal on Dec. 31 vs. Phoenix. **2009-10:** Led all Blues defensemen with 39 points, 10 goals, 29

## STATISTICS

SEASON	TEAM	LEAGUE	GP	G	REGULAR SEASON							PLAYOFFS					
					A	PTS	PIM	+/-	PP	SH	GW	GP	G	A	PTS	PIM	
2003-04	Holy Angels	USHS	31	13	21	34	-	-	-	-	-	-	-	-	-	-	-
2004-05	U.S. Nat'l U-17	NTPD	26	5	9	14	14	-	-	-	-	-	-	-	-	-	-
	U.S. Nat'l U-17	NAHL	31	6	6	12	12	-	-	-	-	-	-	-	-	-	-
2005-06	U.S. Nat'l U-18	NTDP	36	12	22	34	78	-	-	-	-	-	-	-	-	-	-
	U.S. Nat'l U-18	NAHL	11	4	11	15	10	-	-	-	-	-	-	-	-	-	-
	United States	WJC	7	1	3	4	18	-	-	-	-	-	-	-	-	-	-
2006-07	U. of Minnesota	WCHA	41	4	20	24	50	-	-	-	-	-	-	-	-	-	-
	United States	WJC	7	4	6	10	16	-	-	-	-	-	-	-	-	-	-
	United States	WC	7	0	2	2	4	-	-	-	-	-	-	-	-	-	-
2007-08	St. Louis	NHL	69	5	28	33	28	-9	4	0	3	-	-	-	-	-	-
	Peoria	AHL	1	0	0	0	2	-	-	-	-	-	-	-	-	-	-
2008-09																	
2009-10	St. Louis	NHL	79	10	29	39	79	+1	6	0	2	-	-	-	-	-	-
	United States	Olympics	6	1	0	1	4	-	-	-	-	-	-	-	-	-	-
2010-11	St. Louis	NHL	55	5	14	19	37	-8	1	1	2	-	-	-	-	-	-
	Colorado	NHL	22	3	7	10	19	-5	2	0	0	-	-	-	-	-	-
2011-12	Colorado	NHL	73	4	22	26	26	-7	1	0	1	-	-	-	-	-	-
2012-13	Colorado	NHL	31	0	4	4	18	-3	0	0	0	-	-	-	-	-	-
	United States	WC	10	2	2	4	20	-	-	-	-	-	-	-	-	-	-
2013-14	Colorado	NHL	80	9	30	39	61	+5	2	0	2	7	1	1	2	2	2
2014-15	Colorado	NHL	47	12	11	23	33	+2	3	0	2	-	-	-	-	-	-
2015-16	Colorado	NHL	73	11	16	27	50	-19	3	2	0	-	-	-	-	-	-
2016-17	Colorado	NHL	46	2	15	17	9	-6	0	0	1	-	-	-	-	-	-
	United States	W-Cup	2	0	0	0	2	-	-	-	-	-	-	-	-	-	-
<b>NHL TOTALS</b>			<b>575</b>	<b>61</b>	<b>176</b>	<b>237</b>	<b>360</b>	<b>-49</b>	<b>22</b>	<b>3</b>	<b>13</b>	<b>7</b>	<b>1</b>	<b>1</b>	<b>2</b>	<b>2</b>	<b>2</b>

## VS. NHL

	GP	G	A	PTS	PIM		GP	G	A	PTS	PIM		GP	G	A	PTS	PIM
Anaheim	25	0	9	9	30	Edmonton	30	3	13	16	20	Pittsburgh	10	2	4	6	4
Arizona	25	2	6	8	10	Florida	11	0	1	1	2	San Jose	28	4	8	12	20
Boston	11	0	2	2	6	Los Angeles	24	3	8	11	14	St. Louis	22	5	3	8	4
Buffalo	9	2	7	9	2	Minnesota	35	1	8	9	45	Tampa Bay	9	1	1	2	4
Calgary	26	2	8	10	8	Montreal	9	1	4	5	2	Toronto	11	2	8	10	0
Carolina	11	2	0	2	6	Nashville	34	0	6	6	33	Vancouver	27	5	4	9	12
Chicago	34	4	18	22	16	New Jersey	8	1	2	3	5	Vegas	-	-	-	-	-
Colorado	9	1	3	4	2	NY Islanders	9	1	2	3	8	Washington	11	2	4	6	4
Columbus	28	3	15	18	35	NY Rangers	10	1	2	3	10	Winnipeg	22	1	7	8	4
Dallas	34	5	8	13	36	Ottawa	12	1	3	4	4						
Detroit	31	6	9	15	14	Philadelphia	10	0	3	3	0						

6 | ERIK JOHNSON

assists, 186 shots, six power-play goals and 79 games played...Johnson's 10 goals and 39 points were the most by a St. Louis defenseman since Chris Pronger in 2003-04 (14 goals, 54 points)...Scored 17 seconds into overtime on Nov. 19 vs. Phoenix, the quickest OT goal by a Blues player since Al MacInnis scored 15 seconds into overtime on Oct. 28, 2000...Matched a career best with points in five straight games from Nov. 19 to Nov. 27...Appeared in his 100th NHL game on Dec. 15 vs. Calgary...Scored his second OT goal of the year on April 5 vs. Columbus. **2008-09:** Missed the entire season after suffering an off-ice knee injury on Sept. 16...Underwent surgery on Nov. 20. **2007-08:** Led all Blues defensemen with 33 points (5g/28a) in 69 games during his rookie season...Ranked second among NHL rookie defensemen in both assists and points (tied)...Represented the Western Conference at the 2008 NHL Young Guns Game...Made his NHL debut on Oct. 4 at Phoenix, recording his first career point (assist)...Scored his first career goal, the game-winner, on Oct. 6 at Los Angeles...Missed 10 games due to injury. **2006-07:** Was named to the WCHA All-Rookie Team as a freshman at the University of Minnesota...Tallied 24 points (4g/20a) in 41 games, tops among all WHCA rookie blueliners. **2005-06:** Collected 49 points (16g/33a) and 88 penalty minutes with the U.S. National Under-18 team. **2004-05:** Had 26 points (11g/15a) in 57 games for the U.S. National Under-17 team.

## INTERNATIONAL

Represented Team USA at the 2016 World Cup of Hockey in Toronto, appearing in two games (0g/0a)... Helped the United States capture the silver medal at the 2010 Winter Olympics in Vancouver... Appeared in all six games at the Olympics, tallying one goal with a +3 plus/minus rating... Helped Team USA win the bronze medal at the 2013 IIHF World Championship in Stockholm and Helsinki... Appeared in all 10 games for the Americans, recording two goals and two assists with a team-high

20 penalty minutes...Appeared in seven games for his country at the 2007 IIHF World Championship in Russia, collecting a pair of assists...Also represented the United States at the 2007 IIHF World Junior Championship in Sweden, where he was named the tournament's "Best Defenseman"...Led Team USA and tied for the tournament lead with 10 points (4g/6a) in seven games as the Americans captured the bronze medal...Was only the second U.S. player in tournament history to win best defenseman honors...Dressed in seven games for Team USA at the 2006 IIHF World Junior Championship, notching four points (1g/3a)...Won a gold medal for the second consecutive year for the U.S. at the 2006 IIHF World Under-18 Championships, collecting 10 points (4g/6a)...Also won gold for Team USA at the 2005 World Under-18 Championship...Represented the United States at the 2005 Four Nations Cup (1g/3a).

## PERSONAL

Is actively involved in horse racing and has ownership in several thoroughbreds...Was just the fifth U.S.-born player to be selected first overall in the NHL Entry Draft (now seven)...He and Bryan Berard (1995) are the only U.S.-born defensemen ever drafted first overall...Erik was the only defenseman in a span of 17 drafts (1997-2013) to be taken No. 1 overall...Was the first player in St. Louis Blues history to be drafted first overall...Nickname is "Edge" or "EJ"...Hosted a sled hockey clinic in conjunction with the National Sports Center for the Disabled in February of 2012 at Pepsi Center...Made a visit to Father Woody's homeless shelter during Thanksgiving week of 2011...As a member of the Blues, Erik would donate a suite for every home game to charity or military personnel as part of his "EJ's Juniors" program...Erik's great uncle, Ken Yackel Sr., was an All-American hockey player at the University of Minnesota and played for the United States Olympic Team at the 1952 Winter Olympics.









## 17 TYSON JOST

**POSITION:** CENTER

**HEIGHT:** 5' 11"

**WEIGHT:** 191 LBS.

**SHOOTS:** LEFT

**BORN:** MARCH 14, 1998

**BIRTHPLACE:** ST. ALBERT, ALBERTA

### TRANSACTIONS

Colorado's first selection (first round, 10th overall) in the 2016 NHL Draft.

### CAREER HIGHS

**Goals/Game:** 1, April 6, 2017 vs. Minnesota

**Assists/Game:** -

**Points/Game:** 1, April 6, 2017 vs. Minnesota

**Point Streak:** -

**Goal Streak:** -

**Assist Streak:** -

**Shots/Game:** 3, April 4, 2017 vs. Chicago

**Ice Time/Game:** 16:59, April 4, 2017 vs. Chicago

**Plus/Minus:** E (3x), last: April 8, 2017 at Dallas

**Consec. Games:** 6 games, March 31, 2017 - present

**Mult. Pt. Games:** -

**Career Shootouts:** 0-1 (0.0%)

**Career Penalty Shots:** No attempts

### 2016-2017 SEASON

Played his freshman season at the University of North Dakota before joining the Avalanche at the end of the year...Tallied 35 points (16g/19a) in 33 games with North Dakota en route to being named to the NCHC All-Rookie Team...Finished second on the Fighting Hawks in points, goals (tied) and assists, and shared the club lead with five power-play goals...His 35 points ranked third among all NCHC freshmen...Set a UND single-season record by winning 60.1 percent of his faceoffs... At the conclusion of North Dakota's season, Jost signed a three-year, entry-level contract with the Avalanche on

March 29 and joined Colorado for the remainder of the 2016-17 campaign...Made his NHL debut on March 31 vs. St. Louis and went on to appear in each of Colorado's final six games...Scored his first NHL goal on April 6 vs. Minnesota...In January, he helped Canada to a silver medal at the 2017 IIHF World Junior Championship in Montreal/Toronto...Recorded four points (1g/3a) in seven games during the tournament.

### CAREER

**2015-16:** Was named the British Columbia Hockey League Most Valuable Player (Vern Dye Memorial Trophy) after tallying 104 points (42 goals, 62 assists) in 48 games for the Penticton Vees...His 62 assists led the BCHL, while his 104 points ranked third...Jost's 2.17 points-per-game average was the highest in the league...Named to the BCHL First All-Star Team... Earned the RBC Canadian Junior Hockey League National Player of the Year honor while also picking up CJHL MVP, Top Forward, Top Prospect and West All-Star Team awards...In addition to leading Penticton in assists, Jost finished second on the Vees in points, goals and game-winning tallies (7)...He shared the club lead in power-play assists with 30...Recorded points in all but four games during the regular season, which included a 19-game point streak from Oct. 17 to Jan. 1 (16g/26a) and a season-ending 16-game streak from Jan. 8 to Feb. 27 (17g/22a)...Had four different five-points efforts (Oct. 2, Nov. 21, Jan. 22, Feb. 24)...Added 14 points (6g/8a) in 11 playoff games, finishing third on the club in postseason scoring...Captained Team Canada at the 2016 IIHF Under-18 World Championship in Grand Forks, North Dakota, where he led the entire tournament in scoring with 15 points (6g/9a) in seven games...His 15 points established a Canadian record at that event, surpassing the previous mark set by Connor McDavid (14) in 2013...Jost was selected as the tournament's "Best Forward" and was named to the All-Star Team... Prior to the 2015-16 campaign, Jost helped Canada's Under-18 team capture the gold medal at the 2015 Ivan Hlinka Memorial Cup tournament...He also won gold as Canada's captain at the 2015 World Junior A Challenge, where he earned MVP honors after leading the WJAC in points (9) and assists (6). **2014-15:** During his first season with Penticton in 2014-15, Jost helped the Vees capture the Fred Page Cup as BCHL champions... Recorded 45 points (23g/22a) in 46 games during the regular season and added 14 points—including a team-high 10 goals—in 21 postseason contests...He was named to the BCHL All-Rookie Team...Had three points (1g/2a) in five games with Canada White at the World Under-17 Hockey Challenge...Recorded three points (2g/1a) in four games with Canada West at the 2014 WJAC. **2013-14:** Led the British Columbia Major Midget League in scoring with 88 points (44g/44a) in 36 games with the Okanagan Rockets...Helped the Rockets win the league championship...Named to the BCMML All-Star Team...His 44 goals set a new BCMML record...Earned a bronze medal with Okanagan at the TELUS Cup...Won a silver medal and was named to the All-Star Team with Team British Columbia at the Western Canada Challenge Cup...Also appeared in three games

# AVALANCHE PLAYERS

for the Penticton Vees. Other: Moved from his home in St. Albert, Alberta, to attend the Pursuit of Excellence school in Kelowna, B.C., at the age of 13...Recorded 86 points (39g/47a) in 43 games during his first year at the school in 2011-12 before registering 109 points (56g/53a) in his second season in 2012-13...Is the first player to take part in all four of Hockey Canada's major men's events (World Under-17 Hockey Challenge, World Junior A Challenge, RBC Cup, TELUS Cup)...Joined Kyle Turris (No. 3 overall, 2007, Phoenix) as the only top 10 NHL draft picks in BCHL history...Was the first of three BCHL players selected in the first round of the draft, a league first...Was only the second North Dakota forward ever to be drafted in the top 10, joining Chicago Blackhawks' Jonathan Toews (No. 3 overall)...Rated as the 16th-best North American skater in NHL Central Scouting's final 2016 rankings...Selected No. 7 overall in the first round of the 2013 WHL Bantam Draft by the Everett Silvertips...The Bloomington Thunder picked him 120th overall in the eighth round of the 2014 USHL Futures Draft.

## INTERNATIONAL

Helped Canada to a silver medal at the 2017 IIHF World Junior Championship in Montreal/Toronto...Recorded four points (1g/3a) in seven games during the tournament...Captained Team Canada at the 2016 IIHF Under-18 World Championship in Grand Forks, North Dakota, where he led the entire tournament in scoring with 15 points (6g/9a) in seven games...His 15 points established a Canadian record at that event, surpassing the previous mark set by Connor McDavid (14) in 2013...Jost was selected as the tournament's "Best Forward" and was named to the All-Star Team...Helped Canada's Under-18 team capture the gold medal at the 2015 Ivan Hlinka Memorial Cup tournament...He also won gold as Canada's captain at the 2015 World Junior A Challenge, where he earned MVP honors after leading the WJAC in points (9) and assists (6).

## PERSONAL

Last name is pronounced *JOH-st*.



## STATISTICS

SEASON	TEAM	LEAGUE	REGULAR SEASON										PLAYOFFS				
			GP	G	A	PTS	PIM	+/-	PP	SH	GW	GP	G	A	PTS	PIM	
2013-14	Okanagan	BCMML	36	44	44	88	65	-	-	-	-	7	9	9	18	14	
	Penticton	BCHL	3	0	0	0	0	-	-	-	-	-	-	-	-	-	
2014-15	Penticton	BCHL	46	23	22	45	16	-	-	-	-	21	10	4	14	6	
2015-16	Penticton	BCHL	48	42	62	104	43	-	-	-	-	11	6	8	14	4	
2016-17	North Dakota	NCHC	33	16	19	35	44	-	-	-	-	-	-	-	-	-	
	Colorado	NHL	6	1	0	1	0	-5	0	0	0	-	-	-	-	-	
	Canada	WJC	7	1	3	4	6	-	-	-	-	-	-	-	-	-	
<b>NHL TOTALS</b>			<b>6</b>	<b>1</b>	<b>0</b>	<b>1</b>	<b>0</b>	<b>-5</b>	<b>0</b>	<b>0</b>	<b>0</b>	<b>-</b>	<b>-</b>	<b>-</b>	<b>-</b>	<b>-</b>	

## VS. NHL

	GP	G	A	PTS	PIM		GP	G	A	PTS	PIM		GP	G	A	PTS	PIM
Anaheim	-	-	-	-	-	Edmonton	-	-	-	-	-	Pittsburgh	-	-	-	-	-
Arizona	-	-	-	-	-	Florida	-	-	-	-	-	San Jose	-	-	-	-	-
Boston	-	-	-	-	-	Los Angeles	-	-	-	-	-	St. Louis	2	0	0	0	0
Buffalo	-	-	-	-	-	Minnesota	2	1	0	1	0	Tampa Bay	-	-	-	-	-
Calgary	-	-	-	-	-	Montreal	-	-	-	-	-	Toronto	-	-	-	-	-
Carolina	-	-	-	-	-	New Jersey	-	-	-	-	-	Vancouver	-	-	-	-	-
Chicago	1	0	0	0	0	Nashville	-	-	-	-	-	Vegas	-	-	-	-	-
Colorado	-	-	-	-	-	NY Islanders	-	-	-	-	-	Washington	-	-	-	-	-
Columbus	-	-	-	-	-	NY Rangers	-	-	-	-	-	Winnipeg	-	-	-	-	-
Dallas	1	0	0	0	0	Ottawa	-	-	-	-	-						
Detroit	-	-	-	-	-	Philadelphia	-	-	-	-	-						

17 | TYSON JOST



## 92 GABRIEL LANDESKOG

**POSITION:** LEFT WING

**HEIGHT:** 6' 1"

**WEIGHT:** 215 LBS.

**SHOOTS:** LEFT

**BORN:** NOVEMBER 23, 1992

**BIRTHPLACE:** STOCKHOLM, SWEDEN

### TRANSACTIONS

Colorado's first selection (first round, second overall) in the 2011 NHL Entry Draft.

### CAREER HIGHS

**Goals/Game:** 2 (11x), last: Feb. 25, 2017 vs. Buffalo

**Assists/Game:** 3, Jan. 8, 2014 vs. Ottawa

**Points/Game:** 4, Oct. 10, 2015 vs. Dallas

**Point Streak:** 9 games, Jan. 24 - Feb. 8, 2014

**Goal Streak:** 5 games, Feb. 12-20, 2015

**Assist Streak:** 5 games, Nov. 19-28, 2015

**Shots/Game:** 9 (2x), last: Feb. 19, 2012 at Winnipeg

**Ice Time/Game:** 23:45, Nov. 25, 2015 vs. Ottawa

**Plus/Minus:** +3 (5x), last: Feb. 8, 2014 at NY Islanders

**Consec. Games:** 178 games, Oct. 8, 2013 - Nov. 12, 2015

**Mult. Pt Games:** 57 total - 2 pts (48), 3 pts (8), 4 pts (1)

**Career Shootouts:** 4-12 (33.3%), 3 GDG

**Career Penalty Shots:** 0-1

### CAREER SUMMARY

Was named team captain of the Avalanche on Sept. 4, 2012, becoming the youngest captain in NHL history at the time (19 years, 286 days)...He has since been surpassed by Connor McDavid, who was 19 years, 266 days when he was named captain of the Edmonton Oilers on Oct. 5, 2016...Landeskog was 11 days younger than Sidney Crosby, who was named captain of the Pittsburgh Penguins at 19 years, 297 days on May 31, 2007...Landy is just the fourth captain in Avalanche history, joining Joe Sakic, Adam Foote and Milan Hejduk...Is the 11th captain in the history of

the Avalanche/Nordiques franchise and only the third European-born, following Hejduk and Peter Stastny... In his second season as team captain, 2013-14, Landeskog helped lead the Avs to a record-tying 52 wins and the franchise's first division title since 2002-03...Won the 2012 Calder Memorial Trophy as the NHL's top rookie...At the international level, Gabriel has represented Sweden in the Olympics (2014), the World Cup of Hockey (2016), three world championships (2012-13, 2017), a world junior championship (2011) and a world under-18 championship (2009)...Helped Sweden to the silver medal at the 2014 Olympic Winter Games and also helped Sweden capture the gold medal at the 2013 and 2017 IIHF World Championship.

### 2016-2017 SEASON

Completed his sixth NHL season, his fifth as team captain...Finished tied for second on the Avalanche in goals (18) and led the team in power-play goals (5)... Ranked fifth on the club in points (33)...Led the Avs in takeaways (65) and was third in hits (143)...Scored twice, including his fourth career overtime winner, on Oct. 17 at Pittsburgh...Missed 10 games due to a lower-body injury, Nov 17 to Dec. 8...Was placed on IR, Nov. 30 (retroactive to Nov. 15) and activated on Dec. 10...Appeared in his 400th NHL game on Feb. 14 at New Jersey, becoming the first player from the 2011 draft class to reach 400 contests...Following the season, Landeskog helped Sweden capture the gold medal at the 2017 IIHF World Championship in Germany/France...He also represented his country prior to the season at the World Cup of Hockey 2016.

### CAREER

**2015-16:** Finished second on the Avalanche in scoring with 53 points (20g/33a) in 75 games...Ranked third on the club in assists, was fourth in goals and fifth in hits (141)...Scored a goal in each of his first three games, his longest streak to open a season...Recorded his first career four-point game with a pair of goals and assists on Oct. 10 vs. Dallas...He was the first Avalanche player to tally four points in a game since Paul Stastny on Dec. 16, 2013 vs. Dallas...Recorded his 200th NHL point on Oct. 27 at Florida...Served a two-game suspension, Nov. 14-17, for an "illegal check to the head" on Nov. 12 at Boston...Suspension snapped a streak of 178 consecutive games...Had a career-high five-game assist streak from Nov. 19-28...Appeared in his 300th NHL game on his 23rd birthday, Nov. 23 at Winnipeg... Missed two games due to a back injury, Dec. 9-12... Scored his third career OT goal on Jan. 6 vs. St. Louis... Recorded two assists in the NHL Stadium Series outdoor game on Feb. 27 vs. Detroit at Coors Field...Served a three-game suspension from March 12-18 for cross checking on March 9 vs. Anaheim...Tallied his 100th career goal on April 1 vs. Washington. **2014-15:** Shared the team scoring lead with 59 points (23g/36a) while appearing in all 82 games...Also led the club in shots (214), power-play goals (8-tied) and PP points (17)... Finished second on the Avs in goals (23), third in assists (36) and fourth in hits (169)...Was one of four NHL players with at least 59 points and 165 hits, joining Alex

# AVALANCHE PLAYERS

Ovechkin, Nick Foligno and Andrew Ladd...Set a career high with 79 penalty minutes, second on the club... Finished the season with 28 points (13g/15a) in his final 28 contests...Appeared in his 200th NHL game on Opening Night at Minnesota on Oct. 9...Shared the team lead with 10 points in February (6g/4a)...Had a career-high five-game goal streak from Feb. 12-20, the first Avalanche player to score in five straight games since Milan Hejduk from March 4-14, 2007...Finished second on the club with 15 points (6g/9a) in March, a new personal best for a single month. **2013-14:** Set career highs and finished second on the Avalanche in points (65), goals (26) and assists (39-tied)...Spent his second season as team captain and helped lead the Avs to a record-tying 52 wins and the franchise's first division title since 2002-03...Led the team with a +21 plus/minus rating, the highest by an Avalanche player since Paul Stastny was +22 in 2007-08...Was the first Colorado player to score 25 or more goals with a plus/minus of +20 or better since Alex Tanguay in 2003-04...Finished second on the team in hits (176)...Led the club in both even-strength points (55) and even-strength goals (21-tied)...Ranked first on the squad in road scoring with 36 points (15g/21a) in 41 away games...Missed his only game of the season on Oct. 4 vs. Nashville (leg)...Had a career-high nine-game point streak from Jan. 24 to Feb. 8...Also had an eight-game point streak from Dec. 23 to Jan. 8, making him the first

Avs player to have two point streaks of at least eight games in the same season since Andrew Brunette in 2006-07...Recorded his 100th NHL point on Jan. 6 vs. Calgary...Registered a career-high three assists on Jan. 8 vs. Ottawa...Tied for the league lead with 10 points (5g/5a) in seven games during the month of February...Collected two goals, an assist and added the shootout winner on March 25 at Nashville...Scored the tying goal with 4:57 remaining in regulation and potted the game-winner with 32.2 seconds left in overtime on April 1 at Columbus...Became the first player in Avalanche/Nordiques history to score the tying goal in the final five minutes of regulation and then win the game in overtime...Helped Sweden to the silver medal at the 2014 Olympic Winter Games in Sochi, Russia. **PLAYOFFS:** Appeared in all seven postseason games, tallying three goals and one assist...His three goals tied him for second on the club...Scored a goal in his Stanley Cup Playoff debut on April 17 vs. Minnesota (Game 1)...Scored twice in the Avalanche's Game 2 victory against the Wild on April 19...At 21 years, 147 days, he became the youngest Avalanche player to score two goals in a postseason game (Alex Tanguay was 21 years, 200 days when he scored twice in Game 7 of the 2001 Stanley Cup Final). **2012-13:** Named captain prior to the season...Recorded nine goals and eight assists for 17 points in 36 games...Led Colorado with three short-handed goals, the most by an Avs

## STATISTICS

SEASON	TEAM	LEAGUE	REGULAR SEASON										PLAYOFFS				
			GP	G	A	PTS	PIM	+/-	PP	SH	GW	GP	G	A	PTS	PIM	
2008-09	Djurgarden U18	Swe-U18	8	5	7	12	41	-	-	-	-	2	0	0	0	0	
	Djurgarden Jr.	Swe-Jr.	31	7	14	21	63	-	-	-	-	6	1	0	1	8	
	Djurgarden	Sweden	3	0	1	1	2	-	-	-	-	-	-	-	-	-	
2009-10	Kitchener	OHL	61	24	22	46	51	-	-	-	-	20	8	15	23	18	
2010-11	Kitchener	OHL	53	36	30	66	61	-	-	-	-	7	6	4	10	4	
	Sweden	WJC	1	1	1	2	0	-	-	-	-	-	-	-	-	-	
<b>2011-12</b>	<b>Colorado</b>	<b>NHL</b>	<b>82</b>	<b>22</b>	<b>30</b>	<b>52</b>	<b>51</b>	<b>+20</b>	<b>6</b>	<b>0</b>	<b>5</b>	-	-	-	-	-	
	Sweden	WC	8	1	4	5	6	-	-	-	-	-	-	-	-	-	
2012-13	Djurgardens	Sweden	17	6	8	14	32	-	-	-	-	-	-	-	-	-	
	<b>Colorado</b>	<b>NHL</b>	<b>36</b>	<b>9</b>	<b>8</b>	<b>17</b>	<b>22</b>	<b>-4</b>	<b>0</b>	<b>3</b>	<b>1</b>	-	-	-	-	-	
	Sweden	WC	10	3	1	4	18	-	-	-	-	-	-	-	-	-	
<b>2013-14</b>	<b>Colorado</b>	<b>NHL</b>	<b>81</b>	<b>26</b>	<b>39</b>	<b>65</b>	<b>71</b>	<b>+21</b>	<b>5</b>	<b>0</b>	<b>4</b>	<b>7</b>	<b>3</b>	<b>1</b>	<b>4</b>	<b>8</b>	
	Sweden	Olympics	6	0	1	1	4	-	-	-	-	-	-	-	-	-	
<b>2014-15</b>	<b>Colorado</b>	<b>NHL</b>	<b>82</b>	<b>23</b>	<b>36</b>	<b>59</b>	<b>79</b>	<b>-2</b>	<b>8</b>	<b>0</b>	<b>2</b>	-	-	-	-	-	
<b>2015-16</b>	<b>Colorado</b>	<b>NHL</b>	<b>75</b>	<b>20</b>	<b>33</b>	<b>53</b>	<b>69</b>	<b>-5</b>	<b>4</b>	<b>1</b>	<b>2</b>	-	-	-	-	-	
<b>2016-17</b>	<b>Colorado</b>	<b>NHL</b>	<b>72</b>	<b>18</b>	<b>15</b>	<b>33</b>	<b>62</b>	<b>-25</b>	<b>5</b>	<b>1</b>	<b>2</b>	-	-	-	-	-	
	Sweden	W-Cup	4	1	0	1	2	-	-	-	-	-	-	-	-	-	
	Sweden	WC	10	2	3	5	2	-	-	-	-	-	-	-	-	-	
<b>NHL TOTALS</b>			<b>428</b>	<b>118</b>	<b>161</b>	<b>279</b>	<b>354</b>	<b>+5</b>	<b>28</b>	<b>5</b>	<b>16</b>	<b>7</b>	<b>3</b>	<b>1</b>	<b>4</b>	<b>8</b>	

## VS. NHL

	GP	G	A	PTS	PIM		GP	G	A	PTS	PIM		GP	G	A	PTS	PIM
Anaheim	18	5	7	12	12	Edmonton	19	3	7	10	8	Pittsburgh	9	5	4	9	4
Arizona	18	6	5	11	8	Florida	9	4	2	6	10	San Jose	19	3	7	10	8
Boston	8	1	0	1	21	Los Angeles	19	6	6	12	10	St. Louis	25	1	9	10	19
Buffalo	9	6	4	10	12	Minnesota	29	10	10	20	42	Tampa Bay	9	0	5	5	4
Calgary	20	5	10	15	18	Montreal	8	1	4	5	8	Toronto	8	0	2	2	6
Carolina	9	2	4	6	6	Nashville	21	9	4	13	18	Vancouver	19	5	3	8	12
Chicago	26	10	9	19	12	New Jersey	10	0	5	5	4	Vegas	-	-	-	-	-
Colorado	-	-	-	-	-	NY Islanders	9	2	2	4	14	Washington	9	2	7	9	6
Columbus	13	7	3	10	19	NY Rangers	9	4	1	5	12	Winnipeg	21	4	11	15	23
Dallas	22	9	12	21	13	Ottawa	9	3	7	10	5						
Detroit	15	4	6	10	4	Philadelphia	9	1	5	6	16						

92 | GABRIEL LANDESKOG

player since 2006-07 (Brad Richardson 3)...Landeskog's three short-handed goals tied him for second in the NHL, just one behind Ilya Kovalchuk...Missed 11 games due to injury (head/leg) suffered on Jan. 26 at San Jose...Was placed on IR, Feb. 1 (retro to Jan. 26) and activated on Feb. 22...Recorded his first career three-point game (1g/2a) on Feb. 28 vs. Calgary...Scored a goal in four straight games, March 14-20...Tallied a short-handed goal in back-to-back games, March 18-20, the first Avalanche player to score a SHG in consecutive games since Joe Sakic did it from Feb 23-25, 2001...Appeared in his 100th NHL game on March 20 vs. Dallas...Sat out on March 23 at Dallas (torso). **2011-12:** Won the Calder Memorial Trophy as the NHL's rookie of the year...Joined Chris Drury (1998-99) as the only players in Avalanche history to win the Calder Trophy (now three with Nathan MacKinnon)...Became the third Swedish-born player to win the Calder, following Peter Forsberg (1994-95 with Quebec) and Daniel Alfrésson (1995-96 with Ottawa)...Named to the NHL All-Rookie Team...Finished tied for first among rookies with 52 points (22g/30a) while appearing in all 82 games...Was awarded the rookie scoring title in a tie-breaker over Ryan Nugent-Hopkins (18g/34a) on the basis of more goals...Ranked second among league rookies in goals and was third in assists, making him the only player to finish among the top three rookies in all three categories...Led all rookies in shots (270) and takeaways (58), while ranking second in plus/minus (+20), game-winning goals (5), power-play goals (6-tied) and hits (219)...Was the second NHL rookie to ever surpass 20 goals and 200 hits in a season, joining Dion Phaneuf with Calgary in 2005-06...Led the Avalanche in games, goals, plus/minus, shots, hits and GWG (tied)...Was the only NHL rookie to lead his respective club in goals...Became the youngest player in franchise history to lead the team in goal scoring, surpassing the previous mark held by Owen Nolan, who was 20 years, 63 days in 1991-92...Landeskog's 270 shots were a franchise rookie record and the second-highest total by a rookie left wing in NHL history (Alex Ovechkin 425 in 2005-06)...It was the most shots by an Avalanche player since Joe Sakic (332) in 2000-01...Became the first Swedish-born teenager in NHL history to reach either the 20-goal or 50-point milestone...Led all freshmen in road goals (16) and road points (29)...His 219 hits led all rookie forwards, as did his average ice time of 18:36...Made his NHL debut as an 18-year-old in the season opener on Oct. 8 vs. Detroit...Became the youngest Swedish-born player in league history to score a goal when he potted his first career tally on Oct. 12 at Columbus...Represented the Avalanche at the 2012 NHL All-Star Weekend in Ottawa, participating in the All-Star Skills Competition...Was named the NHL's Rookie of the Month for February after leading all first-year players with 13 points (7g/6a) in 12 games...Set a franchise rookie record with nine shots on Feb. 4 vs. Vancouver and equaled that on Feb. 19 at Winnipeg...Compiled a six-game point streak (5g/5a) from Feb. 17-27, the longest streak by an Avalanche player all season...Recorded his first NHL fight on March 1 vs.

Columbus (Jack Johnson)...Scored his first career overtime goal on March 12 vs. Anaheim, becoming the youngest Colorado/Quebec player to score an OT goal (19 years, 110 days). **2010-11:** Captained the Kitchener Rangers (OHL) in 2010-11, becoming the first European captain in the 48-year history of the Rangers franchise...Was named captain at the age of 17 on Oct. 24, 2010, becoming the youngest player in 30 years to be named captain of the Rangers...Despite an ankle injury shortening his season to 53 games, Gabriel led Kitchener with 36 goals and finished third on the team with 66 points...Suffered the injury during the 2011 IIHF World Junior Championship...Shared the team lead with six goals and ranked second with 10 points in seven games during the OHL playoffs...Was rated by NHL Central Scouting as the No. 2 overall North American skater entering the 2011 Entry Draft...He was the top-ranked skater at the mid-term rankings. **2009-10:** Named to the OHL All-Rookie Team after tallying 46 points (24g/22a) in 61 games with Kitchener...Ranked third among league rookies in both goals and points...Finished third on the club with 23 points (8g/15a) in 20 playoff games. **2008-09:** Debuted in the Swedish Elite League at 16 years and 90 days, making him the youngest player in Djurgården's history.

## INTERNATIONAL

Has represented Sweden in the Olympics (2014), the World Cup of Hockey (2016), three world championships (2012-13, 2017), a world junior championship (2011) and a world under-18 championship (2009)...Won a gold medal with Sweden at the 2017 IIHF World Championship in Germany/France...Recorded five points (2g/3a) with a +7 plus/minus rating in 10 games at the tournament...Represented his country at the 2016 World Cup of Hockey in Toronto, picking up one goal (1g/0a) in four games...Helped Sweden to the silver medal at the 2014 Olympic Winter Games in Sochi, Russia...Appeared in all six games for his country, tallying one point (0g/1a)...Was the youngest member of the Swedish Olympic Team (21 years old)...Helped Sweden capture the gold medal at the 2013 IIHF World Championship in Stockholm and Helsinki...Appeared in all 10 games at the tournament, tallying three goals and one assist with a +4 rating...Served as an alternate captain for Team Sweden at the 2012 IIHF World Championship, recording five points (1g/4a) in eight games...Was an alternate captain for Sweden at the 2011 IIHF World Junior Championship in Buffalo, but only played one game before being sidelined with a high ankle sprain...Competed for Sweden at the 2009 IIHF World Under-18 Championship, finishing second on the team with four goals in six games...Was also selected to play in the 2009 Under-20 Four Nations Tournament in Finland...Wore the 'C' as captain for Sweden's under-16, under-17, and under-18 teams.

## PERSONAL

Gabriel's dad, Tony, a defenseman, played in the Swedish Elite League for Hammarby (1977-85)...Nickname is "Landy"...Has a twin sister...Colorado's nominee for the King Clancy Memorial Trophy in each

## AVALANCHE PLAYERS

of the last four seasons (leadership and humanitarian contribution)...Serves as a group ambassador for "Friends," a global anti-bullying effort based in Stockholm, Sweden...Founded in 1997, Friends has worked to provide pre-schools, schools and sports clubs with resources to combat bullying...Became the face of unique initiative when he participated in the *You Can Play Project*, which featured a video of Landeskog that the Colorado High School Activities Association used as the kickoff for a statewide effort that puts diversity and inclusion messaging in every locker room and student activity in Colorado...Landeskog joined the NHL and Avalanche in hosting a sled hockey exhibition match between the Warrior Avs (composed of military veterans) and the 2015 National Champion Colorado Avalanche sled hockey team at Coors Field one day after the Stadium Series on Feb. 28, 2016...Earlier in that month, Gabe joined 15 Colorado Sled Hockey Team members, ages 5-16, for a practice at The Ice Ranch on

Feb. 8, 2016...On Dec. 10, 2014, Gabe was the guest speaker at a children's naturalization ceremony at the U.S. Citizenship and Immigration Services in Centennial, Colorado...He congratulated the kids on becoming U.S. citizens and spoke to them about working hard and believing in yourself no matter where you are from...Purchases and donates tickets and suites to Avalanche home games for charity...During Thanksgiving Week in 2013, Landeskog helped serve Thanksgiving meals at the Denver Rescue Mission-The Crossing, while also joining the Avalanche in donating street hockey equipment to the shelter...Developed "#Landeskoging" T-shirts in which proceeds of every shirt sold are donated to the Children's Hospital Colorado Foundation...Joined with CCM to raise money and donate equipment to the Foothills Hockey Association in Colorado...Participates in the Icebreakers charity hockey games in Sweden.





## 54 ANTON LINDHOLM

**POSITION: DEFENSEMAN**

**HEIGHT: 5' 11"**

**WEIGHT: 191 LBS.**

**SHOOTS: LEFT**

**BORN: NOVEMBER 29, 1994**

**BIRTHPLACE: SKELLEFTEA, SWEDEN**

### TRANSACTIONS

Colorado's fifth selection (fifth round, 144th overall) in the 2014 NHL Draft.

### CAREER HIGHS

**Goals/Game:** -

**Assists/Game:** -

**Points/Game:** -

**Point Streak:** -

**Goal Streak:** -

**Assist Streak:** -

**Shots/Game:** 2, March 29, 2017 vs. Washington

**Ice Time/Game:** 17:50, April 8, 2017 at Dallas

**Plus/Minus:** +1 (2x), last: April 2, 2017 at Minnesota

**Consec. Games:** 10 games, March 15 - April 2, 2017

**Mult. Pt. Games:** -

**Career Shootouts:** No attempts

**Career Penalty Shots:** No attempts

### 2016-2017 SEASON

Joined the Avalanche in mid-March after spending most of his first season in North America with the San Antonio Rampage (AHL)...Appeared in 12 games for Colorado (0g/0a), averaging 14:45 of ice time per night...Played in 62 games for the Rampage, totaling 13 points (2g/11a)...Was recalled from San Antonio on March 13...Made his NHL debut on March 15 vs. Detroit, posting a +1 rating and three hits in 14:22 of ice time... Became the second Swedish-born defenseman to play a game for the Avalanche, joining Daniel Tjarnqvist (2008-09)...Dressed in 10 consecutive games for the

Avs before sitting out on April 4 vs. Chicago due to a lower-body injury...Was reassigned to San Antonio on April 9 and played in the Rampage's final three contests of the season.

### CAREER

**2015-16:** Spent the entire season with Skelleftea AIK in Sweden...Recorded four points (0g/4a) and led the team with 85 hits in 30 Swedish Hockey League contests... Also added 26 blocked shots and finished with a +3 plus/minus rating while averaging 16:02 of ice time... Sat out 13 games due to an ankle injury he suffered on Sept. 30 vs. Orebro...Returned to the lineup for the Nov. 19 matchup against Vaxjo...Missed six games from Jan. 23 to Feb. 4 and the final three regular season contests (March 3-8)...Registered one assist while playing in all 16 SHL playoff contests, which saw Skelleftea fall in the Finals to Frolunda...Had one assist in six Champions Hockey League games with Skelleftea, which lost in the quarterfinals to HC Davos of Switzerland...Represented his country at the 2016 IIHF World Championship held in Russia...Signed a three-year, entry-level contract with Colorado on May 24. **2014-15:** Played his first full season of professional hockey in Sweden, appearing in 35 games with Skelleftea AIK of the Swedish Hockey League and five games with the Malmo Redhawks of HockeyAllsvenskan...Recorded seven assists and had a +12 plus/minus rating during the regular season with Skelleftea...Added five points (1g/4a) in 15 playoff games, helping the Skelleftea to the SHL Final for the second consecutive year...Loaned to Malmo on Nov. 24 and recorded three points (1g/2a) in five games with Malmo...Rejoined Skelleftea for its Dec. 11 contest vs. Brynas IF and remained with the club for the rest of the season...Scored two goals in 11 Champions Hockey League games for Skelleftea, which lost in the semifinals of the IIHF's inaugural European tournament. **2013-14:** Helped his hometown club, Skelleftea, to the Swedish Hockey League championship...Split time during the season between Skelleftea's junior and professional clubs...Recorded six points (1g/5a) in 39 games with Skelleftea Jr., where he played in 122 total games in the SuperElit league from 2010 to 2014 and registered 20 points (3g/17a)...Appeared in seven regular-season games and 14 postseason contests with Skelleftea's pro team...Contributed three points (1g/2a) in the playoffs during the club's title run...Had an assist in a one-game loan with Pitea HC. **2012-13:** Played in 37 games with Skelleftea Jr., where he was an alternate captain...Tallied 10 points (1g/9a) and 24 penalty minutes...Contributed one goal in five postseason contests...Saw action in two professional games with Skelleftea. **2011-12:** Spent the majority of the season with Skelleftea Jr., where he had four points (1g/3a) in 43 regular-season games and one assist in three playoff contests...Played four regular-season games with Skelleftea's Under-18 team...Also made his professional debut with Skelleftea, appearing in one game. **2010-11:** Recorded 24 points (9g/15a) in 36 games for Skelleftea's Under-18 team...Added two assists in seven playoff games...Played three games with Skelleftea Jr. **2009-10:** Played 14 games



## AVALANCHE PLAYERS

with Skelleftea's Under-18 team, tallying one goal and two assists and 29 penalty minutes...Also appeared in three games for the Under-16 squad.

### INTERNATIONAL

Represented Sweden at the 2016 IIHF World Championship held in Russia, appearing in three contests (0g/0a).

### PERSONAL

Is just the second Swedish-born defenseman to play a game for the Avalanche, joining Daniel Tjarnqvist (2008-09).



### STATISTICS

SEASON	TEAM	LEAGUE	GP	REGULAR SEASON								PLAYOFFS				
				G	A	PTS	PIM	+/-	PP	SH	GW	GP	G	A	PTS	PIM
2011-12	Skelleftea U-18	Sweden U-18	4	0	0	0	2	-	-	-	-	2	0	0	0	2
	Skelleftea Jr.	Sweden Jr.	43	1	3	4	20	-	-	-	-	3	0	1	1	0
	Skelleftea	Sweden	1	0	0	0	0	-	-	-	-	-	-	-	-	-
2012-13	Skelleftea Jr.	Sweden Jr.	37	1	9	10	24	-	-	-	-	5	1	0	1	2
	Skelleftea	Sweden	2	0	0	0	2	-	-	-	-	-	-	-	-	-
2013-14	Skelleftea Jr.	Sweden Jr.	39	1	5	6	34	-	-	-	-	-	-	-	-	-
	Pitea	Sweden-3	1	0	1	1	0	-	-	-	-	-	-	-	-	-
2014-15	Skelleftea	Sweden	7	0	0	0	4	-	-	-	-	14	1	2	3	4
	Skelleftea	Sweden	35	0	7	7	35	-	-	-	-	15	1	4	5	8
	Malmö	Sweden-2	5	1	2	3	2	-	-	-	-	-	-	-	-	-
2015-16	Skelleftea	Sweden	30	0	4	4	18	-	-	-	-	16	0	1	1	6
	Sweden	WC	3	0	0	0	0	-	-	-	-	-	-	-	-	-
2016-17	San Antonio	AHL	62	2	11	13	39	-	-	-	-	-	-	-	-	-
	<b>Colorado</b>	<b>NHL</b>	<b>12</b>	<b>0</b>	<b>0</b>	<b>0</b>	<b>2</b>	<b>-8</b>	<b>0</b>	<b>0</b>	<b>0</b>	-	-	-	-	-
<b>NHL TOTALS</b>			<b>12</b>	<b>0</b>	<b>0</b>	<b>0</b>	<b>2</b>	<b>-8</b>	<b>0</b>	<b>0</b>	<b>0</b>	-	-	-	-	-

### VS. NHL

	GP	G	A	PTS	PIM		GP	G	A	PTS	PIM		GP	G	A	PTS	PIM
Anaheim	-	-	-	-	-	Edmonton	2	0	0	0	0	Pittsburgh	-	-	-	-	-
Arizona	-	-	-	-	-	Florida	-	-	-	-	-	San Jose	-	-	-	-	-
Boston	-	-	-	-	-	Los Angeles	-	-	-	-	-	St. Louis	2	0	0	0	0
Buffalo	-	-	-	-	-	Minnesota	2	0	0	0	2	Tampa Bay	-	-	-	-	-
Calgary	1	0	0	0	0	Montreal	-	-	-	-	-	Toronto	-	-	-	-	-
Carolina	-	-	-	-	-	New Jersey	-	-	-	-	-	Vancouver	-	-	-	-	-
Chicago	1	0	0	0	0	Nashville	-	-	-	-	-	Vegas	-	-	-	-	-
Colorado	-	-	-	-	-	NY Islanders	-	-	-	-	-	Washington	1	0	0	0	0
Columbus	-	-	-	-	-	NY Rangers	-	-	-	-	-	Winnipeg	-	-	-	-	-
Dallas	1	0	0	0	0	Ottawa	-	-	-	-	-						
Detroit	2	0	0	0	0	Philadelphia	-	-	-	-	-						



## 29 NATHAN MACKINNON

**POSITION:** CENTER

**HEIGHT:** 6' 0"

**WEIGHT:** 205 LBS.

**SHOOTS:** RIGHT

**BORN:** SEPTEMBER 1, 1995

**BIRTHPLACE:** HALIFAX, NOVA SCOTIA

### TRANSACTIONS

Colorado's first choice (first round, first overall) in the 2013 NHL Draft.

### CAREER HIGHS

**Goals/Game:** 3 (2x), last: Dec. 28, 2015 at San Jose

**Assists/Game:** 3, Nov. 22, 2014 vs. Carolina

**Points/Game:** 3 (7x), last: Dec. 28, 2015 at San Jose

**Point Streak:** 13 games, Jan. 25 - March 6, 2014

**Goal Streak:** 3 games (2x), last: Oct. 30 - Nov. 2, 2014

**Assist Streak:** 5 games, Feb. 26 - March 6, 2014

**Shots/Game:** 10, Nov. 15, 2016 vs. Los Angeles

**Ice Time/Game:** 25:02, Nov. 25, 2015 vs. Ottawa

**Plus/Minus:** +3 (2x), last: Nov. 14, 2015 at Montreal

**Consec. Games:** 146, Oct. 2, 2013 - March 4, 2015

**Mult. Pt. Games:** 48 total - 2 pts (41), 3 pts (7)

**Career Shootouts:** 9-18 (50%), 3 GDG

**Career Penalty Shots:** 0-2

### 2016-2017 SEASON

Led the Avalanche in points (53), assists (37), shots (251), game-winning goals (4) and short-handed tallies (2)...Was the only Colorado player to appear in all 82 games...His 251 shots were a career high and the most by an Avalanche player since Gabriel Landeskog had 270 in 2011-12...Represented the Avalanche at the 2017 NHL All-Star Game in Los Angeles, his first career All-Star Game selection...Led the NHL with 61 shots in November, setting a new Avalanche record for shots in the month of November...He topped the previous mark of 57 set by Claude Lemieux in 1995 and

equaled by Rob Blake in 2003...MacKinnon's 61 shots were the most by a Colorado player in any month since Joe Sakic (67) in March 2001...Recorded his 100th NHL assist on Nov. 11 vs. Winnipeg...Had a career-high 10 shots on Nov. 15 vs. Los Angeles...Scored his first career short-handed goal on Nov. 17 at Dallas...Scored his first career regular-season overtime goal on Dec. 23 at Chicago and added his second on Jan. 6 vs. NY Islanders...Appeared in his 300th NHL game on April 9 at St. Louis...Following the season, MacKinnon led Team Canada with 15 points (6g/9a) in 10 games at the 2017 IIHF World Championship in Germany/France, helping the Canadians to a silver medal...MacKinnon's 15 points tied him for second among all tournament scorers...Prior to the season, Nathan repressed Team North America at the World Cup of Hockey in Toronto, where he had three points (2g/1a) in three games.

### CAREER

**2015-16:** Led the Avalanche in shots (245) and shared the club lead in game-winning goals (6)...Ranked third on the Avs in points (52) and goals (21) and was fourth in assists (31)...Attempted two penalty shots, Feb. 4 vs. Dallas and March 3 vs. Florida (both unsuccessful)...Joined Milan Hejduk (2003-04) as the only Avalanche players to attempt two penalty shots in one season...Led Colorado in scoring during the month of October with 10 points (4g/6a) in 10 games...Scored two goals 0:13 apart on Nov. 14 at Montreal, the fastest two goals by an Avalanche player since Hejduk on Jan. 18, 2001 vs. Vancouver (0:13)...Tallied his second career hat trick, which included a pair of power-play goals, on Dec. 28 at San Jose...Scored two game-tying goals in the final minute of regulation, Jan. 6 and Jan. 22, both against St. Louis at Pepsi Center...Recorded a goal and an assist in the NHL Stadium Series outdoor game against the Red Wings at Coors Field on Feb. 27...Appeared in his 200th NHL game and attempted his first career penalty shot on Feb. 4 vs. Dallas...Missed the final 10 games of the season due to injury (knee). **2014-15:** Missed the final 18 games of the season due to a fractured foot...Had played in 146 consecutive games (153 including playoffs) to begin his NHL career prior to the foot injury...Went 6-for-9 (66.7%) in shootouts with two game-deciding goals...Posted a three-game goal streak, Oct. 30 to Nov. 2, matching his career high...Was Colorado's leading scorer in November with 12 points (3g/9a) in 13 games...Appeared in his 100th NHL game on Nov. 13 at NY Rangers...Had a career-high three assists on Nov. 22 vs. Carolina...Recorded his first fighting major on Feb. 5 vs. Detroit (Jonathan Ericsson)...Tallied his first career hat trick on Feb. 22 vs. Tampa Bay, becoming the youngest Avalanche player to ever record a hat trick (19 years, 174 days)...Only one player in franchise history registered a hat trick at a younger age, Joe Sakic, who scored three goals at 19 years, 107 days on Oct. 22, 1988 at NY Islanders and also 19 years, 140 days on Nov. 24, 1988 vs. Montreal...MacKinnon's three-goal game was the first by an Avalanche player since Matt Duchene did it on Nov. 4, 2011 at Dallas and the first on home ice since March 6, 2010 (Chris Stewart vs. St. Louis)...Picked up

# AVALANCHE PLAYERS

his 100th NHL point on Feb. 24 at Nashville... Following the season, Nathan returned from injury to help Canada capture the gold medal at the 2015 IIHF World Championship in the Czech Republic. **2013-14:** Won the Calder Memorial Trophy as the NHL's rookie of the year... MacKinnon, who was 18 years, 224 days on the final day of regular season, became the youngest player to ever win the Calder Trophy... The previous mark was held by Carolina's Jeff Skinner, who was 18 years, 329 days when he won it in 2010-11... MacKinnon received 130 of the 137 first-place votes for the award, with his 1,347 total votes far out-distancing Tampa Bay forwards Ondrej Palat (791) and Tyler Johnson (352)... Became the third player in Avalanche history to win the Calder Trophy, joining Chris Drury (1998-99) and Gabriel Landeskog (2011-12)... Was the fifth player in the 34-year history of the Avalanche/Nordiques franchise to capture rookie of the year honors, joining Peter Stastny (1980-81), Peter Forsberg (1994-95), Drury and Landeskog... Named to the NHL All-Rookie Team... Led all rookies in points (63), goals (24-tied), assists (39), power-play goals (8), game-winning goals (5-tied), shots (241) and games played (82-tied)... Became the first NHL player to lead all rookies in goals, assists and points since Evgeni Malkin in 2006-07... Was one of only two Avs to appear in every game (Patrick Bordeleau) and one of only three NHL rookies to dress in all 82 contests (Tyler Johnson, Tom Wilson)... Led the Avalanche in shots, ranked second in assists (tied), plus/minus (+20) and PPG, and finished fourth in goals and points... Was the first NHL rookie to surpass 60 points with a plus/minus rating of +20 or better since 1992-93 (Joe Juneau, Eric Lindros, Shawn McEachern)... Made his NHL debut at the age of 18 years, 31 days on Oct. 2 vs.

Anaheim, becoming the youngest player in franchise history... He was over 200 days younger than the previous record holder, Owen Nolan, who was 18 years, 235 days when he debuted for Quebec on Oct. 4, 1990 at Hartford... Notched two assists in that debut to become the youngest player to record two or more points in a game since Jan. 8, 1944, when Ted Kennedy (18 years, 27 days) had four points (1g/3a) for the Maple Leafs in a 12-3 win over the Bruins in Toronto... Had an assist in each of his first three NHL games, becoming the fifth player in franchise history to accomplish that feat... Scored his first NHL goal on Oct. 12 at Washington, becoming the youngest player in franchise history to score a goal (18 years, 41 days)... Equaled a franchise rookie record with nine shots on Nov. 12 at Carolina... Had back-to-back two-goal games, Jan. 4-6, becoming the youngest player in NHL history to record multiple goals in two straight games (18 years, 127 days)... Broke the previous mark set by Dale Hawerchuk (18 years, 204 days) from Oct. 23-25, 1981 with the Winnipeg Jets... Recorded his first career multi-goal game on Jan. 4 vs. San Jose, becoming the youngest player in franchise history to score two goals in a game (18 years, 125 days)... He broke the previous mark set by Ryan O'Reilly, who was 18 years, 272 days when he lit the lamp twice on Nov. 6, 2009 vs. Chicago... Led the team and all NHL rookies with nine goals in January, the second-most ever by an Avs rookie in a single month... Led all rookies and tied for the league lead with 10 points (5g/5a) in seven games during the month of February... Compiled a 13-game point streak from Jan. 25 to March 6, the longest streak by an 18-year-old in NHL history... He topped Wayne Gretzky's record of 12 straight games with a point from

## STATISTICS

SEASON	TEAM	LEAGUE	REGULAR SEASON										PLAYOFFS				
			GP	G	A	PTS	PIM	+/-	PP	SH	GW	GP	G	A	PTS	PIM	
2011-12	Halifax	QMJHL	58	31	47	78	45	-	-	-	-	17	13	15	28	12	
2012-13	Halifax	QMJHL	44	32	43	75	45	-	-	-	-	17	11	22	33	12	
	Canada	WJC	6	0	1	1	4	-	-	-	-	-	-	-	-	-	
<b>2013-14</b>	<b>Colorado</b>	<b>NHL</b>	<b>82</b>	<b>24</b>	<b>39</b>	<b>63</b>	<b>26</b>	<b>+20</b>	<b>8</b>	<b>0</b>	<b>5</b>	<b>7</b>	<b>2</b>	<b>8</b>	<b>10</b>	<b>4</b>	
	Canada	WC	8	1	3	4	8	-	-	-	-	-	-	-	-	-	
<b>2014-15</b>	<b>Colorado</b>	<b>NHL</b>	<b>64</b>	<b>14</b>	<b>24</b>	<b>38</b>	<b>34</b>	<b>-7</b>	<b>3</b>	<b>0</b>	<b>2</b>	-	-	-	-	-	
	Canada	WC	10	4	5	9	6	-	-	-	-	-	-	-	-	-	
<b>2015-16</b>	<b>Colorado</b>	<b>NHL</b>	<b>72</b>	<b>21</b>	<b>31</b>	<b>52</b>	<b>20</b>	<b>-4</b>	<b>7</b>	<b>0</b>	<b>6</b>	-	-	-	-	-	
<b>2016-17</b>	<b>Colorado</b>	<b>NHL</b>	<b>82</b>	<b>16</b>	<b>37</b>	<b>53</b>	<b>16</b>	<b>-14</b>	<b>2</b>	<b>2</b>	<b>4</b>	-	-	-	-	-	
	North America	W-Cup	3	2	1	3	2	-	-	-	-	-	-	-	-	-	
	Canada	WC	10	6	9	15	6	-	-	-	-	-	-	-	-	-	
<b>NHL TOTALS</b>			<b>300</b>	<b>75</b>	<b>131</b>	<b>206</b>	<b>96</b>	<b>-5</b>	<b>20</b>	<b>2</b>	<b>17</b>	<b>7</b>	<b>2</b>	<b>8</b>	<b>10</b>	<b>4</b>	

## VS. NHL

	GP	G	A	PTS	PIM		GP	G	A	PTS	PIM		GP	G	A	PTS	PIM
Anaheim	9	4	3	7	4	Edmonton	9	1	7	8	4	Pittsburgh	8	1	4	5	2
Arizona	11	1	8	9	12	Florida	8	0	1	1	2	San Jose	11	7	3	10	2
Boston	8	1	1	2	0	Los Angeles	10	1	2	3	2	St. Louis	17	5	6	11	4
Buffalo	7	1	5	6	0	Minnesota	18	4	6	10	8	Tampa Bay	8	5	7	12	0
Calgary	10	4	7	11	4	Montreal	8	4	4	8	0	Toronto	8	3	3	6	2
Carolina	8	1	5	6	0	Nashville	16	2	10	12	2	Vancouver	11	0	4	4	4
Chicago	18	4	8	12	12	New Jersey	7	1	2	3	4	Vegas	-	-	-	-	-
Colorado	-	-	-	-	-	NY Islanders	8	5	1	6	0	Washington	7	3	4	7	2
Columbus	7	2	4	6	2	NY Rangers	8	2	3	5	2	Winnipeg	19	2	5	7	4
Dallas	18	6	10	16	6	Ottawa	8	2	5	7	0						
Detroit	8	2	2	4	7	Philadelphia	7	1	1	2	5						

Dec. 9, 1979 to Jan. 5, 1980...MacKinnon's streak was the second-longest by an NHL rookie over the past 20 seasons, trailing only Paul Stastny's record 20-game stretch in 2006-07...Hit the 50-point mark on March 4 at Chicago, becoming the fifth-youngest player in NHL history to reach 50 points (18 years, 184 days)...Only Bep Guidolin (18 years, 58 days), Ted Kennedy (18 years, 97 days), Sidney Crosby (18 years, 161 days) and Brian Bellows (18 years, 182 days) were younger.

**PLAYOFFS:** Shared the team scoring lead during the playoffs with 10 points (2g/8a) in seven contests...MacKinnon's 10 points were the third-most by an 18-year-old in one playoff year, behind only Jaromir Jagr (13, 1991) and Ed Olczyk (11, 1985)...Despite playing just seven games, Nathan's eight postseason assists tied for the league lead among rookies...Collected three assists in his playoff debut on April 17 vs. Minnesota, becoming the first rookie to ever record three assists in his postseason debut...At 18 years, 228 days, was the second-youngest player in NHL history to record three points in his playoff debut (Pierre Turgeon was 18 years, 222 days on April 6, 1988 at Boston)...Had a goal and three assists in Game 2 on April 19, becoming the third 18-year-old in NHL history to record a four-point game in the postseason (Pierre Turgeon, 1988; Trevor Linden, 1989)...With that four-point effort, Nathan tied the NHL record for most points in the first two playoff games of a career with seven (Odie Cleghorn, Montreal 1918-19 and Barry Pederson, Boston 1981-82)...Was the fourth player in NHL history to record three or more points in each of his first two career postseason games (Newsy Lalonde 1917-18, Cleghorn 1918-19, Bobby Smith 1979-80)...Scored the overtime winner in Game 5 on April 26 at Pepsi Center, becoming the second-youngest player in Stanley Cup Playoff history to score an OT goal (18 years, 237 days)...Don Gallinger was 17 years, 339 days when he did it for Boston on March 21, 1943 against Montreal.

**2012-13:** Helped lead the Halifax Mooseheads to their first-ever Quebec Major Junior Hockey League championship and first-ever Memorial Cup title...Was named MVP of the 2013 Memorial Cup after recording a tournament-high 13 points (7g/6a) in four games, which included a hat trick and five points in the final against Portland on May 26...During the 2012-13 regular season, MacKinnon collected 75 points (32g/43a) in 44 contests for Halifax, averaging 1.70 points-per-game...He finished tied for fourth on the Mooseheads in scoring and added a +40 plus/minus rating en route to being named to the QMJHL Second All-Star Team...Went on to tally 33 points (11g/22a) in 17 playoff games as the Mooseheads won the league championship...Nathan's 33 postseason points tied him for second in the QMJHL...Led Halifax in game-winning goals during the regular season (7-tie) and playoffs (4).

**2011-12:** As a rookie with Halifax in 2011-12, MacKinnon led the Mooseheads in goals (31), assists (47) and points (78) while appearing in 58 games...His 78 points finished second among QMJHL rookies...Led Halifax in playoff scoring as well, registering 28 points (13g/15a) in 17 postseason contests...Was selected first overall by the Baie-

Comeau Drakkar in the 2011 QMJHL Draft before his rights were traded to Halifax. **Other:** Helped his bantam team in Cole Harbour win the Atlantic AAA Championship in 2008...He then went on to play for Shattuck-St. Mary's prep school in Minnesota from 2009-11 before joining Halifax.

## INTERNATIONAL

Has played for Canada in three world championships (2014-15, 2017) and one world junior championship (2013), while also representing Team North America at the World Cup of Hockey in 2016...Led Team Canada with 15 points (6g/9a) in 10 games at the 2017 IIHF World Championship in Germany/France, helping the Canadians to a silver medal...MacKinnon's 15 points tied him for second among all tournament scorers...Helped Canada capture the gold medal at the 2015 IIHF World Championship in the Czech Republic...Recorded nine points (4g/5a) in 10 games at the tournament, which included a goal in the gold-medal game against Russia on May 17...Also played for his country at the 2014 IIHF World Championship in Belarus, recording four points (1g/3a) in eight games...Represted Team North America at the 2016 World Cup of Hockey in Toronto, where he had three points (2g/1a) in three games...Played for Canada at the 2013 IIHF World Junior Championship in Ufa, Russia...Appeared in all six games for the Canadians, posting one assist.

## PERSONAL

Was the first player to be selected first overall by the Avalanche since the franchise moved to Denver in 1995...Was the fourth player in franchise history to be drafted first overall, joining Mats Sundin in 1989, Owen Nolan in 1990 and Eric Lindros in 1991...Was only the third 17-year old to be taken first overall since 1988, joining Sidney Crosby in 2005 and Joe Thornton in 1997...Was the first Halifax Mooseheads player to ever be selected first overall...Born in Halifax, Nova Scotia, Nathan grew up in Cole Harbour, Nova Scotia, the same hometown as Crosby...Nathan and Sidney donated their shares from winning the 2015 IIHF World Championship to the youth hockey organization in Cole Harbour...Co-hosted a floor hockey clinic with 70 intellectually disabled athletes from Special Olympics Colorado as part of the Avalanche Street/Floor Hockey program and Hockey is for Everyone month on Feb. 20, 2017 at Pepsi Center...As part of the NHL/NHLPA's Industry Growth Fund Grant Program, Nathan and Tyson Barrie joined 120 third to fifth graders for a Playworks Street Hockey clinic on Dec. 10, 2015 at High Tech Early College in Denver...Playworks is a non-profit aimed at improving the health and well-being of kids by increasing opportunities for physical activity...Hosted a practice for the Avalanche's Pee Wee Team in each of his first two NHL seasons...MacKinnon himself participated in the Quebec Pee Wee Tournament as a youth hockey player.





## 94 ANDREI MIRONOV

**POSITION: DEFENSEMAN**

**HEIGHT: 6' 3"**

**WEIGHT: 194 LBS.**

**SHOOTS: LEFT**

**BORN: JULY 29, 1994**

**BIRTHPLACE: MOSCOW, RUSSIA**

### TRANSACTIONS

Colorado's fifth selection (fourth round, 101st overall) in the 2015 NHL Draft.

### CAREER HIGHS

**Goals/Game:** -

**Assists/Game:** -

**Points/Game:** -

**Point Streak:** -

**Goal Streak:** -

**Assist Streak:** -

**Shots/Game:** -

**Ice Time/Game:** -

**Plus/Minus:** -

**Consec. Games:** -

**Mult. Pt. Games:** -

**Career Shootouts:** No attempts

**Career Penalty Shots:** No attempts

### 2016-2017 SEASON

Spent his fifth season with Dynamo Moscow in Russia's Kontinental Hockey League. . . Talled four points (1g/3a) in 18 regular-season games and added three assists (0g/3a) in nine postseason contests. . . Following the season, he helped Russia to a bronze medal at the 2017 IIHF World Championship in Germany/France. . . Recorded one goal (1g/0a) in six games during that event. . . Signed an entry-level contract with the Avalanche on May 12, 2017.

### CAREER

**2015-16:** Totaled 13 points (3g/10a) in 40 games during his fourth season with Dynamo Moscow (KHL). . . Talled a three-point game (0g/3a) on Dec. 26 vs. Ugra Khanty-Mansiysk. . . Registered two points (1g/1a) in nine postseason contests. **2014-15:** Talled eight points (5g/3a) with 20 penalty minutes in 52 games with Dynamo Moscow in the KHL. . . Added an assist in 11 postseason contests. . . Played in the 2015 KHL All-Star Game. . . Won a silver medal with Russia at the 2015 IIHF World Championship in the Czech Republic. . . Mironov, who was the youngest player (20) selected to Russia's roster for the tournament, finished with one assist in eight games. . . Signed a two-year contract extension with Moscow on April 22, 2015. **2013-14:** Notched 10 points (3g/7a) in 46 games with Dynamo Moscow. . . Added an assist and six PIM in seven playoff contests. . . Won a bronze medal with Russia at the 2014 IIHF World Junior Championship while serving as an alternate captain. . . Collected four points (1g/3a) in seven games at the tournament. **2012-13:** Collected five points (0g/5a) with 26 penalty minutes in 40 games in his first professional season with Moscow. . . Added three points (1g/2a) in 18 postseason matches en route to winning the Gagarin Cup as KHL champions. . . Won a bronze medal with Russia at the 2013 IIHF World Junior Championship, where he tallied two points (1g/1a) in seven contests for the host nation.

### INTERNATIONAL

Has competed for Russia at two world championships (2015, 2017) and two world junior championships (2013-14), winning medals at all four tournaments. . . Helped his nation to a bronze medal at the 2017 IIHF World Championship in Germany/France, recording one goal (1g/0a) in six games during that event. . . Won a silver medal with Russia at the 2015 IIHF World Championship in the Czech Republic. . . Mironov, who was the youngest player (20) selected to Russia's roster for that tournament, finished with one assist in eight games. . . Won a bronze medal with Russia at the 2014 IIHF World Junior Championship while serving as an alternate captain. . . Collected four points (1g/3a) in seven games at the tournament. . . Won a bronze medal with Russia at the 2013 IIHF World Junior Championship, where he tallied two points (1g/1a) in seven contests for the host nation.

### PERSONAL

Last name is pronounced *mih-RAW-nawv*.

# AVALANCHE PLAYERS



## STATISTICS

SEASON	TEAM	LEAGUE	REGULAR SEASON										PLAYOFFS				
			GP	G	A	PTS	PIM	+/-	PP	SH	GW	GP	G	A	PTS	PIM	
2012-13	Moscow	KHL	40	0	5	5	26	-	-	-	-	18	1	2	3	8	
	Balashikha	Russia Jr.	6	0	1	1	0	-	-	-	-	1	0	0	0	4	
	Russia	WJC	7	1	1	2	2	-	-	-	-	-	-	-	-	-	
2013-14	Moscow	KHL	46	3	7	10	16	-	-	-	-	7	0	1	1	6	
	Balashikha	Russia Jr.	3	0	1	1	2	-	-	-	-	-	-	-	-	-	
	Russia	WJC	7	1	3	4	4	-	-	-	-	-	-	-	-	-	
2014-15	Moscow	KHL	52	5	3	8	20	-	-	-	-	11	0	1	1	6	
	Balashikha	Russia-2	1	0	0	0	2	-	-	-	-	-	-	-	-	-	
	Russia	WC	8	0	1	1	2	-	-	-	-	-	-	-	-	-	
2015-16	Moscow	KHL	40	3	10	13	21	-	-	-	-	9	1	1	2	6	
2016-17	Moscow	KHL	18	1	3	4	10	-	-	-	-	9	0	3	3	4	
	Russia	WC	6	1	0	1	4	-	-	-	-	-	-	-	-	-	

## VS. NHL

	GP	G	A	PTS	PIM		GP	G	A	PTS	PIM		GP	G	A	PTS	PIM
Anaheim	-	-	-	-	-	Edmonton	-	-	-	-	-	Pittsburgh	-	-	-	-	-
Arizona	-	-	-	-	-	Florida	-	-	-	-	-	San Jose	-	-	-	-	-
Boston	-	-	-	-	-	Los Angeles	-	-	-	-	-	St. Louis	-	-	-	-	-
Buffalo	-	-	-	-	-	Minnesota	-	-	-	-	-	Tampa Bay	-	-	-	-	-
Calgary	-	-	-	-	-	Montreal	-	-	-	-	-	Toronto	-	-	-	-	-
Carolina	-	-	-	-	-	New Jersey	-	-	-	-	-	Vancouver	-	-	-	-	-
Chicago	-	-	-	-	-	Nashville	-	-	-	-	-	Vegas	-	-	-	-	-
Colorado	-	-	-	-	-	NY Islanders	-	-	-	-	-	Washington	-	-	-	-	-
Columbus	-	-	-	-	-	NY Rangers	-	-	-	-	-	Winnipeg	-	-	-	-	-
Dallas	-	-	-	-	-	Ottawa	-	-	-	-	-						
Detroit	-	-	-	-	-	Philadelphia	-	-	-	-	-						



## 83 MATT NIETO

**POSITION:** LEFT WING

**HEIGHT:** 5' 11"

**WEIGHT:** 190 LBS.

**SHOOTS:** LEFT

**BORN:** NOVEMBER 5, 1992

**BIRTHPLACE:** LONG BEACH, CALIFORNIA

### TRANSACTIONS

San Jose's first pick (second round, 47th overall) in the 2011 NHL Entry Draft...Claimed by Colorado on waivers, Jan. 5, 2017.

### CAREER HIGHS

**Goals/Game:** 2 (3x), last: Feb. 4, 2017 vs. Winnipeg

**Assists/Game:** 2 (3x), last: Feb. 25, 2017 vs. Buffalo

**Points/Game:** 3 (2x), last: March 3, 2015 at Vancouver

**Point Streak:** 4 games, March 8-14, 2014

**Goal Streak:** 2 games (3x), last: Nov. 29 - Dec. 2, 2014

**Assist Streak:** 3 games, Jan. 4-7, 2014

**Shots/Game:** 7 (2x), last: Jan. 25, 2017 vs. Vancouver

**Ice Time/Game:** 21:27, Jan. 31, 2015 vs. Chicago

**Plus/Minus:** +2 (10x), last: Feb. 4, 2017 vs. Winnipeg

**Consec. Games:** 66 games, Dec. 30, 2014 - Nov. 21, 2015

**Mult. Pt. Games:** 10 total - 2 pts (8), 3 pts (2)

**Career Shootouts:** 0-1 (0.0%)

**Career Penalty Shots:** 0-1

### 2016-2017 SEASON

Appeared in 43 of Colorado's 44 games after being claimed on waivers from San Jose on Jan. 5, tallying 11 points (7g/4a)...Skated in 16 contests for the Sharks, notching two points (0g/2a)...Had spent his entire career with San Jose prior to joining the Avs, appearing in 221 games (28g/42a)...Made his Avalanche debut on Jan. 6 vs. NY Islanders, recording four shots while also attempting his first career penalty shot (unsuccessful)...Scored his first goal with Colorado on Jan. 17 vs. Chicago...Equalled a career best with seven

shots on Jan. 25 vs. Vancouver...Tied his personal high with two goals on Feb. 4 vs. Winnipeg, his third career multi-goal effort...Matched his career best with two assists on Feb. 25 vs. Buffalo (third time)...Did not dress on March 15 vs. Detroit due to a knee injury.

### CAREER

**2015-16:** Saw action in 67 games for the Sharks, recording eight goals and nine assists for 17 points...Ranked fifth among San Jose forwards in short-handed time-on-ice at 1:12 per game...Scored his first career short-handed goal on Oct. 31 at Dallas, and added his second on Jan. 9 vs. Toronto...Played in his 200th NHL game on March 7 at Calgary...Missed the final 12 games of the season due to injury. **PLAYOFFS:** Appeared in 16 of San Jose's 24 playoff contests, including five of the six Stanley Cup Final games against the Penguins...Finished with one goal and two assists during the postseason...Scored in the series-clinching Game 5 of the opening round against the Kings in Los Angeles on April 22. **2014-15:** Set career highs in games played (72), points (27), goals (10-tied), assists (17) and shots (135)...Scored the game-winning goal with 12 seconds remaining in regulation on Dec. 2 vs. Philadelphia...Tied his career high with two goals and three points (2g/1a) on March 3 at Vancouver. **2013-14:** Recorded 10 goals and 24 points (10g/14a) in 66 games during his rookie season with the Sharks...Registered three points, including his first NHL goal and first two NHL assists, in his third career game on Oct. 8 vs. NY Rangers...Dressed in two games for Worcester of the American Hockey League, tallying all five of his points (2g/3a) on Dec. 6 vs. Portland. **PLAYOFFS:** Appeared in all seven playoff games for the Sharks and tied Tomas Hertl for fourth on the club in scoring with five points (2g/3a)...Had an assist in his first career playoff game on April 17 vs. Los Angeles and went on to collect points in each of his first four postseason outings (2g/3a)...Scored his first career playoff goal in Game 3 at Los Angeles on April 22. **2012-13:** Led Boston University in goals (18) and finished second in points (37) while appearing in 39 games as a junior...At the completion of BU's season, Nieto joined the Worcester Sharks (AHL), and recorded six points (2g/4a) in 11 games. **2011-12:** Finished second on the Boston University Terriers in scoring with 42 points (16g/26a) in 37 games as a sophomore...Ranked seventh in the Hockey East in points and was the top-scoring sophomore in the league. **2010-11:** Recorded 23 points (10g/13a) in 39 games as a freshman at Boston University...Finished seventh among Hockey East freshmen in points and tied for fourth in goals. **Other:** Prior to enrolling at BU, Nieto was a member of the United States National Team Development Program in Ann Arbor, Michigan.

### INTERNATIONAL

Helped the United States win back-to-back gold medals at the 2009 and 2010 IIHF World Under-18 Championships...Had four points (1g/3a) in seven games at the 2010 event in Belarus and finished tied for third on Team USA with four goals (4g/0a) in seven games at the 2009 tournament in Fargo-Moorhead.



# AVALANCHE PLAYERS

## PERSONAL

Is the fourth California-born player to dress in a game for the Avalanche, joining Scott Parker, Ray Macias and Rocco Grimaldi...Is the first player in franchise history to wear jersey No. 83...Was the first California-born player selected by San Jose in the NHL Draft and was also the

first Shark to wear No. 83...Played his youth hockey in Los Angeles for the Junior Kings...Participated in floor hockey games with athletes from Denver Prep League as part of the Avalanche's Industry Growth Fund Floor Hockey program and Hockey is for Everyone month on Feb. 24, 2017 at McAuliffe International School in Denver.



## STATISTICS

SEASON	TEAM	LEAGUE	GP	REGULAR SEASON								PLAYOFFS				
				G	A	PTS	PIM	+/-	PP	SH	GW	GP	G	A	PTS	PIM
2008-09	U.S. NTDP U-18	NAHL	38	11	24	35	14	-	-	-	-	-	-	-	-	-
2009-10	U.S. NTDP U-18	USHL	21	14	14	28	19	-	-	-	-	-	-	-	-	-
	U.S. NTDP U-17	USHL	3	1	0	1	0	-	-	-	-	-	-	-	-	-
2010-11	Boston Univ.	H-East	39	10	13	23	16	-	-	-	-	-	-	-	-	-
2011-12	Boston Univ.	H-East	37	16	26	42	26	-	-	-	-	-	-	-	-	-
2012-13	Boston Univ.	H-East	39	18	19	37	24	-	-	-	-	-	-	-	-	-
	Worcester	AHL	11	2	4	6	0	-	-	-	-	-	-	-	-	-
2013-14	San Jose	NHL	66	10	14	24	16	-4	1	0	2	7	2	3	5	0
	Worcester	AHL	2	2	3	5	0	-	-	-	-	-	-	-	-	-
2014-15	San Jose	NHL	72	10	17	27	20	-12	1	0	1	-	-	-	-	-
2015-16	San Jose	NHL	67	8	9	17	10	-8	0	2	1	16	1	2	3	8
2016-17	San Jose	NHL	16	0	2	2	4	-3	0	0	0	-	-	-	-	-
	Colorado	NHL	43	7	4	11	4	-9	0	0	1	-	-	-	-	-
<b>NHL TOTALS</b>			<b>264</b>	<b>35</b>	<b>46</b>	<b>81</b>	<b>54</b>	<b>-36</b>	<b>2</b>	<b>2</b>	<b>5</b>	<b>23</b>	<b>3</b>	<b>5</b>	<b>8</b>	<b>8</b>

## VS. NHL

	GP	G	A	PTS	PIM		GP	G	A	PTS	PIM		GP	G	A	PTS	PIM
Anaheim	16	1	3	4	8	Edmonton	11	1	2	3	4	Pittsburgh	8	1	0	1	4
Arizona	13	1	3	4	2	Florida	6	1	1	2	0	San Jose	2	0	0	0	0
Boston	6	0	0	0	2	Los Angeles	13	1	0	1	4	St. Louis	10	1	0	1	2
Buffalo	7	0	3	3	0	Minnesota	8	1	1	2	0	Tampa Bay	6	2	3	5	2
Calgary	15	0	2	2	0	Montreal	7	1	1	2	0	Toronto	6	2	3	5	4
Carolina	8	0	1	1	2	Nashville	9	0	3	3	0	Vancouver	13	3	1	4	2
Chicago	13	1	2	3	0	New Jersey	8	2	0	2	2	Vegas	-	-	-	-	-
Colorado	9	0	2	2	4	NY Islanders	9	1	3	4	0	Washington	7	2	5	7	0
Columbus	5	1	0	1	0	NY Rangers	7	1	2	3	0	Winnipeg	10	2	1	3	2
Dallas	9	2	1	3	0	Ottawa	8	2	3	5	0						
Detroit	8	2	0	2	4	Philadelphia	7	3	0	3	6						



## 96 MIKKO RANTANEN

**POSITION:** RIGHT WING

**HEIGHT:** 6' 4"

**WEIGHT:** 211 LBS.

**SHOOTS:** LEFT

**BORN:** OCTOBER 29, 1996

**BIRTHPLACE:** NOUSIAINEN, FINLAND

### TRANSACTIONS

Colorado's first selection (first round, 10th overall) in the 2015 NHL Draft.

### CAREER HIGHS

**Goals/Game:** 3, Feb. 7, 2017 vs. Montreal

**Assists/Game:** 2, Nov. 23, 2016 vs. Edmonton

**Points/Game:** 3, Feb. 7, 2017 vs. Montreal

**Point Streak:** 3 games (3x), last: Feb. 17-21, 2017

**Goal Streak:** 3 games, Feb. 17-21, 2017

**Assist Streak:** 3 games, Nov. 19-23, 2016

**Shots/Game:** 5 (3x), last: Feb. 19, 2017 vs. Tampa Bay

**Ice Time/Game:** 22:54, Nov. 26, 2016 vs. Vancouver

**Plus/Minus:** +2 (6x), last: April 9, 2017 at St. Louis

**Consec. Games:** 73, Oct. 28, 2016 - April 2, 2017

**Mult. Pt. Games:** 5 total - 2 pts (4), 3 pts (1)

**Career Shootouts:** 0-2 (0.0%)

**Career Penalty Shots:** 0-1

### 2016-2017 SEASON

Led the Avalanche with 20 goals during his rookie season...Added 18 assists to tie for third on the team in scoring with 38 points in 75 games...Rantanen's 20 goals tied him for fifth among NHL rookies, while his 38 points placed him 10th...Ranked eighth among league rookies in power-play goals (4-tied), sixth in even-strength goals (16-tied) and fourth in shooting percentage (15.0%)...Became the eighth Avalanche rookie to score 20 goals in a season and the first since Nathan MacKinnon in 2013-14...Missed the entire preseason after suffering an ankle injury during the

Rookie Showcase on Sept. 17 vs. San Jose...Began the regular season with the San Antonio Rampage (AHL) where he tallied two points (0g/2a) in four games before being recalled by Colorado on Oct. 24...Recorded his first NHL point with an assist on Nov. 5 vs. Minnesota and scored his first NHL goal on Nov. 11 vs. Winnipeg...Led the club with 10 points (3g/7a) in November...Tallied his first career hat trick on Feb. 7 vs. Montreal, becoming the second-youngest Avalanche player to record a hat trick at 20 years, 101 days...Only MacKinnon (19 years, 174 days) was younger...Rantanen became only the third Colorado rookie (fourth time) to record a hat trick, joining Marek Svatos (twice in 2005-06) and Radim Vrbata (2001-02)...Scored his first career overtime goal on Feb. 17 at Carolina, becoming the third-youngest Avalanche player to score an OT winner in the regular season (20 years, 111 days)...It was only the fifth regular-season OT goal by a rookie in Quebec/Colorado franchise history, joining Mike Eagles (1985-86), Andrei Kovalenko (1992-93), Gabriel Landeskog (2011-12) and Tyson Barrie (2012-13)...Had a career-high three-game goal streak from Feb. 17-21...Ended up ranking first on the club with six goals and 10 points in February...Missed two games due to injury (lower body), April 4-6...Scored his 20th goal of the year in the season finale on April 9 at St. Louis...Following the season, Rantanen competed for Team Finland at the 2017 IIHF World Championship in Germany/France...Led his country with four goals and finished second with 10 points (4g/6a) in 10 games during the tournament.

### CAREER

**2015-16:** Co-winner of the Dudley (Red) Garrett Memorial Award as the AHL's outstanding rookie...Shared the award with Providence Bruins forward Frank Vatrano...Was named to the AHL Second All-Star Team and AHL All-Rookie Team...Led the San Antonio Rampage in scoring with 60 points (24g/36a) in 52 games...Also paced the team in goals, assists and plus/minus rating (+20)...Finished second among AHL rookies and ninth overall in league scoring...His 60 points set a new franchise rookie record and made him just the seventh teenager in AHL history to reach the 60-point mark...Also saw his first NHL action, appearing in nine games for the Avalanche (0g/0a)...Began the year with the Avs, appearing in each of the first six contests before being reassigned on Oct. 22...Made his NHL debut in the season opener on Oct. 8 vs. Minnesota, becoming the fifth 18-year-old to ever play for the Avalanche...Was recalled again by Colorado on March 19 and dressed in three more NHL contests before being reassigned to San Antonio on March 26...Represented the Rampage at the 2016 Toyota AHL All-Star Classic on Feb. 1 in Syracuse, becoming the second-youngest participant in the event's modern history...Won a gold medal as captain of Team Finland at the 2016 IIHF World Junior Championship in Helsinki and following the season won a silver medal for his country at the 2016 IIHF World Championship in Moscow. **2014-15:** Tallied 28 points (9g/19a) in 56 games while serving as an alternate captain for TPS in

# AVALANCHE PLAYERS

the Finnish Elite League (Liiga)...His 28 points ranked second on the team...Also played for the TPS junior club during the 2014-15 playoffs, helping the squad win the league championship with 14 points (6g/8a) in seven contests...Received the Ville Peltonen Award as the league's best postseason player...Represented Finland at the 2015 IIHF World Junior Championship in Toronto/Montreal...Rated the No. 1 international skater in NHL Central Scouting's final rankings for the 2015 NHL Draft...Signed a three-year entry-level contract with the Avalanche on July 13, 2015. **2013-14:** Played 37 games for TPS Turku, tallying nine points (5g/4a)...Also dressed in 17 games for the TPS junior club notching 18 points (5g/13a)...Added three points (2g/1a) in three postseason matches for the junior team...Represented Finland at the 2014 IIHF Under-18 World Junior Championship...Led Finland with seven points (3g/4a) in four games at the 2013 Ivan Hlinka Memorial Tournament. **2012-13:** Registered three points (2g/1a) in 15 contests during his first professional stint with TPS...Concluded the season with 24 points (10g/14a) in 35 matches with the TPS junior club...Added six points (2g/4a) in nine postseason games. **Other:** Served as captain of the TPS Under-16 team in Finland's SM-sarja Q league during the 2011-12 season.

## INTERNATIONAL

Represented Finland at the 2017 IIHF World Championship in Germany/France...Led his country with four goals and finished second with 10 points (4g/6a) in 10 games during the tournament...Won a gold medal as captain of Team Finland at the 2016 IIHF World Junior Championship in Helsinki...Recorded five points (2g/3a) in seven games at the tournament, including a pair of assists in the semifinal win over Sweden and a goal in the gold-medal game against Russia...Won a silver medal for his country at the 2016 IIHF World Championship in Moscow...Appeared in five games during that tournament, recording one assist...Represented Finland at the 2015 IIHF World Junior Championship in Toronto/Montreal, recording four goals in five games...Competed for Finland at the 2014 IIHF Under-18 World Junior Championship where he scored five points (3g/2a) in five games...Led Finland with seven points (3g/4a) in four games at the 2013 Ivan Hlinka Memorial Tournament.

## PERSONAL

Is the first player in franchise history to wear #96...Actively participates in the Avalanche's Break The Ice program, which teaches children learn how to ice skate...As part of the NHL/NHLPA's Industry Growth Fund Grant Program, Mikko helped students from Farral B. Howell Elementary School learn street hockey for the Playworks Street Hockey Extravaganza (Dec. 2, 2016).

## STATISTICS

SEASON	TEAM	LEAGUE	GP	REGULAR SEASON										PLAYOFFS				
				G	A	PTS	PIM	+/-	PP	SH	GW	GP	G	A	PTS	PIM		
2011-12	TPS U18	Finland U18	22	5	8	13	6	-	-	-	-	-	-	-	-	-	-	-
2012-13	TPS U18	Finland U18	5	2	6	8	0	-	-	-	-	-	1	1	0	1	0	-
	TPS Jr.	Finland Jr.	35	10	14	24	14	-	-	-	-	-	9	2	4	6	4	-
2013-14	TPS U18	Finland U18	2	0	2	2	0	-	-	-	-	-	-	-	-	-	-	-
	TPS Jr.	Finland Jr.	17	5	13	18	8	-	-	-	-	-	3	2	1	3	0	-
	TPS	Finland	37	5	4	9	10	-	-	-	-	-	-	-	-	-	-	-
2014-15	TPS	Finland	56	9	19	28	22	-	-	-	-	-	-	-	-	-	-	-
	TPS Jr.	Finland Jr.	0	0	0	0	0	-	-	-	-	-	7	6	8	14	2	-
	Finland	WJC	5	4	0	4	2	-	-	-	-	-	-	-	-	-	-	-
<b>2015-16</b>	<b>Colorado</b>	<b>NHL</b>	<b>9</b>	<b>0</b>	<b>0</b>	<b>0</b>	<b>2</b>	<b>-7</b>	<b>0</b>	<b>0</b>	<b>0</b>	-	-	-	-	-	-	-
	San Antonio	AHL	52	24	36	60	42	-	-	-	-	-	-	-	-	-	-	-
	Finland	WJC	7	2	3	5	2	-	-	-	-	-	-	-	-	-	-	-
	Finland	WC	5	0	1	1	2	-	-	-	-	-	-	-	-	-	-	-
2016-17	San Antonio	AHL	4	0	2	2	4	-	-	-	-	-	-	-	-	-	-	-
	<b>Colorado</b>	<b>NHL</b>	<b>75</b>	<b>20</b>	<b>18</b>	<b>38</b>	<b>22</b>	<b>-25</b>	<b>4</b>	<b>0</b>	<b>2</b>	-	-	-	-	-	-	-
	Finland	WC	10	4	6	10	0	-	-	-	-	-	-	-	-	-	-	-
<b>NHL TOTALS</b>			<b>84</b>	<b>20</b>	<b>18</b>	<b>38</b>	<b>24</b>	<b>-32</b>	<b>4</b>	<b>0</b>	<b>2</b>	-	-	-	-	-	-	-

## VS. NHL

	GP	G	A	PTS	PIM		GP	G	A	PTS	PIM		GP	G	A	PTS	PIM
Anaheim	4	1	0	1	0	Edmonton	4	2	2	4	4	Pittsburgh	1	0	1	1	0
Arizona	3	0	0	0	2	Florida	1	0	0	0	0	San Jose	2	0	0	0	0
Boston	3	0	0	0	0	Los Angeles	4	1	1	2	0	St. Louis	5	1	0	1	2
Buffalo	2	0	1	1	2	Minnesota	6	2	2	4	0	Tampa Bay	1	1	0	1	0
Calgary	3	0	1	1	0	Montreal	2	3	0	3	0	Toronto	2	1	0	1	0
Carolina	3	1	0	1	0	Nashville	5	1	2	3	0	Vegas	-	-	-	-	-
Chicago	4	1	1	2	4	New Jersey	2	0	1	1	0	Vancouver	3	2	0	2	0
Colorado	-	-	-	-	-	NY Islanders	2	0	1	1	0	Washington	1	1	0	1	0
Columbus	2	0	1	1	0	NY Rangers	2	0	0	0	2	Winnipeg	5	1	2	3	4
Dallas	5	1	1	2	2	Ottawa	2	0	0	0	2						
Detroit	2	0	0	0	0	Philadelphia	3	0	1	1	0						



## 34 CARL SODERBERG

**POSITION:** CENTER

**HEIGHT:** 6' 3"

**WEIGHT:** 210 LBS.

**SHOOTS:** LEFT

**BORN:** OCTOBER 12, 1985

**BIRTHPLACE:** MALMO, SWEDEN

### TRANSACTIONS

St. Louis' second choice (second round, 49th overall) in the 2004 NHL Entry Draft...Acquired by Boston in exchange for Hannu Toivonen, July 23, 2007...Acquired by Colorado in exchange for a sixth-round selection (previously acquired from Boston, Boston selected Oskar Steen) in 2016 NHL Draft, June 25, 2015.

### CAREER HIGHS

**Goals/Game:** 1 (47x), last: March 15, 2017 vs. Detroit

**Assists/Game:** 2 (16x), last: April 1, 2016 vs. Washington

**Points/Game:** 3 (4x), last: Dec. 28, 2015 at San Jose

**Point Streak:** 4 games (6x), last: Dec. 7-13, 2015

**Goal Streak:** 2 games (5x), last: Dec. 28-31, 2015

**Assist Streak:** 4 games, March 28 - April 2, 2015

**Shots/Game:** 7 (2x), last: Nov. 19, 2016 at Minnesota

**Ice Time/Game:** 22:44, April 8, 2014 at Minnesota

**Plus/Minus:** +3, Dec. 29, 2014 vs. Detroit

**Consec. Games:** 228 games, April 5, 2014 - Feb. 23, 2017

**Multiple Pt. Games:** 29 total - 2 pts (25), 3 pts (4)

**Career Shootouts:** 0-4 (0.0%)

**Career Penalty Shots:** No attempts

### 2016-2017 SEASON

Ranked third on the Avalanche with 80 games played during his second season with Colorado...Scored a goal and won 9-of-13 faceoffs (69%) in the season opener on Oct. 15 vs. Dallas...Tied his career high with 13 faceoff wins (13-of-16, 81%) on Nov. 15 vs. Los Angeles...Equaled a personal best with seven shots on Nov. 19 at Minnesota...Played in his 300th NHL game

on Feb. 19 vs. Tampa Bay...Had a career-high streak of 228 consecutive games snapped on Feb. 25...Streak officially lasted from April 5, 2014 to Feb. 23, 2017...Prior to the season, Soderberg represented Sweden at the 2016 World Cup of Hockey in Toronto.

### CAREER

**2015-16:** Set career highs in points (51) and assists (39) while appearing in all 82 games during his first season with the Avalanche...His 39 assists led the team, while his 51 points ranked fourth on the squad...Had an assist and was +1 in his Avalanche debut on Oct. 8 vs. Minnesota...Scored his first goal as a member of the Avs on Oct. 30 at Carolina...Recorded his 100th career point with an assist on Nov. 1 vs. San Jose...Led the Avs in scoring during the month of December with 11 points (3g/8a)...Collected points in four straight games, Dec. 7-13, tying his career-long point streak...Tied his career high with three points (1g/2a) on Dec. 28 at San Jose...Appeared in his 200th NHL game on Jan. 2 vs. Calgary...Scored his first career short-handed goal on Jan. 23 at Dallas...Notched his 100th NHL assist on March 20 at Edmonton. **2014-15:** Appeared in all 82 games for the Boston Bruins, tallying 44 points (13g/31a) with a +10 plus/minus rating...Finished tied for third on the Bruins in points, while also ranking third in assists...Scored five power-play goals, tied for second on the club...Was one of only two Bruins to appear in every game (Dennis Seidenberg)...Finished tied for fifth on the team with three game-winning goals...Played in his 100th NHL game on Nov. 21 at Columbus...Matched his career high with three points (1g/2a) and was +3 on Dec. 29 vs. Detroit.

**2013-14:** Recorded 48 points (16g/32a) in 73 games during his first full NHL season in 2013-14...Finished tied for third on the Bruins in assists, was seventh in points and eighth in goals...Ranked fifth on the team in power-play goals (5) and was sixth in game-winning tallies (3-tied)...Scored his first NHL goal on Oct. 31 vs. Anaheim...Missed a total of eight games due to injuries, six from Oct. 3-17 and two from Dec. 28-31...Did not dress for one contest. **PLAYOFFS:** Skated in all 12 playoff games for the Bruins, tallying six points (1g/5a) with a +4 plus/minus rating...Registered his first career playoff point with an assist in Game 4 of the first-round series at Detroit on April 24...Scored his first NHL postseason goal and had a career playoff-high three points (1g/2a) in Game 5 of the second-round series versus Montreal on May 10. **2012-13:** Joined the Bruins at the conclusion of his Swedish season, signing a contract with Boston on April 8...Made his NHL debut on April 20 vs. Pittsburgh...Recorded his first NHL point with an assist on April 21 vs. Florida...Missed four games as a non-roster player while awaiting approval of his United States visa...Prior to joining the Bruins, Soderberg led the Swedish Elite League with 31 goals and finished second in scoring with 60 points (31g/29a) in 54 games for Linkoping. **PLAYOFFS:** Made his playoff debut in Game 5 of the Stanley Cup Final at Chicago on June 22...Became just the second Bruin in team history to play his first career playoff game in a Stanley Cup Final (Richie Leduc, 1974 vs. Philadelphia)...Also

## AVALANCHE PLAYERS

played Game 6 of the Stanley Cup Final on June 24 in Boston. **Other:** Played 10 seasons with Malmo in Sweden's Division I and II leagues from 2003-2011, recording 298 points (105g/183a) in 332 games before moving to Linköping for his final two European seasons...Averaged nearly a point-per-game in his two years at Linköping, notching 95 points (45g/50a) in 96 contests...Led the Swedish Elite League with 31 goals and finished second in scoring with 60 points (31g/29a) in 54 games for Linköping during his final season of 2012-13.

## INTERNATIONAL

Represented Sweden at the 2016 World Cup of Hockey in Toronto...Recorded one assist (0g/1a) in four games during the event...Played for Sweden at the 2005 IIHF World Junior Championship in North Dakota/Minnesota, totaling six points (4g/2a) in six games...His four goals and six points both ranked second on the team.

## PERSONAL

Carl and his wife, Caroline, have two daughters, Sophia (3) and Lovisa (1)...Spent an afternoon with children who are undergoing treatment at the Barbara Davis Center for Childhood Diabetes (BDC) in Aurora, Colorado on Jan. 24, 2017...Last name is pronounced *SOH-dehr-buhrg*.

## STATISTICS

SEASON	TEAM	LEAGUE	REGULAR SEASON											PLAYOFFS				
			GP	G	A	PTS	PIM	+/-	PP	SH	GW	GP	G	A	PTS	PIM		
2003-04	Malmo U18	Sweden U18	27	23	25	48	30	-	-	-	-	-	-	-	-	-	-	
	Malmo	Sweden	24	1	1	2	8	-	-	-	-	-	-	-	-	-	-	
2004-05	Momums GoS IK	Sweden-2	14	5	6	11	8	-	-	-	-	-	-	-	-	-	-	
	Malmo	Sweden	38	0	5	5	8	-	-	-	-	-	-	-	-	-	-	
	Sweden	WJC	6	4	2	6	4	-	-	-	-	-	-	-	-	-	-	
2005-06	Malmo	Sweden-2	39	15	24	39	45	-	-	-	-	-	-	-	-	-	-	
2006-07	Malmo	Sweden	31	12	18	30	14	-	-	-	-	-	-	-	-	-	-	
2007-08	Malmo	Sweden-2	32	15	29	44	16	-	-	-	-	-	-	-	-	-	-	
2008-09	Malmo	Sweden-2	45	18	41	59	26	-	-	-	-	-	-	-	-	-	-	
2009-10	Malmo	Sweden-2	51	20	31	51	53	-	-	-	-	-	-	-	-	-	-	
2010-11	Malmo	Sweden-2	52	12	34	46	18	-	-	-	-	-	-	-	-	-	-	
2011-12	Linköping	Sweden	42	14	21	35	20	-	-	-	-	-	-	-	-	-	-	
2012-13	Linköping	Sweden	54	31	29	60	48	-	-	-	-	6	1	1	2	27		
	Boston	NHL	6	0	2	2	6	-2	0	0	0	2	0	0	0	0		
2013-14	Boston	NHL	73	16	32	48	36	+4	5	0	3	12	1	5	6	2		
2014-15	Boston	NHL	82	13	31	44	26	+10	5	0	3	-	-	-	-	-		
2015-16	Colorado	NHL	82	12	39	51	32	-7	3	1	0	-	-	-	-	-		
2016-17	Colorado	NHL	80	6	8	14	22	-26	1	0	0	-	-	-	-	-		
	Sweden	W-Cup	4	0	1	1	4	-	-	-	-	-	-	-	-	-		
<b>NHL TOTALS</b>			<b>323</b>	<b>47</b>	<b>112</b>	<b>159</b>	<b>122</b>	<b>-21</b>	<b>14</b>	<b>1</b>	<b>6</b>	<b>14</b>	<b>1</b>	<b>5</b>	<b>6</b>	<b>2</b>		

## VS. NHL

	GP	G	A	PTS	PIM		GP	G	A	PTS	PIM		GP	G	A	PTS	PIM
Anaheim	10	1	4	5	2	Edmonton	10	2	4	6	0	Pittsburgh	11	0	4	4	4
Arizona	10	0	1	1	8	Florida	13	0	5	5	4	San Jose	10	2	5	7	6
Boston	4	2	0	2	2	Los Angeles	10	0	6	6	4	St. Louis	14	2	1	3	6
Buffalo	12	1	8	9	6	Minnesota	14	2	4	6	2	Tampa Bay	12	2	3	5	6
Calgary	10	1	3	4	2	Montreal	12	2	1	3	4	Toronto	11	3	2	5	4
Carolina	10	2	4	6	6	Nashville	14	1	7	8	14	Vancouver	10	0	2	2	2
Chicago	13	2	1	3	0	New Jersey	10	3	3	6	0	Vegas	-	-	-	-	
Columbus	9	1	2	3	0	NY Islanders	9	1	5	6	6	Washington	11	1	6	7	6
Colorado	3	1	1	2	0	NY Rangers	10	2	2	4	4	Winnipeg	14	4	6	10	2
Dallas	13	3	4	7	8	Ottawa	13	2	8	10	4						
Detroit	11	4	4	8	8	Philadelphia	10	0	6	6	2						



## 1 SEMYON VARLAMOV

**POSITION: GOALTENDER**

**HEIGHT: 6' 2"**

**WEIGHT: 209 LBS.**

**CATCHES: LEFT**

**BORN: APRIL 27, 1988**

**BIRTHPLACE: SAMARA, RUSSIA**

### TRANSACTIONS

Washington's second choice (first round, 23rd overall) in the 2006 NHL Entry Draft...Acquired by Colorado in exchange for a first round selection (Filip Forsberg) in the 2012 Entry Draft and Boston's second round choice (previously acquired, later traded to Dallas - Dallas selected Mike Winther) in the 2012 Entry Draft, July 1, 2011.

### CAREER HIGHS

**Most Saves:** 54, Jan. 6, 2015 at Chicago

**Win Streak:** 6 games (4x), last: Dec. 7-19, 2015

**Streak w/o Reg. Loss:** 16 decisions (11-0-5), Dec. 12, 2013 - Jan. 18, 2014

**Shutout Streak:** 129:23, March 1-6, 2012

**Consec. Starts:** 22 games, Jan. 15 - March 8, 2015

**Shootouts:** 27-14 record, 137 att, 34 goals (.752%)

**Penalty Shots:** 6 attempts, 1 goal allowed (.833)

### CAREER SUMMARY

In 289 games as a member of the Avalanche, Varlamov has posted a 139-121-23 record with 17 shutouts, a .916 save percentage and 2.70 goals-against average...Ranks second in franchise history in games played, wins, shutouts and save percentage, trailing only Patrick Roy in each category...Was named to the NHL's Second All-Star Team and was a finalist for the Vezina Trophy after setting a single-season franchise record with 41 wins in 2013-14...Finished fourth in voting for the Hart Trophy that year...Established a single-game NHL record for the most saves in a road shutout when he stopped all 54 shots in a 2-0 victory at Chicago on

Jan. 6, 2015...Owns a 27-14 record in shootouts with a .752 Sv% (137 att, 34 goals)...Varly's .752 career shootout save percentage is tied for the highest all-time (min 100 att), matching Mathieu Garon and Johan Hedberg...He is 23-8 in 31 shootouts as a member of the Avalanche, stopping .771 (96/22)...Has turned aside 5-of-6 career penalty shots against (.833%).

### 2016-2017 SEASON

Missed a total of 50 games – including the final 40 contests of the season – due to injury...Underwent season-ending hip surgery on Jan. 26...Placed on Injured Reserve, Feb. 1...All but one of his 50 games missed were due to groin/hip issues...Sat out three contests from Dec. 14-18, six from Dec. 23 to Jan. 4 and 40 from Jan. 19 to the end of the year...Also missed one game due to an upper body injury, Nov. 26...Started 23 games and appeared once in relief...Made 24 saves in the second period on Nov. 13 vs. Boston, tying the Avalanche record for saves in a single period (Calvin Pickard, Feb. 3, 2016 vs. Florida - 3rd)...Varlamov's relief outing on Dec. 10 at Montreal was his first since Jan. 25, 2014 at Tampa Bay, snapping a streak of 153 consecutive appearances as a starter...Made a season-high 51 saves in a 3-1 victory at Toronto on Dec. 11, his third career 50-plus save effort...Denied Eric Staal's penalty-shot attempt on Dec. 20 at Minnesota and has now stopped five of his six career penalty-shot attempts against (.833).

### CAREER

**2015-16:** Led the team in victories (27) for the fifth consecutive season, joining Patrick Roy (eight times) as the only goaltenders in franchise history to accomplish that feat...Appeared in 57 games and made 57 starts for the second straight year...Earned his 108th win as a member of the Avalanche on Oct. 29 at Tampa Bay, passing Dan Bouchard (107) for second place in franchise history...Missed five games due to a groin injury, Nov. 12-21...Was placed on IR, Nov 15 (retro to Nov. 10) and activated on Nov. 22...Finished 7-2-2 with a 1.88 GAA and .942 Sv% in December, tying the franchise record for wins in that month...He matched Craig Anderson (2010-11), Patrick Roy (2000-01) and Ron Hextall (1992-93)...Fashioned a six-game winning streak from Dec. 7-19, tying his career high...Passed Dan Bouchard (225) for third place on the franchise's games played list on Dec. 12 at Nashville and then passed Peter Budaj (242) for second place on Jan. 23 at Dallas...Was named the NHL's First Star of the Week for Dec. 14-20 after going 3-0-0 with one shutout, a 0.67 GAA and .981 Sv%...Was also named the NHL's First Star of the Week for Jan. 18-24 after posting a 4-0-0 record with a 0.99 GAA and .972 Sv%...Appeared in his 300th NHL game on Jan. 20 vs. Buffalo. **2014-15:** Set a career high with five shutouts, tied for eighth in the league...Appeared in 57 games, all starts, posting a 28-20-8 record with a .921 save percentage...Had three 40+ save shutouts, making Varly just the third goaltender since the 1967-68 expansion to have three shutouts of at least 40 saves in a season (Bill Ranford in 1986-87 and Mike Smith in 2011-12)...Missed a total

# AVALANCHE PLAYERS

of 15 games due to a groin injury (3 games: Oct. 16-21, 6 games: Nov. 20 to Dec. 1, 6 games: Dec. 9-21)... Made 49 saves on Oct. 28 vs. San Jose, tying the franchise record for most saves in a home game (Scott Gordon, Feb. 4, 1990 vs. Boston)... Turned aside all 40 shots in a 5-0 victory over the Islanders on Oct. 30 at Pepsi Center, the first 40-save shutout by an Avs goaltender since Patrick Roy on Nov. 15, 2000 at Anaheim... Set an NHL record for the most saves in a road shutout when he stopped all 54 shots in a 2-0 victory at Chicago on Jan. 6... Only two goaltenders have posted 54 or more saves in a home shutout in that span: Ben Scrivens in 2013-14 (59) and Mike Smith in 2011-12 (54)... Varlamov's 54 stops, which were a career high, were the most in Avalanche history and the second-most in franchise history (Ron Tugnutt 70 with Quebec)... Set a franchise record for the most saves over a three-game span with 127 from Jan. 6-10 (127/132, .962%)... Started a career-high 22 consecutive games from Jan. 15 to March 8, one short of Craig Anderson's record for the most consecutive starts by an Avalanche goalie (Anderson started 23 in a

row from Jan. 9 to March 14, 2010)... The 22 consecutive starts rank as the fourth-most in franchise history... Started 30 of Colorado's 31 games from Dec. 29 to March 8... Stopped 4-of-5 shots in two periods of action to earn a 5-2 victory over Arizona on Feb. 16 at Pepsi Center... His four saves were the fewest ever by an Avalanche starting goaltender in a victory, besting the eight saves by David Aebischer at Nashville on Jan. 27, 2001... Won six consecutive starts from March 4-19, matching his career-long win streak... Was named the NHL's Second Star of the Week for March 2-8 and Jan. 5-11... Had a shutout streak of 124:19 from March 4-8, just 5:04 shy of his career high set in 2011-12 (129:23)... Posted his 14th shutout as a member of the Avalanche on March 7 at Columbus, passing Aebischer (13) for second place in franchise history... Recorded his 100th win as a member of the Avs on March 8 at Minnesota, becoming the fourth goaltender in franchise history to win 100 games... Passed Stephane Fiset (84) for fifth place on the franchise wins list on Jan. 2 vs. Edmonton, passed David Aebischer (89) for fourth place on Jan. 21 vs. Boston and passed Peter Budaj (101) for

## STATISTICS

SEASON	CLUB	LGE	REGULAR SEASON										PLAYOFFS				
			GP	W	L	OT	MIN	GA	SO	GAA	Sv%	GP	W	L	MIN	SO	GAA
2004-05	Yaroslav	Russia	3	8	-	-	-	480	15	1	1.90	-	-	-	-	-	-
2005-06	Yaroslav	Russia	3	33	-	-	-	1782	60	8	2.02	-	-	-	-	-	
	Russia	WJC	1	1	0	0	60	1	0	1.00	-	-	-	-	-	-	
2006-07	Yaroslav	Russia	3	15	7	6	1810	64	3	2.12	-	6	-	-	368	0	2.94
	Russia	WJC	6	5	1	0	358	9	2	1.51	-	-	-	-	-	-	-
2007-08	Yaroslav	Russia	4	4	-	-	2592	106	3	2.45	-	16	-	-	924	5	1.62
	Washington	NHL	6	4	0	1	329	13	0	2.37	.918	13	7	6	759	2	2.53
2008-09	Hershey	AHL	27	19	7	1	1551	62	2	2.40	.916	-	-	-	-	-	-
	Washington	NHL	26	15	4	6	1527	65	2	2.55	.909	6	3	3	349	0	2.41
	Hershey	AHL	3	3	0	0	185	6	0	1.95	.933	-	-	-	-	-	-
	Russia	Olympics	-	-	-	-	-	-	-	-	-	-	-	-	-	-	-
2010-11	Washington	NHL	27	11	9	5	1560	58	2	2.23	.924	-	-	-	-	-	-
	Hershey	AHL	3	2	1	0	179	10	0	3.36	.855	-	-	-	-	-	-
2011-12	Colorado	NHL	53	26	24	3	3151	136	4	2.59	.913	-	-	-	-	-	-
	Russia	WC	8	8	0	0	440	13	1	1.77	.939	-	-	-	-	-	-
2012-13	Yaroslav	KHL	16	8	4	3	929	27	3	1.74	.946	-	-	-	-	-	-
	Colorado	NHL	35	11	21	3	1950	98	3	3.02	.903	-	-	-	-	-	-
2013-14	Colorado	NHL	63	41	14	6	3640	146	2	2.41	.927	7	3	4	432	0	2.78
	Russia	Olympics	3	1	1	0	152	5	1	1.98	.911	-	-	-	-	-	-
2014-15	Colorado	NHL	57	28	20	8	3307	141	5	2.56	.921	-	-	-	-	-	-
2015-16	Colorado	NHL	57	27	25	3	3159	148	2	2.81	.914	-	-	-	-	-	-
2016-17	Colorado	NHL	24	6	17	0	1348	76	1	3.38	.898	-	-	-	-	-	-
	Russia	W-Cup	-	-	-	-	-	-	-	-	-	-	-	-	-	-	-
<b>NHL TOTALS</b>			<b>348</b>	<b>169</b>	<b>134</b>	<b>35</b>	<b>19971</b>	<b>881</b>	<b>21</b>	<b>2.65</b>	<b>.916</b>	<b>26</b>	<b>13</b>	<b>13</b>	<b>1540</b>	<b>2</b>	<b>2.57</b>

## VS. NHL

	GP	MIN	W-L-OSO	GAA	SV%		GP	MIN	W-L-OSO	GAA	SV%		GP	MIN	W-L-OSO	GAA	SV%			
Anaheim	12	655	4-5-2	1	2.84	.912	Edmonton	18	1027	7-10-0	0	3.15	Pittsburgh	5	305	3-1-1	0	2.56	.917	
Arizona	15	837	7-6-2	0	2.72	.908	Florida	8	480	5-3-0	0	2.75	.915	San Jose	12	702	5-4-3	0	2.91	.921
Boston	8	442	2-4-1	1	2.44	.922	Los Angeles	12	728	7-4-1	1	1.90	.935	St. Louis	20	1105	9-9-2	3	2.28	.930
Buffalo	8	430	6-1-1	1	2.37	.917	Minnesota	23	1288	9-12-1	1	2.47	.923	Tampa Bay	15	864	9-3-2	3	2.15	.929
Calgary	13	746	6-6-1	0	2.98	.890	Montreal	7	407	5-0-1	1	2.80	.911	Toronto	8	417	3-3-2	0	3.45	.900
Carolina	10	616	4-2-4	0	2.14	.923	New Jersey	5	309	4-1-0	0	1.55	.940	Vancouver	15	865	4-10-1	0	2.84	.903
Chicago	19	1083	11-6-1	3	2.38	.930	Nashville	20	1184	11-8-1	2	3.14	.901	Vegas	-	-	-	-	-	-
Colorado	-	-	-	-	-	-	NY Islanders	6	357	3-2-1	1	2.35	.929	Washington	5	296	2-3-0	0	2.03	.950
Columbus	13	784	7-5-1	3	2.14	.935	NY Rangers	8	487	5-3-0	0	3.20	.893	Winnipeg	22	1271	11-8-2	0	2.64	.910
Dallas	19	1121	12-5-2	0	2.94	.908	Ottawa	8	442	4-2-1	0	3.26	.900							
Detroit	8	416	2-6-0	0	3.03	.906	Philadelphia	6	315	2-2-1	0	2.86	.918							

1 | SEMYON VARLAMOV

third place on March 14 vs. Calgary...Had three separate stints on the Injured Reserve list: placed on IR, Oct. 16 (retro to Oct. 14) and activated on Oct. 23, placed on IR, Nov. 26 (retro to Nov. 15) and activated on Dec. 2 and placed on IR, Dec. 17 (retroactive to Dec. 5) and activated on Dec. 23. **2013-14:** Named to the NHL's Second All-Star Team and was a finalist for the Vezina Trophy...Finished fourth in voting for the Hart Trophy... Became just the second netminder in Avalanche/Nordiques history to earn an NHL postseason all-star selection, joining Patrick Roy (first team) in 2001-02... Was the first Avs player to make a postseason All-Star team since Joe Sakic in 2003-04...Was narrowly edged for the Vezina by Boston's Tuukka Rask, 103 points to 90...Led all NHL goaltenders with 41 victories, breaking Roy's franchise record for most wins in a single season (40, 2000-01)...Also led all netminders in saves (1,867) and shots faced (2,013) and finished third in save percentage (.927)...Ranked among the league's top 10 goalies in appearances (63-4th), starts (60-7th) and minutes (3640-5th)...His .927 save percentage was the highest in franchise history, and he joined Roy (1996-97) as the only Avalanche/Nordiques goaltenders to ever lead the NHL in victories...Finished 24-9-4 at home, matching Roy's club record for home wins set in 2000-01...Was 32-4-4 when facing 30 or more shots, 7-1-1 when facing 40-plus shots and 6-0-1 when making 40 saves...From Dec. 31 to the end of the season, Semyon was an NHL-best 25-6-2 in his last 33 starts...Picked up three assists, the most by an Avs netminder since Craig Anderson had three in 2009-10...Was the first goaltender in franchise history to allow one goal or less in each of his first four starts to begin a season...Finished 7-1-0 with a 1.76 GAA in October, the highest winning percentage (.875) by an Avs/Nordiques goalie in October...Varlamov and Jean-Sebastien Giguere were named the NHL's Second Stars for the week ending Oct. 13...Went 11-0-5 over a span of 16 starts from Dec. 12 to Jan. 18, equaling the longest streak without a regulation loss in franchise history...Peter Budaj also went 16 straight decisions (13-0-3) without a regulation defeat from Feb. 24 to April 5, 2007...Finished 10-1-1 in January, setting a franchise record for January wins...His 10 victories tied the franchise mark for wins in any month...Signed a five-year contract extension through 2018-19 on Jan. 30...Stopped Jim Slater's penalty shot attempt on March 10 vs. Winnipeg...Posted his 100th career victory on March 12 vs. Chicago and appeared in his 200th NHL game on March 14 vs. Anaheim...Made a season-high 47 saves on March 29 vs. San Jose, helping the Avalanche clinch their first postseason berth since 2009-10...Won six consecutive starts from March 25 to April 5, the longest single-season win streak of his career...Was named the NHL's Second Star of the Week on April 7...Played for Russia at the 2014 Olympic Winter Games in Sochi. **PLAYOFFS:** Started in goal for all seven games of the Avalanche's first-round series against the Minnesota Wild...Made a career playoff-high 45 saves, including a franchise-record 22 stops in the first period, on April 21 at Minnesota (Game 3). **2012-13:** Started 33 games and

appeared twice in relief during his second season with Colorado...Led the Avalanche in games (35), wins (11) and shutouts (3)...Received an average of only 2.09 goals-in-support, the second-lowest offensive support in the league (Johan Hedberg 1.84)...Fashioned a shutout streak of 120:17 from Jan. 22-26...Made 50 saves on Feb. 16 at Edmonton, the highest single-game total by an NHL goaltender in 2012-13...Missed three games due to a hip injury, April 10-13...Prior to the start of the NHL season, Varlamov played for Yaroslavl of the Kontinental Hockey League in Russia...He posted an 8-4-3 record with a 1.74 GAA, .946 Sv% and three shutouts in 16 appearances. **2011-12:** Appeared in 53 games (52 starts) during his first season with Colorado, posting a 26-24-3 record with a .913 save percentage and four shutouts...All four of his shutouts came on the road, tying a franchise record for road shutouts in a single season (Patrick Roy, 2001-02)...Varly's four road shutouts matched Johan Hedberg and Tim Thomas for the league high...Finished a league-best 8-0 in shutouts, allowing just two goals on 24 attempts (.917 Sv%)...His .917 shootout save percentage also led all NHL goaltenders and was the second-highest in history (.938 by Mathieu Garon in 2007-08)...Was only the third goaltender in shootout history to finish 8-0 or better in a single season, joining Garon (10-0 in 2007-08) and Jonathan Quick (10-0 in 2010-11)...Varlamov ended the season by going 11-6-1 in his last 18 starts with a 1.88 goals-against average, .938 save percentage and two shutouts...Only Cory Schneider (.953%) and Mike Smith (.939%) had higher save percentages during that stretch and only Schneider (1.42) and Ilya Bryzgalov (1.76) had a lower GAA...Over his final 21 appearances, Varly fashioned a 12-8-1 record, 1.97 GAA and .934 Sv%...Stopped all 30 shots in a 1-0 victory at Boston on Oct. 10, becoming the first Avs goaltender to post a 1-0 shutout on the road since Roy on Feb. 6, 2003 at Detroit...Made his only relief appearance of the season on Feb. 15 at Vancouver...Had back-to-back road shutouts, Feb. 24 at Columbus and March 4 at Minnesota, equaling a franchise record...Recorded a personal-best shutout streak of 129:23 from March 1-6...It was Varlamov's third different scoreless streak of over 100 minutes during the 2011-12 season...Appeared in his 100th NHL game on March 6 vs. Minnesota...Following the season, Varlamov backstopped Russia to the gold medal at the 2012 IIHF World Championship in Helsinki and Stockholm. **2010-11:** Finished fourth in the NHL in goals-against average (2.23) and ranked sixth in save percentage (.924) while appearing in 27 games with the Washington Capitals...Only the three Vezina Trophy finalists, Boston's Tim Thomas (2.00), Vancouver's Roberto Luongo (2.11) and Nashville's Pekka Rinne (2.12) had a lower GAA...Varlamov's .924 save percentage broke the Capitals' single-season franchise record of .920 set by Olaf Kolzig in 1997-98...His 2.23 GAA was the third-lowest in Capitals history, behind only Jim Carey (2.13) in 1994-95 and Kolzig (2.20) in 1997-98...Missed 12 games due to injury...Appeared in three games for the Hershey Bears (AHL) during a rehab stint in November...Switched jersey number to No. 1



## AVALANCHE PLAYERS

prior to the season (had been No. 40)...Departed Washington as the franchise's all-time leader in career save percentage at .917 (based on a minimum of 3,000 minutes played)...His 2.39 career GAA is second behind Carey's 2.37. **PLAYOFFS:** Did not see any action during the 2011 postseason, dressing as the backup in all nine games. **2009-10:** Spent the bulk of the season in Washington, recording 15 wins and a club-high two shutouts in 16 games...Finished third among NHL rookie goaltenders in GAA and save percentage (.909), and was fifth in appearances and victories...Started 14 of the first 30 games...Stopped 25 shots for his first career regular-season shutout, 2-0, on Nov. 25 vs. Buffalo...Got his second shutout four starts later on Dec. 7 at Tampa Bay (26 saves)...Missed 30 games due to injury, some of which was spent with Hershey (AHL)...Made three starts for the Bears, going 3-0. **PLAYOFFS:** Played Games 2-7 of the first round series against Montreal, winning each of his first three starts... Finished with a 3-3 record, 2.41 GAA and .908 Sv% in six games (five starts) during the postseason. **2008-09:** Split the season between Washington and Hershey... Was recalled four times by the Capitals...Became the first Caps goalie to win his first three NHL starts since Jim Carey, who won his first four in 1994-95...Made his NHL debut and earned his first career win on Dec. 13 at Montreal, stopping 31-of-32 shots...Became the youngest Russian-born goalie to start in the NHL and the first goalie to win his NHL debut at Montreal in more than 30 years (since Hardy Astrom of the NY Rangers on Feb. 25, 1978)...Finished the regular season without a regulation loss in five starts for the Capitals (4-0-1)... Went 19-7-1 with Hershey, posting a 2.40 GAA, .916 Sv% and two shutouts. **PLAYOFFS:** Started 13 of Washington's 14 playoff games...Compiled a 7-6 record with a 2.53 GAA, .918 Sv% and two shutouts... Finished tied for first in the league in playoff shutouts, was fifth in both save percentage and wins (tied), and ranked sixth in goals-against average...Made his NHL playoff debut as the starter for Game 2 of the ECQF vs. NY Rangers, stopping 24-of-25 shots in a 1-0 loss... Turned aside all 33 shots he faced for his first career playoff win and shutout in Game 3 at New York on April 20...Became just the fourth goaltender in NHL history to record a playoff shutout before his 21st birthday, joining Harry Lumley, Patrick Roy and Carey Price...Also blanked the Rangers in Game 5 at home on April 24 (20 saves), becoming the second Caps goalie in franchise history to post two shutouts in one series (Olaf Kolzig 1998)...Allowed only seven goals in six games against the Rangers, as Washington erased a 3-1 series deficit to win in seven games...Beat Pittsburgh in Games 1 and 2 of the conference semifinals, becoming the first Caps goalie to win five straight playoff games...Made 33 or more saves in five of the seven games against the Penguins. **2007-08:** Played 44 games for Yaroslav in the Russian Super League, leading his team to the championship round of the playoffs...Posted five shutouts in 16 playoff games and finished with a 1.62 GAA during the postseason. **2006-07:** Appeared in 31 games for Yaroslav during his first season in the Russian Super League, posting a 15-7-6 record with a

2.12 GAA and three shutouts. **2005-06:** Recorded eight shutouts in 33 games during his second season with Yaroslav's junior team. **2004-05:** Made his debut with Yaroslav's junior team, compiling a 1.90 GAA in eight games.

## INTERNATIONAL

Has represented Russia in 10 major international events, including two Olympics (2010, 2014), one World Cup (2016), three world championships (2010, 2012-13), two world junior championships (2006-07) and a pair of world under-18 championships (2005-06)...Competed for the host nation at the 2014 Olympic Winter Games in Sochi, Russia, posting a 1-1 record with a 1.98 GAA, .911 Sv% and one shutout in three appearances... Was named to Russia's roster for the 2016 World Cup of Hockey but did not appear in a game...Backstopped his country to the gold medal at the 2012 IIHF World Championship in Helsinki and Stockholm...Went 8-0 with a 1.77 goals-against average and .939 save percentage in eight appearances at the tournament... His eight victories and .939 save percentage led all goaltenders...Helped Russia to a silver medal at the 2010 IIHF World Championship in Germany... Started five of Russia's nine games at that tournament, including the gold medal match in which he stopped 23-of-25 shots in a 2-1 loss to the Czech Republic... Finished second among all goaltenders in both goals-against average (1.41) and save percentage (.951) while posting a 4-1 record at the event... Was named to the 2010 Russian Olympic team as the third goaltender but did not see action in the tournament...Helped Russia to a silver medal at both the 2006 and 2007 IIHF World Junior Championship...Posted a 5-1-0 record at the 2007 world juniors in Sweden, falling to Canada 4-2 in the gold medal game for his only loss...Finished second among goaltenders in GAA (1.51), was third in save percentage (.934) and shared the tournament lead in shutouts with two... Appeared in one game during the 2006 WJC... Also played for Russia at the 2005 and 2006 World Under-18 Championship...Was selected to Russia's 2008 IIHF World Championship team but suffered an injury just prior to the tournament...Was one of the last goaltenders cut from Russia's entry at the 2007 IIHF World Championship... Participated in the Canada-Russia Super Series in 2007...Posted 4-0-0 record while allowing just one goal at the 2006 Five Nations Tournament, leading Russia to the title...Named the best goaltender and to the all-tournament team.

## PERSONAL

Name is pronounced *sehm-YAWN vah-LAW-mawv*... Changed the English spelling of his name in 2009 to more accurately reflect its correct pronunciation... Was born in what was then known as Kuybyshev, USSR (now called Samara, Russia)...Nickname is "Varly"... Favorite NHL team growing up was the Avalanche and his favorite goaltender Patrick Roy...Is actively involved in the Avalanche's "Break The Ice" clinics, which gives kids with little or no skating experience the opportunity to receive free skating instruction.



## 22 COLIN WILSON

**POSITION:** CENTER/LEFT WING

**HEIGHT:** 6' 1"

**WEIGHT:** 221 LBS.

**SHOOTS:** LEFT

**BORN:** OCTOBER 20, 1989

**BIRTHPLACE:** GREENWICH, CONN.

### TRANSACTIONS

Nashville's first selection (first round, seventh overall) in the 2008 NHL Entry Draft...Acquired by Colorado in exchange for a fourth-round selection in the 2019 NHL Draft, July 1, 2017.

### CAREER HIGHS

**Goals/Game:** 2 (9x), last: Nov. 25, 2016 vs. Winnipeg  
**Assists/Game:** 3 (2x), last: March 25, 2017 vs. San Jose  
**Points/Game:** 4 (3x), last: Jan. 13, 2015 vs. Vancouver  
**Point Streak:** 5 games, Feb. 12-19, 2013  
**Goal Streak:** 3 games, Dec. 22-27, 2014  
**Assist Streak:** 4 games (2x), last: Jan. 6-13, 2015  
**Shots/Game:** 7, Feb. 14, 2015 vs. New Jersey  
**Ice Time/Game:** 22:26, March 27, 2010 vs. Detroit  
**Plus/Minus:** +4, Dec. 21, 2015 vs. Montreal  
**Consec. Games:** 144 games, Feb. 9, 2010 - Dec. 28, 2011  
**Mult. Pt Games:** 43 total - 2 pts (33), 3 pts (7), 4 pts (3)  
**Career Shootouts:** 1-7 (14.3%), 1 GDG  
**Career Penalty Shots:** No attempts

### 2016-2017 SEASON

Appeared in 70 regular-season games for the Predators, tallying 35 points (12g/23a) with a +7 plus/minus rating...Skated in his 500th NHL game on April 1 vs. Minnesota and finished the season tied with Greg Johnson for sixth place on the franchise's all-time games played list with 502...Moved into 10th place on the franchise's all-time goals list on Feb. 28 at Buffalo...Passed Jerred Smithson for seventh on the franchise's games played list on March 28 at Boston.

**PLAYOFFS:** Dressed in 14 playoff contests for Nashville, registering four points (2g/2a)...Skated in two games of the Stanley Cup Final against Pittsburgh.

### CAREER

**2015-16:** Tallied 24 points (6g/18a) in 64 games for Nashville...Played in his 400th NHL game on Dec. 29 vs. St. Louis...Notched his 200th career NHL point (assist) on March 24 vs. Vancouver...Had a goal, two assists and was a career-high +4 on Dec. 21 vs. Montreal...Missed 17 games due to injury. **PLAYOFFS:** Led the Predators in playoff scoring with 13 points (5g/8a) in 14 contests...His 13 points equaled the franchise record for a single postseason at the time...Shared the club lead in goals and assists and was a team-best +8...Matched a franchise record for points in a single series with eight (3g/5a) in the second round against San Jose...Set a franchise record with a seven-game playoff point streak (4g/5a) from April 27 to May 9. **2014-15:** Set career highs in goals (20) and points (42), while tying a personal best in assists (22)...Led the team with a career-high +19 plus/minus rating...Tied a personal best and ranked third on the Predators in game-winning goals (5)...Set a career high with 172 shots...Eleven of his 20 goals came in the third period...Recorded his 100th career assist on March 24 vs. Montreal...Named the NHL's Second Star of the Week for the period ending Dec. 28 (4g/1a)...Played in his 300th NHL game on Oct. 29 at Edmonton. **PLAYOFFS:** Led the Predators with five goals (5g/0a) in six games during the postseason...Finished tied for second on the club in points...Set franchise records for goals (5) and power-play goals (4) in a single playoff series during the Western Conference Quarterfinal against Chicago. **2013-14:** Appeared in a team-high 81 games for the Predators...Ranked fifth on the club in game-winning goals (3). **2012-13:** Was leading the Predators in scoring with 19 points (7g/12a) in 25 games when he sustained a season-ending shoulder injury on March 9 vs. Minnesota...The injury caused him to miss the final 23 games of the season...Tallied 18 points (6g/12a) in 18 games from Feb. 1 until the time of his injury...Recorded the first four-point (2g/2a) outing of his career on March 8 vs. Edmonton...His first point (assist) that night was the 100th of his career. **2011-12:** Tied for second on the team in game-winning goals (5) and ranked fourth in power-play goals (5), both career highs...Notched his first career overtime goal on Dec. 6 at Columbus. **PLAYOFFS:** Dressed in Nashville's final four games of the postseason...Scored his first career playoff goal in Game 5 of the Western Conference Semifinal at Phoenix on May 7. **2010-11:** One of three Nashville players to dress in all 82 of games...Finished tied for fifth on the Predators in goals (16). **PLAYOFFS:** Appeared in three of the club's six games against Vancouver in the Western Conference Semifinal. **2009-10:** Split his first professional season between the Predators and Milwaukee Admirals (AHL)...Had 15 points (8g/7a) in 35 NHL games and 34 points (13g/21a) in 40 AHL contests...Began the year with Nashville, making his NHL debut at the age of 19 years, 357 days on Oct. 12 vs. Edmonton...Became the fourth player in franchise history to make his NHL debut as

# AVALANCHE PLAYERS

a teenager... Scored his first NHL goal on Oct. 21 at Boston and followed that up with his first career assist the next night in Ottawa... Named the AHL Rookie of the Month for January after amassing 20 points (7g/13a) in 17 games for the Admirals. **PLAYOFFS:** Appeared in all six of Nashville's playoff games... Recorded his first career postseason point with an assist in Game Six of the Western Conference Quarterfinal vs. Chicago on April 26. **2008-09:** Was named to the 2009 Frozen Four All-Tournament Team after helping Boston University win the national championship as a sophomore... Recorded five points (2g-3a) in four NCAA Tournament games... Was one of three Hobey Baker "Hat Trick" Finalists during the regular season after finishing second in the nation in both points (55) and assists (38) in 43 games... Was selected to the Hockey East First All-Star Team and NCAA East First All-Star Team... Ranked fifth in the nation in points-per-game (1.28)... Was named the USA Hockey College Player of the Year and the Inside College Hockey Player of the Year... Won the Hockey East's overall scoring title and shared the conference scoring title (35 points). **2007-08:** Was named the Hockey East Rookie of the Year as a freshman at Boston University... Finished tied for second among league freshmen with 35 points (12g/23a) in 37 games. **Other:** Prior to enrolling at Boston University, Wilson was a member of the U.S. National Team Development Program in Ann Arbor, Michigan.

## INTERNATIONAL

Has represented Team USA at one world championship (2009), two world junior championships (2008-09) and a pair of under-18 world championships (2006-07)... Was the lone college player on Team USA at the 2009 IIHF World Championship in Switzerland, appearing in all nine games (0g/2a)... Was named Team USA's most outstanding player at the 2009 IIHF World Junior Championship in Ottawa after tying for third on the squad with nine points (3g/6a) in six games... Led the United States and finished tied for the tournament lead with six goals (6g/1a) in seven games at the 2008 IIHF World Junior Championship in the Czech Republic... His seven points ranked third on the U.S. roster... Won a gold medal with the United States at the 2006 IIHF World Under-18 Championship in Sweden and a silver at the 2007 IIHF World Under-18 Championship in the Czech Republic... He tied for the tournament scoring lead with teammate James van Riemsdyk at the 2007 event.

## PERSONAL

Colin resides in Boston during the offseason... As a member of the Predators, he worked with STAR to prevent bullying in schools and Green Sports Alliance.

## STATISTICS

SEASON	TEAM	LEAGUE	GP	G	REGULAR SEASON							PLAYOFFS					
					A	PTS	PIM	+/-	PP	SH	GW	GP	G	A	PTS	PIM	
2005-06	USNTDP	U-17	15	9	7	16	2	-	-	-	-	-	-	-	-	-	-
	USNTDP	U-18	16	2	4	6	8	-	-	-	-	-	-	-	-	-	-
	USNTDP	NAHL	34	10	11	21	10	-	-	-	-	2	0	0	0	2	-
2006-07	USNTDP	U-18	41	19	31	50	32	-	-	-	-	-	-	-	-	-	-
	USNTDP	NAHL	15	11	13	24	21	-	-	-	-	-	-	-	-	-	-
2007-08	Boston Univ.	H-East	37	12	23	35	22	-	-	-	-	-	-	-	-	-	-
	United States	WJC	6	6	1	7	4	-	-	-	-	-	-	-	-	-	-
2008-09	Boston Univ.	H-East	43	17	38	55	52	-	-	-	-	-	-	-	-	-	-
	United States	WJC	6	3	6	9	4	-	-	-	-	-	-	-	-	-	-
	United States	WC	9	0	2	2	2	-	-	-	-	-	-	-	-	-	-
2009-10	Nashville	NHL	35	8	7	15	7	-2	1	0	3	6	0	1	1	0	0
	Milwaukee	AHL	40	13	21	34	19	-	-	-	-	-	-	-	-	-	-
2010-11	Nashville	NHL	82	16	18	34	17	+9	2	0	2	3	0	0	0	0	0
2011-12	Nashville	NHL	68	15	20	35	21	+5	5	0	5	4	1	0	1	0	0
2012-13	Nashville	NHL	25	7	12	19	4	+1	2	0	1	-	-	-	-	-	-
2013-14	Nashville	NHL	81	11	22	33	21	-1	2	0	3	-	-	-	-	-	-
2014-15	Nashville	NHL	77	20	22	42	22	+19	3	0	5	6	5	0	5	0	0
2015-16	Nashville	NHL	64	6	18	24	14	-1	1	0	0	14	5	8	13	0	0
2016-17	Nashville	NHL	70	12	23	35	18	+7	6	0	0	14	2	2	4	2	2
<b>NHL TOTALS</b>			<b>502</b>	<b>95</b>	<b>142</b>	<b>237</b>	<b>124</b>	<b>+37</b>	<b>22</b>	<b>0</b>	<b>19</b>	<b>47</b>	<b>13</b>	<b>11</b>	<b>24</b>	<b>2</b>	<b>2</b>

## VS. NHL

	GP	G	A	PTS	PIM		GP	G	A	PTS	PIM		GP	G	A	PTS	PIM
Anaheim	23	7	7	14	6	Edmonton	19	4	4	8	0	Pittsburgh	9	1	2	3	7
Arizona	22	1	6	7	2	Florida	11	2	4	6	0	San Jose	23	4	11	15	4
Boston	10	3	1	4	4	Los Angeles	25	5	7	12	0	St. Louis	34	7	9	16	7
Buffalo	9	2	5	7	4	Minnesota	29	4	7	11	16	Tampa Bay	8	1	2	3	2
Calgary	16	2	5	7	8	Montreal	10	1	5	6	4	Toronto	10	2	5	7	0
Carolina	12	1	3	4	0	Nashville	-	-	-	-	-	Vancouver	19	6	8	14	13
Chicago	28	6	4	10	6	New Jersey	11	2	3	5	4	Vegas	-	-	-	-	-
Columbus	22	5	7	12	0	NY Islanders	11	1	3	4	2	Washington	11	1	1	2	0
Colorado	25	7	9	16	0	NY Rangers	11	2	1	3	4	Winnipeg	19	5	5	10	15
Dallas	29	4	8	12	2	Ottawa	11	0	3	3	0						
Detroit	24	4	6	10	10	Philadelphia	11	5	1	6	4						



## 64<sup>NAIL</sup> YAKUPOV

**POSITION:** RIGHT WING

**HEIGHT:** 5' 11"

**WEIGHT:** 195 LBS.

**SHOOTS:** LEFT

**BORN:** OCTOBER 6, 1993

**BIRTHPLACE:** NIZHNEKAMSK, RUSSIA

### TRANSACTIONS

Edmonton's first selection (first round, first overall) in the 2012 NHL Entry Draft...Acquired by St. Louis in exchange for Zach Pochiro and a conditional third-round pick (Cameron Crotty) in the 2017 NHL Draft, Oct. 7, 2016...Signed by Colorado as a free agent, July 4, 2017.

### CAREER HIGHS

**Goals/Game:** 3, April 27, 2013 vs. Vancouver

**Assists/Game:** 2 (4x), last: April 9, 2016 at Vancouver

**Points/Game:** 3, April 27, 2013 vs. Vancouver

**Point Streak:** 7 games, Oct. 17-29, 2015

**Goal Streak:** 3 games, April 24-27, 2013

**Assist Streak:** 5 games, Oct. 21-29, 2015

**Shots/Game:** 6 (4x), last: March 9, 2015 at Detroit

**Ice Time/Game:** 21:34, Oct. 29, 2013 vs. Toronto

**Plus/Minus:** +3 (2x), last: Jan. 9, 2015 vs. Chicago

**Consec. Games:** 61 games, Oct. 9, 2014 - Feb. 21, 2015

**Mult. Pt Games:** 17 total - 2 pts (16), 3 pts (1)

**Career Shootouts:** 1-7 (14.3%), 1 GDG

**Career Penalty Shots:** No attempts

### 2016-2017 SEASON

Was acquired by the St. Louis Blues just prior to the start of the regular season on Oct. 7...Skated in 40 games for the Blues, collecting nine points (3g/6a)...Tallied his first goal and assist with St. Louis on Oct. 13 vs. Minnesota.

### CAREER

**2015-16:** Tallied 23 points (8g/15a) in 60 games for the Oilers...Registered a career-high seven-game point streak from Oct. 17-29 (2g/7a)...Also had a personal best five-game assist streak during that stretch from Oct. 21-29...Missed 22 games (ankle) from Nov. 27-Jan. 12. **2014-15:** Set career highs in games played (81), points (33) and assists (19) with the Oilers...Finished second on the team in power play goals (5). **2013-14:** Picked up 24 points (11g/13a) in 63 games during his second season with Edmonton...Appeared in his 100th career NHL game on Feb. 1 at Boston. **2012-13:** Made his NHL debut in 2012-13 and went on to lead all NHL rookies in goals (17) and points (31-tied) in 48 games during that shortened season...Led the Oilers in goals and finished fourth in points...Scored a team-high six power-play goals, also tops among NHL rookies...Was one of six NHL rookies to appear in all 48 games...Ranked first on the Oilers in shooting percentage (21.0%)...Made his NHL debut in the season opener on Jan. 20 at Vancouver...Scored his first NHL goal in his second career game on Jan. 22 vs. San Jose...Picked up points in six straight games from Jan. 28 to Feb. 6, tied for the second-longest scoring streak by a rookie in 2012-13 (Sven Baertschi 7)...Notched his first career multi-point game on April 1 vs. Calgary (1g/1a)...Registered his first career hat trick in the season finale on April 27 vs. Vancouver...Prior to the start of the NHL season, Yakupov played for his hometown Nizhnekamsk in Russia's KHL...He also competed for his country at the 2013 IIHF World Junior Championship in Ufa, Russia. **2011-12:** In his second season with Sarnia (OHL), Yakupov collected 69 points (31g/38a) despite being limited to just 42 games due to injuries...Led the Sting in points-per-game average (1.64), plus minus (+15) and power play goals (12)...Was the No. 1 rated North American skater in NHL Central Scouting's final rankings for the 2012 draft...Was named the Canadian Major Junior Top Prospect of the Year. **2010-11:** Won the Emms Family Award as the OHL's top rookie and was also named the Canadian Major Junior Rookie of the Year after leading all first-year players with 101 points (49g/52a) in 65 games...His 101 points and 49 goals also led the Sting and earned him a spot on the OHL's All-Rookie Team...Ranked first among OHL rookies in goals and tied for second in assists. **2009-10:** Played in his hometown for Nizhnekamsk Jr. in Russia's junior league.

### INTERNATIONAL

Tied for the team lead with eight points (3g/5a) in seven games to help Russia win the bronze medal as the host nation at the 2013 IIHF World Junior Championship in Ufa...Won a silver medal for his country at the 2012 IIHF World Junior Championship in Alberta, collecting a team-high nine assists (0g/9a)...Helped Russia win bronze at the 2011 IIHF Under-18 World Championship in Germany, finishing tied for third among all tournament skaters with 13 points (6g/7a) in seven games.

# AVALANCHE PLAYERS

## PERSONAL

Was the third Russian-born player to be selected first overall in the NHL draft, joining Ilya Kovalchuk (2001, Atlanta) and Alex Ovechkin (2004, Washington)...

Resides in his native country during the summer... Is looking to become only the fourth Avalanche player to have his last name start with the letter "Y" (Stephane Yelle, Brandon Yip, Scott Young)... Name is pronounced *NAY-uhl YA-kuh-pawv*.



## STATISTICS

SEASON	TEAM	LEAGUE	REGULAR SEASON											PLAYOFFS				
			GP	G	A	PTS	PIM	+/-	PP	SH	GW	GP	G	A	PTS	PIM		
2009-10	Nizhnekamsk Jr.	Russia Jr.	14	4	2	6	26	-	-	-	-	-	-	-	-	-	-	-
2010-11	Sarnia	OHL	65	49	52	101	71	-	-	-	-	-	-	-	-	-	-	-
2011-12	Sarnia	OHL	42	31	38	69	30	-	-	-	-	-	6	2	3	5	4	-
	Russia	WJC	7	0	9	9	6	-	-	-	-	-	-	-	-	-	-	-
2012-13	Nizhnekamsk	KHL	22	10	8	18	33	-	-	-	-	-	-	-	-	-	-	-
	Edmonton	NHL	48	17	14	31	24	-4	6	0	2	-	-	-	-	-	-	-
	Russia	WJC	7	3	5	8	0	-	-	-	-	-	-	-	-	-	-	-
2013-14	Edmonton	NHL	63	11	13	24	36	-33	4	0	1	-	-	-	-	-	-	-
2014-15	Edmonton	NHL	81	14	19	33	18	-35	5	0	1	-	-	-	-	-	-	-
2015-16	Edmonton	NHL	60	8	15	23	24	-16	1	0	1	-	-	-	-	-	-	-
2016-17	St. Louis	NHL	40	3	6	9	14	-3	0	0	0	-	-	-	-	-	-	-
<b>NHL TOTALS</b>			<b>292</b>	<b>53</b>	<b>67</b>	<b>120</b>	<b>116</b>	<b>-91</b>	<b>16</b>	<b>0</b>	<b>5</b>	-	-	-	-	-	-	-

## VS. NHL

	GP	G	A	PTS	PIM		GP	G	A	PTS	PIM		GP	G	A	PTS	PIM
Anaheim	15	2	3	5	2	Edmonton	2	1	0	1	0	Pittsburgh	7	0	2	2	0
Arizona	16	2	3	5	16	Florida	5	0	1	1	2	San Jose	16	6	4	10	8
Boston	6	1	2	3	2	Los Angeles	17	2	3	5	4	St. Louis	12	1	3	4	2
Buffalo	4	0	2	2	2	Minnesota	13	5	3	8	2	Tampa Bay	5	0	1	1	0
Calgary	19	4	7	11	8	Montreal	6	1	2	3	2	Toronto	5	0	1	1	4
Carolina	5	1	2	3	2	Nashville	13	2	0	2	2	Vancouver	20	7	6	13	8
Chicago	13	4	3	7	2	New Jersey	7	2	1	3	0	Vegas	-	-	-	-	-
Columbus	10	3	3	6	10	NY Islanders	7	0	1	1	2	Washington	6	0	2	2	2
Colorado	14	2	2	4	0	NY Rangers	5	1	0	1	4	Winnipeg	9	3	1	4	16
Dallas	13	1	3	4	8	Ottawa	7	0	3	3	2						
Detroit	9	1	3	4	4	Philadelphia	6	1	0	1	0						



## 16 NIKITA ZADOROV

**POSITION: DEFENSEMAN**

**HEIGHT: 6' 5"**

**WEIGHT: 230 LBS.**

**SHOOTS: LEFT**

**BORN: APRIL 16, 1995**

**BIRTHPLACE: MOSCOW, RUSSIA**

### TRANSACTIONS

Buffalo's second choice (first round, 16th overall) in the 2013 NHL Draft...Acquired by Colorado, along with Mikhail Grigorenko, J.T. Compher and a second-round pick (later traded to San Jose – San Jose selected Jeremy Roy) in the 2015 NHL Draft, in exchange for Jamie McGinn and Ryan O'Reilly, June 26, 2015.

### CAREER HIGHS

**Goals/Game:** 1 (4x), last: Feb. 15, 2015 vs. Philadelphia

**Assists/Game:** 2 (2x), last: Jan. 23, 2017 vs. San Jose

**Points/Game:** 2 (3x), last: Jan. 23, 2017 vs. San Jose

**Point Streak:** 2 games (4x), last: Jan. 23-25, 2017

**Goal Streak:** -

**Assist Streak:** 2 games (4x), last: Jan. 23-25, 2017

**Shots/Game:** 6, Jan. 31, 2017 at Anaheim

**Ice Time/Game:** 27:44, Dec. 15, 2014 vs. Ottawa

**Plus/Minus:** +3, Nov. 13, 2014 at Minnesota

**Consec. Games:** 30 games, Nov. 2, 2014 - Jan. 8, 2015

**Mult. Pt Games:** 3 total – 2 pts (3)

**Career Shootouts:** No attempts

**Career Penalty Shots:** No attempts

### 2016-2017 SEASON

Recorded 10 points (0g/10a) in 56 games for the Avalanche before suffering a season-ending ankle injury during practice on Feb. 20...Was placed on Injured Reserve, Feb. 25 (retroactive to Feb. 20) and missed the final 25 games of the season...Despite the injury, Zadorov still led the Avalanche in hits with 153...Made his second straight appearance on Colorado's Opening Night roster...Appeared in his 100th NHL game on Nov.

6 at St. Louis...Set a single-game career high with eight hits on Dec. 23 at Chicago...Tied his career high with two assists on Jan. 23 vs. San Jose.

### CAREER

**2015-16:** Began the season with the Avalanche and had three separate stints with Colorado throughout the 2015-16 campaign...Dressed in a total of 22 games for the Avs, recording two assists...Skated in 52 games for the San Antonio Rampage of the American Hockey League, tallying 19 points (10g/19a) with 90 penalty minutes...His 29 points ranked second among Rampage defensemen, while his 90 PIM finished second on the entire team...Made his Avalanche debut in the season opener on Oct. 8 vs. Minnesota...Recorded two points (0g/2a) in 11 games before being reassigned to San Antonio on Nov. 7...Was recalled by Colorado on Jan. 13 and reassigned on Jan. 23...Was recalled from San Antonio on March 27 and finished the season with the Avalanche...Left the game with a head injury on April 1 vs. Washington, forcing him to sit out on April 3 vs. St. Louis. **2014-15:** Appeared in 60 games as a rookie for the Buffalo Sabres, tallying 15 points (3g/12a) with 51 penalty minutes...Led all NHL rookie defensemen with 134 hits, fourth most on the team...Finished sixth among NHL rookie blueliners in points, was tied for fourth in assists and ranked fifth in average time-on-ice (17:42)...His 15 points ranked second among Sabres defensemen...Earned his first career fighting major on Nov. 11 at St. Louis...Picked up his first NHL assist on Nov. 13 at Minnesota...Had an assist and scored the overtime winner on Dec. 13 vs. Florida, becoming the youngest defenseman in Sabres history to score an overtime goal (19 years, 242 days). **2013-14:** Appeared in seven games for Buffalo (1g/0a) before returning to his junior team, the London Knights of the Ontario Hockey League...Missed the first nine regular season games with a finger injury, Oct. 5-17...Was activated on Oct. 19 and made his NHL debut that night at home against Colorado...Scored his first NHL goal in his second career game on Oct. 23 vs. Boston...Was assigned to London on Nov 19 and went on to earn a spot on the 2014 OHL Second All-Star Team...Recorded 30 points (11g/19a) with a +30 plus/minus rating in 36 games with the Knights, leading all team defensemen in goals...Added nine points (4g/5a) in nine playoff games, tops among London blueliners...Led the club with two short-handed goals during the postseason. **2012-13:** Helped London win the OHL championship and advance to the Memorial Cup in his first year with the Knights...Led all OHL rookies with a +33 plus/minus rating and ranked second among first-year defensemen with 25 points (6g/19a) en route to being named to the OHL All-Rookie Team...His +33 rating tied for the club lead...Added six points (2g/4a) in 20 OHL playoff games and two goals (2g/0a) in five games at the Memorial Cup tournament. **Other:** Was selected by the London Knights in the first round (ninth overall) of the 2012 CHL Import Draft...Prior to coming to North America, Zadorov spent the 2011-12 season playing in Russia for Krasnaya Armiya Moskva in the MHL (U22 minor league)...In 2010-11, he skated for the CSKA-Moscow U16 and U17 teams.

# AVALANCHE PLAYERS

## INTERNATIONAL

Won a bronze medal with Russia at the 2014 IIHF World Junior Championship in Sweden...Led all Russian defensemen with four goals and five points during that tournament...Also represented his country at the 2012 IIHF Under-18 World Championship in the Czech Republic, notching two goals (2g/0a) in six games.

## PERSONAL

Nikita and his wife, Aleksandra, have a daughter, Sophie (born April 2017)...The couple resides in their native Russia during the summers...Is only the second Avalanche player to have his last name start with the letter "Z" (Greg Zanon)...Last name is pronounced za-DOHR-aww.



## STATISTICS

SEASON	TEAM	LEAGUE	REGULAR SEASON										PLAYOFFS				
			GP	G	A	PTS	PIM	+/-	PP	SH	GW	GP	G	A	PTS	PIM	
2012-13	London	OHL	63	6	19	25	54	-	-	-	-	20	2	4	6	36	
2013-14	Buffalo	NHL	7	1	0	1	4	-4	0	0	0	-	-	-	-	-	
	London	OHL	36	11	19	30	43	-	-	-	-	9	4	5	9	16	
	Russia	WJC	7	4	1	5	6	-	-	-	-	-	-	-	-	-	
2014-15	Buffalo	NHL	60	3	12	15	51	-10	2	0	1	-	-	-	-	-	
2015-16	Colorado	NHL	22	0	2	2	12	-5	0	0	0	-	-	-	-	-	
	San Antonio	AHL	52	10	19	29	90	-	-	-	-	-	-	-	-	-	
2016-17	Colorado	NHL	56	0	10	10	73	-20	0	0	0	-	-	-	-	-	
NHL TOTALS			145	4	24	28	140	-39	2	0	1	-	-	-	-	-	

## VS. NHL

	GP	G	A	PTS	PIM		GP	G	A	PTS	PIM		GP	G	A	PTS	PIM
Anaheim	7	0	0	0	9	Edmonton	2	0	0	0	0	Pittsburgh	4	0	0	0	6
Arizona	5	0	0	0	10	Florida	8	1	3	4	4	San Jose	3	0	2	2	4
Boston	6	1	1	2	2	Los Angeles	5	0	0	0	4	St. Louis	4	0	0	0	7
Buffalo	2	0	0	0	0	Minnesota	5	0	1	1	2	Tampa Bay	8	0	2	2	18
Calgary	3	0	0	0	0	Montreal	6	0	2	2	4	Toronto	5	0	1	1	17
Carolina	5	0	0	0	0	Nashville	7	0	1	1	0	Vancouver	4	0	3	3	2
Chicago	4	0	0	0	4	New Jersey	5	0	0	0	0	Vegas	-	-	-	-	-
Colorado	2	0	0	0	2	NY Islanders	5	0	1	1	6	Washington	4	0	0	0	4
Columbus	5	0	0	0	0	NY Rangers	4	0	0	0	4	Winnipeg	7	1	1	2	11
Dallas	9	0	2	2	12	Ottawa	4	0	1	1	4						
Detroit	3	0	2	2	2	Philadelphia	4	1	1	2	2						

## THE LAST TIME IT HAPPENED...

*Regular Season Games Only*

### **HAT TRICK BY AN AVALANCHE PLAYER**

*Home:* Mikko Rantanen, Feb. 7, 2017 vs. Montreal  
*Road:* Nathan MacKinnon, Dec. 28, 2015 at San Jose

### **HAT TRICK BY AN OPPONENT**

Filip Forsberg, Feb. 23, 2017 at Nashville

### **FOUR-GOAL GAME BY AN AVALANCHE PLAYER**

Mike Ricci (5 goals), Feb. 17, 1994 at San Jose

### **FOUR-GOAL GAME BY AN OPPONENT**

Patrick Marleau, Jan. 23, 2017 vs. San Jose

### **FIVE-GOAL GAME BY AN AVALANCHE PLAYER**

Mike Ricci, Feb. 17, 1994 at San Jose

### **FIVE-GOAL GAME BY AN OPPONENT**

Never

### **NATURAL HAT TRICK BY AVALANCHE PLAYER**

Joe Sakic, March 13, 2003 at Columbus

### **HAT TRICK BY AN AVALANCHE DEFENSEMAN**

Sandis Ozolinsh, Dec. 6, 1999 vs. Vancouver

### **HAT TRICK IN A LOSING GAME**

Matt Duchene, Nov. 4, 2011 at Dallas (in shootout)

### **TWO HAT TRICKS IN ONE GAME**

Dec. 14, 1985 vs. New Jersey (M. Goulet, B. Ashton)

### **THREE HAT TRICKS IN ONE GAME**

Feb. 22, 1981 at Washington  
(Anton Stastny, Peter Stastny, Jacques Richard)

### **'GORDIE HOWE' HAT TRICK**

Steve Downie, Oct. 2, 2013 vs. Anaheim

### **AVALANCHE PLAYER WITH 5-POINT GAME**

Milan Hejduk and Paul Stastny, Dec. 9, 2007  
vs. St. Louis

### **AVALANCHE DEFENSEMAN WITH 4-POINT GAME**

Tyson Barrie, Jan. 4, 2016 vs. Los Angeles

### **AVALANCHE PLAYER WITH FOUR ASSISTS**

T.J. Galiardi, Feb. 2, 2010 vs. Columbus

### **AVALANCHE PLAYER SCORING THREE PPG**

Andrew Brunette, Dec. 19, 2006 at Edmonton

### **AVALANCHE PLAYER SCORING TWO SHG**

Ryan O'Reilly, Feb. 2, 2010 vs. Columbus

### **AVALANCHE PLAYER WITH 20 OR MORE PIM**

Cody McLeod (30), Feb. 14, 2015 vs. Dallas

### **SHUTOUT BY AVALANCHE GOALIE**

*Home:* Calvin Pickard, Feb. 7, 2017 vs. Montreal  
*Road:* Semyon Varlamov, Oct. 20, 2016 at Tampa Bay

### **AVALANCHE SCORED 10+ GOALS**

*Home:* Dec. 5, 1995 vs. San Jose (12-2)  
*Road:* March 26, 1995 at Ottawa (11-4)

### **AVALANCHE ALLOWED 10+ GOALS**

*Home:* Nov. 10, 1991 vs. Washington (3-10)  
*Road:* Dec. 10, 2016 at Montreal (1-10)

### **AVALANCHE HAD 50+ SHOTS**

April 4, 2017 vs. Chicago (51)

### **AVALANCHE ALLOWED 50+ SHOTS**

Dec. 11, 2016 at Toronto (52)

### **AVALANCHE GOALTENDER SCORED A GOAL**

Never

### **OPPONENT GOALTENDER SCORED A GOAL**

Never

### **AVALANCHE OVERCAME 4-GOAL DEFICIT TO WIN**

*Home:* Oct. 16, 2007 vs. Calgary (down 0-4, won 5-4)  
*Road:* March 3, 1999 at Florida (down 0-5, won 7-5)

### **AVALANCHE SCORE IN FINAL 10 SECONDS OF REGULATION TO FORCE OVERTIME**

Nathan MacKinnon, Jan. 17, 2015 at Tampa Bay  
(score with 0:07 remaining, Avs lost 3-2 in shootout)





# **AVALANCHE SYSTEM**



FORWARDS (29)	POS	HT	WT	S	PLACE OF BIRTH	BORN	2016-17 CLUB	GP	G	A	PTS	PIM
AGOZZINO, Andrew	LW	5-10	187	L	Kleinburg, Ontario	01/03/91	Chicago (AHL)	71	18	36	54	57
ANDRIGHETTO, Sven	RW	5-10	188	L	Zurich, Switzerland	03/21/93	MONTREAL	27	2	6	8	4
BARRON, Travis	LW	6-1	200	L	Brampton, Ontario	08/17/98	Ottawa (OHL)	59	13	21	34	62
BEAUDIN, J.C.	C	6-1	185	R	Longueuil, Quebec	03/25/97	Rouyn (QMJHL)	65	30	50	80	33
BOURQUE, Gabriel	LW	5-10	206	L	Rimouski, Quebec	09/23/90	COLORADO	6	0	0	0	0
COLBORNE, Joe	C	6-5	221	L	Calgary, Alberta	01/30/90	COLORADO	62	4	4	8	34
COMEAU, Blake	LW	6-1	202	R	Meadow Lake, Sask.	02/18/86	COLORADO	77	8	12	20	58
COMPTON, J.T.	LW	6-0	193	R	Northbrook, Ill.	04/08/95	San Antonio (AHL)	41	13	17	30	22
DUCHENE, Matt	C	5-11	195	L	Haliburton, Ontario	01/16/91	COLORADO	77	18	23	41	29
GRARD, Felix	C	5-10	197	R	Levis, Quebec	05/09/94	Milwaukee (AHL)	35	3	5	8	29
GREER, A.J.	LW	6-3	204	L	Joliette, Quebec	12/14/96	San Antonio (AHL)	38	7	13	20	76
GRIMALDI, Rocco	C	5-6	180	R	Anaheim, Calif.	02/08/93	San Antonio (AHL)	63	15	23	38	78
HENRY, Nick	RW	5-11	191	R	Portage, Manitoba	07/04/99	Regina (WHL)	5	0	1	1	4
JOST, Tyson	C	5-11	191	L	St. Albert, Alberta	03/14/98	North Dakota (NCHC)	33	16	19	35	44
KERFOOT, Alexander	C	5-10	175	L	Vancouver, B.C.	08/11/94	Harvard (ECAC)	6	1	0	1	0
LAMDESKOG, Gabriel	LW	6-1	215	L	Stockholm, Sweden	11/23/92	COLORADO	72	18	15	33	62
MacKINNON, Nathan	C	6-0	205	R	Halifax, Nova Scotia	09/01/95	COLORADO	82	16	37	53	16
MORRISON, Cam	LW	6-2	200	L	Aurora, Ontario	08/27/98	COLORADO	40	12	12	24	12
NAVTEL, Julien	C	6-0	193	L	Laval, Quebec	09/06/96	Notre Dame (H-East)	59	5	3	8	10
NIETO, Matt	LW	5-11	190	L	Long Beach, Calif.	11/05/92	Colorado (ECHL)	5	2	0	2	0
OLHAVER, Gustav	C	6-6	225	L	Angelholm, Sweden	07/03/97	SAN JOSE	16	0	2	2	4
PETRYK, Reid	C	6-1	205	R	Edmonton, Alberta	02/02/93	COLORADO	43	7	4	11	4
RANTANEN, Mikko	RW	6-4	211	L	Nousiainen, Finland	10/29/96	Rogle Jr. (Sweden Jr.)	36	15	23	38	41
SHYREV, Igor	C	6-1	191	L	Magnitogorsk, Russia	07/10/98	Rogle (Sweden)	10	0	1	1	0
SMIRNOV, Denis	RW	5-8	185	L	Moscow, Russia	08/12/97	San Antonio (AHL)	45	0	5	15	15
SODERBERG, Carl	C	6-3	210	L	Malmo, Sweden	10/12/85	San Antonio (AHL)	4	0	2	2	4
TONNATO, Dominic	C	6-2	200	L	Duluth, Minn.	03/09/94	COLORADO	75	20	18	38	22
VOGELHUBER, Trent	RW	6-2	185	R	Dublin, Ohio	07/13/88	Magnitogorsk (KHL)	10	0	0	0	2
WILSON, Colin	C/LW	6-1	221	L	Greenwich, Conn.	10/20/89	Magnitogorsk Jr. (Rus. Jr.)	40	21	49	70	26
							Penn State (Big Ten)	39	19	28	47	18
							COLORADO	80	6	8	14	22
							Minn. Duluth (NCHC)	42	16	13	29	30
							San Antonio (AHL)	15	0	2	2	8
							NASHVILLE	70	12	23	35	18

# AVALANCHE SYSTEM

DEFENSEMEN (16)	HT	WT	S	PLACE OF BIRTH	BORN	2016-17 CLUB	GP	G	A	PTS	PIM		
ANDERSON, Josh	6-2	225	L	Nanaimo, BC, CAN	08/29/98	Prince George (WHL)	69	3	8	11	75		
BARBERIO, Mark	6-1	207	L	Montreal, Quebec	03/23/90	MONTREAL COLORADO	26	0	4	4	10		
BARRIE, Tyson	5-10	190	R	Victoria, B.C.	07/26/91	COLORADO	34	2	7	9	4		
BIGRAS, Chris	6-1	190	L	Ottawa, Ontario	02/22/95	San Antonio (AHL)	74	7	31	38	18		
BOIKOV, Sergei	6-2	200	L	Khabarovsk, Russia	01/24/96	San Antonio (AHL)	45	5	14	19	37		
CLURMAN, Nate	6-2	195	R	Boulder, Colo.	05/08/98	Colorado (ECHL)	63	3	13	16	69		
GEERTSEN, Mason	6-4	215	L	Dryden Valley, Alberta	04/19/95	Culver Acad. (USHS) Tri-City (USHL)	36	8	24	32	6		
GRAHAM, Jesse	6-0	185	R	Oshawa, Ontario	05/13/94	San Antonio (AHL) Colorado (ECHL)	36	0	0	0	2		
JOHSON, Erik	6-4	225	R	Bloomington, Minn.	03/21/88	Missouri (ECHL)	9	0	5	5	14		
LEIWERMANN, Nick	5-11	194	L	Edina, Minn.	09/14/98	Bridgeport (AHL) Colorado Team Northwest (USHS)	24	6	19	25	28		
LINDHOLM, Anton	5-11	191	L	Skeletftea, Sweden	11/29/94	Bloomington (USHL) Eden Prairie (USHS)	21	10	24	34	16		
MAKAR, Cole	5-11	187	R	Calgary, Alberta	10/30/98	San Antonio (AHL)	62	2	11	13	39		
MELOCHE, Nicolas	6-3	204	R	LaSalle, Quebec	07/18/97	COLORADO	12	0	0	0	2		
MIRONOV, Andrei	6-3	194	L	Moscow, Russia	07/29/94	Brooks (AHL)	54	24	51	75	18		
SIEMENS, Duncan	6-3	210	L	Edmonton, Alberta	09/07/93	Gainau (OJHL) Charlottetown (OJHL)	26	7	14	21	38		
TIMMINS, Connor	6-2	184	R	St. Catharines, Ontario	09/18/98	Moscow (KHL)	35	9	17	26	35		
WARSOFSKY, David	5-9	170	L	Marshfield, Mass.	05/30/90	San Antonio (AHL)	18	1	3	4	10		
# ZAUDROV, Nikita	6-5	230	L	Moscow, Russia	04/16/95	COLORADO	73	2	5	7	100		
GOALTENDERS (7)	HT	WT	C	PLACE OF BIRTH	BORN	2016-17 CLUB	GP	W	L	T	SO	GAA	SV%
BERNER, Jonathan	6-0	184	L	Laval, Quebec	08/07/88	ANAHEIM	39	21	7	4	2	2.50	.915
CANNATA, Joe	6-1	200	L	Wakefield, Mass.	01/02/90	Hestley (AHL)	22	11	5	0	3	3.22	.876
KVACA, Petr	6-1	174	L	Brandys nad Labem, Czech	09/12/97	San Antonio (AHL)	6	2	3	0	0	3.60	.872
MARTIN, Spencer	6-3	210	L	Oakville, Ontario	06/08/95	Budejovice Jr. (Czech Jr.) Budejovice (Czech 2)	29	-	-	-	3	3.50	.908
PAUPACH, Maximilian	6-0	207	L	Poprad, Slovakia	01/04/96	Benatky (Czech 2) San Antonio (AHL)	7	-	-	-	0	2.82	.917
VARLAMOV, Semyon	6-2	209	L	Samara, Russia	04/27/88	COLORADO	50	19	26	4	2	2.90	.904
WERNER, Adam	6-5	198	L	Marstrand, Sweden	05/02/97	COLORADO	3	0	2	1	0	4.36	.865
						Poprad Jr. (Slovakia Jr.) Marin B (Slovakia Jr.)	4	-	-	-	0	3.41	.929
						9 Poprad (Slovakia)	5	-	-	-	0	4.22	.872
						COLORADO	24	6	17	0	1	3.38	.898
						Bjorkloven (Sweden) Farjestad Jr. (Sweden Jr.)	25	12	13	0	2	2.98	.892

& - Restricted Free Agent  
% - Deflected



**ANDREW AGOZZINO**

**LEFT WING – SHOOTS LEFT**

**BORN: JANUARY 3, 1991 – KLEINBURG, ONTARIO**

**5-10, 187 LBS**

**SIGNED BY COLORADO AS A FREE AGENT, JULY 1, 2017**

**PLAYING RECORD**

SEASON	CLUB	LEAGUE	GP	REGULAR SEASON				PLAYOFFS				
				G	A	PTS	PIM	GP	G	A	PTS	PIM
2007-08	Niagara	OHL	50	12	10	22	47	-	-	-	-	-
2008-09	Niagara	OHL	67	27	29	56	88	12	6	5	11	24
2009-10	Niagara	OHL	66	37	29	66	95	5	3	2	5	15
	Peoria	AHL	2	0	0	0	0	-	-	-	-	-
2010-11	Niagara	OHL	68	43	31	74	73	14	6	7	13	19
2011-12	Niagara	OHL	67	40	48	88	67	20	11	7	18	16
2012-13	Lake Erie	AHL	76	20	32	52	73	-	-	-	-	-
2013-14	Lake Erie	AHL	75	17	32	49	73	-	-	-	-	-
2014-15	Lake Erie	AHL	74	30	34	64	55	-	-	-	-	-
	Colorado	NHL	1	0	1	1	0	-	-	-	-	-
2015-16	San Antonio	AHL	41	12	17	29	32	-	-	-	-	-
	Colorado	NHL	9	0	2	2	0	-	-	-	-	-
2016-17	Chicago	AHL	71	18	36	54	57	10	3	3	6	6
<b>NHL TOTALS</b>			<b>10</b>	<b>0</b>	<b>3</b>	<b>3</b>	<b>0</b>	-	-	-	-	-

**2016-17:** Spent the 2016-17 campaign with the Chicago Wolves (AHL), tallying 54 points (18g/36a) in 71 games...Ranked second on the Wolves in assists and was third in points...Scored a team-high 11 power-play goals...Added six points (3g/3a) in 10 postseason contests, tying him for third on the club in playoff scoring. **2015-16:** Spent most of the year with San Antonio (AHL) but did have two separate stints with the Avalanche...Recorded two points (0g/2a) in nine games for Colorado...Tallied 29 points (12g/17a) in 41 contests for the AHL's Rampage, missing 22 games from Dec. 21 to Feb. 10 due to a lower-body injury...Was first recalled by Colorado on Nov. 27 and played two games for the Avs before being reassigned on Dec. 2...Was recalled from San Antonio for the second time on March 27 and dressed in each of the Avalanche's final seven games of the season (0g/2a)...Was returned to San Antonio on April 9 and dressed in the Rampage's last two games of the AHL campaign. **2014-15:** Led the Lake Erie Monsters in points (64), goals (30) and assists (34) while appearing in 74 games...His 30 goals set a franchise record and ranked fourth in the American Hockey League...Agozzino's 64 points placed him seventh in the AHL scoring race...Only two Lake Erie players have ever had more points in a single year, Ben Walter (70) in 2010-11 and T.J. Hensick (70) in 2009-10...Led the AHL in scoring from the start of the New Year (Jan. 1, 2015) with 48 points (23g/25a) in 45 games...Led the Monsters in points during each of his three professional seasons and is the franchise's all-time scoring leader with 165 points (67g/98a) in 225 games...Is also Lake Erie's all-time leader in goals, assists and power-play goals (20)...Was recalled by Colorado on Nov. 21 and made his NHL debut on Nov. 22 vs. Carolina, recording an assist for his first NHL point...Reassigned to Lake Erie on Nov. 23...Served as an alternate captain for the Monsters and led the club with 24 power-play points (7g/17a)...Shared the team lead with three short-handed goals and led the AHL with six short-handed points...Ranked third in the league in shots (252)...Was named the CCM/AHL Player of the Month for March...Recorded 21 points (8g/13a) in 13 games during the month, which included a franchise-record 12-game point streak from March 6-31...That 12-game run equaled the second-longest point streak in the AHL during the 2014-15 season...Tied a league high with a 10-game road point streak (8g/10a) from March 11-April 11...Became the Monsters' all-time scoring leader (132 career points)

with an assist on Feb. 28 vs. Iowa, surpassing Hensick's old mark of 131...He then passed David Van Der Gulik for the top spot on Lake Erie's all-time goals list with his first AHL hat trick and four-point performance (3g/1a) on March 29 in Charlotte. **2013-14:** Held a share of Lake Erie's scoring title by registering 49 points (17g/32a) in 75 games...He and Mark Olver both finished with 49 points but Agozzino technically won the team scoring title on the basis of more goals (17 to 15)...Ranked first on Lake Erie in goals (17), power-play goals (8) and shots (184) while playing in all but one game during the regular season...Finished second on the team in assists (32)...Scored the first goal in a game seven times, which was the most on the team and tied for second in the league. **2012-13:** Led the Lake Erie Monsters in scoring with 52 points (20g/32a) in 76 games during his rookie campaign...Also paced the Monsters in assists (32) and plus/minus (+16) and finished second in goals (20)...His 52 points tied for second among all American Hockey League rookies...Was one of only two Lake Erie players to appear in every game...Ranked second on the squad with 183 shots. **2011-12:** Was Niagara's leading scorer with 88 points (40g/48a) in 67 games during his final Ontario Hockey League campaign...Also led the IceDogs in goals (40), power-play goals (13) and short-handed goals (7)...His seven SHG tied for second in the OHL, while his power-play and overall goals both ranked among the league's top 10...Went on to record 18 points (11g/7a) in 20 playoff games as Niagara advanced to the OHL Championship series...Agozzino's 11 postseason goals led the IceDogs and tied for second in the league. **2010-11:** Led Niagara with 43 goals and finished third in scoring with 74 points in 68 games...Was second on the club in power-play goals (10-tied) and plus/minus (+32)...Added 13 points (6g/7a) in 14 playoff contests. **2009-10:** Led Niagara in scoring for the second straight year with 66 points (37g/29a) in 66 games...Also paced the club in goals and was second in plus/minus (+15), penalty minutes (95) and power-play goals (8)...Appeared in two games with Peoria (AHL). **2008-09:** Recorded a team-high 56 points (27g/29a) in 67 games for Niagara...Led the IceDogs in power-play tallies (9) and short-handed goals (3)...Also led the team in playoff scoring with 11 points (6g/5a) in 12 postseason contests. **2007-08:** Appeared in 50 games in his first season with Niagara, totaling 22 points (12g/10a).

**AVALANCHE SYSTEM**

# AVALANCHE SYSTEM



## JOSH ANDERSON

DEFENSEMAN – SHOOTS LEFT

BORN: AUGUST 29, 1998 – NANAIMO, B.C.

6-2, 225 LBS

COLORADO'S THIRD SELECTION (THIRD ROUND, 71st OVERALL) IN 2016 NHL DRAFT

### PLAYING RECORD

SEASON	CLUB	LEAGUE	GP	REGULAR SEASON				PLAYOFFS				
				G	A	PTS	PIM	GP	G	A	PTS	PIM
2013-14	South Island	BCMML	34	1	13	14	72	2	0	0	0	8
	Prince George	WHL	2	0	0	0	2	-	-	-	-	
2014-15	Prince George	WHL	42	2	2	4	52	2	0	0	0	0
2015-16	Prince George	WHL	39	1	5	6	86	-	-	-	-	-
2016-17	Prince George	WHL	69	3	8	11	75	6	0	0	0	12

**2016-17:** Tallied 11 points (3g/8a) in 69 games for the Prince George Cougars of the WHL...Ranked fifth on the team in games played...Went on to dress in six postseason contests (0g/0a).

**2015-16:** Recorded six points (1g/5a) and 86 penalty minutes in 39 WHL contests with Prince George...Missed six games in November with an eye injury...Suffered a season-ending back injury on Jan. 16 at Vancouver. **2014-15:** Registered four points (2g/2a) and 52 PIM in 42 games with the Cougars...Also skated in two WHL playoff games...Appeared in five games with Canada White at the World Under-17 Hockey Challenge. **2013-14:** Played

in 34 games with the South Island Royals of the British Columbia Major Midget League, recording 14 points (1g/13a) and 72 PIM... Appeared in two WHL games with Prince George...Made his WHL debut on Nov. 22 at Edmonton...Won a silver medal with Team British Columbia at the Western Canada Challenge Cup.

**Other:** Picked No. 3 overall in the first round of the 2013 WHL Bantam Draft by Prince George...Played with the Avalanche's 2016 first-round draft pick Tyson Jost at the 2014 World Under-17 Hockey Challenge.



## TRAVIS BARRON

LEFT WING – SHOOTS LEFT

BORN: AUGUST 17, 1998 – BRAMPTON, ONTARIO

6-1, 200 LBS

COLORADO'S SIXTH SELECTION (SEVENTH ROUND, 191st OVERALL) IN 2016 NHL DRAFT

### PLAYING RECORD

SEASON	CLUB	LEAGUE	GP	REGULAR SEASON				PLAYOFFS				
				G	A	PTS	PIM	GP	G	A	PTS	PIM
2014-15	Ottawa	OHL	64	12	9	21	22	6	1	1	2	4
2015-16	Ottawa	OHL	60	13	24	37	26	5	2	4	6	11
2016-17	Ottawa	OHL	59	13	21	34	62	4	1	0	1	16

**2016-17:** Named captain of the Ottawa 67's on Oct. 14... Registered 34 points (13g/21a) and 62 penalty minutes in 59 games during the regular season...Finished sixth on the team in scoring...Added one goal in four playoff contests...Suffered an upper-body injury in Game 4 vs. Mississauga on March 30 and missed the final two postseason games. **2015-16:** Recorded 37 points (13g/24a) in 60 games with the Ottawa 67's...Scored three goals for his first OHL hat trick on Oct. 18 at Saginaw...Picked up six points (2g/4a) in five postseason games. **2014-15:** Appeared in 64 contests with the Ottawa 67's during his first season in the OHL, tallying 21 points (12g/9a)...Added two points (1g/1a) in six playoff contests...Played in five contests and registered two points (1g/1a) with Canada White at the World Under-17

Hockey Challenge. **2013-14:** Had 41 points (23g/18a) in 30 games with the Toronto Junior Canadiens of the Greater Toronto Minor Midget Hockey League...Added six points (4g/2a) in seven playoff games...Helped the Canadiens win the Kraft Cup and place second in the OHL Cup. **Other:** Was picked No. 3 overall by the Ottawa 67's in the first round of the 2014 OHL Priority Selection.

**Personal:** His uncle, Andrew Cassels, was drafted 17th overall by the Montreal Canadiens in 1987 and skated in 1,015 career NHL games with the Canadiens, Hartford Whalers, Calgary Flames, Vancouver Canucks, Columbus Blue Jackets and Washington Capitals...His cousin, Cole Cassels, was selected 85th overall by the Canucks in the 2013 NHL Draft.



## J.C. BEAUDIN

**CENTER – SHOOTS RIGHT**

**BORN: MARCH 25, 1997 – LONGUEUIL, QUEBEC**

**6-1, 185 LBS**

**COLORADO'S FOURTH SELECTION (THIRD ROUND, 71st OVERALL) IN 2015 NHL DRAFT**

### PLAYING RECORD

SEASON	CLUB	LEAGUE	GP	REGULAR SEASON					PLAYOFFS				
				G	A	PTS	PIM	GP	G	A	PTS	PIM	
2013-14	College Antoine-Girouard	QMAAA	40	19	28	47	42	3	0	0	0	0	
	Rouyn-Noranda	QMJHL	4	0	0	0	0	2	0	0	0	0	
2015-15	Rouyn-Noranda	QMJHL	68	14	39	53	29	6	1	4	5	4	
2015-16	Rouyn-Noranda	QMJHL	58	33	49	82	34	17	7	12	19	8	
2016-17	Rouyn-Noranda	QMJHL	65	30	50	80	33	13	8	12	20	2	

**2016-17:** Led the Rouyn-Noranda Huskies in assists (50) and tied for the club lead with 80 points (30g/50a) in 65 games... Ranked second on the Huskies in goals and power-play tallies (8) and paced the club in short-handed goals (5)... His five SHG tied him for second in the QMJHL... Recorded a team-high 20 power-play assists... Went on to lead the team in postseason goals (8), assists (12) and points (20) in 13 playoff contests... Signed an entry-level contract with the Avalanche on March 6... Named to Team QMJHL for the 2016 CIBC Canada-Russia Series. **2015-16:** Finished second on the Rouyn-Noranda Huskies in scoring with 82 points (33g/49a) in 58 games, helping the team to its first-ever QMJHL championship... Led the club in short-handed goals (4), overtime goals (3), game-winning goals (7-tied) and was tied for third with 10 power-play goals... Finished second on Rouyn-Noranda with a +46 plus/minus rating after having only eight "minus" games during the season... Played two games for Team QMJHL in the Subway Super Series Nov. 17-19... Went on to record 19 points (7g/12a) and a +12 plus/minus rating in 17

postseason contests... Played in just two games of the QMJHL President's Cup Final after injuring his shoulder earlier in the series against Shawinigan... Appeared in all five games of the Memorial Cup for Rouyn-Noranda, which lost in the Final to the London Knights (OHL). **2014-15:** Led all Rouyn-Noranda rookie skaters in goals (14), assists (39), points (53) and power-play goals (5)... Played in all 68 games during his first full QMJHL season... Finished second on the team in plus/minus with a +16 rating... Had five points (1g/4a) and played in all six games for the Huskies in the first round of the QMJHL Playoffs vs. Val-d'Or. **2013-14:** Spent the majority of the season with College Antoine-Girouard of the QMAAA where he recorded 47 points (19g/28a) in 40 games... Also appeared in four games with Rouyn-Noranda during the season... Made his QMJHL debut on Dec. 29 at Rimouski... Played in two QMJHL playoff games for Rouyn-Noranda vs. Quebec. **Personal:** Full name is Jean-Christophe... Last name is pronounced BO-den... Selected No. 74 overall in the fourth round by the Huskies in the QMJHL Entry Draft.

# AVALANCHE SYSTEM



## SERGEI BOIKOV

DEFENSEMAN – SHOOTS LEFT

BORN: JANUARY 24, 1996 – KHABAROVSK, RUSSIA

6-2, 200 LBS

COLORADO'S SIXTH SELECTION (SIXTH ROUND, 161st OVERALL) IN 2015 NHL DRAFT

### PLAYING RECORD

SEASON	CLUB	LEAGUE	GP	REGULAR SEASON					PLAYOFFS				
				G	A	PTS	PIM	GP	G	A	PTS	PIM	
2012-13	Kuznetskie	Russia-Jr.	3	0	0	0	6	-	-	-	-	-	-
2013-14	Drummondville	QMJHL	68	2	10	12	89	11	0	1	1	8	-
2014-15	Drummondville	QMJHL	64	3	18	21	64	-	-	-	-	-	-
2015-16	Drummondville	QMJHL	52	6	20	26	73	4	0	0	0	6	-
	San Antonio	AHL	4	0	0	0	0	-	-	-	-	-	-
	Russia	WJC	7	0	0	0	6	-	-	-	-	-	-
2016-17	San Antonio	AHL	63	3	13	16	69	-	-	-	-	-	-
	Colorado	ECHL	7	1	1	2	2	18	3	7	10	12	-

**2016-17:** Spent the majority of his first professional season with the San Antonio Rampage (AHL) while also helping the Colorado Eagles (ECHL) win the 2017 Kelly Cup...Skated in 63 games for San Antonio, notching 16 points (3g/13a)...Appeared in seven regular-season games for the Eagles in November, recording two points (1g/1a)...Joined the Eagles at the conclusion of the AHL regular season and went on to tally 10 points (3g/7a) in 18 playoff games for Colorado...Had a goal and two assists in the triple overtime victory over Toledo in Game 4 of the conference final on May 19...Scored a goal and assisted on the OT winner in Game 3 of the Kelly Cup Final at South Carolina on June 4. **2015-16:** Recorded 26 points (6g/20a) in 52 games as an alternate captain for Drummondville (QMJHL)...Ranked fifth on the team in points...Also appeared in four QMJHL playoff contests (0g/0a)...Signed as an amateur tryout with the San Antonio Rampage (AHL) on April 4 and made his professional hockey debut with the Rampage on April 8 vs. Iowa...Played in the final four games of the season for San Antonio (0g/0a)...Named to the Russian Junior National Team for the 2016 IIHF World Junior Championship held in Finland...Appeared in all seven contests of the tournament and helped Russia capture the silver medal...Named to Russia's squad

for the 2015 Subway Super Series on Oct. 26 and scored a goal in two games of the Super Series vs. Team QMJHL on Nov. 17-19...Signed a three-year, entry-level contract with the Avalanche on May 27. **2014-15:** Finished second among Drummondville defensemen with 21 points (3g/18a) and added a team-best +11 plus/minus rating in 64 games...His 18 assists also ranked second among team blueliners. **2013-14:** Led all Drummondville rookie defensemen in assists (10), points (12) and plus/minus (+11) while skating in all 68 games...Scored both of his goals and had two-point outings in back-to-back games, Oct. 25 vs. Victoriaville and Oct. 27 vs. Shawinigan...Appeared in all 11 playoff contests for the Voltigeurs, registering one assist...Competed for Russia at the 2013 Ivan Hlinka Memorial Tournament. **2012-13:** Played in three games and picked up six penalty minutes with Kuznetskie in the Junior Hockey League in Russia...Won a silver medal with Team Russia at the 2013 European Youth Olympic Winter Festival in Romania. **Other:** Had his KHL rights traded from Metallurg Novokuznetsk to Salavat Yulaev Ufa on May 4, 2016...Selected No. 90 overall by Drummondville in the second round of the 2013 CHL Import Draft...Metallurg Novokuznetsk chose him in the third round (No. 88 overall) in the 2013 KHL Draft.



**GABRIEL BOURQUE**

**LEFT WING – SHOOTS LEFT**

**BORN: SEPTEMBER 23, 1990 – RIMOUSKI, QUEBEC**

**5-10, 206 LBS**

**SIGNED BY COLORADO AS A FREE AGENT, OCTOBER 10, 2016**

**PLAYING RECORD**

SEASON	CLUB	LEAGUE	REGULAR SEASON					PLAYOFFS				
			GP	G	A	PTS	PIM	GP	G	A	PTS	PIM
2007-08	Baie-Comeau	QMJHL	65	10	18	28	38	5	0	0	0	0
2008-09	Baie-Comeau	QMJHL	60	22	39	61	82	5	0	2	2	16
2009-10	Baie-Comeau	QMJHL	30	13	25	38	61	-	-	-	-	-
	Moncton	QMJHL	25	3	11	14	37	21	19	10	29	18
	Canada	WJC	6	3	6	9	4	-	-	-	-	-
2010-11	Milwaukee	AHL	78	18	18	36	19	13	7	6	13	4
2011-12	Milwaukee	AHL	25	2	14	16	23	-	-	-	-	-
	Nashville	NHL	43	7	12	19	6	10	3	2	5	4
2012-13	Milwaukee	AHL	15	7	5	12	4	-	-	-	-	-
	Nashville	NHL	34	11	5	16	4	-	-	-	-	-
2013-14	Nashville	NHL	74	9	17	26	8	-	-	-	-	-
2014-15	Nashville	NHL	69	3	10	13	10	5	0	0	0	2
2015-16	Nashville	NHL	22	1	3	4	18	-	-	-	-	-
	Milwaukee	AHL	4	0	0	0	0	-	-	-	-	-
2016-17	Colorado	NHL	6	0	0	0	0	-	-	-	-	-
	San Antonio	AHL	61	10	23	33	20	-	-	-	-	-
<b>NHL TOTALS</b>			<b>248</b>	<b>31</b>	<b>47</b>	<b>78</b>	<b>46</b>	<b>15</b>	<b>3</b>	<b>2</b>	<b>5</b>	<b>6</b>

**2016-17:** Attended Colorado's training camp on a professional tryout contract (PTO) before signing a one-year deal with the Avalanche on Oct. 10...Was in the lineup for the season opener against Dallas on Oct. 15 and wound up playing six games for the Avs (0g/0a)...Spent the majority of the season with San Antonio (AHL), registering 33 points (10g/23a) in 61 games... After beginning the year with Colorado, was reassigned to San Antonio on Oct. 31...Was recalled again on Nov. 30 and dressed in one more game for the Avs before being reassigned on Dec. 2. **2015-16:** Appeared in 22 games for the Predators during the 2015-16 season, tallying four points (1g/3a)...Missed 48 contests due to an upper-body injury suffered on Nov. 27 at Philadelphia...Saw action in four games with Milwaukee (AHL). **2014-15:** Skated in 69 games for the Predators, tallying 13 points (3g/10a)...Also dressed in all five postseason contests for Nashville (0g/0a)...Finished third on the Preds in hits during the regular season (141) and playoffs (20-tied). **2013-14:** Set career highs in games played (74), points (26), goals (9) and assists (17) with the Predators...Recorded his first career multi-goal game on April 8 at Dallas. **2012-13:** Finished second on the Predators with 11 goals (11g/5a) during the shortened 2012-13 campaign...Shared the team lead in game-winning goals (2) and finished second on the club in power-play tallies (3-tied). **2011-12:** Made his NHL debut with the Predators in 2011-12, tallying 19 points (7g/12a) in 43 games...Also skated in 25 games for Milwaukee (AHL), notching 16 points (2g/14a)...Appeared in his first NHL game on Dec. 28 vs. Minnesota...Scored his first career NHL goal (also first point) on Jan. 5 vs. Dallas...Went on to dress in all 10 playoff games for Nashville, finishing third on the club with five points (3g/2a)...Scored two goals, including the game winner, in his Stanley Cup

Playoff debut in Game 1 of the Western Conference Quarterfinal against Detroit on April 11 at Bridgestone Arena...Became just the third player in the last 14 years to score two goals in his NHL postseason debut, joining Nashville's Alexander Radulov in 2007 (April 11, 2007 vs. San Jose) and Washington's Mike Green in 2008 (April 11, 2008)...Also scored in Game 4 at Detroit and assisted on David Legwand's series-clinching goal with 13 seconds left in regulation of Game 5 on April 20. **2010-11:** Skated in 78 games for the Milwaukee Admirals during his first professional season, recording 36 points (18g/18a)...Finished third on the Admirals in goals and was seventh in points...Went on to collect 13 points (7g/6a) in 13 postseason contests for Milwaukee...In his AHL playoff debut on April 14, Bourque tallied five points (2g/3a) in Game One of the club's Western Conference Semifinal series against the Texas Stars. **2009-10:** Finished his junior career by helping Moncton win the President's Trophy as QMJHL champions and advance to the 2010 Memorial Cup, earning the Guy Lafleur Trophy as playoff MVP in the process...Led the QMJHL with 19 playoff goals and finished third with 29 points in 21 postseason contests...Spent his second season as Baie-Comeau's team captain prior to being acquired by Moncton...Earned a silver medal with Canada at the 2010 IIHF World Junior Championship in Saskatchewan, recording nine points (3g/6a) in six games...Tied Canada's record for points in a world junior championship game with seven (3g/4a) in the tournament-opening victory over Latvia on Dec. 26. **2008-09:** Finished third on Baie-Comeau with 61 points (22g/39a) in 60 games while serving as team captain. **2007-08:** Appeared in 65 games during his first season with Baie-Comeau, tallying 28 points (10g/18a).

**AVALANCHE SYSTEM**



# AVALANCHE SYSTEM



## JOE CANNATA

GOALTENDER – CATCHES LEFT

BORN: JANUARY 2, 1990 – WAKEFIELD, MASSACHUSETTS

6-1, 200 LBS

ACQUIRED FROM WASHINGTON IN EXCHANGE FOR CODY CORBETT, MARCH 1, 2017

### PLAYING RECORD

SEASON	CLUB	LGE	REGULAR SEASON								PLAYOFFS						
			GP	W	L	T	MNS	GA	SO	GAA	GP	W	L	MNS	GA	SO	GAA
2008-09	Merrimack	H-East	23	7	11	4	1353	53	2	2.35	-	-	-	-	-	-	-
2009-10	Merrimack	H-East	24	10	13	1	1362	69	2	3.04	-	-	-	-	-	-	-
2010-11	Merrimack	H-East	39	25	10	4	2252	93	1	2.48	-	-	-	-	-	-	-
2011-12	Merrimack	H-East	36	17	12	7	2179	79	2	2.18	-	-	-	-	-	-	-
	Chicago	AHL	1	1	0	0	60	2	0	2.00	-	-	-	-	-	-	-
2012-13	Kalamazoo	ECHL	7	3	4	0	419	23	0	3.29	-	-	-	-	-	-	-
	Chicago	AHL	14	6	6	0	747	33	0	2.65	-	-	-	-	-	-	-
2013-14	Utica	AHL	28	11	12	1	1484	70	0	2.83	-	-	-	-	-	-	-
2014-15	Utica	AHL	5	3	2	0	302	10	0	1.99	-	-	-	-	-	-	-
	Ontario	ECHL	21	12	6	2	1249	42	1	2.02	9	4	4	515	20	2	2.33
2015-16	Utica	AHL	40	20	13	6	2381	100	2	2.52	3	1	1	141	7	0	2.98
2016-17	Hershey	AHL	22	11	5	4	1265	68	0	3.22	-	-	-	-	-	-	-
	South Carolina	ECHL	3	3	0	0	180	7	0	2.33	-	-	-	-	-	-	-
	San Antonio	AHL	6	2	3	0	316	19	0	3.60	-	-	-	-	-	-	-

**2016-17:** Was acquired by the Avalanche from the Capitals at the NHL trade deadline on March 1 and assigned to San Antonio (AHL)...Appeared in six games for the Rampage, posting a 2-3-0 record with a 3.60 goals-against average...Prior to the trade, he played in 22 games for Washington's AHL affiliate, the Hershey Bears, compiling an 11-5-4 record...Also played three contests with the ECHL's South Carolina Stingrays, going 3-0-0 with a .916 save percentage...Signed as a free agent with Washington on July 1, 2016. **2015-16:** Reached AHL career highs in games played (40) and wins (20) for the Utica Comets...His 20 victories tied him for 12th in the AHL. **2014-15:** Split the season between the ECHL's Ontario Reign and AHL's Utica Comets...Started for the ECHL All-Stars in the 2015 CCM/ECHL All-Star Game in Orlando...Went on to appear in nine ECHL playoff games for Ontario, compiling a 4-4 mark with a 2.33 GAA and two shutouts. **2013-14:** Finished with a 2.83 goals-against average and a .907 save percentage in his first full AHL season with Utica...Made the first home start in Comets franchise history on Oct. 23 vs. Albany. **2012-13:** Split the season between the ECHL's Kalamazoo Wings and AHL's Chicago Wolves. **2011-12:** Was selected to the Hockey East First All-Star Team and NCAA (East) Second All-American Team as a senior at Merrimack College...Finished his career at Merrimack as the school's all-time record holder in wins (59), saves (3,152) and games played (122)...Following the NCAA season, Cannata made

38 saves and earned the victory in his pro hockey debut for the Chicago Wolves (AHL) at Peoria on April 15. **2010-11:** Started all 39 games as a junior at Merrimack and set a single-season school record with 25 wins...His 39 appearances led all Hockey East netminders...Became Merrimack's all-time winningest goaltender with 42 career victories...Was a Walter Brown Award finalist as the top college hockey player from New England...Was a Hockey East All-Conference honorable mention selection. **2009-10:** Posted two shutouts to go along with a 10-13-1 record as a sophomore at Merrimack...Fashioned a 7-4-1 record with a 2.24 goals-against and .928 save percentage in final 12 games of the season. **2008-09:** Played in 23 games (21 starts) as a freshman at Merrimack...Recorded a 2.35 goals-against average and a .918 save percentage...Became the first goaltender in school history to record a shutout in his first career start, stopping 44 shots in a 1-0 win over Army on Oct. 18...Posted a shutout streak of 101:09 to start his career and did not allow an even strength goal until the overtime period of his fourth career game, spanning 228:05 minutes. **Other:** Drafted by the Vancouver Canucks in the sixth round (173rd overall) of the 2009 NHL Draft...Played in five games for the U.S. National Team Development Program Under-18 Team in 2007-08, posting a 3-1-1 record along with a 2.35 goals-against average and a .914 save percentage...Helped Team USA win bronze at the 2008 IIHF World Under-18 Championship.



## NATE CLURMAN

DEFENSEMAN – SHOOTS RIGHT

BORN: MAY 8, 1998 – BOULDER, COLORADO

6-2, 195 LBS

COLORADO'S FIFTH SELECTION (SIXTH ROUND, 161st OVERALL) IN 2016

NHL DRAFT

### PLAYING RECORD

SEASON	CLUB	LEAGUE	GP	REGULAR SEASON					PLAYOFFS				
				G	A	PTS	PIM	GP	G	A	PTS	PIM	
2013-14	Culver Acad. U16	USHS	42	1	9	10	18	-	-	-	-	-	-
2014-15	Culver Acad. U16	USHS	39	2	16	18	12	-	-	-	-	-	-
2015-16	Culver Academy	USHS	48	9	34	43	49	-	-	-	-	-	-
2016-17	Culver Academy	USHS	36	8	24	32	6	-	-	-	-	-	-
	Tri-City	USHL	2	0	0	0	2	-	-	-	-	-	-

Signed a letter of intent to attend the University of Notre Dame. **2016-17:** Registered 32 points (8g/24a) in 36 games as a senior at Culver Academy...Ranked second on the team in assists, while leading all Culver defensemen in points...Finished with a team-high +32 plus/minus rating... Also skated in two games for Tri-City of the USHL. **2015-16:** Recorded 43 points (9g/34a) and 49 penalty minutes in 48 games with the Culver Military Academy's Prep under-18 team. **2014-15:** Played in 39 games, registering 18

points (2g/16a) for Culver's under-16 squad. **2013-14:** Picked up 10 points in 42 games with the under-16 team in his first season at Culver Academy. **Other:** Is the second Colorado-born player to be drafted by the Avalanche (J.D. Corbin 2004)...Played with the Rocky Mountain RoughRiders hockey program prior to his time at Culver...Selected No. 209 overall in the 13th round by the Tri-City Storm in the 2015 USHL Entry Draft.



## MASON GEERTSEN

DEFENSEMAN – SHOOTS LEFT

BORN: APRIL 19, 1995 – DRAYTON VALLEY, ALBERTA

6-4, 215 LBS

COLORADO'S FOURTH SELECTION (FOURTH ROUND, 93rd OVERALL) IN 2013

NHL DRAFT

### PLAYING RECORD

SEASON	CLUB	LEAGUE	GP	REGULAR SEASON					PLAYOFFS				
				G	A	PTS	PIM	GP	G	A	PTS	PIM	
2010-11	Edmonton	WHL	3	0	0	0	4	-	-	-	-	-	-
2011-12	Edmonton	WHL	34	0	3	3	70	-	-	-	-	-	-
2012-13	Edmonton	WHL	15	0	4	4	32	-	-	-	-	-	-
2013-14	Vancouver	WHL	58	2	8	10	98	-	-	-	-	-	-
2013-14	Vancouver	WHL	66	4	19	23	126	4	0	0	0	14	
2014-15	Vancouver	WHL	69	13	25	38	107	-	-	-	-	-	
	Lake Erie	AHL	9	0	0	0	2	-	-	-	-	-	
2015-16	San Antonio	AHL	42	0	8	8	62	-	-	-	-	-	
	Fort Wayne	ECHL	21	1	3	4	18	14	0	3	3	15	
2016-17	San Antonio	AHL	36	0	4	4	52	-	-	-	-	-	
	Colorado	ECHL	9	0	5	5	14	19	1	3	4	42	

**2016-17:** Spent most of the season with the San Antonio Rampage (AHL), while also helping the Colorado Eagles capture the 2017 Kelly Cup as ECHL champions...Recorded four points (0g/4a) in 36 games for the Rampage and five points (0g/5a) in nine regular-season contests with the Eagles...Went on to dress in 19 of Colorado's 20 playoff games, tallying a goal and three assists with a team-high 42 penalty minutes...Made his season debut on Oct. 30 for San Antonio after missing the start of the year due to injury. **2015-16:** Spent most of his first full professional season with San Antonio (AHL) but also saw time with Fort Wayne (ECHL)...Recorded eight assists (0g/8a) in 42 games with the Rampage and four points (1g/3a) in 21 games with the Komets... Added three assists in 14 playoff games for Fort Wayne. **2014-15:** Led all Vancouver Giants defensemen in points (38), goals (13) and assists (25) while appearing in 69 games...Ranked first on the Giants in plus/minus rating (+3) and penalty minutes (107)... Was an alternate captain for the second consecutive year and

served as the team captain late in the season after Dalton Sward suffered a season-ending injury on Feb. 21...Named Vancouver's team MVP...Signed a three-year, entry-level contract with the Avalanche on March 24 and joined the Lake Erie Monsters (AHL) for nine games (0g/0a). **2013-14:** Tallied 23 points (4g/19a) with 126 penalty minutes in 66 games as an alternate captain with Vancouver (WHL)...Appeared in four postseason games. **2012-13:** Was acquired by Vancouver from Edmonton on Oct. 31 and went on to record 10 points (2g/8a) and 98 penalty minutes in 58 games with the Giants...Combined for 14 points (2g/12a) and 130 penalty minutes in 73 contests between the two WHL teams. **Other:** Made his NHL debut with Edmonton in 2010-11, appearing in three games...Skated in 34 games for the Oil Kings in 2011-12. **Personal:** His uncle, Jim Ennis, played in the NHL for the Edmonton Oilers and had Wayne Gretzky assist on his first NHL goal in 1987-88.

# AVALANCHE SYSTEM



## FELIX GIRARD

**CENTER – SHOOTS RIGHT**

**BORN: MAY 9, 1994 – LEVIS, QUEBEC**

**5-10, 197 LBS**

**ACQUIRED FROM NASHVILLE IN EXCHANGE FOR CODY McLEOD, JANUARY 13, 2017**

### PLAYING RECORD

SEASON	CLUB	LEAGUE	GP	REGULAR SEASON				PLAYOFFS				
				G	A	PTS	PIM	GP	G	A	PTS	PIM
2010-11	Baie-Comeau	QMJHL	64	5	12	17	37	-	-	-	-	-
2011-12	Baie-Comeau	QMJHL	60	6	15	21	63	8	2	1	3	14
2012-13	Baie-Comeau	QMJHL	58	23	38	61	58	19	4	11	15	42
2013-14	Baie-Comeau	QMJHL	58	11	32	43	130	21	4	8	12	43
2014-15	Milwaukee	AHL	61	4	5	9	54	-	-	-	-	-
2015-16	Milwaukee	AHL	76	5	16	21	62	3	0	0	0	2
2016-17	Milwaukee	AHL	35	3	5	8	29	-	-	-	-	-
	San Antonio	AHL	38	7	13	20	76	-	-	-	-	-

**2016-17:** Was acquired by the Avalanche from the Predators organization on Jan. 13...Recorded 20 points (7g/13a) in 38 games with the San Antonio Rampage (AHL) after tallying eight points (3g/5a) in 35 outings with the Milwaukee Admirals (AHL)... His 10 goals, 18 assists and 28 points in 2016-17 were all AHL career highs. **2015-16:** Played in all 76 of Milwaukee's regular-season games and notched 21 points (5g/16a)...Skated in three playoff contests (0g/0a). **2014-15:** Spent his first professional season with the Milwaukee Admirals, playing in the club's first 61 games before sustaining a season-ending injury on March 14. **2013-14:** Won the Guy Carbonneau Trophy as the QMJHL's best defensive forward for the second consecutive season...Served as Baie-Comeau's captain for the second straight year...Led the QMJHL in faceoff win percentage (64.5%) and finished second in draws won (843)...Helped the Drakkar to the QMJHL regular-season title and Game 7 of the President's Trophy Final...Registered six points (3g/3a) in seven games of the 2014 QMJHL Final...Led all skaters in the 2014 postseason in faceoff wins (339) and ranked second in faceoff efficiency (61.2%). **2012-13:** Was the recipient of the

Guy Carbonneau Trophy as the league's best defensive forward... Served his first season as captain of Baie-Comeau...Led the league in faceoff win percentage (63.8 percent) while averaging more than a point per game, registering 61 points (23g/38a) in 58 contests...Ranked sixth on the team in points and fifth in assists...Helped Baie-Comeau to the President's Cup Final... Finished second in faceoff wins (237) and was tied for sixth among all QMJHL skaters in plus/minus rating (+13) in the postseason. **2011-12:** Ranked fourth in the league in faceoff win percentage (58.2) and fifth in overall faceoff wins (742) in his second season with Baie-Comeau. **2010-11:** Completed his rookie season with Baie-Comeau, totaling 17 points (5g/12a) in 64 games. **Other:** Helped Canada win bronze at the 2012 IIHF Under-18 World Championship, contributing a goal in five games played...Was Nashville's third selection (fourth round, 95th overall) in the 2013 NHL Draft...Drafted by Baie-Comeau in the second round (35th overall) of the 2010 QMJHL Entry Draft...Played for current San Antonio Rampage head coach Eric Veilleux for two seasons in Baie-Comeau from 2012-14.



**JESSE GRAHAM**

**DEFENSEMAN – SHOOTS RIGHT**

**BORN: MAY 13, 1994 – OSHAWA, ONTARIO**

**6-0, 185 LBS**

**SIGNED BY COLORADO AS A FREE AGENT, JULY 25, 2017**

**PLAYING RECORD**

SEASON	CLUB	LEAGUE	REGULAR SEASON					PLAYOFFS				
			GP	G	A	PTS	PIM	GP	G	A	PTS	PIM
2010-11	Niagara	OHL	63	1	17	18	22	14	1	8	9	8
2011-12	Niagara	OHL	68	4	37	41	36	20	1	9	10	20
2012-13	Niagara	OHL	68	4	35	39	48	5	0	3	3	6
2013-14	Niagara	OHL	24	6	11	17	21	-	-	-	-	-
	Saginaw	OHL	42	5	32	37	22	5	0	3	3	2
2014-15	Bridgeport	AHL	7	1	3	4	2	-	-	-	-	-
	Bridgeport	AHL	39	3	16	19	20	-	-	-	-	-
	Florida	ECHL	23	1	13	14	10	12	1	5	6	4
2015-16	Bridgeport	AHL	52	5	12	17	34	-	-	-	-	-
	Missouri	ECHL	11	0	9	9	2	9	0	5	5	14
2016-17	Missouri	ECHL	24	6	19	25	26	-	-	-	-	-
	Bridgeport	AHL	19	2	7	9	6	-	-	-	-	-

**2016-17:** Split the 2016-17 campaign between the Bridgeport Sound Tigers (AHL) and Missouri Mavericks (ECHL) in the New York Islanders' system...Recorded nine points (2g/7a) in 19 games for the Sound Tigers and 25 points (6g/19a) in 24 contests with the Mavericks...Began the season with Missouri and had two separate stints with Bridgeport, Nov. 16 to Dec. 31 and Feb. 6 to March 30. **2015-16:** Ranked second among Bridgeport (AHL) defensemen with 17 points (5g/12a) in 52 games...Also saw action in 11 contests with Missouri (ECHL), collecting nine assists (0g/9a)...Went on to dress in nine postseason contests for the Mavericks, tallying five points (0g/5a). **2014-15:** Split his first

full professional season between Bridgeport (AHL) and Florida (ECHL)...His 19 points (3g/16a) in 39 games for the AHL's Sound Tigers ranked fourth among team defensemen and third among team rookies. **Other:** Was selected by the New York Islanders in the sixth round (155th overall) of the 2012 NHL Entry Draft... Played four seasons in the Ontario Hockey League from 2010-14, spending most of his time with the Niagara IceDogs...Was named to the OHL All-Rookie Team in 2010-11 and captained the IceDogs in 2013-14 before being traded to Saginaw...Made his professional debut with Bridgeport at the end of the 2013-14 campaign... Won a gold medal at the 2010-11 U17 WHC with Team Canada.

AVALANCHE SYSTEM

# AVALANCHE SYSTEM



## ROCCO GRIMALDI

CENTER – SHOOTS RIGHT

BORN: FEBRUARY 8, 1993 – ANAHEIM, CALIFORNIA

5-6, 180 LBS

ACQUIRED FROM FLORIDA IN EXCHANGE FOR RETO BERRA, JUNE 23, 2016

### PLAYING RECORD

SEASON	CLUB	LEAGUE	REGULAR SEASON					PLAYOFFS				
			GP	G	A	PTS	PIM	GP	G	A	PTS	PIM
2009-10	U.S. Nat'l U-18	USHL	10	4	1	5	0	-	-	-	-	-
	U.S. Nat'l U-17	USHL	22	7	8	15	22	-	-	-	-	-
2010-11	U.S. Nat'l U-18	USHL	23	12	13	25	18	-	-	-	-	-
2011-12	U. of North Dakota	WCHA	4	1	1	2	2	-	-	-	-	-
2012-13	U. of North Dakota	WCHA	40	13	23	36	18	-	-	-	-	-
	United States	WJC	7	2	2	4	4	-	-	-	-	-
2013-14	U. of North Dakota	NCHC	42	17	22	39	48	-	-	-	-	-
2014-15	San Antonio	AHL	64	14	28	42	22	3	1	0	1	4
	Florida	NHL	7	1	0	1	4	-	-	-	-	-
2015-16	Portland	AHL	52	16	17	33	20	5	0	4	4	0
	Florida	NHL	20	3	2	5	2	2	0	0	0	2
2016-17	San Antonio	AHL	72	31	24	55	39	-	-	-	-	-
	Colorado	NHL	4	0	1	1	2	-	-	-	-	-
<b>NHL TOTALS</b>			<b>31</b>	<b>4</b>	<b>3</b>	<b>7</b>	<b>8</b>	<b>2</b>	<b>0</b>	<b>0</b>	<b>0</b>	<b>2</b>

**2016-17:** Spent the majority of the 2016-17 season with the San Antonio Rampage (AHL), where he led the club with 31 goals and 55 points (31g/24a) in 72 games...Finished tied for third in the AHL in goals and his team-leading 13 power-play markers ranked fourth in the league...Became just the fifth 30-goal scorer in Rampage history and the first since Brett MacLean (30) in 2009-10...Only Donald MacLean (33 in 2006-07) scored more times in a single season in Rampage history...Finished second in the AHL with 230 shots...Also appeared in four games for the Avalanche, tallying one assist...Was recalled by Colorado on Dec. 2 and made his Avs debut on Dec. 3 vs. Dallas before being reassigned on Dec. 4...Was recalled again on April 3 and dressed in three more games for the Avalanche before being sent to San Antonio on April 9...Scored his 30th goal of the season for the Rampage on April 12...Was named the AHL Player of the Week for Jan. 22-29. **2015-16:** Appeared in 20 games for the Florida Panthers, tallying five points (3g/2a)...Also dressed in two playoff games during Florida's first-round series loss to the New York Islanders (0g/0a)...Spent most of the year with the Portland Pirates of the American Hockey League, where he notched 33 points (16g/17a) in 52 contests...Finished fifth on the Pirates in points and was fourth in goals...Scored five power-play goals, tied for second on the squad...Began the year with Portland before being recalled by Florida on Oct. 31...Registered his first NHL assist on Dec. 20 vs. Vancouver...Was reassigned on Dec. 21...Was recalled again on March 31 and spent the rest of the year with the Panthers...Recorded his first career multi-point game with a pair of goals on April 4 at Toronto...Made his Stanley Cup Playoff debut in Game 1 of the first round series against the Islanders on April 14...Was also in the lineup for Game 2 the very next night on April 15...Returned to Portland following Florida's exit from the playoffs and skated in five AHL playoff contests, notching four assists.

**2014-15:** Spent most of his first professional season with San Antonio (AHL) but also saw his first NHL action with the Panthers, appearing in seven games (1g/0a)...Was recalled by Florida on Oct. 31 and made his NHL debut on Nov. 1 vs. Philadelphia...Was reassigned to San Antonio on Nov. 9 before being recalled again on Nov. 18...Skated in an AHL and NHL game in the same day on Nov. 18 when he started a 10:30 a.m. contest with San Antonio and was recalled midway through to replace a sick Aleksander Barkov for the Florida Panthers against the Los Angeles Kings that night...Scored his first NHL goal on Nov. 22 at Nashville...Was reassigned on Nov. 23...Finished with 42 points (14g/28a) in 64 games for the Rampage...Added one goal in three playoff contests. **2013-14:** Led the University of North Dakota with 39 points (17g/22a) in 42 games as a sophomore...Also led the team in goals, assists, short-handed goals (3) and games played (tied)...Finished his UND career with 77 points (31g/46a) in 86 games. **2012-13:** Was named to the WCHA All-Rookie Team as a freshman at the University of North Dakota...Finished third on the Sioux in scoring with 36 points (13g/23a) in 40 games...Led all WCHA freshmen in points and assists...Helped Team USA win gold at the 2013 IIHF World Junior Championship in Russia, scoring two goals—including the game winner—in the final against Sweden on Jan. 5...Finished with four points (2g/2a) in seven games during the tournament. **2011-12:** Played in only four games as a freshman at North Dakota before suffering a knee injury that forced him to miss the rest of the season...Was granted a medical hardship. **Other:** Was Florida's second-round pick (33rd overall) in the 2011 NHL Entry Draft...Prior to going to college, Grimaldi spent two years with the United States National Team Development Program from 2009-11...Was part of the United States' gold medal-winning teams at the 2010 and 2011 IIHF Under-18 World Championships.



## NICK HENRY

**RIGHT WING – SHOOTS RIGHT**

**BORN: JULY 4, 1999 – PORTAGE, MANITOBA**

**5-11, 191 LBS**

**COLORADO'S THIRD SELECTION (FOURTH ROUND, 94th OVERALL) IN 2017 NHL DRAFT**

### PLAYING RECORD

SEASON	CLUB	LEAGUE	GP	REGULAR SEASON				PLAYOFFS				
				G	A	PTS	PIM	GP	G	A	PTS	PIM
2015-16	Portage	MJHL	50	26	35	61	38	12	8	6	14	12
2016-17	Regina	WHL	72	35	46	81	49	22	4	8	12	12

**2016-17:** Finished second among Western Hockey League rookies in scoring with 81 points (35g/46a) in 72 games for the Regina Pats...Was also second among first-year players in goals and assists, and was one of only four WHL rookies to dress in every regular-season game...Led all WHL rookies in plus/minus rating (+32) and power-play goals (13)...Finished tied for third on the Pats in goals, and was fifth in both points and assists...Henry's 13 PPG tied him for second on the squad...Added 12 points (4g/8a) in 22 postseason games, ranking him fourth among WHL rookies

in playoff scoring. **2015-16:** Was named the Manitoba Junior Hockey League Rookie of the Year and was selected to the MJHL All-Rookie Team with his hometown Portage Terriers...Recorded 61 points (35g/46a) in 50 regular-season games and added 14 points (8g/6a) in 12 playoff contests to help the Terriers win the MJHL Championship. **Other:** Was the No. 25 rated prospect in North America in NHL Central Scouting's final rankings for the 2017 Draft...Selected No. 99 overall in the 2016 USHL Entry Draft and chosen No. 59 overall in the WHL Bantam Draft.



## ALEXANDER KERFOOT

**CENTER – SHOOTS LEFT**

**BORN: AUGUST 11, 1994 – VANCOUVER, B.C.**

**5-10, 175 LBS**

**SIGNED BY COLORADO AS A FREE AGENT, AUGUST 24, 2017**

### PLAYING RECORD

SEASON	CLUB	LEAGUE	GP	REGULAR SEASON				PLAYOFFS			
				G	A	PTS	PIM	GP	G	A	PTS
2010-11	Vancouver NW Giants	BCMML	38	36	72	108	58	5	6	12	6
	Coquitlam	BCHL	5	0	0	0	0	1	0	0	0
2011-12	Coquitlam	BCHL	51	25	44	69	24	6	4	0	4
2012-13	Coquitlam	BCHL	16	8	11	19	16	-	-	-	-
2013-14	Harvard	ECAC	25	8	6	14	8	-	-	-	-
2014-15	Harvard	ECAC	27	8	22	30	12	-	-	-	-
2015-16	Harvard	ECAC	33	4	30	34	16	-	-	-	-
2016-17	Harvard	ECAC	36	16	29	45	18	-	-	-	-

Signed a two-year contract with the Avalanche on Aug. 24, 2017 after he became a free agent on Aug. 15, 2017. **2016-17:** Served as Harvard University's co-captain as a senior in 2016-17...Tied for the team lead with 45 points (16g/29a) in 36 games during his senior campaign, helping Harvard to the ECAC and Ivy League championship and eventually a trip to the NCAA Frozen Four, the program's first since 1994...Was a finalist for the Hobey Baker Award and earned NCAA (East) Second Team All-American, ECAC Hockey First Team, All-Ivy League First Team and New England D-I All-Star honors...Finished second on the Crimson in assists, power-play goals (8) and game-winning tallies (4-tied)...Kerfoot's 16 goals tied him for fourth on the squad...Registered four assists in three contests during the NCAA tournament before Harvard lost in the national semifinals to Minnesota Duluth...Helped Harvard win the Boston-area Beanpot championship in February, the school's first tournament title since 1993...Received the John Tudor Memorial Cup as team MVP...Ended his four-year college career with 123 points (36g/87a) in 121 contests. **2015-16:** Led Harvard in assists (30) and finished second in points (34) in 33

games as a junior...Named Second Team All-Ivy League and Third Team All-ECAC Hockey. **2014-15:** Finished third on the Crimson with 30 points (8g/22a) in 27 games as a sophomore...Ranked fifth in the ECAC in points-per-game (1.11)...Recorded a hat trick and two assists for Harvard's first five-point game since 2008 in a 6-3 win over Boston College on Nov. 11. **2013-14:** Skated in 25 games for Harvard as a freshman, tallying 14 points (8g/6a). **Other:** Selected by the New Jersey Devils in the fifth round (150th overall) of the 2012 NHL Draft...Played two-plus seasons with the Coquitlam Express of the British Columbia Hockey League before enrolling at Harvard...Scored 33 goals and added 55 assists in 72 career games with the Express from 2010-11 to 2012-13...Was named to the BCHL (Coastal) First All-Star Team, All-Rookie Team and won the Bruce Allison Memorial Trophy (Coastal Conference Rookie of the Year) in 2011-12...Also won the Bob Fenton Trophy (Coastal Conference's Most Sportsmanlike Player) that year...Was a member of the 2011 British Columbia Major Midget League provincial champions, the Vancouver NW Giants...Set the BCMML record for points in a season with 108 in 38 games that year.

# AVALANCHE SYSTEM



## PETR KVACA

GOALTENDER – CATCHES LEFT

BORN: SEPTEMBER 12, 1997 – BRANDYS nad LABEM, CZECH REPUBLIC

6-1, 174 LBS

COLORADO'S FOURTH SELECTION (FOURTH ROUND, 114th OVERALL) IN 2017 NHL DRAFT

### PLAYING RECORD

SEASON	CLUB	LGE	GP	REGULAR SEASON							PLAYOFFS						
				W	L	T	MNS	GA	SO	GAA	GP	W	L	MNS	GA	SO	GAA
2014-15	Budejovice U18	Cze. U18	25	-	-	-	1455	57	2	2.35	-	-	-	-	-	-	-
	Budejovice Jr.	Czech Jr.	17	-	-	-	979	49	1	3.00	-	-	-	-	-	-	-
2015-16	Budejovice Jr.	Czech Jr.	37	-	-	-	2155	113	4	3.15	2	-	-	125	5	0	2.40
	Budejovice	Czech 2	3	-	-	-	138	4	1	1.74	1	-	-	0	0	0	0.00
2016-17	Budejovice Jr.	Czech Jr.	2	-	-	-	120	7	1	3.50	-	-	-	-	-	-	-
	Benatky	Czech 2	7	-	-	-	425	20	0	2.82	-	-	-	-	-	-	-
	Budejovice	Czech 2	29	-	-	-	1719	49	3	1.71	9	-	-	502	11	3	1.31
	Czech Republic	WJC	-	-	-	-	-	-	-	-	-	-	-	-	-	-	-

**2016-17:** Spent most of the season with Ceske Budejovice where he helped his team win the Czech-2 championship...Posted a league-best 1.71 goals-against average in 29 games during the regular season and added a 1.31 GAA and three shutouts in nine postseason outings...Also spent some time with Benatky in the Czech 2 league (seven games) and with Budejovice Jr. (two contests)...Was selected to his country's roster for the 2017

IIHF World Junior Championship in Montreal/Toronto, but did not see any action during the tournament. **2015-16:** Led the Czech Under-20 league with four shutouts in 37 games for Budejovice Jr....Also spent time with Budejovice's top club in the Czech 2 league, posting a 1.74 GAA in three contests. **Other:** Was the first Czech player to be drafted by the Avalanche since right wing David Svagrovsky in 2003.



## NICK LEIVERMANN

DEFENSEMAN – SHOOTS LEFT

BORN: SEPTEMBER 14, 1998 – EDINA, MINNESOTA

5-11, 194 LBS

COLORADO'S SEVENTH SELECTION (SEVENTH ROUND, 187th OVERALL) IN 2017 NHL DRAFT

### PLAYING RECORD

SEASON	CLUB	LEAGUE	GP	REGULAR SEASON					PLAYOFFS				
				G	A	PTS	PIM	GP	G	A	PTS	PIM	
2014-15	Team Southwest	USHS	2	0	0	0	0	-	-	-	-	-	
	Eden Prairie	USHS	25	6	13	19	24	5	1	1	2	4	
2015-16	Team Northwest	USHS	20	5	3	8	4	-	-	-	-	-	
	Eden Prairie	USHS	25	10	22	32	16	6	3	7	10	4	
	Bloomington	USHL	1	0	0	0	0	-	-	-	-	-	
2016-17	Team Northwest	USHS	19	5	11	16	12	-	-	-	-	-	
	Eden Prairie	USHS	21	10	24	34	16	5	2	4	6	6	
	Bloomington	USHL	8	1	0	1	0	-	-	-	-	-	

Has committed to the University of Notre Dame for the 2017-18 season. **2016-17:** Served as captain for the Eden Prairie High School Eagles (USHS)...Totalled 34 points (10g/24a) in 21 games, ranking third on the team in assists...Appeared in eight contests with the Bloomington Thunder (USHL) and recorded one goal... Played three matches in the Minnesota state tournament and recorded two points (1g/1a)...Skated in 19 games with Team

Northwest (USHS) and tallied 16 points (5g/11a)...Named to USHS All-USA Hockey Third Team. **2015-16:** Recorded 32 points (10g/22a) in 25 games with Eden Prairie High School...Appeared in 20 games with Team Northwest and scored eight points (5g/3a)...Also played one game for the USHL's Bloomington Thunder.



# CALE MAKAR

**DEFENSEMAN – SHOOTS RIGHT**

**BORN: OCTOBER 30, 1998 – CALGARY, ALBERTA**

**5-11, 187 LBS**

**COLORADO'S FIRST SELECTION (FIRST ROUND, FOURTH OVERALL) IN 2017 NHL DRAFT**

## PLAYING RECORD

SEASON	CLUB	LEAGUE	GP	REGULAR SEASON					PLAYOFFS				
				G	A	PTS	PIM	GP	G	A	PTS	PIM	
2014-15	Cgy Flames Midget AAA	AMHL	34	7	16	23	14	2	0	0	0	0	
	Brooks	AJHL	3	1	4	5	4	20	1	6	7	4	
2015-16	Brooks	AJHL	54	10	45	55	28	13	3	11	14	0	
2016-17	Brooks	AJHL	54	24	51	75	18	13	5	13	18	4	

Has committed to the University of Massachusetts-Amherst (Hockey East) for the 2017-18 campaign. **2016-17:** Named the Canadian Junior Hockey League's Most Valuable Player, Alberta Junior Hockey League Most Valuable Player and the AJHL's Most Outstanding Defenseman...Led all AJHL defensemen in scoring with 75 points (24g/51a) in 54 games...That point total ranked sixth in the league and his 1.47 points-per-game average tied him for fourth...Added 18 points (5g/13a) in 13 playoff contests to help the Brooks Bandits to their second consecutive AJHL championship, earning playoff MVP honors...His 18 playoff points led all league blueliners...Registered eight points (3g/5a) in five games to help Brooks capture the 2017 Western Canada Cup and received CJHL top defenseman honors...Received the Roland Mercier Trophy as MVP of the Royal Bank Cup (Canadian Junior A championship series), becoming the first player in the nearly 50-year history of the award to earn it in back-to-back seasons. **2015-16:** Named the AJHL Rookie of the Year after totaling 55 points (10g/45a) in 54 games during his first full season for

Brooks...His 45 assists were tied for first among league defensemen and ninth among all skaters...Added 14 points (3g/11a) in 13 postseason games...Earned the Roland Mercier Trophy as MVP of the Royal Bank Cup. **2014-15:** Began the season with the Calgary Flames Midget AAA team of the Alberta Midget Hockey League, where he tallied 23 points (7g/16a) in 34 contests...Joined the Brooks Bandits and recorded five points (1g/4a) in three regular-season contests before adding seven points (1g/6a) in 20 post-season contests. **Other:** Is the highest-ever draft pick from the Alberta Junior Hockey League, surpassing Joe Colborne (Camrose Kodiaks), who was selected by the Boston Bruins with the 16th overall pick in 2008...Was the top-rated North American defenseman NHL Central Scouting's final rankings for the 2017 draft... Was the ninth-best skater overall on that list...Served as captain of Team Canada West at the 2016 World Junior A Challenge, totaling eight points (4g/4a) in four games, including a single-game record five points by a defenseman...Selected by the Medicine Hat Tigers in the eighth round of the 2013 WHL Bantam Draft.

**AVALANCHE SYSTEM**



# AVALANCHE SYSTEM



## SPENCER MARTIN

GOALTENDER – CATCHES LEFT

BORN: JUNE 8, 1995 – OAKVILLE, ONTARIO

6-3, 210 LBS

COLORADO'S THIRD SELECTION (THIRD ROUND, 63rd OVERALL) IN 2013 NHL DRAFT

### PLAYING RECORD

SEASON	CLUB	LGE	REGULAR SEASON								PLAYOFFS							
			GP	W	L	T	MNS	GA	SO	GAA	SV%	GP	W	L	MNS	GA	SO	GAA
2011-12	Mississauga	OHL	15	2	7	1	753	50	0	3.98	.885	-	-	-	-	-	-	-
2012-13	Mississauga	OHL	46	17	21	4	2504	126	0	3.02	.906	2	0	1	90	9	0	6.01
2013-14	Mississauga	OHL	64	24	33	5	3562	210	3	3.54	.899	4	1	3	270	18	0	3.99
2014-15	Mississauga	OHL	31	15	13	1	1713	85	1	2.98	.921	-	-	-	-	-	-	-
2015-16	Fort Wayne	ECHL	20	9	9	1	1113	60	2	3.23	.878	1	0	1	44	5	0	6.87
2016-17	San Antonio	AHL	18	7	7	1	905	40	3	2.65	.921	-	-	-	-	-	-	-
	San Antonio	AHL	50	19	26	4	2812	136	2	2.90	.904	-	-	-	-	-	-	-
	Colorado	NHL	3	0	2	1	179	13	0	4.36	.865	-	-	-	-	-	-	-

**2016-17:** Spent the majority of the season with San Antonio (AHL) but also saw his first NHL action with the Avalanche...Appeared in a team-high 50 games for the Rampage, posting a 19-26-4 record with a 2.90 goals-against average, .904 save percentage and two shutouts...His 19 wins and two shutouts also paced the club...Made three starts for the Aves, fashioning an 0-2-1 record with a 4.36 GAA and .865 Sv%...Earned his first NHL call-up on Nov. 25 and dressed as the backup on Nov 26 against Vancouver before being reassigned on Nov. 27...Was recalled for the second time on Dec. 13, reassigned on Dec. 19, recalled again to backup Calvin Pickard on Dec. 23 in Chicago and was reassigned after the game...Recalled again on Jan. 18, Martin made his NHL debut on Jan. 21 at San Jose, stopping 27 shots in a 3-2 overtime loss...The 21-year-old became the fourth Avalanche goaltender to appear in a game before his 22nd birthday, joining Marc Denis (19), Sami Aittokallio (20) and Jocelyn Thibault (20)...Earned another start on Jan. 23 at home against the Sharks...Made one more start on Jan. 23 at home against the Sharks (5-2 loss) and was reassigned on Jan. 25...Recalled for the fifth and final time on Jan. 29, Martin made one more start, Feb. 1 vs. Los Angeles, before being reassigned on Feb. 8...Was selected to the Pacific Division roster for the 2017 AHL All-Star Classic but did not participate in the contest due to his assignment with Colorado...Became the first Rampage goalie to be selected to the All-Star Classic in franchise history. **2015-16:** Split his time between the Fort Wayne Komets (ECHL) and the San Antonio Rampage (AHL) in his first professional season...Posted a 7-7-1 record with a 2.65 goals-against average, .921 save percentage and a team-high three shutouts in 18 games for the Rampage...Played in 20 games with Fort Wayne and finished with a 9-9-1 record, 3.23 GAA and .878 Sv%...Began the season with the Komets and earned the victory in his professional hockey debut on Oct. 23 vs. Indy...Recalled to San Antonio on Nov. 11...Made his AHL debut on Nov. 15 vs. Texas and stopped 46 of 47 shots in the 3-1 win...Played four consecutive games with the Rampage before being reassigned to Fort Wayne on Nov. 22...Had a 16-save shutout in Fort Wayne's 1-0 overtime win over Toledo on Nov. 28...Recalled to the Rampage on Dec. 25 and stayed in the AHL until his re-assignment on Feb. 18...Stopped a penalty shot against San Diego's Joseph Carmarossa on Jan. 3...Posted his first AHL shutout with 21 saves in a 1-0 overtime win against San Jose on Jan. 10...Set team season highs with 50 saves and 54 shots faced on Feb. 14

at Stockton...Called up to San Antonio on March 17 and went on to appear in five straight contests, starting and winning the last four of them...Made 31 saves in a 2-0 shutout win over Grand Rapids on March 20...Named CCM/AHL Player of the Week on March 28 after stopping 91 of 94 shots and posting a 0.99 GAA and .968 Sv% in wins over Grand Rapids on March 22 (30-of-31), Bakersfield on March 26 (37-of-37) and Texas on March 27 (24-of-26)...Reassigned to Fort Wayne on March 28 and finished the year in the ECHL...Started in one postseason contest for Fort Wayne, Game 5 of the Western Conference Finals on May 22 at Allen. **2014-15:** Missed the second half of the season after suffering a knee injury on Dec. 21 vs. Sudbury...Martin was first in the OHL in saves (990), second in minutes (1713), and fifth in both wins (15) and save percentage (.921) prior to his season-ending surgery...Honored as the CHL Goaltender of the Week for Oct. 28-Nov. 3 (3-0-0, 1.00 GAA, .969 Sv%)...Named to Team OHL for both games of the CHL Subway Series vs. the Russian National Junior Team on Nov. 13 and 17...One of 32 players to be named to the OHL roster and the lone representative from Mississauga...Was 3-0 in shootouts, stopping 8-of-9 attempts. **2013-14:** Led all Ontario Hockey League netminders in games played (64) and minutes (3562) in his third season with Mississauga...Finished fourth in the league in saves (1863)...Sported a 24-33-5 record with three shutouts en route to being named Mississauga's team MVP...Voted as the "Best Puck-Handling Goalie" and the second-best "Shutout Goalie" in the OHL Eastern Conference Coaches Poll...Named the Canadian Hockey League's Goaltender of the Week on Nov. 5 after posting a 3-0 record with one shutout and a 1.00 GAA...Started all four playoff games for Mississauga, compiling a 1-3 record, 3.99 GAA and .901 Sv%...Faced 64 shots and made 58 saves in Game 3 of the Eastern Conference Quarterfinals vs. Oshawa. **2012-13:** Appeared in 46 games for the Mississauga Steelheads of the Ontario Hockey League, posting a 17-21-0-4 record with a .906 save percentage...Led Mississauga goaltenders in games played and wins...Fashioned a nine-game winning streak from Sept. 28 to Nov. 2, which included a perfect 7-0-0 mark in the month of October...Went on to appear in two playoff contests for the Steelheads, making one start...Was rated by NHL Central Scouting as the fifth-best North American goaltender in its final rankings for the 2013 Draft. **2011-12:** Made his Ontario Hockey League debut with the Mississauga St. Michael's Majors, posting a 2-7-1 record in 15 games.



**NICOLAS MELOCHE**

**DEFENSEMAN – SHOOTS RIGHT**

**BORN: JULY 18, 1997 – LaSALLE, QUEBEC**

**6-3, 204 LBS**

**COLORADO'S THIRD SELECTION (SECOND ROUND, 40th OVERALL) IN 2015 NHL DRAFT**

**PLAYING RECORD**

SEASON	CLUB	LEAGUE	GP	REGULAR SEASON				PLAYOFFS				
				G	A	PTS	PIM	GP	G	A	PTS	PIM
2013-14	Baie-Comeau	QMJHL	54	6	19	25	47	22	0	8	8	8
2014-15	Baie-Comeau	QMJHL	44	10	24	34	99	12	4	6	10	22
2015-16	Baie-Comeau	QMJHL	25	8	8	16	54	-	-	-	-	-
	Gatineau	QMJHL	28	5	12	17	38	9	1	2	3	10
2016-17	Gatineau	QMJHL	26	7	14	21	38	-	-	-	-	-
	Charlottetown	QMJHL	35	9	17	26	35	13	3	4	7	30

**2016-17:** Finished second among QMJHL defensemen with 16 goals and ranked seventh in scoring with 47 points (16g/31) in 61 combined games between Gatineau and Charlottetown...Posted a +33 combined plus/minus rating, fifth among league defensemen, and finished fourth among blueliners with eight power-play goals...Spent the first half of the year with Gatineau, where he tallied 21 points (7g/14a) in 26 games...Traded to Charlottetown in a seven-player deal on Dec. 22, Meloche picked up 26 points (9g/17a) in 35 contests with the Islanders...Went on to register seven points (3g/4a) in 13 playoff contests, second among team defensemen...Named to Team QMJHL for the CIBC Canada Russia Series (games Nov. 15 & 17)...Signed an entry-level contract with the Avalanche on March 6. **2015-16:** Registered 33 points (13g/20a) and 92 penalty minutes in 53 combined games between the Baie-Comeau Drakkar and Gatineau Olympiques of the QMJHL...Began the season with Baie-Comeau and picked up 16 points (8g/8a) in 25 games...Played in two contests for Team

QMJHL in the Subway Super Series against Russia...Acquired by Gatineau on Dec. 21 and had 17 points (5g/12a) in 28 games with the Olympiques...Added three points (1g/2a) in nine QMJHL playoff games. **2014-15:** Accrued 34 points (10g/24a) in 44 games with the Baie-Comeau Drakkar in the QMJHL...His 10 goals led all Drakkar defensemen...Finished third on the team in penalty minutes (99)...Added 10 points (4g/6a) in 12 playoff games...Won a gold medal with Canada at the 2014 Ivan Hlinka Memorial Tournament where he registered an assist in five contests. **2013-14:** Was named to the QMJHL Rookie All-Star Team after collecting 25 points (6g/19a) in 54 games during his first season with Baie-Comeau...His 25 points ranked second among QMJHL rookie defensemen and set a Drakkar franchise record for scoring by a rookie defender...Added eight points (0g/8a) in 22 playoff games...Represented the QMJHL All-Stars at the 2014 Subway Super Series vs. Russia. **Other:** Selected 15th overall by Baie-Comeau in the 2013 QMJHL Entry Draft.



**CAM MORRISON**

**LEFT WING – SHOOTS LEFT**

**BORN: AUGUST 27, 1998 – AURORA, ONTARIO**

**6-2, 200 LBS**

**COLORADO'S SECOND SELECTION (SECOND ROUND, 40th OVERALL) IN 2016 NHL DRAFT**

**PLAYING RECORD**

SEASON	CLUB	LEAGUE	GP	REGULAR SEASON				PLAYOFFS				
				G	A	PTS	PIM	GP	G	A	PTS	PIM
2014-15	Aurora	OJHL	49	31	22	53	8	12	6	5	11	0
2015-16	Youngstown	USHL	60	34	32	66	42	-	-	-	-	-
2016-17	Notre Dame	Hockey East	40	12	12	24	12	-	-	-	-	-

**2016-17:** Tallied 24 points (12g/12a) in 40 games as a freshman at Notre Dame...His 24 points tied him for fifth on the team and seventh among Hockey East freshmen...Ranked fourth on the Fighting Irish in goals and shared the team lead with five power-play tallies...Made his collegiate debut on Oct. 7 against Arizona State, posting two assists...Scored twice in the NCAA Northeast Regional Final against UMass-Lowell on March 26, which included the game-tying goal at 14:43 of the third period...Netted the Irish's only goal in their Frozen Four matchup against Denver on April 6 in Chicago. **2015-16:** Named USHL Rookie of the Year after leading the Youngstown Phantoms and all first-year players in the league with 34 goals and 66 points in 60 games...His 32 assists finished third among USHL rookies...Finished tied

for first in the league with eight game-winning goals and also led the USHL with a +38 plus/minus rating...Earned USHL All-Rookie Team and First All-Star Team honors...Played and scored a goal in the USHL/NHL Top Prospects Game...Represented Team Canada at the 2016 IIHF Under-18 World Championship, where he tallied four points (1g/3a) in seven contests. **2014-15:** Spent the season with the Aurora Tigers of the Ontario Junior Hockey League, where he was named OJHL Rookie of the Year after recording 53 points (31g/22a) in 49 games...Added 11 points (6g/5a) in 12 playoff contests. **Other:** Selected No. 51 overall in the fourth round of the 2015 USHL Entry Draft by Youngstown...Picked 44th overall in the third round of the 2014 OHL Priority Selection by the North Bay Battalion.

**AVALANCHE SYSTEM**

# AVALANCHE SYSTEM



## JULIEN NANTEL

**CENTER – SHOOTS LEFT**

**BORN: SEPTEMBER 6, 1996 – LAVAL, QUEBEC**

**6-0, 193 LBS**

**COLORADO'S SEVENTH SELECTION (SEVENTH ROUND, 204th OVERALL) IN 2014 NHL DRAFT**

### PLAYING RECORD

SEASON	CLUB	LEAGUE	REGULAR SEASON					PLAYOFFS				
			GP	G	A	PTS	PIM	GP	G	A	PTS	PIM
2012-13	Laval-Montreal	QAAA	36	19	21	40	18	17	6	11	17	6
	Rouyn-Noranda	QMJHL	4	1	0	1	0	-	-	-	-	-
2013-14	Rouyn-Noranda	QMJHL	68	14	20	34	18	9	0	4	4	2
2014-15	Rouyn-Noranda	QMJHL	64	26	35	61	34	6	3	1	4	2
2015-16	Rouyn-Noranda	QMJHL	52	22	24	46	28	20	4	4	8	12
2016-17	San Antonio	AHL	59	5	3	8	10	-	-	-	-	-
	Colorado	ECHL	5	2	0	2	0	20	8	8	16	6

**2016-17:** Spent most of his first professional season with the San Antonio Rampage (AHL) while also helping the Colorado Eagles capture the 2017 Kelly Cup as ECHL champions...Totalled eight points (5g/3a) in 59 games for San Antonio and had two points (2g/0a) in five regular-season contests with Colorado... Re-joined the Eagles for the start of the playoffs and went on to skate in all 20 postseason contests for Colorado, finishing fourth on the team with 16 points (8g/8a)...Ranked second among all ECHL rookies in playoff points and was tied for first in goals... Notched five points (1g/4a) in four games of the Kelly Cup Final series against the South Carolina Stingrays, which tied for second on the team. **2015-16:** Finished sixth on the Rouyn-Noranda Huskies in scoring with 46 points (22g/24a) in 52 contests... Helped the Huskies win their first-ever QMJHL championship as one of the team's alternate captains...Had an even plus/minus rating in two games for Team QMJHL in the Subway Super Series against Russia on Nov. 17-19...Missed 14 contests with an injury, suffered Feb. 4 vs. Chicoutimi...Signed a three-year, entry-level contract with the Avalanche on March 8...Played in the final four games of the regular season after returning to the lineup on March 10 vs. Victoriaville...Recorded eight points (4g/4a) and 12 PIM in 20 President's Cup playoff games...Played in all five games with Rouyn-Noranda at the Memorial Cup, registering two goals...

Scored in the Memorial Cup Final against the London Knights (OHL) on May 29. **2014-15:** Finished fourth on the Rouyn-Noranda Huskies with 61 points (26g/35a) in 64 matches... Scored the opening goal of the QMJHL season on Sept. 10 at the Val-d'Or Foreurs...Added four points (3g/1a) in six postseason contests. **2013-14:** Appeared in all 68 games for Rouyn-Noranda during his first full season in the QMJHL...Recorded 34 points (14g/20a), second among team rookies...Went on to appear in nine playoff games for the Huskies, tallying four points (0g/4a). **2012-13:** Made his QMJHL debut, appearing in four regular-season games with Rouyn-Noranda...Spent most of the season with Laval-Montreal Rousseau Royal (QMAAA), tallying 40 points (19g/21a) while serving as one of the team's assistant captains... Went on to collect 17 points (6g/11) in 17 playoff contests, earning most valuable player honors and propelling his team to the 2013 Telus Cup...Added 10 points (5g/5a) at the Midget AAA national championship, including the game-winning goal in the bronze-medal game...Was one of three midget players on Team Quebec's fourth-place squad at the 2013 World Under-17 Hockey Challenge. **Other:** Rated No. 51 among North American skaters on NHL Central Scouting's final rankings for the 2014 draft... Selected in the second round (No. 30 overall) by Rouyn-Noranda in the 2012 QMJHL Draft.



## GUSTAV OLHAVER

CENTER – SHOOTS LEFT

BORN: JULY 3, 1997 - ANGELHOLM, SWEDEN

6-6, 225 LBS

COLORADO'S SEVENTH CHOICE (SEVENTH ROUND, 191st OVERALL) IN 2015 NHL DRAFT

### PLAYING RECORD

SEASON	CLUB	LEAGUE	REGULAR SEASON					PLAYOFFS				
			GP	G	A	PTS	PIM	GP	G	A	PTS	PIM
2012-13	Rogle U18	Sweden U18	4	0	1	1	0	-	-	-	-	-
2013-14	Rogle Jr.	Sweden Jr.	5	1	0	1	2	-	-	-	-	-
2014-15	Rogle U18	Sweden U18	37	19	8	27	8	-	-	-	-	-
	Rogle U18	Sweden U18	18	14	11	25	8	-	-	-	-	-
2015-16	Rogle Jr.	Sweden Jr.	41	6	6	12	10	6	0	0	0	2
	Seattle	WHL	31	2	3	5	17	-	-	-	-	-
2016-17	Swift Current	WHL	20	1	2	3	2	-	-	-	-	-
	Rogle Jr.	Sweden Jr.	36	15	23	38	41	3	1	0	1	0
	Rogle	Sweden	10	0	1	1	0	-	-	-	-	-
	Helsingborgs	Sweden-2	1	1	0	0	0	-	-	-	-	-

**2016-17:** Returned to his native Sweden, spending most of the year with Rogle Jr. while also seeing time with Rogle in Sweden's highest division (Swedish Hockey League)...Finished second on Rogle Jr. (SuperElit) with 38 points (15g/23a) in 36 games and shared the club goal-scoring lead with 15...Also tied for the team lead with a +7 plus/minus rating...Added one goal in three postseason contests for Rogle Jr...In 10 games for Rogle's top club, Olhaver tallied one assist. **2015-16:** Split his first season in North America between the Western Hockey League's Seattle Thunderbirds and Swift Current Broncos...Tallied eight points (3g/5a) in 51 combined WHL games...Recorded five points (2g/3a) in 31 games with Seattle and three points (1g/2a) in 20 contests with Swift Current...Released from Seattle on Dec. 27

and claimed on waivers by Swift Current the following day...Made his Swift Current debut on Dec. 29 vs. Prince Albert. **2014-15:** Scored 12 points (6g/6a) in 41 contests with Rogle BK Jr. in Sweden's SuperElit league...Also appeared in six playoff games for Rogle Jr...Dressed in 18 games for Rogle U-18, notching 25 points (14g/11a). **2013-14:** Picked up a goal in five contests with Rogle BK Jr...Skated in 37 games for Rogle U-18, tallying 19 goals and 27 points. **2012-13:** Collected an assist in four games played with Rogle BK J18 in Sweden's J18 Elit league...Scored 41 points (17g/24a) in 27 contests with Rogle BK's Under-16 team in Sweden's under-16 Elit league. **Other:** Drafted in the first round (44th overall) by the Seattle Thunderbirds in the 2015 CHL Import Draft.

# AVALANCHE SYSTEM



## MAXIMILIAN PAJPACH

GOALTENDER – CATCHES LEFT

BORN: JANUARY 4, 1996 – POPRAD, SLOVAKIA

6-0, 207 LBS

COLORADO'S SIXTH SELECTION (SIXTH ROUND, 174th OVERALL) IN 2014 DRAFT

### PLAYING RECORD

SEASON	CLUB	LGE	REGULAR SEASON								PLAYOFFS						
			GP	W	L	T	MNS	GA	SO	GAA	GP	W	L	MNS	GA	SO	GAA
2010-11	Poprad U-18	Swk-U18	1	-	-	-	50	1	0	1.19	-	-	-	-	-	-	-
2011-12	Poprad U-18	Swk-U18	34	-	-	-	1760	128	1	4.36	-	-	-	-	-	-	
2012-13	Poprad U-18	Swk-U18	37	-	-	-	2049	105	4	3.07	3	-	-	182	10	0	3.30
	Poprad Jr.	Slovak-Jr.	1	-	-	-	19	0	0	0.00	-	-	-	-	-	-	
2013-14	Slovakia U-20	Slovakia	2	-	-	-	93	11	0	7.06	-	-	-	-	-	-	
	Slovakia U-18	Slovak-2	14	-	-	-	736	53	0	4.32	-	-	-	-	-	-	
	Poprad U-18	Swk-U18	-	-	-	-	-	-	-	-	2	-	-	120	4	0	2.00
	Poprad Jr.	Slovak-Jr.	2	-	-	-	120	5	0	2.50	3	-	-	185	12	0	3.89
2014-15																	
2015-16	Tappara Jr.	Finland Jr.	22	-	-	-	1112	70	-	3.77	-	-	-	-	-	-	
2016-17	Poprad Jr.	Slovakia Jr.	4	-	-	-	229	13	0	3.41	-	-	-	-	-	-	
	Martin B	Slovakia-2	5	-	-	-	145	17	0	7.05	-	-	-	-	-	-	
	Poprad	Slovakia	9	-	-	-	370	26	0	4.22	1	-	-	14	0	0.00	

**2016-17:** Returned to his native Slovakia after spending the 2015-16 campaign in Finland...Appeared in nine regular-season games for Poprad in Slovakia's top professional league, posting a 4.22 GAA...Also played four games for Poprad Jr. and five contests for Martin B in Slovakia second league...Made one relief appearance for Poprad during the postseason. **2015-16:** Appeared in 22 games with Tappara's under-20 team in Finland and finished the year with a 3.77 goals-against average and .874 save percentage. **2014-15:** Missed the entire season due to a knee injury. **2013-14:** Spent most of the season with Slovakia's Under-18 team where he had a 4.32 GAA and .867 Sv% in 14 games...Also played two

games for the Slovakia Under-20 team...Appeared in two playoff contests with Poprad U18...Started three games at the 2013 Ivan Hlinka Memorial Tournament with the Slovakia's Under-18 club. **2012-13:** Played in 37 games with HK SKP Poprad U18 and recorded a 3.07 GAA...Played in three games for Slovakia at World Under-17 Hockey Challenge. **2011-12:** Registered a 4.36 GAA and .881 Sv% in 34 games with HK SKP Poprad U18. **Other:** NHL Central Scouting rated him as the ninth best European goalie in the 2014 draft...Was the only Slovakian selected in the 2014 NHL Draft. **Personal:** Last name is pronounced PIGH-PAHKH.



## REID PETRYK

**CENTER – SHOOTS RIGHT**

**BORN: FEBRUARY 2, 1993 – EDMONTON, ALBERTA**

**6-1, 205 LBS**

**SIGNED BY COLORADO AS A FREE AGENT, JULY 1, 2016**

### PLAYING RECORD

SEASON	CLUB	LEAGUE	REGULAR SEASON					PLAYOFFS				
			GP	G	A	PTS	PIM	GP	G	A	PTS	PIM
2009-10	Medicine Hat	WHL	45	1	6	7	4	-	-	-	-	-
2010-11	Medicine Hat	WHL	68	13	5	18	34	15	1	3	4	8
2011-12	Medicine Hat	WHL	43	7	12	19	56	-	-	-	-	-
	Everett	WHL	32	11	9	20	34	4	0	1	1	0
2012-13	Everett	WHL	70	16	24	40	61	6	3	2	5	4
	Lake Erie	AHL	2	0	0	0	2	-	-	-	-	-
2013-14	Everett	WHL	1	0	0	0	5	-	-	-	-	-
	Edmonton	WHL	62	17	39	56	51	17	2	7	9	16
2014-15	Lake Erie	AHL	35	4	9	13	13	-	-	-	-	-
	Fort Wayne	ECHL	26	0	5	5	6	-	-	-	-	-
2015-16	San Antonio	AHL	72	15	22	37	34	-	-	-	-	-
2016-17	San Antonio	AHL	45	10	5	15	15	-	-	-	-	-

**2016-17:** Missed the first two months of the season due to a foot injury he suffered during the Avalanche's training camp...Made his 2016-17 debut for San Antonio (AHL) on Dec. 16 and went on to record 15 points (10g/5a) in 45 games for the Rampage. **2015-16:** Spent the entire season with the San Antonio Rampage, reording 37 points (15g/22a) in 72 games...Finished tied for third on the team in goals and was sixth in points...Attended the Avalanche's training camp on an AHL contract. **2014-15:** Split the 2014-15 campaign between the AHL's Lake Erie Monsters and ECHL's Fort Wayne Komets. **2013-14:** Capped off his junior career

by helping the Edmonton Oil Kings win the 2014 Memorial Cup... Began the season with Everett, appearing in one game before joining the Oil Kings...Recorded 56 points (17g/39a) in 62 regular-season games for Edmonton and added nine points (2g/7a) in 17 WHL playoff contests...Had four points (2g/2a) in five games at the 2014 Memorial Cup tournament in London, Ontario. **Other:** Played five years in the Western Hockey League with Medicine Hat, Everett and Edmonton...Made his pro debut with the Lake Erie Monsters (AHL) at the end of the 2012-13 campaign.



## IGOR SHVYREV

**CENTER – SHOOTS LEFT**

**BORN: JULY 10, 1998 – MAGNITOGORSK, RUSSIA**

**6-1, 191 LBS**

**COLORADO'S FIFTH SELECTION (FIFTH ROUND, 125th OVERALL) IN 2017 NHL DRAFT**

### PLAYING RECORD

SEASON	CLUB	LEAGUE	REGULAR SEASON					PLAYOFFS				
			GP	G	A	PTS	PIM	GP	G	A	PTS	PIM
2015-16	Magnitogorsk	KHL	1	0	0	0	0	-	-	-	-	-
	Magnitogorsk Jr.	Russian Jr.	44	12	26	38	40	8	1	4	5	4
2016-17	Magnitogorsk	KHL	10	0	0	0	2	-	-	-	-	-
	Magnitogorsk Jr.	Russian Jr.	40	21	49	70	26	5	2	1	3	4

**2016-17:** Split the season between Metallurg Magnitogorsk (KHL) and their junior team, Stalnye Lisy Magnitogorsk...Appeared in 10 games for Magnitogorsk...Scored 70 points (21g/49a) in 40 contests with Magnitogorsk Jr...Added three points (2g/1a) in five playoff matchups. **2015-16:** Tallied 38 points (12g/26a) in 44 games with Magnitogorsk Jr...Also appeared in one KHL game

with Magnitogorsk...Tallied five points (1g/4a) in eight postseason contests with Magnitogorsk Jr. **Other:** Won a bronze medal with Russia at the 2015 Ivan Hlinka Memorial tournament, where he accrued five points (5a)...Played for Metallurg Magnitogorsk U17 squad in the Russia U17 Finals.

# AVALANCHE SYSTEM



## DUNCAN SIEMENS

DEFENSEMAN – SHOOTS LEFT

BORN: SEPTEMBER 7, 1993 – EDMONTON, ALBERTA

6-3, 210 LBS

COLORADO'S SECOND SELECTION (FIRST ROUND, 11th OVERALL) IN 2011 ENTRY DRAFT

### PLAYING RECORD

SEASON	CLUB	LEAGUE	REGULAR SEASON					PLAYOFFS				
			GP	G	A	PTS	PIM	GP	G	A	PTS	PIM
2008-09	Saskatoon	WHL	2	0	1	1	2	-	-	-	-	-
2009-10	Saskatoon	WHL	57	3	17	20	89	7	0	0	0	11
2010-11	Saskatoon	WHL	72	5	38	43	121	10	1	3	4	15
2011-12	Saskatoon	WHL	57	6	22	28	91	4	1	1	2	10
	Lake Erie	AHL	3	0	0	0	2	-	-	-	-	-
2012-13	Saskatoon	WHL	70	3	29	32	109	4	0	1	1	2
2013-14	Lake Erie	AHL	46	1	3	4	45	-	-	-	-	-
2014-15	Lake Erie	AHL	54	0	6	6	57	-	-	-	-	-
	Colorado	NHL	1	0	0	0	0	-	-	-	-	-
2015-16	San Antonio	AHL	53	1	6	7	90	-	-	-	-	-
2016-17	San Antonio	AHL	73	2	5	7	100	-	-	-	-	-
	Colorado	NHL	3	0	0	0	2	-	-	-	-	-
<b>NHL TOTALS</b>			<b>4</b>	<b>0</b>	<b>0</b>	<b>0</b>	<b>2</b>	-	-	-	-	-

**2016-17:** Finished second on the San Antonio Rampage (AHL) with 73 games played, tallying seven points (2g/5a)...Led the club with 100 penalty minutes...Also appeared in three games for the Avalanche in April (0g/0a)...Was recalled by Colorado on April 3 and reassigned to San Antonio on April 9. **2015-16:** Registered seven points (1g/6a) and 90 penalty minutes in 53 games with the San Antonio Rampage...Missed six games with a hand injury (Dec. 9-20)...Suffered a spine injury on Feb. 8 at Charlotte and went on to miss 16 games...Returned to the lineup on March 20 at Grand Rapids and played in 10 of the final 11 contests of the year. **2014-15:** Made his NHL debut for the Avalanche in the season finale on April 11 vs. Chicago...Was recalled by Colorado on April 10 and reassigned to Lake Erie (AHL) following the game...Appeared in 54 games during his second season with the Monsters, tallying six points (0g/6a) and 57 penalty minutes...Missed 14 games with an upper-body injury suffered on Jan. 18 at Iowa. **2013-14:** Spent his first full professional season with Lake Erie, tallying four points (1g/3a) in 46 games...Missed 28 games due to injury. **2012-13:** Recorded 32 points (3g/29a) with a +31 plus/minus rating and 109 penalty minutes in 70 games for the Saskatoon Blades (WHL)...Siemens, who finished second on the Blades in plus/minus, posted a +41 mark over his final 51 contests after starting the year -10 through 19 games...He was +23 in the month of February...Ranked second on the Blades in PIM and his 32 points finished third among team defensemen...Added one assist in four playoff contests...Went on to appear in four games at the 2013

Memorial Cup tournament held in Saskatoon, tallying one assist.

**2011-12:** Served as team captain in his third full season with the Saskatoon Blades of the Western Hockey League...Recorded 28 points (6g/22a) with 91 penalty minutes in 57 games...Ranked fourth on the club in plus/minus (+12) and fifth in penalty minutes...Missed a month of action due to a head injury suffered on Feb. 4 vs. Medicine Hat...Appeared in four playoff games for the Blades, recording two points (1g/1a)...Joined the Lake Erie Monsters (AHL) after Saskatoon was eliminated and made his professional debut on March 31 at Texas...Dressed in three games for Lake Erie. **2010-11:** Appeared in all 72 games for the Saskatoon Blades as a 17-year-old...Tallied 43 points (5g/38a) with a +40 plus/minus rating and 121 penalty minutes...Only Stefan Elliott (81) had more points among Blades defensemen...Ranked fourth on the team in PIM and was fifth in plus/minus...Went on to collect four points (1g/3a) in 10 playoff games...Participated in the CHL Top Prospects Game on Jan. 19 in Toronto...Was rated by NHL Central Scouting as the fourth-best North American defenseman in its final rankings for the 2011 Entry Draft...Was tabbed as the 10th best North American skater overall. **2009-10:** Appeared in 57 games for Saskatoon as a 16-year-old, recording 20 points (3g/17a) and 89 PIM...Helped Canada to the gold medal at the 2010 Under-18 Ivan Hlinka Memorial with three points (1g/2a) in five games. **Personal:** Duncan's father, Errol, played football in the Edmonton Eskimos system in the Canadian Football League.



## DENIS SMIRNOV

**RIGHT WING – SHOOTS LEFT**

**BORN: AUGUST 12, 1997 – MOSCOW, RUSSIA**

**5-8, 185 LBS**

**COLORADO'S SIXTH SELECTION (SIXTH ROUND, 156th OVERALL) IN 2017 NHL DRAFT**

### PLAYING RECORD

SEASON	CLUB	LEAGUE	GP	REGULAR SEASON				PLAYOFFS				
				G	A	PTS	PIM	GP	G	A	PTS	PIM
2013-14	Indiana	USHL	47	15	26	41	22	12	3	2	5	2
2014-15	Fargo	USHL	53	18	22	40	28	-	-	-	-	-
2015-16	Fargo	USHL	60	29	32	61	37	-	-	-	-	-
2016-17	Penn State	Big Ten	39	19	28	47	18	-	-	-	-	-

**2016-17:** Led the entire nation in freshmen scoring with 47 points (19g/28a) in 39 games during his first year at Penn State...Ranked first on the Nittany Lions in assists and points, both of which were single-season school records, while his 19 goals set a school record for a freshman...Was named to the Big Ten All-Freshman Team and was an honorable mention all-conference selection...His 28 assists also paced all NCAA freshmen...Compiled a program-best 10-game point streak to open his college career, Oct. 6 to Nov. 11...Was voted the team's Most Valuable Player and Freshman of the Year after helping the Nittany Lions win the Big 10 tournament and advance to the NCAA Midwest Regional Final. **2015-16:** Was named to the All-USHL

Second Team after leading the Fargo Force and tying for fifth in the league with 61 points (29g/32a) in 60 games...Led the USHL with five short-handed goals...Equalled the USHL single-game record with four goals on Feb. 26 vs. Lincoln. **2014-15:** Led all Fargo skaters with 40 points (18g/22a) in 53 contests...Participated in the 2015 USHL/NHL Top Prospects Game on Jan. 13. **2013-14:** Was named to the USHL All-Rookie Team as a member of the Indiana Ice...Ranked fourth among USHL rookies in scoring with 41 points (15g/26a) in 47 contests...Added five points (3g/2a) in 12 postseason contests to help Indiana win the Clark Cup as USHL champions.



## CONOR TIMMINS

**DEFENSEMAN – SHOOTS RIGHT**

**BORN: SEPTEMBER 18, 1998 – ST. CATHARINES, ONTARIO**

**6-2, 184 LBS**

**COLORADO'S SECOND SELECTION (SECOND ROUND, 32nd OVERALL) IN 2017 NHL DRAFT**

### PLAYING RECORD

SEASON	CLUB	LEAGUE	GP	REGULAR SEASON				PLAYOFFS				
				G	A	PTS	PIM	GP	G	A	PTS	PIM
2015-16	Sault Ste. Marie	OHL	60	4	9	13	20	12	0	1	1	6
2016-17	Sault Ste. Marie	OHL	67	7	54	61	69	11	1	7	8	10

**2016-17:** Led all Sault Ste. Marie defensemen and tied for fourth among OHL blueliners with 61 points (7g/54a) in 67 games for the Greyhounds...His 54 assists and +53 plus/minus rating were both team highs and ranked third and fourth, respectively, among OHL defensemen...Finished fifth on the club in points...Tallied an additional eight points (1g/7a) in 11 playoff games, sharing the team lead in postseason assists...His eight points led all team defensemen during the playoffs. **2015-16:** Appeared in 60

games during his first season with Sault Ste. Marie and recorded 13 points (4g/9a)...Lead the Greyhounds with a +27 plus-minus rating, which ranked third among OHL rookies...Added one assist during the Greyhounds' 12-game postseason. **Other:** Rated as the No. 18 North American skater in NHL Central Scouting's final rankings for the 2017 draft...Selected No. 79 overall in the OHL Priority Selection...Won OMHA Silver Medal in 2014.

**AVALANCHE SYSTEM**



# AVALANCHE SYSTEM



## DOMINIC TONINATO

**CENTER – SHOOTS LEFT**

**BORN: MARCH 9, 1994 – DULUTH, MINNESOTA**

**6-2, 200 LBS**

**SIGNED BY COLORADO AS A FREE AGENT, AUGUST 16, 2017**

### PLAYING RECORD

SEASON	CLUB	LEAGUE	GP	REGULAR SEASON					PLAYOFFS				
				G	A	PTS	PIM	GP	G	A	PTS	PIM	
2012-13	Fargo	USHL	64	29	41	70	50	12	3	3	6	6	
2013-14	Minnesota Duluth	NCHC	35	7	8	15	51	-	-	-	-	-	
2014-15	Minnesota Duluth	NCHC	34	16	10	26	58	-	-	-	-	-	
2015-16	Minnesota Duluth	NCHC	40	15	6	21	36	-	-	-	-	-	
2016-17	Minnesota Duluth	NCHC	42	16	13	29	30	-	-	-	-	-	

Signed a two-year contract with the Avalanche on Aug. 16, 2017 after he became a free agent on Aug. 15, 2017. **2016-17:** Wrapped up a four-year career with the University of Minnesota Duluth in 2016-17, serving as team captain during his senior season...Registered 29 points (16g/13a) in 42 games and finished with a team-high +25 plus/minus rating, helping the Bulldogs capture their first-ever National Collegiate Hockey Conference title and advance to the NCAA Frozen Four championship game... Was selected to the NCHC All-Tournament Team and named the league's best defensive forward, finishing with 29 blocked shots. **2015-16:** Shared the team lead with 15 goals and finished fourth in points with 21 (15g/6a) in 40 games as a junior. **2014-15:** Led the Bulldogs with 16 goals in 34 games as a sophomore...Finished

second on the team in points with 26 (16g/10a). **2013-14:** Tallied 15 points (7g/8a) in 35 games as a freshman at Minnesota Duluth. **2012-13:** Shared the team lead with 70 points (29g/41a) in 64 outings for the Fargo Force, earning USHL Second All-Star Team honors...Added six points (3g/3a) during a 13-game playoff run in which the Force advanced to the Clark Cup Finals. **Other:** Was a fifth-round selection (126th overall) of the Toronto Maple Leafs in the 2012 NHL Draft...Joined the Fargo Force following three seasons with Duluth East High School and notched one point (1g/0a) in four contests in 2011-12...Was named a Mr. Hockey Award finalist in 2012 and was the first Minnesota prep player to be selected in the NHL Draft that year.



## TRENT VOGELHUBER

**RIGHT WING – SHOOTS RIGHT**

**BORN: JULY 13, 1988 – DUBLIN, OHIO**

**6-2, 185 LBS**

**SIGNED BY COLORADO AS A FREE AGENT, JULY 1, 2016**

### PLAYING RECORD

SEASON	CLUB	LEAGUE	GP	REGULAR SEASON					PLAYOFFS				
				G	A	PTS	PIM	GP	G	A	PTS	PIM	
2008-09	Miami Univ. (Ohio)	CCHA	29	2	2	4	22	-	-	-	-	-	
2009-10	Miami Univ. (Ohio)	CCHA	42	8	4	12	30	-	-	-	-	-	
2010-11	Miami Univ. (Ohio)	CCHA	39	7	14	21	16	-	-	-	-	-	
2011-12	Miami Univ. (Ohio)	CCHA	39	4	10	14	55	-	-	-	-	-	
	Springfield	AHL	2	0	0	0	4	-	-	-	-	-	
2012-13	Evansville	ECHL	34	6	10	16	20	-	-	-	-	-	
	Springfield	AHL	27	4	3	7	14	8	2	0	2	0	
2013-14	Springfield	AHL	30	1	8	9	19	1	0	1	1	0	
2014-15	Springfield	AHL	64	8	8	16	55	-	-	-	-	-	
2015-16	Lake Erie	AHL	70	11	16	27	65	17	2	5	7	8	
2016-17	San Antonio	AHL	15	0	2	2	8	-	-	-	-	-	

**2016-17:** Registered two assists in 15 games for San Antonio (AHL) before suffering a season-ending knee injury on Dec. 7. **2015-16:** Helped the Lake Erie Monsters capture the 2016 Calder Cup as American Hockey League champions...Tallied 27 points (11g/16a) in 70 regular-season games and added seven points (2g/5a) in 17 playoff contests...Shared the team lead with three short-handed goals...Was +13 during the regular season and +6 during the postseason...Signed as a free agent with the Monsters on June 29, 2015. **2014-15:** Collected eight goals and eight assists in 64 games for Springfield (AHL)...Signed with Springfield on June 10, 2014. **2013-14:** Skated in 30 games for the Springfield Falcons (AHL), recording nine points (1g/8a)...

Also dressed in one playoff game (0g/1a). **2012-13:** Split the season between Springfield (AHL) and Evansville (ECHL). **Other:** Selected by Columbus in the seventh round (211th overall) of the 2007 NHL Entry Draft...Prior to turning pro, spent four seasons at Miami (Ohio) University...Tallied 21 goals, 51 points, 123 penalty minutes and a +17 rating in 149 NCAA games played...Helped the RedHawks claim the 2009-10 CCHA regular season championship and 2010-11 CCHA tournament championship...Made his professional debut at the end of his collegiate career in 2011-12, appearing in two games for Springfield (AHL)...Posted one assist in two USHL appearances for the Des Moines Buccaneers during the 2007-08 season.



**DAVID WARSOFSKY**

**DEFENSEMAN – SHOOTS LEFT**  
**BORN: MAY 30, 1990 – MARSHFIELD, MASSACHUSETTS**  
**5-9, 170 LBS**  
**SIGNED BY COLORADO AS A FREE AGENT, JULY 1, 2017**

**PLAYING RECORD**


SEASON	CLUB	LEAGUE	REGULAR SEASON					PLAYOFFS				
			GP	G	A	PTS	PIM	GP	G	A	PTS	PIM
2007-08	U.S. NTDP	U-18	41	5	29	34	26	-	-	-	-	-
	U.S. NTDP	NAHL	15	4	2	6	8	-	-	-	-	-
2008-09	Boston University	Hockey East	45	3	20	23	28	-	-	-	-	-
	Boston University	Hockey East	34	12	11	23	48	-	-	-	-	-
2010-11	United States	WJC	7	0	2	2	6	-	-	-	-	-
	Boston University	Hockey East	34	7	15	22	46	-	-	-	-	-
	Providence	AHL	10	0	3	3	6	-	-	-	-	-
2011-12	Providence	AHL	66	5	24	29	18	-	-	-	-	-
2012-13	Providence	AHL	58	3	13	16	17	12	0	3	3	0
2013-14	Providence	AHL	56	6	26	32	11	12	2	7	9	2
	<b>Boston</b>	<b>NHL</b>	<b>6</b>	<b>1</b>	<b>1</b>	<b>2</b>	<b>0</b>	-	-	-	-	-
2014-15	Providence	AHL	40	4	11	15	20	5	0	1	1	0
	<b>Boston</b>	<b>NHL</b>	<b>4</b>	<b>0</b>	<b>1</b>	<b>1</b>	<b>0</b>	-	-	-	-	-
2015-16	Wilkes-Barre	AHL	17	2	4	6	6	-	-	-	-	-
	<b>Pittsburgh</b>	<b>NHL</b>	<b>12</b>	<b>1</b>	<b>0</b>	<b>1</b>	<b>0</b>	-	-	-	-	-
	<b>New Jersey</b>	<b>NHL</b>	<b>10</b>	<b>0</b>	<b>1</b>	<b>1</b>	<b>2</b>	-	-	-	-	-
	United States	WC	10	1	4	5	2	-	-	-	-	-
2016-17	Wilkes-Barre	AHL	58	16	31	47	32	5	3	3	6	0
	<b>Pittsburgh</b>	<b>NHL</b>	<b>7</b>	<b>0</b>	<b>1</b>	<b>1</b>	<b>6</b>	-	-	-	-	-
<b>NHL TOTALS</b>			<b>39</b>	<b>2</b>	<b>4</b>	<b>6</b>	<b>8</b>	-	-	-	-	-

**2016-17:** Spent the majority of the 2016-17 campaign with the AHL's Wilkes-Barre/Scranton Penguins, where he led all team defensemen with 47 points (16g/31a) in 58 contests...His 16 goals tied him for third among AHL defensemen, while his 47 points ranked seventh...Led all league blueliners in shots (220), was second in plus/minus (+30-tied) and finished fourth in power-play goals (9-tied)...Also skated in seven games with Pittsburgh, notching one assist...Was recalled by the Penguins on Oct. 21 and played in four games before being reassigned on Nov. 7...Recalled again on Jan. 11, Warsofsky dressed in two games for the Pens before being reassigned on Jan. 27...Was recalled for the third and final time on March 25 and picked up an assist on March 26 vs. Philadelphia...Reassigned to Wilkes-Barre on March 30...Was selected to the 2017 AHL All-Star Classic...Named the AHL's Player of the Week for the period ending Jan. 9 after tallying seven points (2g/4a) and a +6 plus/minus rating in four games. **2015-16:** Spent the majority of the year with the Penguins and their AHL affiliate before being claimed off waivers by New Jersey on Feb. 29...Skated in 12 games for the Penguins, tallying one goal (1g/0a)...Went on to dress in 10 contests for the Devils, posting one assist (0g/1a)...Also saw action in 17 games for Wilkes-Barre/Scranton (AHL), notching six points (2g/4a)...Reached 100 career AHL points on Nov. 13 vs. Hershey...Recalled to Pittsburgh on Nov. 19 and remained in the NHL until he was returned to WBS on a conditioning stint on Feb. 21...Signed a one-year contract with Pittsburgh prior to the season on July 1, 2015...Following the 2015-16 campaign, Warsofsky represented the United States at the 2016 IIHF World Championship in Russia...Recorded five points (1g/4a) in 10 tournament games, tied for second among USA defensemen. **2014-15:** Signed a one-year extension with Boston on July 24, 2014 and spent most of the year with Providence (AHL) while also playing four NHL games with the Bruins...Was recalled by Boston on Oct. 29 and reassigned on Dec. 10...Appeared in five AHL playoff contests,

notching one assist. **2013-14:** Led all Providence defensemen in points (32) and assists (26)...Was recalled by Boston for the first time on Dec. 18 and made his NHL debut on Dec. 19 at Buffalo...Scored his first NHL goal on Dec. 28 at Ottawa...Reassigned to Providence after four games on Dec. 29, Warsofsky would be recalled by Boston again in February for two more games, where he added his first NHL assist on Feb. 8 vs. Ottawa...Went on to lead all Providence defensemen in postseason scoring with nine points (2g/7a) in 12 Calder Cup Playoff games. **2012-13:** Spent his second full season in Providence, notching 16 points (3g/13a) in 58 regular-season games and three points (0g/3a) in 12 playoff contests. **2011-12:** In his first full professional season he led all Providence Bruins defensemen with 29 points (5g/24a) in 66 games...Paced the team in power play assists (18). **2010-11:** Served as an alternate captain as a junior at Boston University and was named to the Hockey East Second All-Star Team...Joined Providence after the conclusion of his NCAA season and recorded three assists (0g/3a) in 10 games. **2009-10:** Won a gold medal for the United States at the 2010 IIHF World Junior Championship in Saskatchewan...Notched two assists (0g/2a) in seven games during the tournament...Finished second among Boston University defensemen in goals (12) and was third in points (23)...Led all NCAA defensemen with four short-handed goals, which also tied him for first nationally among all skaters. **2008-09:** Was a member of Boston University's NCAA championship team as a freshman...Led all Hockey East rookie defensemen in scoring with 23 points (3g/20a)...Had an assist and was +2 in the NCAA title game against Miami (Ohio) on April 11 in Washington, D.C. **Other:** Was selected by St. Louis in the fourth round (95th overall) of the 2008 NHL Entry Draft...His rights were traded to Boston on June 26, 2010 in exchange for Vladimir Sobotka...Recorded the most assists (7) and points (7) by a defenseman at the 2008 IIHF Under-18 World Championship while wearing the "C" for the United States.

**AVALANCHE SYSTEM**

# AVALANCHE SYSTEM



## ADAM WERNER

GOALTENDER – CATCHES LEFT

BORN: MAY 2, 1997 – MARIESTAD, SWEDEN

6-5, 198 LBS

COLORADO'S FOURTH SELECTION (FIFTH ROUND, 131st OVERALL) IN 2016 NHL DRAFT

### PLAYING RECORD

SEASON	CLUB	LGE	REGULAR SEASON								PLAYOFFS						
			GP	W	L	T	MNS	GA	SO	AVG	GP	W	L	MNS	GA	SO	AVG
2012-13	Mariestads U18	Swe-U18	10	8	1	0	562	22	0	2.35	-	-	-	-	-	-	-
2013-14	Farjestad U18	Swe-U18	30	19	11	0	1749	64	4	2.19	4	2	2	242	10	0	2.48
	Farjestad Jr.	Swe-Jr.	9	6	3	0	527	26	1	2.96	-	-	-	-	-	-	-
2014-15	Farjestad U18	Swe-U18	1	0	1	0	60	4	0	4.00	-	-	-	-	-	-	-
	Farjestad Jr.	Swe-Jr.	28	15	13	0	1692	85	2	3.01	6	3	3	357	20	0	3.36
2015-16	Farjestad	Sweden	1	0	0	0	3	0	0	0.00	-	-	-	-	-	-	-
	Farjestad Jr.	Swe-Jr.	30	20	10	0	1783	74	3	2.49	5	2	3	306	13	1	2.55
	Koping HC	Swe-3	1	0	1	0	65	2	0	1.85	-	-	-	-	-	-	-
2016-17	Forshaga IF	Swe-3	2	1	1	0	119	5	0	2.53	-	-	-	-	-	-	-
	Bjorkloven	Sweden	25	12	13	0	1471	73	2	2.98	-	-	-	-	-	-	-
	Farjestad Jr.	Swe-Jr.	-	-	-	-	-	-	-	-	1	0	1	58	3	0	3.08
	Sweden	WJC	-	-	-	-	-	-	-	-	-	-	-	-	-	-	-

**2016-17:** Saw action in 25 regular-season games for Bjorkloven in Sweden's Allsvenskan, posting a 12-13-0 record with a 2.98 goals-against average and two shutouts...Joined Farjestad Jr. for their playoffs and appeared in one postseason contest... Was selected to Sweden's roster for the 2017 IIHF World Junior Championship but did not appear in a game during the tournament. **2015-16:** Played in 30 games with Farjestad's junior team (under-20), posting a 20-10 record with a 2.49 goals-against average and .916 save percentage...Added a 2-3 record, 2.55 GAA and .924 Sv% in five playoff contests...Also appeared in two games with Forshaga and one with Koping in Sweden's Hockeyettan league. **2014-15:** Fashioned a 15-13 record with a .906 Sv% in 28 games with Farjestad's junior club...Went 3-3 with a 3.36 GAA and .899 Sv% in six postseason outings...

Appeared in one SHL contests with Farjestad's pro team and also played in one game with the club's under-18 squad...Played in two games with Sweden's under-18 team at the Ivan Hlinka Memorial Tournament...Was a member of Team Sweden at the IIHF Under-18 World Championship but did not see any game action. **2013-14:** Played in 30 total games with Farjestad's under-18 squad, going 19-11 with a 2.19 GAA...Had the best GAA (1.53) and Sv% (.937) in the West during Elite league play...Went 2-2 with a 2.48 GAA and .881 Sv% in four postseason contests...Appeared in nine games with Farjestad's junior squad, registering a 6-3 mark with a 2.96 GAA...Played in one game at the Ivan Hlinka Memorial Tournament with Sweden's under-18 squad. **2012-13:** Played 10 games with Mariestad's under-18 squad, posting an 8-1 record with a 2.35 GAA and .913 Sv%.



Cale Makar was selected fourth overall by the Avalanche in the first round of the 2017 NHL Draft

**AVALANCHE SYSTEM**



# MINOR LEAGUE AFFILIATES





## SAN ANTONIO RAMPAGE

One AT&T Center  
 San Antonio, TX 78219  
 (210) 444-5554  
[www.sarampage.com](http://www.sarampage.com)

## RAMPAGE STAFF

Peter M. Holt, Chairman & CEO – Spurs Sports & Entertainment  
 Rick Pych, President – Spurs Sports & Entertainment  
 Eric Veilleux, Head Coach  
 Randy Ladouceur, Assistant Coach  
 Jean-Ian Filiatrault, Goaltending Coach  
 Steven Petrovek, Business/Video Coordinator

Brent Woodside, Head Athletic Trainer  
 Tim Martin, Strength & Conditioning Coach  
 Steven Passineau, Head Equipment Manager  
 Jack Markwardt, Assistant Equipment Manager  
 Dan Weiss, Senior Manager of Broadcast Operations  
 Kyle Zawieja, Communications Coordinator



ERIC VEILLEUX



RANDY LADOUCEUR



JEAN-IAN FILIATRAULT



STEVEN PETROVEK



BRENT WOODSIDE



TIM MARTIN



STEVEN PASSINEAU



JACK MARKWARDT

The San Antonio Rampage are entering their third season as the American Hockey League affiliate of the Colorado Avalanche. The Avalanche organization announced an affiliation agreement with the Rampage on April 17, 2015.

The Rampage celebrated their 500th win as a franchise on Jan. 27, 2017 when they topped the Ontario Reign 5-4 in overtime. The club was represented by forward A.J. Greer and goaltender Spencer Martin at the 2017 AHL All-Star Classic, and Greer was the recipient of the Yanick Dupre Memorial Award as the 2016-17 IOA/American Specialty AHL Man of the Year, an honor annually presented for outstanding contributions to the community. Rocco Grimaldi became the fifth 30-goal scorer in franchise history, his 31 tallies ranking second for a single season in Rampage history.

During the first year of the Avalanche's relationship with the Rampage in 2015-16, first-round draft pick Mikko Rantanen was named the co-winner of the Dudley (Red) Garrett Memorial Award as the AHL's outstanding rookie and set franchise records for goals (24), assists (36) and points (60) by a rookie.

The Lake Erie Monsters in Cleveland had served as Colorado's AHL affiliate for the previous eight seasons dating back to 2007-08. Prior to that, the Avs split an AHL affiliate with the Carolina Hurricanes for two years, spending the 2006-07 campaign in Albany, New York (Albany River Rats) and 2005-06 in Lowell, Massachusetts (Lowell Lock Monsters). The Cornwall Aces (Cornwall, Ontario) served as the club's primary affiliate during the Avalanche's inaugural season of 1995-96, followed by 10 years with the Hershey Bears in Hershey, Pennsylvania (1996-2005).

Now entering their 16th season, the Rampage are one of five professional sports franchises owned and operated by Spurs Sports & Entertainment, along with the San Antonio Spurs (NBA), San Antonio FC (USL), San Antonio Stars (WNBA) and the Austin Spurs (NBA Development League). The Rampage play their games at the SS&E-operated AT&T Center.

The Rampage, who won the AHL's West Division title in 2014-15, annually rank as one of the AHL's top teams in attendance, having placed among the top seven in the league for five of the last seven seasons.

The Avalanche are San Antonio's third NHL affiliate in the club's history. The Rampage had been the top affiliate of the Florida Panthers from 2011-12 to 2014-15 and were also affiliated with the Panthers from 2002-05. San Antonio spent six years (2005-11) as the top affiliate of the Phoenix Coyotes.

# SAN ANTONIO RAMPAGE

## SAN ANTONIO RAMPAGE FINAL STATS 2016-17

#	PLAYER	POS	GP	G	A	PTS	+/-	PIM	PPG	SHG	GW	SOG
22	Rocco Grimaldi	RW	72	31	24	55	-24	39	13	0	5	230
24	*A.J. Greer	LW	63	15	23	38	-15	78	6	0	2	131
57	Gabriel Bourque	LW	61	10	23	33	-17	20	3	0	2	109
37	*J.T. Compher	C	41	13	17	30	2	22	3	0	0	77
10	Joe Whitney	LW	55	11	17	28	-11	41	3	0	2	133
36	Jim O'Brien	C	53	9	15	24	-11	42	1	1	2	106
11	Troy Bourke	LW	74	9	15	24	-7	20	1	2	1	91
17	Mike Sislo	RW	54	6	15	21	-12	18	3	0	1	121
16	Felix Girard (total)	C	73	10	18	28	-12	105	2	1	2	127
	MIL	C	35	3	5	8	-4	29	0	0	2	45
	SA	C	38	7	13	20	-8	76	2	1	0	82
17	Colin Smith (total)	C	73	14	33	47	-21	32	3	0	2	148
	TOR	C	52	8	20	28	-2	22	0	0	0	103
	SA	C	21	6	13	19	-19	10	3	0	2	45
3	Chris Bigras	D	45	5	14	19	-16	37	3	0	0	73
9	Garry Nunn	RW	53	8	10	18	-7	20	0	1	0	83
14	Brendan Ranford (total)	LW	67	10	24	34	-10	16	2	0	0	109
	TEX	LW	36	6	11	17	5	4	1	0	0	56
	TUC	LW	10	0	0	0	-3	4	0	0	0	7
	SA	LW	21	4	13	17	-12	8	1	0	0	46
45	*Sergei Boikov	D	63	3	13	16	-11	69	2	0	0	92
38	Reid Petryk	RW	45	10	5	15	-15	15	2	1	1	46
54	*Anton Lindholm	D	62	2	11	13	-18	39	0	0	0	48
55	Alex Belzile	C	45	5	7	12	-7	39	0	1	1	78
4	Eric Gelinas	D	27	3	9	12	-22	14	3	0	0	60
41	Cody Corbett	D	23	2	8	10	-4	6	1	0	1	41
42	Sam Henley	C	55	3	6	9	-9	39	0	0	1	46
20	*Julien Nantel	C	59	5	3	8	-19	10	0	2	2	71
23	*Shawn Ouellette-St. Amant	RW	28	3	5	8	1	12	0	0	0	35
21	Matt Lashoff	D	19	3	4	7	-14	24	3	0	0	21
15	Duncan Siemens	D	73	2	5	7	1	100	0	0	1	71
5	Mat Clark	D	38	1	6	7	-1	29	0	0	0	29
8	*Sam Jardine	D	27	3	2	5	-5	48	2	0	1	32
18	Ryan Stanton	D	15	1	3	4	7	29	0	0	0	22
2	Mason Geertsen	D	36	0	4	4	-18	52	0	0	0	25
32	Gus Young (total)	D	29	1	3	4	-5	35	0	0	0	22
	CHI	D	6	0	1	1	-2	26	0	0	0	3
	SA	D	23	1	2	3	-3	9	0	0	0	19
13	Turner Elson	LW	13	1	2	3	-2	12	0	0	0	21
96	Mikko Rantanen	LW	4	0	2	2	0	4	0	0	0	7
26	Trent Vogelhuber	RW	15	0	2	2	-2	8	0	0	0	18
18	Cody Goloubef (total)	D	18	2	6	8	4	24	0	0	0	40
	CLE	D	16	2	5	7	4	22	0	0	0	38
	SA	D	2	0	1	1	0	2	0	0	0	2
30	*Spencer Martin	G	50	0	1	1	0	4	0	0	0	0
27	*Justin Agosta	D	1	0	0	0	0	0	0	0	0	0
21	*Josh Atkinson (total)	D	2	0	0	0	-1	0	0	0	0	2
	CHI	D	2	0	0	0	-1	0	0	0	0	2
	SA	D	0	0	0	0	0	0	0	0	0	0
41	*Daniel Fick	D	2	0	0	0	-2	2	0	0	0	1
35	Nathan Lieuwen	G	2	0	0	0	0	0	0	0	0	0
47	*Trevor Mingoia	RW	2	0	0	0	0	0	0	0	0	1
47	Joe Devin	LW	3	0	0	0	0	4	0	0	0	0
7	Justin Hamonic	D	3	0	0	0	1	0	0	0	0	1
12	*Stephen Peretto	C	3	0	0	0	-3	2	0	0	0	2
25	Jesse Mychan	LW	5	0	0	0	-1	0	0	0	0	7
96	*Thomas Frazee	C	6	0	0	0	2	0	0	0	0	2
12	Brady Shaw	LW	6	0	0	0	-1	0	0	0	0	4
16	Alexandre Ranger	RW	7	0	0	0	-5	6	0	0	0	3
27	*Ben Storm	LW	7	0	0	0	0	0	0	0	0	3
1	Kent Simpson	G	9	0	0	0	0	0	0	0	0	0
40	Jeremy Smith	G	17	0	0	0	0	2	0	0	0	0
31	Joe Cannata (total)	G	28	0	0	0	0	2	0	0	0	0
	HER	G	22	0	0	0	0	2	0	0	0	0
	SA	G	6	0	0	0	0	0	0	0	0	0
#	GOALIE	GP	MNS	GA	SO	GAA	W	L	SOL	SA	SVS	SV%
40	Jeremy Smith	17	841	36	0	2.57	5	8	0	406	370	.911
30	*Spencer Martin	50	2812	136	2	2.9	19	26	1	1420	1284	.904
1	Kent Simpson	9	486	27	0	3.33	1	4	1	251	224	.892
31	Joe Cannata (total)	28	1581	87	0	3.3	13	8	1	696	609	.875
	HER	22	1265	68	0	3.22	11	5	1	547	479	.876
	SA	6	316	19	0	3.6	2	3	0	149	130	.872
35	Nathan Lieuwen	2	78	5	0	3.83	0	1	0	24	19	.792

X – no longer on the team  
\* – rookie

**COLORADO EAGLES**

Colorado Eagles Front Office  
1625 Pelican Lakes Point, Suite 100  
Windsor, Colorado 80550  
Phone: (970) 686-SHOT (7468)  
[www.coloradoeagles.com](http://www.coloradoeagles.com)

Budweiser Events Center  
5290 Arena Circle  
Loveland, Colorado 80538  
Phone: (970) 619-4100

**COLORADO EAGLES STAFF**

---

Martin Lind, CEO

Chris Stewart, President & General Manager

Aaron Schneekloth, Head Coach

Kevin McGlue, Media Relations Director & Broadcaster

The Colorado Eagles enter their second season as the ECHL affiliate for the Colorado Avalanche, having announced an affiliation agreement on July 20, 2016. Under the agreement, the Eagles act as the ECHL affiliate for any player assigned to the league by the San Antonio Rampage, the Avalanche's AHL affiliate.

Colorado won its first Kelly Cup championship in 2017, sweeping the South Carolina Stingrays in the final series. The Eagles defeated the Idaho Steelheads 4-1 in the opening round, the defending champion Allen Americans 4-2 in the Western Conference Semifinals and the Toledo Walleye 4-1 in the Western Conference Finals. Matt Register, who recorded 24 points (8g/16a) in 20 postseason contests, was named MVP of the playoffs, becoming the first defenseman to win the award in the ECHL's 29-year history.

The Eagles ended the 2017 Kelly Cup Playoffs with an eight-game winning streak, tying the third-longest winning streak in a single playoff year in ECHL history. Colorado also went 6-0 in overtime during the 2017 Kelly Cup Playoffs, including wins in Games 1 and 3 of the Kelly Cup Finals, setting a new ECHL postseason record for most overtime wins in a single playoff year. During the 2016-17 regular season, Colorado won 17 straight games from Jan. 25-March 3, which tied the mark for the second longest winning streak in league history.

Founded by former NHL player Ralph Backstrom, the Eagles began play in 2003 and won the Central Hockey League championship in just their second season in 2004-05. Colorado would win another CHL title in 2006-07 and hosted the CHL All-Star Game in 2009. The Eagles moved to the ECHL for the start of the 2011-12 season and have qualified for the playoffs in all six seasons in ECHL.

The Eagles, who play their home games at the Budweiser Events Center in Loveland, previously served as the second-tier affiliate of the National Hockey League's Winnipeg Jets in 2012-13 and Calgary Flames in 2014-15.

The 2017-18 regular season home schedule kicks off on Friday, October 13th when the Eagles host the Utah Grizzlies. A complete schedule can be found at [www.ColoradoEagles.com](http://www.ColoradoEagles.com).





# SEASON RECAP





## NATIONAL HOCKEY LEAGUE

### EASTERN CONFERENCE

#### METROPOLITAN

		GP	W	L	OT	PTS	ROW	GF	GA	DIFF
1	p - Washington	82	55	19	8	118	53	263	182	81
2	x - Pittsburgh	82	50	21	11	111	46	282	234	48
3	x - Columbus	82	50	24	8	108	48	249	195	54
4	x - NY Rangers	82	48	28	6	102	45	256	220	36
5	NY Islanders	82	41	29	12	94	39	241	242	-1
6	Philadelphia	82	39	33	10	88	32	219	236	-17
7	Carolina	82	36	31	15	87	33	215	236	-21
8	New Jersey	82	28	40	14	70	25	183	244	-61

#### ATLANTIC

		GP	W	L	OT	PTS	ROW	GF	GA	DIFF
1	y - Montréal	82	47	26	9	103	44	226	200	26
2	x - Ottawa	82	44	28	10	98	38	212	214	-2
3	x - Boston	82	44	31	7	95	42	234	212	22
4	x - Toronto	82	40	27	15	95	39	251	242	9
5	Tampa Bay	82	42	30	10	94	38	234	227	7
6	Florida	82	35	36	11	81	30	210	237	-27
7	Detroit	82	33	36	13	79	24	207	244	-37
8	Buffalo	82	33	37	12	78	31	201	237	-36

### WESTERN CONFERENCE

#### CENTRAL

		GP	W	L	OT	PTS	ROW	GF	GA	DIFF
1	z - Chicago	82	50	23	9	109	46	244	213	31
2	x - Minnesota	82	49	25	8	106	46	266	208	58
3	x - St. Louis	82	46	29	7	99	44	235	218	17
4	x - Nashville	82	41	29	12	94	39	240	224	16
5	Winnipeg	82	40	35	7	87	37	249	256	-7
6	Dallas	82	34	37	11	79	33	223	262	-39
7	Colorado	82	22	56	4	48	21	166	278	-112

#### PACIFIC

		GP	W	L	OT	PTS	ROW	GF	GA	DIFF
1	y - Anaheim	82	46	23	13	105	43	223	200	23
2	x - Edmonton	82	47	26	9	103	43	247	212	35
3	x - San Jose	82	46	29	7	99	44	221	201	20
4	x - Calgary	82	45	33	4	94	41	226	221	5
5	Los Angeles	82	39	35	8	86	37	201	205	-4
6	Arizona	82	30	42	10	70	24	197	260	-63
7	Vancouver	82	30	43	9	69	26	182	243	-61

X - clinched playoff spot Y - clinched division Z - clinched conference P - clinched Presidents' Trophy

# REGULAR SEASON NOTES

## MAC REACHES 200 POINTS

Nathan MacKinnon reached 200 career points on March 23 against the Edmonton Oilers, becoming the youngest player in Avalanche history to hit the 200-point mark at 21 years, 203 days. He topped the previous Avalanche mark held by Matt Duchene (22 years, 272 days), while the franchise record still belongs to Joe Sakic (21 years, 148 days). MacKinnon became the second player from the 2013 draft class to reach the 200-point milestone, accomplishing the feat in 11 fewer games than Sean Monahan.

## DUCHENE MOVES UP FRANCHISE LIST

Matt Duchene took sole possession of 10th place on the franchise's all-time points list with 418, surpassing Valeri Kamensky at 414. Duchene ranks seventh in Avalanche/Nordiques history in goals (174) and is 11th in assists (244). His 28 career game-winning goals are tied with Alex Tanguay for seventh on the franchise list.

## LANDESKOG REACHES 400

Gabriel Landeskog appeared in his 400th NHL game on Feb. 14 at New Jersey. Landeskog, who was the No. 2 overall pick in the 2011 NHL Draft, became the first player from that draft class to reach 400 contests. Landeskog has the most career points from the 2011 draft class with 279 (118g/161a).

## RANTANEN'S BIG YEAR

Mikko Rantanen finished with a team-high 20 goals in his rookie campaign, becoming the eighth rookie in Colorado Avalanche history (since 1995-96) to reach the 20-goal mark. The last to do so was Nathan MacKinnon (24) in 2013-14. Rantanen finished tied for fifth among all NHL rookies in goals and ninth with 39 points. His 15.0% shooting percentage was good for fourth among first-year players and first on the team.

The Nousiainen, Finland, native tallied his first career hat trick on Feb. 7 against Montreal at Pepsi Center, becoming the second-youngest Avalanche player to record a hat trick at 20 years, 101 days. Only Nathan MacKinnon (19.174) was younger. Mikko is only the third Colorado rookie (fourth time) to record a hat trick, joining Marek Svatos (twice in 2005-06) and Radim Vrba (2001-02).

## FREE HOCKEY

The Avalanche was 8-4 when playing beyond 60 minutes in 2016-17, going 7-2 in overtime and 1-2 in shootouts. Colorado's 12 total games that needed extra time was the fewest of any team in the league and its three shootouts were tied (Dallas, San Jose) for the fewest in the NHL. Nathan MacKinnon led the team with two overtime tallies, while Matt Duchene, Mikko Rantanen, Erik Johnson, Rene Bourque and Gabriel Landeskog each potted a game winner in the extra frame.

## ON THE DRAW

The Avalanche ranked second in the league in overall faceoff win percentage at 53.6 percent. Colorado was the NHL's top team on the draw in the offensive zone, where it won at a 56.3 percent clip. Matt Duchene led all NHL players in faceoff win percentage at 62.6%, shattering the single-season Avalanche record set by Andrei Nikolishin in 2003-04 (58.1). Duchene is the first Avs player to lead the league in that category and posted the fifth-highest percentage since the NHL started tracking faceoffs in 1998-99. Duchene won a league-best 66.5% at home and finished second on the road at 58.6% (318-225).

## NHL FACEOFF LEADERS, 2016-17

62.6 Matt Duchene COL  
62.3 Antoine Vermette ANA  
60.1 Patrice Bergeron BOS

## BEST FACEOFF SEASONS, AVALANCHE HISTORY

62.6 Matt Duchene 2016-17  
58.1 Andrei Nikolishin 2003-04  
57.9 Matt Duchene 2015-16

## NHL DEBUTS

Seven players made their NHL debuts in 2016-17: A.J. Greer: Nov. 13 vs. Boston, Sam Henley: Dec. 1 vs. Columbus, Spencer Martin: Jan. 21 at San Jose, Jeremy Smith: Feb. 14 at New Jersey, J.T. Compher: March 2 at Ottawa, Anton Lindholm: March 15 vs. Detroit, Tyson Jost: March 31 vs. St. Louis

## NOTEWORTHY

- Nathan MacKinnon finished with 53 points, the third time in his four-year NHL career that he's totaled 50+ points. He also put up a career-high 251 shots, which is the most by an Avalanche player since Gabriel Landeskog had 270 in 2011-12. His 61 shots in the month of November led the league and set an Avalanche record for shots in November.
- Matt Duchene recorded five multi-goal games this season, the most by an Avalanche player since 2010-11, when he and David Jones both had five. Duchene's career high is six in 2009-10.
- Tyson Barrie led all Colorado defensemen with 38 points, which ranked fourth on the team. He also ranked first on the club in time on ice, averaging 23:18 per game.
- Sven Andrighetto became the third Swiss-born player to dress in a game for the Avalanche when he made his debut for the club on March 5, joining goaltenders David Aebischer and Reto Berra.
- Nikita Zadorov led the team with 153 hits despite missing 26 games due to an injury.

## MILESTONES REACHED

Sven Andrighetto	- 100th game (April 6 vs. Minnesota)
Tyson Barrie	- 300th game (Dec. 31 vs. NY Rangers)
Francois Beauchemin	- 800th game (Jan. 25 vs. Vancouver)
Rene Bourque	- 300th point (Oct. 29 at Arizona) 700th game (Jan. 17 vs. Chicago)
Blake Comeau	- 600th game (Jan. 12 vs. Anaheim)
Matt Duchene	- 500th game (Oct. 22 at Florida) 400th point (Dec. 29 at Dallas)
Cody Goloubeuf	- 100th game (Dec. 20 at Minnesota)
Mikhail Grigorenko	- 200th game (Feb. 28 at Philadelphia)
Gabriel Landeskog	- 400th game (Feb. 14 at New Jersey)
John Mitchell	- 500th game (Dec. 1 vs. Columbus)
Carl Soderberg	- 300th game (Feb. 19 vs. Tampa Bay)
Fedor Tyutin	- 200th assist (Nov. 6 at St. Louis)
Nikita Zadorov	- 100th game (Nov. 6 at St. Louis)

# TEAM GAME-BY-GAME

#	Date	Team	Result	Record	GF-GA	Scorers	GW Goal	PP	PK	SF-SA	W/L GltDr	Attend.
1	10/15/16	DAL	W	01-00-00	6-5	8p,8p,34,29,8,4	4	2-3	2-4	33-28	1 / 32	18007+
2	10/17/16	@PIT	W*	02-00-00	4-3	12p, 28, 92p, 92	92	2-6	3-5	31-31	31 / 29	18431+
3	10/18/16	@WSH	L	02-01-00	0-3		8	0-3	3-5	18-40	31 / 1	18506+
4	10/20/16	@TBL	W	03-01-00	4-0	9, 9, 27, 34	9	0-2	3-3	16-27	1 / 30	19092+
5	10/22/16	@FLA	L	03-02-00	2-5	14p, 9	81	1-3	5-6	28-38	1 / 1	14326
6	10/28/16	WPG	L	03-03-00	0-1		16	0-4	3-3	37-21	34 / 1	16135
7	10/29/16	@ARI	W	04-03-00	3-2	9, 17p, 9	9	1-3	4-4	34-26	31 / 35	13533
8	11/1/16	NSH	L	04-04-00	1-5	12	52	0-4	4-5	29-36	35 / 1	12142
9	11/3/16	@CHI	L	04-05-00	0-4		19	0-3	2-2	38-21	50 / 1	21580+
10	11/5/16	MIN	W	05-05-00	1-0	92p	92	1-4	3-3	32-32	31 / 40	16256
11	11/6/16	@STL	L	05-06-00	1-5	9	12	0-6	3-4	23-28	34 / 1	17220
12	11/8/16	ARI	L	05-07-00	2-4	17p, 29	16	1-1	3-4	27-25	35 / 31	13858
13	11/11/16	WPG	W*	06-07-00	3-2	96p, 17, 17	17	1-5	5-6	28-18	1 / 34	16517
14	11/13/16	BOS	L	06-08-00	0-2		46	0-2	2-2	21-46	40 / 1	15808
15	11/15/16	LAK	W	07-08-00	4-1	28, 17, 14, 92	17	0-4	3-4	30-33	1 / 31	14805
16	11/17/16	@DAL	L	07-09-00	2-3	29s, 25	18	0-2	5-7	36-22	32 / 1	18237
17	11/19/16	@MIN	W	08-09-00	3-2	96, 34p, 29	29	1-2	3-4	37-43	31 / 40	19238+
18	11/21/16	@CBJ	W*	09-09-00	3-2	4, 6, 9	9	0-1	1-1	27-42	1 / 30	10063
19	11/23/16	EDM	L	09-10-00	3-6	29, 17, 17	97	0-2	4-6	28-41	33 / 1	15185
20	11/26/16	VAN	O**	09-10-01	2-3	25, 12	60	0-4	2-3	35-31	25 / 31	15511
21	11/29/16	NSH	L	09-11-01	3-5	96, 17, 25	92	0-1	2-2	40-33	35 / 31	12082
22	12/1/16	CBJ	L	09-12-01	2-3	14p, 42	38	1-3	4-4	20-37	72 / 1	12141
23	12/3/16	DAL	L	09-13-01	0-3		11	0-4	3-4	23-33	32 / 1	16725
24	12/6/16	@NSH	L	09-14-01	3-4	29, 9p, 9p	59	2-4	4-5	28-32	35 / 1	17113+
25	12/8/16	@BOS	W	10-14-01	4-2	9, 29s, 7, 34	7	0-2	2-2	22-31	31 / 35	17565+
26	12/10/16	@MTL	L	10-15-01	1-10	14	67	0-3	1-2	16-36	31 / 31	21288+
27	12/11/16	@TOR	W	11-15-01	3-1	96p, 29p, 14s	29	2-4	5-6	29-52	1 / 30	18875+
28	12/14/16	PHI	L	11-16-01	3-4	17, 9, 9	10	0-3	3-3	29-25	35 / 31	14456
29	12/16/16	FLA	L	11-17-01	1-3	51	18	0-6	2-2	31-23	34 / 31	14679
30	12/18/16	@WPG	L	11-18-01	1-4	12p	26	1-3	1-1	28-30	37 / 31	15294+
31	12/20/16	@MIN	L	11-19-01	0-2		3	0-5	2-3	18-33	40 / 1	19018+
32	12/22/16	TOR	L	11-20-01	0-6		34	0-6	3-5	38-31	31 / 1	15502
33	12/23/16	@CHI	W*	12-20-01	2-1	96, 29	29	0-1	3-4	34-39	31 / 50	21918+
34	12/27/16	CAL	L	12-21-01	3-6	92, 12, 92	11	0-6	2-3	28-31	1 / 31	14634
35	12/29/16	@DAL	L	12-22-01	2-4	9, 25	5	0-4	6-6	19-34	32 / 31	18532+
36	12/31/16	NYR	L	12-23-01	2-6	55, 14	10	0-3	3-5	27-37	30 / 31	17609
37	1/2/17	@VAN	L	12-24-01	2-3	96p, 4	47	1-3	3-4	26-24	30 / 31	18865+
38	1/4/17	@CAL	L	12-25-01	1-4	28	11	0-3	4-7	18-37	1 / 31	18388
39	1/6/17	NYI	W*	13-25-01	2-1	92, 29p	29	1-4	3-4	39-36	31 / 1	14788
40	1/12/17	ANA	L	13-26-01	1-4	29	67	0-3	1-1	34-32	36 / 1	14589
41	1/14/17	NSH	L	13-27-01	2-3	92, 32	9	0-3	4-4	30-32	35 / 1	16096
42	1/17/17	CHI	L	13-28-01	4-6	9p, 14, 83, 9	48	1-2	1-1	23-27	50 / 1	18007+
43	1/19/17	@ANA	L	13-29-01	1-2	92p	37	1-1	4-5	22-36	36 / 31	15414
44	1/21/17	@SJS	O*	13-29-02	2-3	25, 32	5	0-0	2-3	33-30	31 / 30	17562+
45	1/23/17	SJS	L	13-30-02	2-5	12p, 27	12	1-3	4-4	28-26	31 / 30	13803
46	1/25/17	VAN	L	13-31-02	2-3	96, 83	47	0-2	1-2	32-41	25 / 31	12819
47	1/31/17	@ANA	L	13-32-02	1-5	96	67	0-4	0-1	29-31	36 / 31	15963
48	2/1/17	@LAK	L	13-33-02	0-5		12	0-4	2-3	22-40	31 / 30	18230+
49	2/4/17	WPG	W	14-33-02	5-2	12p, 29, 83, 34, 83	83	1-2	3-4	28-25	31 / 31	13930
50	2/7/17	MTL	W	15-33-02	4-0	96, 27, 96, 96p	96	1-2	5-5	26-27	31 / 31	12667
51	2/9/17	PIT	L	15-34-02	1-4	92p	72	1-3	2-3	28-30	30 / 31	16777
52	2/11/17	@NYR	L	15-35-02	2-4	92, 7	61	0-1	3-3	34-30	30 / 31	18006+
53	2/12/17	@NYI	L	15-36-02	1-5	8	18	0-3	3-5	27-33	30 / 31	14107
54	2/14/17	@NJD	L	15-37-02	2-3	45p, 25	21	1-3	2-3	30-40	35 / 40	12462
55	2/16/17	@BUF	L	15-38-02	0-2		23	0-0	2-3	23-32	40 / 31	18335
56	2/17/17	@CAR	W*	16-38-02	2-1	4, 96	96	0-3	2-2	37-29	31 / 30	11456
57	2/19/17	TBL	O*	16-38-03	2-3	96, 9	27	0-4	2-2	29-40	30 / 31	17270
58	2/21/17	LAK	L	16-39-03	1-2	96	22	0-3	1-1	25-32	31 / 31	13768
59	2/23/17	@NSH	L	16-40-03	2-4	12, 28	9	0-0	2-2	22-29	35 / 40	17243+
60	2/25/17	BUF	W	17-40-03	5-3	92, 25, 4, 14, 92	14	0-2	3-4	30-37	40 / 40	15362
61	2/28/17	@PHI	L	17-41-03	0-4		17	0-4	1-3	33-26	35 / 40	19564+
62	3/2/17	@OTT	L	17-42-03	1-2	17	14	0-2	4-4	23-42	41 / 31	16932
63	3/4/17	@WPG	L	17-43-03	1-6	92	26	0-4	4-5	23-31	37 / 31	15294+
64	3/5/17	STL	L	17-44-03	0-3		26	0-1	2-4	27-25	34 / 40	14477
65	3/7/17	CAR	W	18-44-03	3-1	92p, 4, 29	4	1-1	2-2	25-26	31 / 31	11700

## TEAM GAME-BY-GAME

#	Date	Team	Result	Record	GF-GA	Scorers	GW Goal	PP	PK	SF-SA	W/L Gtldr	Attend.
66	3/9/17	NJD	W	19-44-03	3-2	29, 17, 32	32	0-3	1-1	22-27	31 / 35	11886
67	3/11/17	OTT	L	19-45-03	2-4	83, 10p	68	1-5	3-4	16-31	41 / 31	15317
68	3/13/17	@ARI	L	19-46-03	0-1		29	0-3	2-2	22-35	41 / 31	11521
69	3/15/17	DET	W	20-46-03	3-1	9, 37, 34	37	0-4	1-1	29-28	31 / 35	16764
70	3/18/17	@DET	L	20-47-03	1-5	29	21	0-2	1-3	24-23	35 / 31	20027
71	3/19/17	@CHI	L	20-48-03	3-6	25, 25, 10	72	0-0	1-1	25-34	33 / 40	22070+
72	3/21/17	STL	L	20-49-03	2-4	7, 45	17	0-3	3-3	28-29	34 / 31	11687
73	3/23/17	EDM	L	20-50-03	4-7	96, 37, 96, 17	36	0-3	2-2	21-30	1 / 40	14142
74	3/25/17	@EDM	L	20-51-03	1-4	10	29	0-3	2-4	25-29	1 / 31	18347
75	3/27/17	@CAL	L	20-52-03	2-4	10p, 10	36	1-3	0-3	26-27	1 / 31	17785
76	3/29/17	WSH	L	20-53-03	3-5	96, 83, 29	92	0-3	1-3	35-35	31 / 31	13820
77	3/31/17	STL	W**	21-53-03	2-1	37p	9	1-2	3-3	32-28	31 / 34	14763
78	4/2/17	@MIN	L	21-54-03	2-5	92, 96	56	0-2	1-2	32-28	40 / 31	19164+
79	4/4/17	CHI	W*	22-54-03	4-3	9s, 92s, 25, 6	6	0-4	2-3	51-27	31 / 33	16203
80	4/6/17	MIN	L	22-55-03	3-4	27, 32, 83	64	0-4	2-2	33-28	40 / 31	15565
81	4/8/17	@DAL	O**	22-55-04	3-4	96, 92, 29p	91	1-1	0-1	24-45	32 / 40	18532+
82	4/9/17	@STL	L	22-56-04	2-3	32, 96	91	0-2	4-4	34-27	34 / 31	18971

- \* - Overtime decision  
 \*\* - Shootout decision



Mikko Rantanen led the Avalanche with 20 goals in his rookie campaign.

# SCORING SUMMARY

Player	GP	G	A	P	+/-	PIM	PPG	SHG	GW	S	S%	TOI/GP	FO%		
Nathan MacKinnon	82	16	37	53	-14	16	2	2	4	251	6.4	19:56	50.6		
Matt Duchene	77	18	23	41	-34	12	3	1	3	160	11.3	18:18	62.6		
Mikko Rantanen	75	20	18	38	-25	22	4	0	2	133	15	18:03	58.0		
Tyson Barrie	74	7	31	38	-34	18	1	0	2	182	3.8	23:18	0		
Gabriel Landeskog	72	18	15	33	-25	62	5	1	2	169	10.7	18:46	49.6		
Mikhail Grigorenko	75	10	13	23	-14	18	0	0	0	85	11.8	14:05	57.8		
Blake Comeau	77	8	12	20	-19	58	2	1	1	103	7.8	14:59	46.3		
Rene Bourque	65	12	6	18	-19	56	2	0	2	111	10.8	13:56	0		
Jarome Iginla (COL)	61	8	10	18	-21	54	4	0	0	120	6.7	14:44	63.2		
Francois Beauchemin	81	5	13	18	-14	32	0	0	1	132	3.8	21:30	0		
Erik Johnson	46	2	15	17	-6	9	0	0	1	96	2.1	22:04	0		
Sven Andrighetto (TOT)	46	7	17	24	1	12	2	0	0	68	10.3	13:58	70.0		
COL	19	5	11	16	0	8	2	0	0	37	13.5	17:29	70.0		
MTL	27	2	6	8	1	4	0	0	0	31	6.5	11:28	0		
Carl Soderberg	80	6	8	14	-26	22	1	0	0	128	4.7	13:26	52.0		
Fedor Tyutin	69	1	12	13	-25	38	0	0	0	46	2.2	18:56	0		
Patrick Wiercioch	57	4	8	12	-18	23	0	0	0	63	6.3	16:39	0		
Matt Nieto (TOT)	59	7	6	13	-12	8	0	0	1	85	8.2	14:55	33.3		
COL	43	7	4	11	-9	4	0	0	1	61	11.5	15:56	50.0		
SJS	16	0	2	2	-3	4	0	0	0	24	0	12:12	0		
Nikita Zadorov	56	0	10	10	-20	73	0	0	0	61	0	19:02	0		
Mark Barberio (TOT)	60	2	11	13	-5	14	1	0	0	80	2.5	18:15	0		
COL	34	2	7	9	-6	4	1	0	0	52	3.8	20:39	0		
MTL	26	0	4	4	1	10	0	0	0	28	0	15:07	0		
Joe Colborne	62	4	4	8	-21	34	2	0	0	48	8.3	10:41	38.5		
Andreas Martinsen (COL)	55	3	4	7	-10	32	0	0	0	59	5.1	9:38	100.0		
John Mitchell	65	3	4	7	-12	45	0	0	1	57	5.3	12:33	55.4		
J.T. Compher	21	3	2	5	0	4	1	0	1	30	10	14:55	47.6		
Cody Goloubef	33	0	5	5	-11	25	0	0	0	35	0	16:59	0		
Samuel Henley	1	1	0	1	1	2	0	0	0	1	100	5:18	0		
Cody McLeod (COL)	28	1	0	1	-2	52	0	0	0	12	8.3	5:52	0		
Tyson Jost	6	1	0	1	-5	0	0	0	0	9	11.1	15:40	40.0		
A.J. Greer	5	0	1	1	-2	4	0	0	0	8	0	13:39	0		
Eric Gelinas	27	0	1	1	-4	12	0	0	0	29	0	11:34	0		
Rocco Grimaldi	4	0	1	1	-3	2	0	0	0	11	0	11:00	0		
Ben Smith (COL)	4	0	0	0	-2	0	0	0	0	1	0	10:46	52.5		
Duncan Siemens	3	0	0	0	-2	2	0	0	0	2	0	12:18	0		
Gabriel Bourque	6	0	0	0	0	0	0	0	0	4	0	11:12	0		
Anton Lindholm	12	0	0	0	-8	2	0	0	0	7	0	14:45	0		
	<b>GP</b>	<b>GS</b>	<b>W</b>	<b>L</b>	<b>OT</b>	<b>SA</b>	<b>SV</b>	<b>GA</b>	<b>Sv%</b>	<b>GAA</b>	<b>SO</b>	<b>MIN</b>	<b>G</b>	<b>A</b>	<b>PIM</b>
Calvin Pickard	50	48	15	31	2	1461	1321	140	.904	2.98	2	2,820:16	0	2	2
Semyon Varlamov	24	23	6	17	0	745	669	76	.898	3.38	1	1,347:47	0	1	0
Jeremy Smith	10	8	1	6	1	286	254	32	.888	3.54	0	542:43	0	0	0
Spencer Martin	3	3	0	2	1	96	83	13	.865	4.36	0	179:26	0	0	0

# SEASON BREAKDOWN

## TEAM RECORDS

Overall record:	22 - 56 - 4	Tied after 2 periods	8 - 7 - 1
Home record:	13 - 26 - 2	OT Record - This Season:	8 - 4
Road record:	9 - 30 - 2	OT Record - Franchise:	176 - 141 - 204
Last 5 Games:	1 - 3 - 1	Shootout Record - This Season:	1 - 2
Last 10 Games:	2 - 7 - 1	Shootout Record - Franchise:	68 - 37
1-Goal Games:	13 - 15 - 4	Outshooting opponent:	9 - 18 - 2
2-Goal Games:	5 - 14	Outshot by opponent:	11 - 37 - 2
3-Goal Games:	4 - 27	Even shots:	2 - 1 - 0
Scoring first	12 - 12 - 0	vs. Atlantic:	6 - 9 - 1
Opponent scoring first	10 - 44 - 4	vs. Metropolitan:	6 - 10 - 0
Leading after 1 period	7 - 7 - 0	vs. EASTERN CONFERENCE:	12 - 19 - 1
Trailing after 1 period	6 - 33 - 4	vs. Central:	8 - 21 - 1
Tied after 1 period	9 - 16 - 0	vs. Pacific:	2 - 16 - 2
Leading after 2 periods	11 - 8 - 0	vs. WESTERN CONFERENCE:	10 - 37 - 3
Trailing after 2 periods	3 - 41 - 3		

## MONTH-BY-MONTH RECORDS

	W	L	OT	PTS
October:	4	3	0	8
November:	5	8	1	11
December:	3	12	0	6
January:	1	9	1	3
February:	4	9	1	9
March:	4	12	0	8
April:	1	3	1	3
<b>Totals:</b>	<b>22</b>	<b>56</b>	<b>4</b>	<b>48</b>

## GOALS BY PERIOD

	1	2	3	OT	T	Avg
Colorado Avalanche:	43	63	52	7	165	(2.0 avg.)
Opponents:	89	85	100	2	276	(3.4 avg.)

## SHOTS BY PERIOD

	1	2	3	OT	T	Avg
Colorado Avalanche:	743	747	790	23	2303	(28.1 avg.)
Opponents:	921	931	728	23	2603	(31.7 avg.)

## POWER PLAY

	G	Att	Pct	Rank
Overall:	30	239	12.6	(30th NHL)
Home:	15	131	11.5	(30th NHL)
Road:	15	108	13.9	(29th NHL)

2 SHORT HANDED GOALS ALLOWED (T-1st NHL)

## PENALTY KILL

	G	Att	Pct	Rank
Overall:	64	274	76.6	(29th NHL)
Home:	26	131	80.2	(19th NHL)
Road:	38	143	73.4	(29th NHL)

5 SHORT HANDED GOALS SCORED (T-15th NHL)

## PENALTIES

	GP	Min	Avg.	Rank
	82	767	9.4	(17th NHL)

## INDIVIDUAL LEADERS

Points	N. MACKINNON (53), M. DUCHENE (41), M. RANTANEN (38)
Goals	M. RANTANEN (20), M. DUCHENE (18), G. LANDESKOG (18)
Assists	N. MACKINNON (37), T. BARRIE (31), M. DUCHENE (23)
PP Goals	G. LANDESKOG (5), M. RANTANEN (4), J. IGINLA (4)
SH Goals	N. MACKINNON (2), B. COMEAU (1), M. DUCHENE (1), G. LANDESKOG (1)
GW Goals	N. MACKINNON (4), M. DUCHENE (3), FOUR PLAYERS (2)
3+ Goals	M. RANTANEN (1), J. COLBORNE (1)
PIM	N. ZADOROV (73), G. LANDESKOG (62), B. COMEAU (58)
Shots	N. MACKINNON (251), T. BARRIE (182), G. LANDESKOG (169)
+/-	S. HENLEY (+1), THREE PLAYERS (0)

## SITUATIONAL GOALS

	FOR	AGAINST		FOR	AGAINST
5 on 5:	114	194	3 on 4:	0	0
5 on 4:	26	2	3 on 5:	0	4
5 on 3:	2	0	4 on 5:	4	58
4 on 4:	2	0	Empty Net:	5	15
4 on 3:	1	0	Penalty Shots:	0	0
3 on 3:	6	2	Total:	165	276

## SPECIAL TEAMS SCORING

POWER PLAY	G	A	P	SHORT HANDED	G	A	P
Nathan MacKinnon	2	12	14	Nathan MacKinnon	2	0	2
Tyson Barrie	1	9	10	Blake Comeau	1	0	1
Mikko Rantanen	4	6	10	Matt Duchene	1	0	1
Matt Duchene	3	6	9	Gabriel Landeskog	1	0	1
Jarome Iginla	4	4	8	Andreas Martinsen	0	1	1
Erik Johnson	0	6	6	Matt Nieto	0	1	1
Gabriel Landeskog	5	1	6				
Sven Andrighetto	2	1	3				
Mark Barberio	1	3	4				
Mikhail Grigorenko	0	4	4				
Francois Beauchemin	0	3	3				
Joe Colborne	2	1	3				
Rene Bourque	2	0	2				
Blake Comeau	2	0	2				
Carl Soderberg	1	1	2				
Nikita Zadorov	0	2	2				
J.T. Compher	1	0	1				

## SHOOTOUT

SHOOTER	G/S	PCT.	GDG	GOALTENDER	REC.	G/S	PCT.
Matt Duchene	1 / 3	33.3	1	Calvin Pickard	1-1	1/4	.750
Nathan MacKinnon	1 / 3	33.3	0	Jeremy Smith	0-1	1/2	.500
Mikko Rantanen	0 / 2	0.0	0				
Tyson Jost	0 / 1	0.0	0				



# TRANSACTIONS

- Sept. 19 - Filip Karlsson returned to Rogle (Sweden).
- Sept. 21 - Chase Marchand sent to St. Francis Xavier University (Canada).
- Sept. 23 - Jiri Tlustý released from PTO.
- Sept. 26 - Josh Anderson (Prince George - WHL), Travis Barron (Ottawa - OHL), Jackson Houck (San Antonio - AHL), Brogan O'Brien (Prince George - WHL), Gustav Olhaver (Rogle J20 - Sweden), Jeffrey Truchon-Viel (Acadie-Bathurst - QMJHL) reassigned.
- Sept. 29 - J.C. Beaudin (Rouyn-Noranda - QMJHL), Nathan Liewuen (San Antonio - AHL), Nicolas Meloche (Gatineau - QMJHL), Kent Simpson (San Antonio - AHL), Shawn St-Amant (San Antonio - AHL) reassigned ... Mason Geertsens (hand) and Reid Petryk (foot) reported to San Antonio (AHL) for injury rehab.
- Sept. 30 - Sergei Boikov (San Antonio - AHL), Cody Corbett (San Antonio - AHL), Rocco Grimaldi (San Antonio - AHL), Cole Sanford (San Antonio - AHL) reassigned ... Julien Nantel (foot) reported to San Antonio (AHL) for injury rehab.
- Oct. 2 - Troy Bourke, Turner Elson, A.J. Greer, Samuel Henley, Spencer Martin, Jim O'Brien, Jeremy Smith, Ryan Stanton, Joe Whitney reassigned to San Antonio (AHL).
- Oct. 6 - Chris Bigras, J.T. Compher, Anton Lindholm reassigned to San Antonio (AHL).
- Oct. 10 - Duncan Siemens reassigned to San Antonio (AHL) ... Gabriel Bourque and Rene Bourque signed to one-year contracts.
- Oct. 11 - Mike Sislo, Trent Vogelhuber reassigned to San Antonio (AHL).
- Oct. 14 - Mikko Rantanen reassigned to San Antonio (AHL).
- Oct. 24 - Ben Smith claimed on waivers by Toronto ... Mikko Rantanen recalled from San Antonio (AHL).
- Oct. 31 - Gabriel Bourque reassigned to San Antonio (AHL).
- Nov. 12 - A.J. Greer recalled from San Antonio (AHL).
- Nov. 14 - A.J. Greer reassigned to San Antonio (AHL).
- Nov. 16 - A.J. Greer recalled from San Antonio (AHL).
- Nov. 24 - A.J. Greer reassigned to San Antonio (AHL).
- Nov. 25 - Spencer Martin recalled from San Antonio (AHL).
- Nov. 27 - Spencer Martin reassigned to San Antonio (AHL).
- Nov. 28 - Cody Goloubeff acquired from Columbus in exchange for Ryan Stanton. Goloubeff reported to San Antonio (AHL).
- Nov. 30 - Gabriel Landeskog placed on IR (retroactive to Nov. 15) ... Gabriel Bourque, Samuel Henley recalled from San Antonio (AHL).
- Dec. 2 - Gabriel Bourque, Samuel Henley reassigned to San Antonio (AHL) ... Rocco Grimaldi recalled from San Antonio (AHL).
- Dec. 4 - Rocco Grimaldi recalled to San Antonio (AHL) ... Cody Goloubeff recalled from San Antonio (AHL).
- Dec. 6 - Erik Johnson placed on IR (retroactive to Dec. 3).
- Dec. 10 - Gabriel Landeskog activated from IR.
- Dec. 13 - Spencer Martin recalled from San Antonio (AHL).
- Dec. 19 - Spencer Martin reassigned to San Antonio (AHL).
- Dec. 23 - Spencer Martin recalled from San Antonio (AHL) ... Spencer Martin reassigned to San Antonio (AHL).
- Dec. 26 - Jeremy Smith recalled from San Antonio (AHL).
- Jan. 5 - Jeremy Smith reassigned to San Antonio (AHL) ... Matt Nieto claimed on waivers from San Jose.
- Jan. 13 - Felix Girard acquired from Nashville in exchange for Cody McLeod ... Girard assigned to San Antonio (AHL).
- Jan. 18 - Spencer Martin recalled from San Antonio (AHL).
- Jan. 24 - Tyson Barrie placed on IR (retroactive to Jan. 17) ... Rene Bourque placed on IR (retroactive to Jan. 19) ... Jim O'Brien recalled from San Antonio (AHL).
- Jan. 25 - Jim O'Brien and Spencer Martin reassigned to San Antonio (AHL).
- Jan. 29 - Spencer Martin recalled from San Antonio (AHL).
- Jan. 31 - Tyson Barrie, Rene Bourque activated from IR.
- Feb. 1 - Semyon Varlamov placed on IR (retroactive to Jan. 17).
- Feb. 2 - Mark Barberio claimed on waivers from Montreal.
- Feb. 8 - Spencer Martin reassigned to San Antonio (AHL) ... Jeremy Smith recalled from San Antonio (AHL).
- Feb. 10 - Eric Gelinas reassigned to San Antonio (AHL).
- Feb. 25 - Nikita Zadorov placed on IR (retroactive to Feb. 20) ... Erik Johnson activated from IR.
- March 2 - Brendan Ranford acquired from Arizona in exchange for Joe Whitney ... Joe Cannata acquired from Washington in exchange for Cody Corbett ... Jarome Iginla traded to Los Angeles in exchange for a conditional fourth-round pick in the 2018 NHL Draft ... Sven Andrighetto acquired from the Montreal Canadiens in exchange for Andreas Martinsen ... Mike Sislo loaned to Toronto Marlies (AHL) ... J.T. Compher recalled from San Antonio (AHL).
- March 6 - J.C. Beaudin, Nicolas Meloche signed to entry-level contracts.
- March 13 - Anton Lindholm recalled from San Antonio (AHL).
- March 29 - Tyson Jost signed to a three-year, entry-level contract.
- April 3 - Rocco Grimaldi, Duncan Siemens recalled from San Antonio (AHL).
- April 9 - Rocco Grimaldi, Anton Lindholm, Duncan Siemens reassigned to San Antonio (AHL).

PLAYER	#	DATES
Tyson Barrie	8	lower body (4 games, Jan. 19-25), lower body (4 games, Feb. 4-11)
Francois Beauchemin	1	sick (Jan. 6)
Rene Bourque	16	groin (2 games, Oct. 20-22), lower body (3 games, Jan. 21-25), head (11 games, Feb. 4-23)
Joe Colborne	2	lower body (Dec. 14-16)
Blake Comeau	5	groin (4 games, Nov. 6-13), lower body (April 4)
Matt Duchene	5	head (4 games, Nov. 13-19), illness (Jan. 23)
Eric Gellinas	1	lower body (Jan. 4)
Erik Johnson	36	leg (Dec. 6 - Feb. 23)
Gabriel Landeskog	10	lower body (Nov. 17 - Dec. 8)
Anton Lindholm	1	lower body (April 4)
John Mitchell	5	hip (Oct. 15-22)
Matt Nieto	1	knee (March 15)
Mikko Rantanen	2	lower body (April 4-6)
Fedor Tyutin	12	groin (3 games, Oct. 22-29), lower body (2 games, Dec. 3-6), groin/hip (3 games, Jan. 31 - Feb. 4), lower body (4 games, April 4-9)
Semyon Varlamov	50	upper body (Nov. 26), groin (3 games, Dec. 14-18), groin (6 games, Dec. 23 - Jan. 4), groin/hip (40 games, Jan. 19 - April 9)
Nikita Zadorov	25	ankle (Feb. 21 - April 9)
<b>TOTAL</b>	<b>180</b>	



Nathan MacKinnon led the Avalanche in scoring for the first time in his career with 53 points.

# PLAYER GAME-BY-GAME

Date	Opp.	BARRIE #4	JOHNSON #6	MITCHELL #7	COLORBORNE #8	DUCHENE #9
Oct 15	Vs DAL	1-1(W),1/2 21:45	0-1,4/1 20:26	INJ	3-0,4/0 12:59	0-0,3/0 16:15
Oct 17	@ PIT	0-1,3/-1 21:16	0-2,4/1 24:28	INJ	0-0,2/0 15:13	0-0,0/0 17:12
Oct 18	@ WSH	0-0,1/0 22:59	0-0,2/-1 22:04	INJ	0-0,0/-1 14:52	0-0,3/-1 19:28
Oct 20	@ TBL	0-0,0/0 21:46	0-0,2/1 22:20	INJ	0-1,1/1 14:42	2-1(W),3/3 16:47
Oct 22	@ FLA	0-1,0/-2 24:58	0-0,2/-3 24:19	INJ	0-0,2/-1 12:28	1-1,5/0 18:33
Oct 28	Vs WPG	0-0,2/0 24:15	0-0,3/-1 23:24	0-0,1/0 11:58	0-0,1/0 10:08	0-0,1/1-1 17:24
Oct 29	@ ARI	0-1,8/-1 19:06	0-1,2/0 24:45	0-0,1/0 07:22	0-0,0/0 08:03	2-0(W),2/2 18:05
Nov 1	Vs NSH	0-0,4/-1 20:45	0-0,3/-1 23:30	0-0,1/0 09:27	0-0,1/-1 14:57	0-1,2/0 17:33
Nov 3	@ CHI	0-0,4/-3 23:11	0-0,0/-1 22:39	0-0,0/0 08:31	0-0,0/-2 11:17	0-0,3/-2 20:02
Nov 5	Vs MIN	0-0,5/0 22:28	0-0,2/0 21:45	0-0,0/0 08:27	0-0,2/0 13:42	0-1,3/0 23:14
Nov 6	@ STL	0-0,1/-1 24:22	0-0,1/0 19:26	0-0,1/0 09:57	0-0,2/-1 15:34	1-0,3/0 20:24
Nov 8	Vs ARI	0-0,2/-1 20:57	0-1,1/-1 23:08	0-0,1/0 12:03	0-0,0/0 10:12	0-1,0/-1 19:01
Nov 11	Vs WPG	0-0,1/0 22:18	0-1,4/0 23:27	0-0,0/0 10:42	0-0,1/0 12:34	0-0,2/0 14:09
Nov 13	Vs BOS	0-0,3/-2 25:24	0-0,1/0 21:28	0-0,0/0 12:05	0-0,0/0 11:16	INJ
Nov 15	Vs LAK	0-0,2/3 20:27	0-1,0/1 19:09	0-0,1/1 12:27	0-0,2/0 17:44	INJ
Nov 17	@ DAL	0-0,1/0 23:18	0-0,1/1 27:15	0-0,0/0 16:02	0-0,1/0 13:48	INJ
Nov 19	@ MIN	0-1,4/0 23:04	0-1,4/1 24:57	0-0,1/0 13:53	0-0,2/0 11:23	INJ
Nov 21	@ CBJ	1-0,2/1 25:03	1-1,5/1 22:50	0-0,0/0 17:04	DNP	1-0(W),2/1 16:47
Nov 23	Vs EDM	0-1,0/-1 21:44	0-0,0/-1 22:20	0-0,2/0 15:43	0-0,0/0 09:35	0-0,4/-2 18:04
Nov 26	Vs VAN	0-0,2/0 26:01	0-0,1/1 20:17	0-0,2/1 17:38	0-0,0/0 07:53	0-1,3/0 20:34
Nov 29	Vs NSH	0-1,4/-3 24:29	0-0,2/0 19:19	0-0,2/-1 15:42	0-0,1/-1 09:57	0-1,2/0 20:02
Dec 1	Vs CBJ	0-1,1/0 22:22	0-1,2/-1 18:29	0-0,1/0 13:19	DNP	0-0,2/-2 19:04
Dec 3	Vs DAL	0-0,0/-1 25:35	0-0,1/0 14:30	0-0,1/-1 15:55	0-0,1/-1 11:34	0-0,2/-1 16:56
Dec 6	@ NSH	0-1,3/-1 26:14	INJ	0-0,1/1 14:51	0-0,1/0 10:34	2-0,4/-1 20:17
Dec 8	@ BOS	0-0,0/2 19:59	INJ	1-0(W),2/0 18:03	0-0,0/0 07:32	1-0,3/1 20:18
Dec 10	@ MTL	0-0,3/-2 21:40	INJ	0-0,2/-2 17:53	0-0,0/-3 09:51	0-0,1/-1 17:31
Dec 11	@ TOR	0-1,2/0 22:43	INJ	0-0,4/0 12:45	DNP	0-1,2/0 17:30
Dec 14	Vs PHI	0-0,3/0 28:21	INJ	0-0,1/0 14:45	INJ	2-0,3/0 20:36
Dec 16	Vs FLA	0-0,3/-2 25:41	INJ	0-0,4/0 13:34	INJ	0-1,1/0 20:41
Dec 18	@ WPG	0-0,4/-4 24:55	INJ	0-0,0/0 12:46	DNP	0-1,5/-2 19:20
Dec 20	@ MIN	0-0,2/0 28:35	INJ	0-0,0/0 10:41	0-0,0/0 10:33	0-0,5/0 18:43
Dec 22	Vs TOR	0-0,8/-2 25:08	INJ	0-0,1/0 11:02	0-0,1/2 16:44	0-0,3/-2 19:26
Dec 23	@ CHI	0-2,3/2 23:38	INJ	0-0,0/0 11:43	0-0,1/0 08:48	0-0,3/0 16:29
Dec 27	Vs CGY	0-1,2/-2 23:16	INJ	0-0,0/-2 09:05	0-0,0/-1 07:40	0-0,3/0 18:03
Dec 29	@ DAL	0-2,3/1 22:27	INJ	0-0,1/0 11:53	DNP	1-1,3/1 19:19
Dec 31	Vs NYR	0-1,2/-2 23:30	INJ	0-0,1/-1 13:35	DNP	0-0,2/-1 18:16
Jan 2	@ VAN	1-0,4/1 24:52	INJ	0-0,0/0 07:58	0-0,1/0 08:44	0-0,1/1-1 20:17
Jan 4	@ CGY	0-0,0/-1 21:24	INJ	0-0,2/1 09:48	0-0,0/0 11:40	0-0,1/1-1 18:04
Jan 6	Vs NYI	0-1,3/0 29:12	INJ	0-0,0/0 06:28	0-0,1/0 08:27	0-0,3/0 19:05
Jan 12	Vs ANA	0-0,3/-1 26:31	INJ	DNP	DNP	0-0,1/1-2 16:39
Jan 14	Vs NSH	0-0,5/-2 25:09	INJ	DNP	0-0,1/0 08:01	0-1,0/-1 20:19
Jan 17	Vs CHI	0-2,1/1 25:29	INJ	0-0,0/-2 11:43	0-0,0/-1 08:53	2-0,3/1 18:18
Jan 19	@ ANA	INJ	INJ	0-0,0/0 08:30	DNP	0-1,3/0 19:35
Jan 21	@ SJS	INJ	INJ	0-0,1/0 09:19	0-0,2/0 09:56	0-0,1/1-2 17:45
Jan 23	Vs SJS	INJ	INJ	0-0,2/-1 11:43	0-0,1/-1 13:18	INJ
Jan 25	Vs VAN	INJ	INJ	0-0,0/-1 11:43	0-0,2/-1 12:32	0-1,2/0 17:25
Jan 31	@ ANA	0-0,2/-2 22:37	INJ	DNP	0-0,0/0 13:13	0-0,1/0 18:30
Feb 1	@ LAK	0-0,2/-2 24:22	INJ	0-0,0/0 07:19	0-0,0/-2 12:48	0-0,2/-1 22:32
Feb 4	Vs WPG	INJ	INJ	0-0,1/0 14:42	0-0,0/0 07:16	0-3,5/2 16:48
Feb 7	Vs MTL	INJ	INJ	0-0,0/0 11:58	0-0,0/1 08:10	0-0,4/0 14:59
Feb 9	Vs PIT	INJ	INJ	0-0,1/-1 13:32	0-0,3/0 09:07	0-0,0/-2 19:01
Feb 11	@ NYR	INJ	INJ	1-0,3/1 14:24	0-0,0/-1 07:15	0-0,0/1-2 17:13
Feb 12	@ NYI	0-0,2/1 17:27	INJ	0-0,4/0 14:07	1-0,1/0 06:48	0-0,4/0 16:02
Feb 14	@ NJD	0-0,3/0 22:32	INJ	0-0,1/-1 15:07	0-0,0/0 09:32	0-1,2/0 16:29
Feb 16	@ BUF	0-0,2/0 21:17	INJ	0-0,0/0 14:04	0-0,0/0 06:14	0-0,0/-1 19:47
Feb 17	@ CAR	1-0,7/1 24:58	INJ	0-1,2/-1 14:31	0-0,1/1 09:28	0-1,2/1 22:30
Feb 19	Vs TBL	0-1,5/1 25:40	INJ	0-0,0/0 12:28	0-0,0/-1 06:43	1-1,4/1 20:41
Feb 21	Vs LAK	0-0,1/-1 21:20	INJ	0-0,1/0 15:03	0-0,0/0 07:16	0-0,2/-1 21:03
Feb 23	@ NSH	0-0,1/-2 22:41	INJ	0-1,1/0 13:22	0-0,0/0 07:15	0-0,0/1-2 18:58
Feb 25	Vs BUF	1-0,3/1 21:47	0-1,1/-1 17:35	0-0,1/0 13:30	0-0,0/0 11:27	0-0,4/1 18:10
Feb 28	@ PHI	0-0,4/0 22:02	0-0,5/0 19:35	0-0,1/0 16:18	0-0,0/0 13:12	0-0,2/-1 16:49
Mar 2	@ OTT	0-1,0/1 18:28	0-0,3/0 22:23	0-0,1/-1 12:28	0-0,1/-1 09:06	0-0,2/0 19:14
Mar 4	@ WPG	0-0,0/-1 22:10	0-0,1/-1 20:21	0-0,2/0 13:17	0-0,0/0 07:50	0-0,1/1-3 18:07
Mar 5	Vs STL	0-0,1/0 22:31	0-0,1/-1 21:11	0-0,0/0 12:07	DNP	0-0,1/1-1 16:49
Mar 7	Vs CAR	1-2(W),3/0 22:43	0-0,1/1 22:31	0-0,0/1 13:32	DNP	0-0,1/1 16:08
Mar 9	Vs NJD	0-1,1/0 22:35	0-0,3/1 21:37	0-0,0/1 13:37	DNP	0-0,1/1-3 13:48
Mar 11	Vs OTT	0-0,2/-2 24:33	0-0,0/1-2 20:59	0-0,0/1 11:42	0-1,2/-1 12:53	0-0,1/1-3 16:21
Mar 13	@ ARI	0-0,0/0 22:00	0-0,4/0 20:59	0-0,0/0 12:01	0-0,1/-1 12:48	0-0,3/0 20:00
Mar 15	Vs DET	0-0,3/0 24:09	0-0,2/1 21:29	0-1,0/0 13:44	0-0,2/1 09:22	1-0,1/1 16:25
Mar 18	@ DET	0-1,3/0 23:24	0-0,1/-3 20:56	0-0,0/0 12:50	0-0,1/-1 14:22	0-0,0/1-1 15:14
Mar 19	@ CHI	0-1,4/-2 24:11	0-0,2/0 21:23	DNP	0-0,1/-1 11:50	0-0,0/1-3 16:53
Mar 21	Vs STL	0-1,3/0 22:07	0-0,0/-2 22:43	1-1,1/2 11:22	DNP	0-0,2/-2 16:12
Mar 23	Vs EDM	0-0,1/1 22:57	0-0,3/-3 20:02	0-0,0/-4 13:42	0-2,0/2 10:19	0-0,1/1-2 16:38
Mar 25	@ EDM	0-0,2/0 22:50	0-0,2/1 23:43	DNP	0-0,1/-1 09:58	0-0,1/1-1 16:11
Mar 27	@ CGY	0-0,2/0 22:30	0-2,2/0 25:02	DNP	0-0,0/0 08:04	0-0,2/1 17:59
Mar 29	Vs WSH	0-1,5/0 24:32	0-0,2/2 23:18	0-0,0/-1 07:10	DNP	0-0,0/1-1 18:26
Mar 31	Vs STL	0-1,0/0 22:01	0-0,0/-1 23:12	DNP	DNP	0-0,0/0 18:52
Apr 2	@ MIN	0-0,3/-2 22:33	0-1,4/-1 24:04	DNP	DNP	0-0,2/0 16:49
Apr 4	Vs CHI	0-0,2/-1 25:29	1-0(W),4/3 25:38	DNP	0-0,1/0 08:00	1-2,5/3 18:08
Apr 6	Vs MIN	0-0,3/-1 24:00	0-0,2/1 22:13	DNP	DNP	0-1,2/1 20:58
Apr 8	@ DAL	0-2,3/0 25:58	0-0,0/1 23:27	DNP	DNP	0-0,2/-1 19:08
Apr 9	@ STL	0-0,3/-1 20:05	0-1,6/0 25:09	DNP	DNP	0-0,2/-1 18:03

# PLAYER GAME-BY-GAME

Date	Opp.	ANDRIGHETTO #10	IGINLA #12	COMEAU #14	SIEMENS #15	ZADOROV #16
Oct 15	Vs DAL		0-0,2/1 14:22	0-1,1/0 14:42		0-1,3/0 14:27
Oct 17	@ PIT		1-0,3/-1 17:30	0-0,1/0 16:15		0-0,1/0 16:39
Oct 18	@ WSH		0-0,0/0 12:06	0-0,1/0 14:13		0-0,0/-1 16:48
Oct 20	@ TBL		0-0,2/1 16:55	0-0,2/1 15:34		0-1,1/2 19:37
Oct 22	@ FLA		0-0,0/-2 15:36	1-0,2/-1 15:43		0-0,0/-2 14:37
Oct 28	Vs WPG		0-0,4/-1 15:19	0-0,4/0 12:11		0-0,1/-1 18:30
Oct 29	@ ARI		0-0,3/1 16:43	0-0,1/1 16:25		0-0,1/0 19:13
Nov 1	Vs NSH		1-0,2/0 13:18	0-0,0/-2 14:09		0-0,0/-2 21:05
Nov 3	@ CHI		0-0,2/-1 16:22	0-0,0/-1 15:10		0-0,0/0 19:32
Nov 5	Vs MIN		0-0,0/0 13:42	0-0,1/0 09:11		0-0,1/0 18:49
Nov 6	@ STL		0-0,1/-2 14:23	INJ		0-0,0/0 15:35
Nov 8	Vs ARI		0-0,1/0 16:04	INJ		0-0,3/-1 20:18
Nov 11	Vs WPG		0-0,1/0 13:04	INJ		0-0,0/0 16:11
Nov 13	Vs BOS		0-0,1/-1 12:27	INJ		0-0,0/0 18:18
Nov 15	Vs LAK		0-1,2/1 14:24	1-0,3/1 14:45		0-0,0/0 16:55
Nov 17	@ DAL		0-0,5/0 14:50	0-0,2/0 18:23		0-0,1/0 10:10
Nov 19	@ MIN		0-1,2/2 15:01	0-0,1/0 17:05		DNP
Nov 21	@ CBJ		0-0,1/1 15:55	0-0,2/1 17:53		0-0,1/-1 16:21
Nov 23	Vs EDM		0-0,4/1 15:03	0-0,3/0 17:26		0-0,2/-1 13:46
Nov 26	Vs VAN		1-0,6/1 17:02	0-1,1/1 17:43		0-0,0/0 14:45
Nov 29	Vs NSH		0-0,3/0 17:57	0-0,3/-1 15:57		0-1,0/0 17:22
Dec 1	Vs CBJ		0-0,2/0 16:28	1-0,1/-2 17:09		0-0,1/0 15:55
Dec 3	Vs DAL		0-0,1/-1 15:35	0-0,1/0 19:53		0-0,0/0 20:00
Dec 6	@ NSH		0-1,1/-1 18:01	0-0,0/1 16:21		0-0,0/1 18:35
Dec 8	@ BOS		0-0,1/0 13:47	0-0,2/1 17:16		0-0,0/1 19:19
Dec 10	@ MTL		0-0,1/-2 11:47	1-0,1/-4 15:45		0-1,1/-3 18:48
Dec 11	@ TOR		0-1,1/0 14:09	1-0,3/1 18:33		0-0,0/0 17:32
Dec 14	Vs PHI		0-0,3/0 18:12	0-0,2/0 13:52		0-1,1/-1 19:00
Dec 16	Vs FLA		0-0,4/-1 13:37	0-0,0/0 18:09		0-0,1/-1 15:20
Dec 18	@ WPG		1-0,4/-1 15:27	0-0,1/0 16:22		0-0,1/0 19:35
Dec 20	@ MIN		0-0,1/0 15:38	0-0,0/-1 15:41		0-0,1/-1 20:04
Dec 22	Vs TOR		0-0,3/0 19:05	0-0,1/0 14:53		0-0,3/-1 16:10
Dec 23	@ CHI		0-0,3/0 12:46	0-0,3/0 16:01		0-0,1/1 24:54
Dec 27	Vs CGY		1-0,4/1 14:22	0-0,0/0 11:21		0-0,0/-2 23:41
Dec 29	@ DAL		0-0,0/-2 11:18	0-0,0/-2 15:33		0-0,1/-1 22:45
Dec 31	Vs NYR		0-0,1/-1 17:24	1-0,5/0 17:20		0-0,1/1 20:06
Jan 2	@ VAN		0-0,2/-1 17:01	0-0,1/0 15:42		0-1,1/-1 19:24
Jan 4	@ CGY		0-1,2/1 14:47	0-0,2/0 09:52		0-0,0/0 21:02
Jan 6	Vs NYI		0-1,4/0 14:30	0-0,0/0 15:57		0-0,1/1 18:24
Jan 12	Vs ANA		0-0,2/-3 16:47	0-0,0/-2 17:35		0-0,2/-1 19:27
Jan 14	Vs NSH		0-0,1/-1 14:25	0-0,0/-1 14:36		0-0,2/1 21:49
Jan 17	Vs CHI		0-0,0/-4 08:46	1-0,3/-1 14:36		0-0,0/-3 14:10
Jan 19	@ ANA		0-0,0/0 10:13	0-0,2/-1 15:18		0-0,0/-1 20:20
Jan 21	@ SJS		0-0,0/0 09:13	0-0,2/0 13:29		0-0,2/0 23:13
Jan 23	Vs SJS		1-0,3/0 15:37	0-1,0/-1 14:53		0-2,2/0 21:21
Jan 25	Vs VAN		0-0,3/-1 14:03	0-0,1/0 15:19		0-1,2/0 19:59
Jan 31	@ ANA		0-0,2/-1 14:30	0-0,2/-1 16:31		0-0,6/0 17:46
Feb 1	@ LAK		0-0,1/0 14:46	0-0,1/-2 17:27		0-0,1/-1 18:49
Feb 4	Vs WPG		1-1,2/1 12:57	0-0,2/1 16:21		0-1,1/2 25:18
Feb 7	Vs MTL		0-0,3/0 13:35	0-0,0/0 15:37		0-0,2/2 22:09
Feb 9	Vs PIT		0-0,1/-2 14:36	0-0,1/-1 14:44		0-0,1/-1 26:47
Feb 11	@ NYR		0-1,3/0 15:06	0-1,1/1 16:01		0-0,1/-1 24:19
Feb 12	@ NYI		0-0,0/0 14:27	0-0,0/0 16:32		0-0,3/-2 21:13
Feb 14	@ NJD		0-0,3/-1 15:25	0-0,1/-1 15:46		0-0,0/0 20:35
Feb 16	@ BUF		0-0,1/0 13:27	0-0,1/-1 19:21		0-0,3/0 22:42
Feb 17	@ CAR		0-1,0/0 16:55	0-0,2/0 17:20		0-0,3/-1 20:09
Feb 19	Vs TBL		0-0,3/-1 13:11	0-1,1/-1 15:33		0-0,1/-1 16:22
Feb 21	Vs LAK		0-0,3/0 16:02	0-0,1/-1 17:12		INJ
Feb 23	@ NSH		1-1,1/1 12:32	0-0,3/-1 16:36		INJ
Feb 25	Vs BUF		0-0,0/0 13:03	1-1(W),3/3 17:28		INJ
Feb 28	@ PHI		0-0,5/-2 18:10	0-0,1/0 12:25		INJ
Mar 2	@ OTT			0-0,2/-1 12:45		INJ
Mar 4	@ WPG			0-0,1/0 14:37		INJ
Mar 5	Vs STL	0-0,2/-1 15:19		0-0,3/0 11:21		INJ
Mar 7	Vs CAR	0-1,0/1 15:12		0-1,0/1 13:22		INJ
Mar 9	Vs NJD	0-1,0/0 14:45		0-1,2/1 15:11		INJ
Mar 11	Vs OTT	1-0,1/0 15:15		0-1,3/-1 15:39		INJ
Mar 13	@ ARI	0-0,1/-1 14:45		0-0,0/0 14:17		INJ
Mar 15	Vs DET	0-0,1/0 19:30		0-1,0/0 14:24		INJ
Mar 18	@ DET	0-1,3/0 15:49		0-0,3/0 13:53		INJ
Mar 19	@ CHI	1-0,3/0 18:35		0-0,0/1 13:37		INJ
Mar 21	Vs STL	0-0,1/-1 18:12		0-1,1/0 11:48		INJ
Mar 23	Vs EDM	0-1,2/-1 16:23		0-0,1/-2 13:35		INJ
Mar 25	@ EDM	1-0,1/1 18:01		0-0,2/0 13:10		INJ
Mar 27	@ CGY	2-0,2/1 20:49		0-0,1/0 10:47		INJ
Mar 29	Vs WSH	0-2,3/1 20:10		0-0,3/-1 11:35		INJ
Mar 31	Vs STL	0-0,3/0 18:31		0-0,1/-1 12:26		INJ
Apr 2	@ MIN	0-1,1/-1 18:21		0-0,1/-1 10:44		INJ
Apr 4	Vs CHI	0-0,6/-1 19:44		INJ	0-0,1/-1 10:28	INJ
Apr 6	Vs MIN	0-1,1/-1 16:04		0-0,0/0 07:22	0-0,0/0 11:05	INJ
Apr 8	@ DAL	0-1,1/1 19:09		0-1,0/1 14:04	0-0,1/0 15:23	INJ
Apr 9	@ STL	0-1,5/2 17:54		0-0,0/0 10:07	MIN	INJ

# PLAYER GAME-BY-GAME

Date	Opp.	BOURQUE #17	GOLOUBEF #18	SMITH #20	GRIMALDI #22	GRIGORENKO #25
Oct 15	Vs DAL	0-0,2/-1 11:48		0-0,0/-2 14:12		0-1,5/1 15:22
Oct 17	@ PIT	0-1,3/1 14:26		0-0,0/1 08:25		0-1,0/0 11:14
Oct 18	@ WSH	0-0,0/0 13:45		DNP		0-0,2/-1 14:28
Oct 20	@ TBL	INJ		0-0,0/0 09:23		0-1,1/2 16:48
Oct 22	@ FLA	INJ		0-0,1/-1 11:05		0-0,1/0 16:21
Oct 28	Vs WPG	0-0,2/0 15:15				0-0,2/-1 16:37
Oct 29	@ ARI	1-0,2/0 14:15				0-1,0/-1 15:39
Nov 1	Vs NSH	0-0,1/-2 15:01				0-0,3/0 12:42
Nov 3	@ CHI	0-0,1/0 13:48				0-0,4/-1 15:16
Nov 5	Vs MIN	0-0,2/0 14:16				0-0,1/0 11:58
Nov 6	@ STL	0-0,2/-1 14:34				0-0,0/-1 14:47
Nov 8	Vs ARI	1-0,3/-1 14:19				0-1,0/-1 11:02
Nov 11	Vs WPG	2-0(W),5/1 16:36				0-0,1/0 12:22
Nov 13	Vs BOS	0-0,1/-2 17:25				0-0,0/0 10:24
Nov 15	Vs LAK	1-0(W),1/2 16:35				0-0,0/0 08:51
Nov 17	@ DAL	0-0,0/-1 14:07				1-0,2/1 08:16
Nov 19	@ MIN	0-0,1/0 15:49				0-0,0/0 10:55
Nov 21	@ CBJ	0-0,1/1 09:46				0-0,0/0 09:32
Nov 23	Vs EDM	2-0,5/1 17:37				DNP
Nov 26	Vs VAN	0-0,1/0 15:50				1-0,3/0 16:34
Nov 29	Vs NSH	1-1,4/0 16:46				1-0,6/0 17:44
Dec 1	Vs CBJ	0-0,1/-2 15:13				0-0,0/0 17:57
Dec 3	Vs DAL	0-0,0/0 15:38			0-0,3/0 08:09	0-0,2/0 18:34
Dec 6	@ NSH	0-1,3/0 15:39	0-0,0/-2 20:13		MIN	0-0,1/-1 16:18
Dec 8	@ BOS	0-0,1/0 16:05	0-0,1/1 18:10		MIN	0-1,1/1 16:51
Dec 10	@ MTL	0-0,0/-4 13:52	0-0,0/-4 18:00		MIN	0-0,0/0 18:26
Dec 11	@ TOR	0-0,1/0 14:20	DNP		MIN	0-0,0/1 18:44
Dec 14	Vs PHI	1-0,5/0 14:43	DNP		MIN	0-1,0/-2 16:09
Dec 16	Vs FLA	0-0,1/-2 16:23	DNP		MIN	0-0,3/0 19:07
Dec 18	@ WPG	0-0,1/-1 15:52	DNP		MIN	0-0,0/-1 16:13
Dec 20	@ MIN	0-0,1/0 17:50	0-0,0/0 13:29		MIN	0-0,0/-1 13:20
Dec 22	Vs TOR	0-0,4/-2 15:51	0-0,2/-1 14:29		MIN	DNP
Dec 23	@ CHI	0-0,3/0 14:44	0-0,0/0 15:45		MIN	0-0,0/0 15:36
Dec 27	Vs CGY	0-0,3/0 16:28	2-0,1/1 14:24		MIN	0-0,1/-2 17:15
Dec 29	@ DAL	0-0,0/0 12:59	DNP		MIN	1-0,1/1 16:38
Dec 31	Vs NYR	0-1,0/0 13:56	DNP		MIN	0-1,1/1 10:53
Jan 2	@ VAN	0-0,1/0 13:07	0-0,0/-2 14:36		MIN	0-0,3/-1 16:01
Jan 4	@ CGY	0-0,3/0 15:00	0-0,0/1 14:11		MIN	0-0,0/0 15:49
Jan 6	Vs NYI	0-0,8/0 17:00	0-0,1/0 13:49		MIN	DNP
Jan 12	Vs ANA	0-0,1/-1 17:13	0-0,0/-1 15:30		MIN	0-0,1/-1 09:51
Jan 14	Vs NSH	0-0,1/0 07:59	0-0,0/1 18:56		MIN	0-1,2/1 12:47
Jan 17	Vs CHI	0-0,1/1 19:03	0-0,1/-2 16:40		MIN	0-1,1/-2 10:39
Jan 19	@ ANA	0-0,0/0 03:31	0-0,1/0 23:33		MIN	0-0,1/0 17:48
Jan 21	@ SJS	INJ	0-1,6/1 25:26		MIN	1-0,1/2 15:57
Jan 23	Vs SJS	INJ	0-0,1/-3 22:59		MIN	0-1,0/-1 14:58
Jan 25	Vs VAN	INJ	0-0,3/-1 20:28		MIN	0-0,1/1 17:54
Jan 31	@ ANA	0-0,1/0 12:45	0-0,1/0 18:45		MIN	0-1,0/-1 18:27
Feb 1	@ LAK	0-0,0/0 00:23	0-0,1/-1 19:40		MIN	0-0,1/-1 17:04
Feb 4	Vs WPG	INJ	0-0,0/0 21:06		MIN	0-0,2/1 15:13
Feb 7	Vs MTL	INJ	0-0,0/1 19:31		MIN	0-0,0/0 16:51
Feb 9	Vs PIT	INJ	0-0,2/0 17:55		MIN	0-0,2/-1 16:23
Feb 11	@ NYR	INJ	0-0,3/1 20:46		MIN	0-0,4/-1 15:58
Feb 12	@ NYI	INJ	0-0,1/0 15:04		MIN	0-0,1/1 15:45
Feb 14	@ NJD	INJ	0-0,0/-1 13:11		MIN	1-0,3/0 13:52
Feb 16	@ BUF	INJ	0-0,0/0 11:20		MIN	0-0,1/0 11:28
Feb 17	@ CAR	INJ	DNP		MIN	0-0,0/-1 14:57
Feb 19	Vs TBL	INJ	DNP		MIN	0-0,2/-1 12:57
Feb 21	Vs LAK	INJ	0-0,0/0 17:13		MIN	0-0,2/0 13:52
Feb 23	@ NSH	INJ	0-0,1/1 15:42		MIN	0-0,0/0 09:11
Feb 25	Vs BUF	0-0,3/0 07:49	DNP		MIN	1-0,1/0 11:54
Feb 28	@ PHI	0-0,0/0 13:19	DNP		MIN	0-0,1/-2 16:41
Mar 2	@ OTT	1-0,2/1 13:44	DNP		MIN	0-0,2/-1 12:18
Mar 4	@ WPG	0-1,3/-1 13:56	0-1,2/-1 16:05		MIN	0-0,0/0 10:33
Mar 5	Vs STL	0-0,4/0 15:28	DNP		MIN	0-0,1/0 10:35
Mar 7	Vs CAR	0-0,4/-1 15:10	DNP		MIN	0-0,0/0 11:55
Mar 9	Vs NJD	1-0,2/2 18:41	DNP		MIN	0-0,2/-1 10:35
Mar 11	Vs OTT	0-0,0/-1 12:41	0-1,0/1 12:17		MIN	DNP
Mar 13	@ ARI	DNP	0-0,2/-1 16:13		MIN	0-0,0/0 09:55
Mar 15	Vs DET	0-0,1/1 15:03	DNP		MIN	0-0,2/1 10:09
Mar 18	@ DET	0-0,1/-1 13:38	DNP		MIN	DNP
Mar 19	@ CHI	0-0,2/-2 15:57	DNP		MIN	2-0,2/1 11:47
Mar 21	Vs STL	0-0,0/-1 10:52	DNP		MIN	0-0,0/0 13:38
Mar 23	Vs EDM	1-0,1/1 12:08	DNP		MIN	DNP
Mar 25	@ EDM	0-0,1/0 10:14	DNP		MIN	0-0,0/-1 12:37
Mar 27	@ CGY	0-0,0/-1 11:18	DNP		MIN	0-0,0/-1 15:35
Mar 29	Vs WSH	0-1,1/1 10:10	DNP		MIN	0-1,0/1 14:37
Mar 31	Vs STL	0-0,4/0 11:37	DNP		MIN	0-0,0/-1 10:04
Apr 2	@ MIN	0-0,2/0 14:57	DNP		MIN	0-0,2/-1 12:32
Apr 4	Vs CHI	0-0,1/0 15:25	0-0,4/1 11:01		MIN	1-0,1/1 14:01
Apr 6	Vs MIN	0-0,2/-1 13:35	DNP		MIN	0-1,1/0 13:30
Apr 8	@ DAL	0-0,0/-1 12:59	DNP		MIN	0-0,4/-1 11:52
Apr 9	@ STL	0-0,0/-2 10:09	0-0,2/-1 14:12		MIN	DNP
						0-0,1/0 10:59

# PLAYER GAME-BY-GAME

Date	Opp.	JOST #27	MARTINSEN #27	WIERCIOCH #28	MacKINNON #29	BEACHEMIN #32
Oct 15	Vs DAL		0-0,1/-1 14:22	0-1,1/-1 15:46	1-1,1/2 16:01	0-2,0/1 23:42
Oct 17	@ PIT		0-0,1/1 11:20	1-0,1/1 14:16	0-2,5/0 19:44	0-0,2/-1 21:30
Oct 18	@ WSH		0-0,1/0 09:01	0-0,1/0 17:04	0-0,4/0 19:17	0-0,0/0 18:38
Oct 20	@ TBL		1-0,1/1 13:58	0-2,0/2 14:10	1-0,0/1 20:16	0-0,1/3 21:03
Oct 22	@ FLA		0-0,1/0 11:57	0-1,4/1 17:17	0-0,3/-2 17:19	0-0,2/0 21:08
Oct 28	Vs WPG		0-0,3/0 11:36	0-0,0/0 19:09	0-0,3/0 20:12	0-0,0/0 18:13
Oct 29	@ ARI		0-0,1/0 07:59	0-0,2/0 19:27	0-1,4/-2 17:34	0-0,0/1 19:44
Nov 1	Vs NSH		0-0,3/0 14:51	0-0,2/-1 22:35	0-0,0/-1 17:20	0-0,1/0 17:37
Nov 3	@ CHI		0-0,0/0 08:30	0-0,3/-2 15:24	0-0,4/-1 17:44	0-0,3/-1 18:34
Nov 5	Vs MIN		0-0,0/0 09:51	0-0,2/0 15:01	0-0,3/0 22:04	0-0,3/0 20:18
Nov 6	@ STL		0-0,0/0 08:15	0-0,1/-2 13:19	0-0,5/0 22:29	0-1,1/-2 20:16
Nov 8	Vs ARI		0-0,1/-1 12:31	0-0,0/1 19:14	1-0,4/-1 20:26	0-0,3/0 19:29
Nov 11	Vs WPG		0-0,2/0 13:32	DNP	0-1,4/0 23:46	0-0,2/0 21:25
Nov 13	Vs BOS		0-0,1/0 12:02	DNP	0-0,2/-1 23:43	0-0,3/-1 18:46
Nov 15	Vs LAK		0-1,0/1 09:07	1-1,1/3 20:43	0-0,10/1 21:19	0-0,0/0 19:50
Nov 17	@ DAL		0-1,4/1 13:40	0-0,1/-1 18:48	1-1,6/2 22:36	0-0,4/1 19:39
Nov 19	@ MIN		0-0,1/-1 15:36	0-0,0/0 18:20	1-1(W),5/1 20:45	0-1,2/1 23:31
Nov 21	@ CBJ		0-0,4/-2 17:57	0-0,0/0 16:16	0-0,1/-1 20:00	0-0,0/0 19:41
Nov 23	Vs EDM		0-0,1/0 10:15	0-1,2/1 19:56	1-1,2/0 20:37	0-0,0/-1 20:02
Nov 26	Vs VAN		0-0,0/0 09:17	0-0,1/0 21:41	0-0,7/0 22:27	0-0,1/0 18:42
Nov 29	Vs NSH		0-0,0/-2 07:28	0-0,2/0 17:23	0-0,7/0 19:58	0-0,1/0 20:57
Dec 1	Vs CBJ		0-0,2/0 08:58	0-0,1/0 14:52	0-0,1/-1 20:11	0-1,1/0 22:21
Dec 3	Vs DAL		0-0,0/-1 06:22	0-0,1/-1 18:18	0-0,2/-1 18:03	0-0,3/-1 25:58
Dec 6	@ NSH		0-0,0/0 06:39	0-0,1/-1 16:53	1-1,4/0 21:21	0-0,3/0 24:43
Dec 8	@ BOS		0-0,1/0 07:19	0-0,0/-1 16:46	1-0,5/1 18:32	0-1,2/2 24:23
Dec 10	@ MTL		0-0,1/-1 08:42	0-0,0/-1 19:40	0-1,1/-3 15:12	0-0,2/-4 20:41
Dec 11	@ TOR		0-0,0/0 06:10	0-0,2/0 16:10	1-0(W),6/0 20:27	0-0,1/1 25:44
Dec 14	Vs PHI		0-0,1/0 08:02	0-0,0/0 16:25	0-0,2/-2 21:04	0-0,0/1 18:34
Dec 16	Vs FLA		0-0,0/0 06:22	0-0,1/-1 21:31	0-1,2/-2 22:21	0-0,2/0 18:06
Dec 18	@ WPG		0-0,0/-1 10:49	0-0,2/-1 21:24	0-0,4/-2 18:50	0-0,1/0 15:45
Dec 20	@ MIN		DNP	0-0,1/-1 16:44	0-0,3/0 23:30	0-0,0/0 15:43
Dec 22	Vs TOR		0-0,0/0 08:05	0-0,4/-3 17:45	0-0,2/-1 18:33	0-0,1/-1 20:47
Dec 23	@ CHI		0-0,1/0 07:31	DNP	1-1(W),4/2 18:42	0-0,1/0 22:35
Dec 27	Vs CGY		0-0,1/0 08:10	DNP	0-2,2/-1 20:32	0-0,0/-1 20:54
Dec 29	@ DAL		0-0,2/0 04:41	0-0,1/-1 14:43	0-0,0/-1 22:31	0-0,2/1 23:43
Dec 31	Vs NYR		0-0,1/1 05:52	0-0,2/-2 18:28	0-0,3/-1 19:29	0-1,2/0 19:47
Jan 2	@ VAN		DNP	0-0,0/-1 15:30	0-0,3/1 20:10	0-1,0/0 22:26
Jan 4	@ CGY		DNP	1-0,1/1 19:29	0-0,1/0 20:13	0-0,1/0 19:16
Jan 6	Vs NYI		DNP	0-0,2/1 24:43	1-1(W),2/1 21:30	INJ
Jan 12	Vs ANA		0-0,2/0 07:25	0-0,2/-1 16:23	1-0,6/0 21:45	0-0,1/-1 18:09
Jan 14	Vs NSH		0-0,0/1 06:23	DNP	0-0,2/-1 16:32	1-0,1/0 19:36
Jan 17	Vs CHI		DNP	DNP	0-2,3/0 22:53	0-1,2/1 25:12
Jan 19	@ ANA		0-0,0/-1 09:18	0-0,0/0 17:45	0-1,5/0 22:37	0-0,2/-1 28:16
Jan 21	@ SJS		0-0,0/0 10:41	0-0,1/0 12:44	0-1,7/2 21:53	1-0,1/0 26:25
Jan 23	Vs SJS		1-0,4/-1 09:43	0-0,1/-2 13:09	0-0,3/-4 24:58	0-0,1/-3 27:33
Jan 25	Vs VAN		0-0,0/0 12:56	0-0,1/1 13:26	0-1,2/1 19:22	0-0,3/0 28:59
Jan 31	@ ANA		0-0,2/-1 06:52	0-0,0/-1 13:37	0-0,6/-2 20:32	0-0,2/-2 23:42
Feb 1	@ LAK		DNP	0-0,1/-2 13:48	0-0,2/-1 19:15	0-0,3/0 24:33
Feb 4	Vs WPG		0-0,1/0 06:32	0-2,0/0 17:02	1-0,3/1 18:56	0-1,1/3 28:35
Feb 7	Vs MTL		1-0,2/1 10:00	0-0,2/0 15:56	0-2,3/2 18:39	0-1,3/2 25:40
Feb 9	Vs PIT		0-0,0/0 07:54	0-0,1/-1 09:28	0-1,4/-1 20:29	0-0,2/-1 23:53
Feb 11	@ NYR		0-0,1/-1 07:35	0-0,0/-1 12:17	0-1,2/-1 19:50	0-0,4/0 22:33
Feb 12	@ NYI		0-1,1/0 09:17	DNP	0-0,3/-2 18:52	0-0,2/-3 24:40
Feb 14	@ NJD		0-0,0/0 09:09	DNP	0-0,4/0 19:23	0-0,4/0 24:14
Feb 16	@ BUF		0-0,3/0 07:27	DNP	0-0,0/0 21:31	0-0,1/-1 24:27
Feb 17	@ CAR		0-0,4/0 09:34	0-0,1/0 11:47	0-0,1/0 19:17	0-0,1/-1 26:10
Feb 19	Vs TBL		0-0,0/0 07:13	0-0,0/0 14:59	0-1,1/1 23:01	0-0,1/-1 22:33
Feb 21	Vs LAK		0-0,3/-1 11:20	0-0,1/0 17:59	0-0,0/0 18:43	0-0,4/0 21:58
Feb 23	@ NSH		0-1,0/0 12:49	1-0,3/1 17:48	0-0,4/-1 21:08	0-0,0/-1 20:20
Feb 25	Vs BUF		0-0,0/-1 08:27	0-0,2/1 15:52	0-2,3/2 17:54	0-0,1/2 22:49
Feb 28	@ PHI		0-0,0/-1 12:29	0-0,2/-1 16:31	0-0,5/0 18:03	0-0,0/-1 17:34
Mar 2	@ OTT		DNP	0-0,0/-2 16:27	0-1,2/1 18:29	0-0,1/-1 22:00
Mar 4	@ WPG		DNP	DNP	0-0,0/-1 19:00	0-0,4/-1 17:48
Mar 5	Vs STL		0-0,1/0 15:52	0-0,1/0 20:00	0-0,1/0 20:00	0-0,1/0 22:59
Mar 7	Vs CAR		0-0,0/0 13:29	0-0,0/0 13:29	1-0,5/1 18:30	0-0,0/1 23:56
Mar 9	Vs NJD		0-0,0/0 15:08	DNP	1-0,3/2 20:27	1-0(W),3/1 18:40
Mar 11	Vs OTT		DNP	DNP	0-0,3/0 19:10	0-0,0/1 19:31
Mar 13	@ ARI		DNP	DNP	0-0,4/-1 17:54	0-0,2/-1 22:19
Mar 15	Vs DET		DNP	DNP	0-0,4/0 20:46	0-1,0/1 22:03
Mar 18	@ DET		DNP	DNP	1-0,1/0 16:27	0-0,3/1 19:43
Mar 19	@ CHI		DNP	DNP	0-0,2/-1 19:48	0-0,1/-2 18:37
Mar 21	Vs STL		DNP	DNP	0-0,5/-2 19:27	0-0,4/-2 21:37
Mar 23	Vs EDM		DNP	DNP	0-2,1/-1 18:12	0-0,0/-1 18:35
Mar 25	@ EDM		DNP	DNP	0-0,1/1 19:08	0-0,0/-2 18:57
Mar 27	@ CGY		DNP	DNP	0-1,2/1 21:11	0-0,3/0 18:17
Mar 29	Vs WSH		DNP	DNP	1-1,6/1 20:00	0-0,0/-1 18:05
Mar 31	Vs STL	0-0,2/0 13:25	DNP	DNP	0-1,3/0 20:07	0-0,0/0 21:10
Apr 2	@ MIN	0-0,1/0 15:56	DNP	DNP	0-0,1/-1 16:55	0-0,2/1 18:40
Apr 4	Vs CHI	0-0,3/-2 16:59	DNP	DNP	0-0,2/0 19:45	0-0,5/0 24:15
Apr 6	Vs MIN	1-0,2/-1 16:41	DNP	DNP	0-0,4/-1 18:52	1-0,6/0 20:30
Apr 8	@ DAL	0-0,1/0 16:17	DNP	DNP	1-0,3/1 19:35	0-1,2/1 20:46
Apr 9	@ STL	0-0,0/-2 14:45	DNP	DNP	0-1,2/2 20:20	1-0,4/-1 22:16

# PLAYER GAME-BY-GAME

Date	Opp.	SODERBERG #34	COMPHER #37	HENLEY #42	GELINAS #44	BARBERIO #45
Oct 15	Vs DAL	1-0,3/1 18:45				
Oct 17	@ PIT	0-0,1/0 17:18				
Oct 18	@ WSH	0-0,1/0 17:35				
Oct 20	@ TBL	1-0,1/2 19:19				
Oct 22	@ FLA	0-1,2/0 18:58			0-0,0/0 13:19	
Oct 28	Vs WPG	0-0,2/0 13:48			0-0,1/0 12:46	
Oct 29	@ ARI	0-0,1/0 16:53			0-1,2/0 15:21	
Nov 1	Vs NSH	0-0,4/-2 16:03			0-0,0/-1 11:12	
Nov 3	@ CHI	0-0,3/-1 16:05			DNP	
Nov 5	Vs MIN	0-0,2/0 14:44			DNP	
Nov 6	@ STL	0-0,1/-2 17:49			DNP	
Nov 8	Vs ARI	0-0,2/0 17:06			DNP	
Nov 11	Vs WPG	0-0,0/0 16:19			0-0,0/0 11:41	
Nov 13	Vs BOS	0-0,1/-1 14:57			0-0,3/0 13:38	
Nov 15	Vs LAK	0-1,2/2 16:45			DNP	
Nov 17	@ DAL	0-0,3/-1 15:49			DNP	
Nov 19	@ MIN	1-0,7/0 18:58			0-0,3/0 09:35	
Nov 21	@ CBJ	0-1,1/1 16:39			DNP	
Nov 23	Vs EDM	0-0,2/-1 14:09			DNP	
Nov 26	Vs VAN	0-1,1/0 19:24			DNP	
Nov 29	Vs NSH	0-0,1/0 15:23			DNP	
Dec 1	Vs CBJ	0-0,0/1 11:31		1-0,1/1 05:18	DNP	
Dec 3	Vs DAL	0-0,1/-1 13:58		MIN	0-0,2/0 11:53	
Dec 6	@ NSH	0-0,3/-1 15:22		MIN	0-0,1/-1 07:37	
Dec 8	@ BOS	1-0,2/0 16:40		MIN	DNP	
Dec 10	@ MTL	0-0,2/0 17:39		MIN	DNP	
Dec 11	@ TOR	0-0,2/0 11:16		MIN	0-0,0/0 12:03	
Dec 14	Vs PHI	0-1,2/1 10:08		MIN	0-0,1/-1 12:41	
Dec 16	Vs FLA	0-0,1/0 13:02		MIN	0-0,3/0 11:14	
Dec 18	@ WPG	0-0,1/-1 12:35		MIN	0-0,1/0 13:24	
Dec 20	@ MIN	0-0,2/-1 11:53		MIN	DNP	
Dec 22	Vs TOR	0-0,2/-1 17:14		MIN	DNP	
Dec 23	@ CHI	0-0,2/0 12:47		MIN	0-0,2/0 13:08	
Dec 27	Vs CGY	0-1,3/1 17:26		MIN	0-0,2/2 13:00	
Dec 29	@ DAL	0-0,3/-2 18:35		MIN	0-0,0/-1 10:44	
Dec 31	Vs NYR	0-0,1/-1 16:18		MIN	0-0,1/0 15:31	
Jan 2	@ VAN	0-0,2/0 16:26		MIN	DNP	
Jan 4	@ CGY	0-0,1/0 17:25		MIN	INJ	
Jan 6	Vs NYI	0-0,5/0 17:33		MIN	0-0,1/0 10:40	
Jan 12	Vs ANA	0-0,4/-1 20:15		MIN	DNP	
Jan 14	Vs NSH	0-0,4/0 15:41		MIN	0-0,0/0 11:08	
Jan 17	Vs CHI	0-0,0/-3 13:17		MIN	0-0,3/-1 14:39	
Jan 19	@ ANA	0-0,4/-1 11:13		MIN	0-0,0/0 03:50	
Jan 21	@ SJS	0-0,1/0 12:50		MIN	0-0,1/0 08:26	
Jan 23	Vs SJS	0-0,3/1 17:31		MIN	0-0,0/0 08:47	
Jan 25	Vs VAN	0-0,0/0 15:21		MIN	0-0,1/1 11:52	
Jan 31	@ ANA	0-0,0/-1 07:50		MIN	0-0,0/-1 15:35	
Feb 1	@ LAK	0-0,1/-1 11:23		MIN	0-0,1/2 11:31	
Feb 4	Vs WPG	1-0,2/1 08:34		MIN	0-0,0/1 07:29	0-0,0/0 20:31
Feb 7	Vs MTL	0-0,1/1 11:05		MIN	DNP	0-2,1/1 18:31
Feb 9	Vs PIT	0-0,1/0 09:10		MIN	DNP	0-0,0/-1 20:45
Feb 11	@ NYR	0-0,3/-1 08:51		MIN	MIN	0-0,2/-2 19:13
Feb 12	@ NYI	0-0,0/-1 07:31		MIN	MIN	0-0,2/0 20:54
Feb 14	@ NJD	0-0,0/0 10:48		MIN	MIN	1-0,3/-1 20:05
Feb 16	@ BUF	0-0,1/0 08:18		MIN	MIN	0-0,6/-1 23:59
Feb 17	@ CAR	0-0,1/1 09:45		MIN	MIN	0-0,3/2 21:49
Feb 19	Vs TBL	0-0,0/0 09:32		MIN	MIN	0-0,1/2 24:37
Feb 21	Vs LAK	0-0,0/0 07:06		MIN	MIN	0-0,0/-1 22:42
Feb 23	@ NSH	0-0,1/-1 08:21		MIN	MIN	0-0,1/2 23:25
Feb 25	Vs BUF	DNP		MIN	MIN	0-1,0/2 18:28
Feb 28	@ PHI	DNP		MIN	MIN	0-0,3/0 19:59
Mar 2	@ OTT	0-0,2/0 14:36	0-0,0/-1 11:13	MIN	MIN	0-0,3/-1 23:20
Mar 4	@ WPG	0-0,0/-3 09:52	0-0,4/0 15:27	MIN	MIN	0-0,1/2 20:20
Mar 5	Vs STL	0-0,2/0 10:50	0-0,1/0 12:16	MIN	MIN	0-0,2/0 17:45
Mar 7	Vs CAR	0-0,3/0 12:18	0-0,1/-1 12:48	MIN	MIN	0-1,1/0 18:37
Mar 9	Vs NJD	0-0,1/-1 10:57	0-0,2/0 14:40	MIN	MIN	0-0,0/0 19:48
Mar 11	Vs OTT	0-1,0/-2 11:19	0-0,0/0 16:18	MIN	MIN	0-0,1/2 20:45
Mar 13	@ ARI	0-0,1/0 11:37	0-0,0/0 12:31	MIN	MIN	0-0,1/0 20:54
Mar 15	Vs DET	1-0,1/0 12:59	1-0(W),1/1 10:36	MIN	MIN	0-0,3/1 19:43
Mar 18	@ DET	0-0,1/0 13:02	0-0,0/-1 14:35	MIN	MIN	0-0,2/-1 19:42
Mar 19	@ CHI	0-0,1/1 12:26	0-0,1/-1 12:01	MIN	MIN	0-1,0/1 19:32
Mar 21	Vs STL	0-1,1/2 10:14	0-0,0/0 12:41	MIN	MIN	1-0,2/1 20:54
Mar 23	Vs EDM	0-0,2/-4 12:54	1-0,1/2 15:34	MIN	MIN	0-0,2/-2 20:21
Mar 25	@ EDM	0-0,1/0 11:10	0-0,2/-1 11:46	MIN	MIN	0-1,2/1 20:43
Mar 27	@ CGY	0-0,1/-1 10:50	0-0,2/0 14:04	MIN	MIN	0-0,1/-1 19:47
Mar 29	Vs WSH	0-0,1/-2 08:19	0-0,2/0 18:24	MIN	MIN	0-0,1/1 20:02
Mar 31	Vs STL	0-0,2/-1 09:05	1-0,5/0 18:20	MIN	MIN	0-0,3/-1 18:15
Apr 2	@ MIN	0-0,0/-1 10:04	0-1,1/0 18:38	MIN	MIN	0-0,0/2 20:11
Apr 4	Vs CHI	0-0,1/0 09:19	0-0,4/3 17:55	MIN	MIN	0-1,3/1 21:42
Apr 6	Vs MIN	0-0,2/-1 09:19	0-1,1/1 17:52	MIN	MIN	0-0,0/-1 22:46
Apr 8	@ DAL	0-0,0/0 09:44	0-1,1/-1 18:27	MIN	MIN	0-0,1/1 21:31
Apr 9	@ STL	0-0,2/0 09:47	0-0,1/-1 17:25	MIN	MIN	0-0,1/1 20:53

# PLAYER GAME-BY-GAME

Date	Opp.	GREER #46	TYUTIN #51	LINDHOLM #54	McLEOD #55	BOURQUE #57
Oct 15	Vs DAL		0-0,0/-1 20:42			0-0,1/0 11:52
Oct 17	@ PIT		0-1,0/1 17:22			0-0,0/0 10:32
Oct 18	@ WSH		0-0,0/0 17:44		0-0,0/0 09:51	0-0,1/0 11:08
Oct 20	@ TBL		0-1,0/0 18:19		0-0,0/0 04:45	0-0,0/0 09:07
Oct 22	@ FLA		INJ		0-0,1/0 06:50	0-0,1/0 11:12
Oct 28	Vs WPG		INJ		DNP	DNP
Oct 29	@ ARI		INJ		DNP	DNP
Nov 1	Vs NSH		DNP		DNP	MIN
Nov 3	@ CHI		0-0,4/-1 17:57		DNP	MIN
Nov 5	Vs MIN		0-0,1/0 17:17		DNP	MIN
Nov 6	@ STL		0-1,0/-1 16:32		0-0,0/0 06:45	MIN
Nov 8	Vs ARI		0-0,0/-2 15:34		0-0,1/0 07:15	MIN
Nov 11	Vs WPG		0-0,0/1 19:48		0-0,0/0 05:09	MIN
Nov 13	Vs BOS	0-0,3/-1 16:34	0-0,0/0 19:16		0-0,0/0 08:09	MIN
Nov 15	Vs LAK	MIN	0-0,1/1 19:22		0-0,1/0 06:33	MIN
Nov 17	@ DAL	0-1,1/1 11:44	0-0,1/1 21:17		0-0,0/0 03:54	MIN
Nov 19	@ MIN	0-0,0/0 12:42	0-0,3/0 19:11		0-0,0/-1 04:28	MIN
Nov 21	@ CBJ	0-0,4/0 15:26	0-1,1/-1 21:03		0-0,1/0 06:15	MIN
Nov 23	Vs EDM	0-0,0/-2 11:51	0-1,0/0 20:52		0-0,1/0 06:02	MIN
Nov 26	Vs VAN	MIN	0-1,1/1 19:14		0-0,2/0 03:18	MIN
Nov 29	Vs NSH	MIN	0-1,0/-1 17:25		0-0,0/-1 05:43	MIN
Dec 1	Vs CBJ	MIN	0-0,1/-3 20:14		DNP	0-0,1/0 13:21
Dec 3	Vs DAL	MIN	INJ		DNP	MIN
Dec 6	@ NSH	MIN	INJ		0-0,0/0 05:16	MIN
Dec 8	@ BOS	MIN	0-0,0/-1 19:41		0-0,1/0 04:44	MIN
Dec 10	@ MTL	MIN	0-0,0/-2 19:00		DNP	MIN
Dec 11	@ TOR	MIN	0-0,2/1 22:57		0-0,1/0 06:07	MIN
Dec 14	Vs PHI	MIN	0-0,1/-1 19:33		0-0,0/0 06:50	MIN
Dec 16	Vs FLA	MIN	1-0,2/1 17:41		0-0,0/0 05:55	MIN
Dec 18	@ WPG	MIN	0-0,1/-2 19:37		0-0,0/-1 09:12	MIN
Dec 20	@ MIN	MIN	0-0,0/0 16:58		0-0,0/0 05:33	MIN
Dec 22	Vs TOR	MIN	0-0,1/0 17:55		0-0,1/0 03:58	MIN
Dec 23	@ CHI	MIN	0-0,1/0 19:22		DNP	MIN
Dec 27	Vs CGY	MIN	0-0,1/-2 17:16		DNP	MIN
Dec 29	@ DAL	MIN	0-0,0/-2 18:47		0-0,0/0 04:21	MIN
Dec 31	Vs NYR	MIN	0-0,0/-1 19:36		1-0,1/1 05:25	MIN
Jan 2	@ VAN	MIN	0-0,0/0 16:42		0-0,1/0 06:32	MIN
Jan 4	@ CGY	MIN	0-0,1/-1 19:26		0-0,0/0 05:16	MIN
Jan 6	Vs NYI	MIN	0-0,0/0 24:13		0-0,0/0 05:06	MIN
Jan 12	Vs ANA	MIN	0-0,0/0 16:34		0-0,0/0 05:22	MIN
Jan 14	Vs NSH	MIN	0-0,1/-2 17:54			MIN
Jan 17	Vs CHI	MIN	0-0,0/-1 19:47			MIN
Jan 19	@ ANA	MIN	0-0,0/0 24:06			MIN
Jan 21	@ SJS	MIN	0-0,0/0 25:04			MIN
Jan 23	Vs SJS	MIN	0-0,1/0 20:18			MIN
Jan 25	Vs VAN	MIN	0-0,1/-1 19:23			MIN
Jan 31	@ ANA	MIN	INJ			MIN
Feb 1	@ LAK	MIN	INJ			MIN
Feb 4	Vs WPG	MIN	INJ			MIN
Feb 7	Vs MTL	MIN	0-0,1/0 16:11			MIN
Feb 9	Vs PIT	MIN	0-0,1/-1 17:32			MIN
Feb 11	@ NYR	MIN	0-1,0/0 19:14			MIN
Feb 12	@ NYI	MIN	0-1,1/0 18:10			MIN
Feb 14	@ NJD	MIN	0-0,2/0 17:21			MIN
Feb 16	@ BUF	MIN	0-0,0/0 15:00			MIN
Feb 17	@ CAR	MIN	0-0,2/0 17:05			MIN
Feb 19	Vs TBL	MIN	0-0,1/-2 16:15			MIN
Feb 21	Vs LAK	MIN	0-0,0/0 16:28			MIN
Feb 23	@ NSH	MIN	0-0,0/-1 20:04			MIN
Feb 25	Vs BUF	MIN	0-0,0/1 22:12			MIN
Feb 28	@ PHI	MIN	0-0,1/-1 20:02			MIN
Mar 2	@ OTT	MIN	0-0,0/1 17:22			MIN
Mar 4	@ WPG	MIN	0-0,0/-2 21:15			MIN
Mar 5	Vs STL	MIN	0-0,1/-1 19:42			MIN
Mar 7	Vs CAR	MIN	0-1,1/0 18:53			MIN
Mar 9	Vs NJD	MIN	0-0,0/0 19:18			MIN
Mar 11	Vs OTT	MIN	0-0,0/0 18:07			MIN
Mar 13	@ ARI	MIN	0-0,1/0 17:35			MIN
Mar 15	Vs DET	MIN	0-1,1/0 18:23	0-0,0/1 14:22		MIN
Mar 18	@ DET	MIN	0-0,0/0 19:18	0-0,1/-1 17:03		MIN
Mar 19	@ CHI	MIN	0-1,0/-1 21:29	0-0,0/-2 14:48		MIN
Mar 21	Vs STL	MIN	0-0,1/1 17:03	0-0,0/-1 13:55		MIN
Mar 23	Vs EDM	MIN	0-0,0/2 19:00	0-0,0/-1 15:35		MIN
Mar 25	@ EDM	MIN	0-0,2/-1 18:28	0-0,1/-1 12:48		MIN
Mar 27	@ CGY	MIN	0-0,1/0 16:59	0-0,1/0 12:34		MIN
Mar 29	Vs WSH	MIN	0-0,0/0 17:05	0-0,2/-1 12:34		MIN
Mar 31	Vs STL	MIN	0-0,0/0 21:02	0-0,0/0 17:33		MIN
Apr 2	@ MIN	MIN	0-0,3/-1 19:13	0-0,1/1 12:18		MIN
Apr 4	Vs CHI	MIN	INJ	INJ		MIN
Apr 6	Vs MIN	MIN	INJ	0-0,0/-1 15:41		MIN
Apr 8	@ DAL	MIN	INJ	0-0,1/-2 17:50		MIN
Apr 9	@ STL	MIN	INJ	MIN		MIN



# PLAYER GAME-BY-GAME

Date	Opp.	NIETO #83	LANDESKOG #92	RANTANEN #96	VARLAMOV #1	MARTIN #30
Oct 15	Vs DAL		0-1,1/2 17:11		5/28 W 60:00	
Oct 17	@ PIT		2-0(W),4/0 17:15		DND	
Oct 18	@ WSH		0-0,1/0 18:53		3/40 L 60:00	
Oct 20	@ TBL		0-0,1/0 19:11		0/27 W 60:00	
Oct 22	@ FLA		0-0,1/-2 18:28		5/38 L 59:57	
Oct 28	Vs WPG		0-0,5/0 16:33	0-0,2/0 18:16	1/21 L 58:26	
Oct 29	@ ARI		0-1,2/1 18:19	0-0,2/-2 17:09	DND	
Nov 1	Vs NSH		0-1,0/0 15:31	0-0,2/-1 13:50	5/36 L 59:40	
Nov 3	@ CHI		0-0,3/-1 17:19	0-0,4/-2 18:39	4/21 L 60:00	
Nov 5	Vs MIN		1-0(W),2/0 17:50	0-1,2/0 19:17	DND	
Nov 6	@ STL		0-0,2/-2 18:13	0-0,2/0 21:08	5/25 L 40:00	
Nov 8	Vs ARI		0-0,3/0 19:24	0-0,2/-1 17:08	DND	
Nov 11	Vs WPG		0-1,3/1 21:45	1-0,2/0 19:13	2/18 W 61:01	
Nov 13	Vs BOS		0-0,2/-1 22:11	0-0,0/-1 19:36	1/45 L 59:21	
Nov 15	Vs LAK		1-0,2/1 19:33	0-1,2/2 16:05	1/33 W 60:00	
Nov 17	@ DAL		INJ	0-0,3/-1 15:26	3/22 L 59:03	
Nov 19	@ MIN		INJ	1-1,1/2 16:08	DND	
Nov 21	@ CBJ		INJ	0-1,0/1 18:59	2/42 W 61:49	
Nov 23	Vs EDM		INJ	0-2,0/1 18:02	5/40 L 57:59	
Nov 26	Vs VAN		INJ	0-0,3/0 22:54	INJ	DND
Nov 29	Vs NSH		INJ	1-1,2/0 18:23	DND	MIN
Dec 1	Vs CBJ		INJ	0-0,1/-1 19:33	3/37 L 57:45	MIN
Dec 3	Vs DAL		INJ	0-0,2/-1 17:24	2/32 L 58:49	MIN
Dec 6	@ NSH		INJ	0-1,2/-2 16:53	4/32 L 58:26	MIN
Dec 8	@ BOS		INJ	0-0,0/0 18:56	DND	MIN
Dec 10	@ MTL		0-0,1/-2 16:59	0-0,0/-2 16:31	6/16 32:48	MIN
Dec 11	@ TOR		0-0,1/0 16:18	1-0,1/0 15:03	1/52 W 60:00	MIN
Dec 14	Vs PHI		0-1,3/1 17:01	0-1,1/-1 19:32	INJ	DND
Dec 16	Vs FLA		0-0,3/-2 16:18	0-0,0/0 21:17	INJ	DND
Dec 18	@ WPG		0-0,2/-2 18:18	0-1,0/-2 19:22	INJ	DND
Dec 20	@ MIN		0-0,0/0 21:40	0-0,2/0 19:39	2/33 L 58:28	MIN
Dec 22	Vs TOR		0-0,0/-2 18:45	0-0,1/-2 16:27	5/18 L 28:42	MIN
Dec 23	@ CHI		0-0,1/1 18:37	1-0,5/2 19:16	INJ	DND
Dec 27	Vs CGY		2-0,4/-1 23:04	0-0,2/-1 19:38	INJ	MIN
Dec 29	@ DAL		0-0,1/-2 19:28	0-1,1/-1 19:03	INJ	MIN
Dec 31	Vs NYR		0-0,3/-2 20:02	0-0,0/-2 16:36	INJ	MIN
Jan 2	@ VAN		0-1,3/1 20:02	1-0,3/-1 18:48	INJ	MIN
Jan 4	@ CGY		0-0,1/0 19:15	0-0,2/-1 17:44	INJ	MIN
Jan 6	Vs NYI	0-0,4/0 17:29	1-0,3/1 21:29	0-1,1/1 19:59	DND	MIN
Jan 12	Vs ANA	0-0,2/-1 14:29	0-0,5/0 20:56	0-0,2/0 18:57	3/31 L 58:12	MIN
Jan 14	Vs NSH	0-1,1/0 17:03	1-0,7/0 23:41	0-0,2/-1 19:20	3/32 L 57:41	MIN
Jan 17	Vs CHI	1-0,1/1 14:10	0-1,3/0 19:28	0-0,1/-1 18:34	5/26 L 59:40	MIN
Jan 19	@ ANA	0-0,0/0 17:49	1-0,3/0 21:34	0-0,1/0 17:27	INJ	DND
Jan 21	@ SJS	0-0,2/-1 18:47	0-0,3/-2 17:36	0-0,2/2 17:50	INJ	3/30 O 61:18
Jan 23	Vs SJS	0-0,1/0 17:55	0-0,4/-2 21:57	0-0,1/-2 18:21	INJ	5/26 L 58:08
Jan 25	Vs VAN	1-0,7/0 13:37	0-1,1/0 16:05	1-0,2/1 19:25	INJ	DND
Jan 31	@ ANA	0-0,2/0 17:23	0-0,0/0 19:18	1-0,2/-2 20:08	INJ	DND
Feb 1	@ LAK	0-0,1/-2 19:47	0-0,3/-1 22:13	0-0,1/-1 18:11	INJ	5/40 L 60:00
Feb 4	Vs WPG	2-0(W),3/2 18:18	0-1,2/0 20:10	0-1,3/0 17:04	INJ	DND
Feb 7	Vs MTL	0-0,0/0 15:21	0-2,1/2 19:50	3-0(W),3/2 15:40	INJ	DND
Feb 9	Vs PIT	0-0,0/-1 17:54	1-0,8/-1 19:23	0-1,0/-1 17:12	INJ	MIN
Feb 11	@ NYR	0-0,3/-1 16:33	1-0,2/-1 19:53	0-0,2/-1 18:10	INJ	MIN
Feb 12	@ NYI	0-0,0/0 17:50	0-0,0/-2 20:00	0-0,2/-2 16:42	INJ	MIN
Feb 14	@ NJD	0-0,1/0 15:12	0-1,2/0 19:49	0-1,1/0 19:03	INJ	MIN
Feb 16	@ BUF	0-0,2/0 16:48	0-0,1/0 20:11	0-0,1/-1 19:38	INJ	MIN
Feb 17	@ CAR	0-0,1/0 18:43	0-0,2/0 18:48	1-0(W),5/1 18:34	INJ	MIN
Feb 19	Vs TBL	0-0,1/-1 19:59	0-0,3/1 22:19	1-0,5/1 20:19	INJ	MIN
Feb 21	Vs LAK	0-0,2/0 18:16	0-0,3/0 19:13	0-1,2/0 17:35	INJ	MIN
Feb 23	@ NSH	0-0,2/0 19:15	0-0,3/-1 21:07	0-0,1/-2 16:59	INJ	MIN
Feb 25	Vs BUF	0-2,3/1 18:38	2-1,2/2 17:38	0-1,3/0 17:13	INJ	MIN
Feb 28	@ PHI	0-0,0/-1 15:37	0-0,2/0 13:26	0-0,1/0 15:17	INJ	MIN
Mar 2	@ OTT	0-0,0/-1 14:08	0-0,1/1 17:23	0-0,1/0 18:10	INJ	MIN
Mar 4	@ WPG	0-0,0/-1 15:24	1-0,2/-1 18:46	0-0,2/-2 16:24	INJ	MIN
Mar 5	Vs STL	0-0,2/0 13:13	0-0,2/0 20:09	0-0,1/-1 16:00	INJ	MIN
Mar 7	Vs CAR	0-0,2/0 12:53	1-0,2/-1 18:31	0-0,1/1 15:32	INJ	MIN
Mar 9	Vs NJD	0-0,0/1 13:59	0-0,2/1 20:52	0-0,0/-1 13:22	INJ	MIN
Mar 11	Vs OTT	1-0,1/1 14:05	0-0,2/0 16:43	0-0,0/0 15:49	INJ	MIN
Mar 13	@ ARI	0-0,1/0 12:19	0-0,1/0 19:09	0-0,0/0 19:44	INJ	MIN
Mar 15	Vs DET	INJ	0-1,4/1 15:56	0-0,3/0 19:19	INJ	MIN
Mar 18	@ DET	0-0,1/-1 15:55	0-0,0/-1 14:52	0-0,3/0 15:22	INJ	MIN
Mar 19	@ CHI	0-0,0/-1 11:57	0-0,2/-3 17:19	0-1,4/-1 18:03	INJ	MIN
Mar 21	Vs STL	0-0,3/-2 15:46	0-0,2/-2 18:24	0-0,2/-1 18:39	INJ	MIN
Mar 23	Vs EDM	0-0,1/-1 16:23	0-0,1/-1 16:59	2-0,4/-1 17:01	INJ	MIN
Mar 25	@ EDM	0-0,1/-1 16:28	0-0,3/-1 17:59	0-0,2/1 17:13	INJ	MIN
Mar 27	@ CGY	0-0,1/0 14:38	0-0,4/1 17:35	0-1,1/1 20:56	INJ	MIN
Mar 29	Vs WSH	1-0,3/0 13:15	0-0,3/-1 19:29	1-0,3/0 19:52	INJ	MIN
Mar 31	Vs STL	0-0,3/0 13:48	0-0,3/0 20:11	0-0,3/0 19:21	INJ	MIN
Apr 2	@ MIN	0-0,1/0 14:55	1-0,4/0 16:15	1-0,3/-1 17:42	INJ	MIN
Apr 4	Vs CHI	0-1,1/1 13:58	1-0,4/0 17:51	INJ	MIN	MIN
Apr 6	Vs MIN	1-0,1/1 15:43	0-1,5/-1 17:42	INJ	MIN	MIN
Apr 8	@ DAL	0-0,0/0 12:49	1-0,2/0 16:12	1-0,2/1 18:40	INJ	MIN
Apr 9	@ STL	0-0,0/-1 16:40	0-0,2/-2 14:32	1-0,2/2 17:40	INJ	MIN

Date	Opp.	PICKARD #31	SMITH #40
Oct 15	Vs DAL	DND	
Oct 17	@ PIT	3/31 W 60:22	
Oct 18	@ WSH	DND	
Oct 20	@ TBL	DND	
Oct 22	@ FLA	DND	
Oct 28	Vs WPG	DND	
Oct 29	@ ARI	2/26 W 60:00	
Nov 1	Vs NSH	DND	
Nov 3	@ CHI	DND	
Nov 5	Vs MIN	0/32 W 60:00	
Nov 6	@ STL	0/3 20:00	
Nov 8	Vs ARI	4/25 L 58:38	
Nov 11	Vs WPG	DND	
Nov 13	Vs BOS	DND	
Nov 15	Vs LAK	DND	
Nov 17	@ DAL	DND	
Nov 19	@ MIN	2/43 W 60:00	
Nov 21	@ CBJ	DND	
Nov 23	Vs EDM	DND	
Nov 26	Vs VAN	2/31 O 65:00	
Nov 29	Vs NSH	5/33 L 58:05	
Dec 1	Vs CBJ	DND	
Dec 3	Vs DAL	DND	
Dec 6	@ NSH	DND	
Dec 8	@ BOS	2/31 W 59:39	
Dec 10	@ MTL	4/20 L 27:12	
Dec 11	@ TOR	DND	
Dec 14	Vs PHI	4/25 L 58:32	
Dec 16	Vs FLA	3/23 L 57:41	
Dec 18	@ WPG	3/29 L 58:14	
Dec 20	@ MIN	DND	
Dec 22	Vs TOR	1/13 31:18	
Dec 23	@ CHI	1/39 W 60:25	
Dec 27	Vs CGY	6/31 L 59:58	DND
Dec 29	@ DAL	3/33 L 58:41	DND
Dec 31	Vs NYR	6/37 L 60:00	DND
Jan 2	@ VAN	3/24 L 58:28	DND
Jan 4	@ CGY	4/37 L 60:00	DND
Jan 6	Vs NYI	1/36 W 64:43	MIN
Jan 12	Vs ANA	DND	MIN
Jan 14	Vs NSH	DND	MIN
Jan 17	Vs CHI	DND	MIN
Jan 19	@ ANA	2/36 L 58:59	MIN
Jan 21	@ SJS	DND	MIN
Jan 23	Vs SJS	DND	MIN
Jan 25	Vs VAN	3/41 L 58:36	MIN
Jan 31	@ ANA	5/31 L 60:00	MIN
Feb 1	@ LAK	DND	MIN
Feb 4	Vs WPG	2/25 W 60:00	MIN
Feb 7	Vs MTL	0/27 W 60:00	MIN
Feb 9	Vs PIT	3/29 L 58:02	DND
Feb 11	@ NYR	3/29 L 58:49	DND
Feb 12	@ NYI	5/33 L 59:54	DND
Feb 14	@ NJD	DND	3/40 L 58:24
Feb 16	@ BUF	2/32 L 58:07	DND
Feb 17	@ CAR	1/29 W 64:23	DND
Feb 19	Vs TBL	3/40 O 61:26	DND
Feb 21	Vs LAK	2/32 L 57:39	DND
Feb 23	@ NSH	DND	3/28 L 58:27
Feb 25	Vs BUF	DND	3/37 W 60:00
Feb 28	@ PHI	DND	4/26 L 59:58
Mar 2	@ OTT	2/42 L 58:26	DND
Mar 4	@ WPG	5/20 L 29:00	1/11 30:30
Mar 5	Vs STL	DND	3/25 L 59:20
Mar 7	Vs CAR	1/26 W 60:00	DND
Mar 9	Vs NJD	2/27 W 60:00	DND
Mar 11	Vs OTT	4/31 L 59:26	DND
Mar 13	@ ARI	1/35 L 59:00	DND
Mar 15	Vs DET	1/28 W 59:38	DND
Mar 18	@ DET	5/23 L 60:00	DND
Mar 19	@ CHI	DND	5/33 L 57:47
Mar 21	Vs STL	3/28 L 58:26	DND
Mar 23	Vs EDM	DND	6/29 L 59:42
Mar 25	@ EDM	4/29 L 60:00	DND
Mar 27	@ CGY	3/26 L 58:23	DND
Mar 29	Vs WSH	4/34 L 58:30	DND
Mar 31	Vs STL	1/28 W 65:00	DND
Apr 2	@ MIN	4/16 L 23:31	1/12 33:35
Apr 4	Vs CHI	3/27 W 61:57	DND
Apr 6	Vs MIN	4/28 L 58:26	DND
Apr 8	@ DAL	DND	3/45 O 65:00
Apr 9	@ STL	3/27 L 57:42	DND

# SEASON HIGHS/LOWS

## TEAM SCORING

GOALS - GAME	6	Oct. 15 vs. Dallas
GOALS - PERIOD	3 (4x)	Feb. 25 vs. Buffalo (1st) Jan. 17 vs. Chicago (2nd) Nov. 19 at Minnesota (3rd) Oct. 15 vs. Dallas (2nd)
GOALS AGAINST - GAME	10	Dec. 10 at Montreal
GOALS AGAINST - PERIOD	6	Dec. 10 at Montreal (1st)
FEWEST GOALS - GAME	0 (12x)	last: March 13 at Arizona
FEWEST GOALS AGAINST - GAME	0 (3x)	Feb. 7 vs. Montreal Nov. 5 vs. Minnesota Oct. 20 at Tampa Bay
MOST COMBINED GOALS - GAME	11 (3x)	March 23 at Edmonton (4-7) Dec. 10 at Montreal (1-10) Oct. 15 vs. Dallas (6-5)

## POWER PLAY/PENALTY KILL

POWER PLAY GOALS - GAME	2 (4x)	Dec. 11 at Toronto Dec. 6 at Nashville Oct. 17 at Pittsburgh Oct. 15 vs. Dallas
POWER PLAY GOALS AGAINST - GAME	3 (2x)	March 27 at Calgary Jan. 4 at Calgary
POWER PLAY GOALS - PERIOD	2 (2x)	Dec. 6 at Nashville (2nd) Oct. 15 vs. Dallas (1st)
MOST POWER-PLAY CHANCES, GAME	6 (5x)	Dec. 27 vs. Calgary Dec. 22 vs. Toronto Dec. 16 vs. Florida Nov. 6 at St. Louis Oct. 17 at Pittsburgh
FEWEST POWER-PLAY CHANCES, GAME	0 (4x)	March 19 at Chicago Feb. 23 at Nashville Feb. 16 at Buffalo Jan. 21 at San Jose
SHORT-HANDED GOALS - GAME	2	April 4 vs. Chicago
SHORT-HANDED GOALS AGAINST - GAME	1 (2x)	Feb. 28 at Philadelphia Dec. 16 vs. Florida
MOST PENALTY KILLS	6 (6/6)	Dec. 29 at Dallas
CONSECUTIVE PENALTY KILLS	12	Oct. 22 - Nov. 2

## SHOTS ON GOAL

SHOTS - GAME	51	April 4 vs. Chicago
SHOTS AGAINST - GAME	52	Dec. 11 at Toronto
SHOTS - PERIOD	20 (2x)	Nov. 19 at Minnesota (1st) Oct. 28 vs. Winnipeg (3rd) Nov. 13 vs. Boston (2nd)
SHOTS AGAINST - PERIOD	24	March 11 vs. Ottawa
FEWEST SHOTS - GAME	16 (3x)	Dec. 10 at Montreal Oct. 20 at Tampa Bay
FEWEST SHOTS AGAINST - GAME	18	Nov. 11 vs. Winnipeg
FEWEST SHOTS - PERIOD (not including OT)	2 (3x)	March 11 vs. Ottawa (3rd) March 9 vs. New Jersey(2nd) Oct. 20 at Tampa Bay (3rd)
FEWEST SHOTS AGAINST - PER. (not including OT)	2 (2x)	April 2 at Minnesota (3rd) Nov. 11 vs. Winnipeg (3rd)

## COMEBACKS

LARGEST COMEBACK WIN	3 goals	April 4 vs. Chicago (trailed 0-3, won 4-3 OT)
LARGEST LEAD BLOWN, DEFEAT	2 goals (2x)	March 19 at Chicago (led 3-1, lost 6-3) Jan. 14 vs. Nashville (led 2-0, lost 3-2)

**PENALTY MINUTES**

PENALTY MINUTES - GAME	27	Oct. 18 at Washington
PENALTY MINUTES BY OPPONENT - GAME	34	Nov. 6 at St. Louis
COMBINED PENALTY MINUTES - GAME	54	Nov. 6 at St. Louis (20-34)
FEWEST PENALTY MINUTES - GAME	2 (7x)	last: April 8 at Dallas
FEWEST PENALTY MINUTES AGAINST - GAME	0 (3x)	March 19 at Chicago Feb. 23 at Nashville Feb. 16 at Buffalo March 19 at Chicago (2-0)
FEWEST COMBINED PENALTY MINUTES - GAME	2	

**MISCELLANEOUS**

MOST HITS - GAME	42 (2x)	Dec. 11 at Toronto, Oct. 17 at Pittsburgh
MOST BLOCKED SHOTS - GAME	28	Nov. 21 at Columbus
MOST TAKEAWAYS - GAME	20	Nov. 11 vs. Winnipeg
MOST FACEOFF WINS - GAME	48	Jan. 6 vs. NY Islanders
BEST FACEOFF WIN PERCENTAGE - GAME	73.6%	Dec. 1 vs. Columbus (39-14)

**WINNING / LOSING STREAKS**

LONGEST WINNING STREAK	2 games (4x)	March 7-9 Feb. 4-7 Nov. 19-21 Oct. 15-17
HOME WINNING STREAK	2 games (3x)	March 31 - April 4 March 7-9 Feb. 4-7
ROAD WINNING STREAK	2 games	Nov. 19-21
LONGEST WITHOUT REGULATION LOSS	2 games (5x)	March 7-9 (2-0-0) Feb. 17-19 (1-0-1) Feb. 4-7 (2-0-0) Nov. 19-21 (2-0-0) Oct. 15-17 (2-0-0)
LONGEST LOSING STREAK (regulation)	7 games	March 18-29
LONGEST WINLESS STREAK	9 games	Jan. 12 - Feb. 1 (0-8-1)
HOME LOSING STREAK (regulation)	8 games	Nov. 29 - Dec. 31
ROAD LOSING STREAK (regulation)	10 games	Feb. 23 - April 2
CONSECUTIVE HOME GAMES WITH A POINT	2 games (3x)	March 31 - April 4 (2-0-0) March 7-9 (2-0-0) Feb. 4-7 (2-0-0)
CONSECUTIVE ROAD GAMES WITH A POINT	2 games	Nov. 19-21 (2-0-0)
HOME WINLESS STREAK	10 games	Nov. 23 - Dec. 31 (0-9-1)
ROAD WINLESS STREAK	12 games (2x)	Feb. 23 - end of season April 9 (0-11-1)

**SHOOTOUTS**

LONGEST SHOOTOUT	3 rounds (3x)	last: April 8 at Dallas
------------------	---------------	-------------------------

**INDIVIDUAL HIGHS**

GOALS - GAME	3 (2x)	Mikko Rantanen, Feb. 7 vs. Montreal Joe Colborne, Oct. 15 vs. Dallas
ASSISTS - GAME	3	Matt Duchene, Feb. 4 vs. Winnipeg
POINTS - GAME	3 (7x)	Matt Duchene, April 4 vs. Chicago Tyson Barrie, March 7 vs. Carolina Gabriel Landeskog, Feb. 25 vs. Buffalo Mikko Rantanen, Feb. 7 vs. Montreal Matt Duchene, Feb. 4 vs. Winnipeg Matt Duchene, Oct. 20 at Tampa Bay Joe Colborne, Oct. 15 vs. Dallas Tyson Barrie, March 7 vs. Carolina Nathan MacKinnon, Nov. 15 vs. Los Angeles John Mitchell, Feb. 1 at Los Angeles Jarome Iginla, Oct. 18 at Washington
POINTS BY A DEFENSEMAN - GAME	3	last: Compher, Duchene, Johnson, April 4 vs. Chicago
SHOTS - GAME	10	Tyson Barrie, Jan. 6 vs. NY Islanders
PENALTY MINUTES - GAME	17	Erik Johnson, Nov. 21 at Columbus
BEST PLUS/MINUS RATIO - GAME	+3 (9x)	Joe Colborne, Feb. 28 at Philadelphia
MOST ICE TIME	29:12	Nikita Zadorov, Dec. 23 at Chicago
BLOCKED SHOTS	7	
HITS	8 (2x)	

## SEASON HIGHS/LOWS

FACEOFF WINS	20	Matt Duchene, Feb. 4 vs. Winnipeg
FACEOFF PERCENTAGE (min 20 draws)	83.3%	Matt Duchene, Feb. 4 vs. Winnipeg (20-4)
POWER-PLAY GOALS - GAME	2 (2x)	Matt Duchene, Dec. 6 at Nashville
		Joe Colborne, Oct. 15 vs. Dallas
GOALS - PERIOD	2 (4x)	Sven Andrighetto, March 27 at Calgary(3rd)
		Mikhail Girgorenko, Mar. 19 at Chicago(1st)
		Matt Duchene, Dec. 6 at Nashville (2nd)
		Joe Colborne, Oct. 15 vs. Dallas (1st)
POINTS - PERIOD	2 (12x)	last: Andrighetto & Johnson, March 27 at Calgary (3rd)

## INDIVIDUAL STREAKS

LONGEST POINT STREAK	5 games	Tyson Barrie, Dec. 23 - Jan. 2
LONGEST GOAL STREAK	3 games	Mikko Rantanen, Feb. 17-21
LONGEST ASSIST STREAK	4 games (3x)	Tyson Barrie, Dec. 23-31
		Fedor Tyutin, Nov. 21-29
		Nathan MacKinnon, Nov. 17-23

## GOALTENDING

SAVES - GAME	51	Semyon Varlamov, Dec. 11 at Toronto
SAVES - PERIOD	24	Semyon Varlamov, Nov. 13 vs. Boston (2nd)
LONGEST WINNING STREAK	3 games	Calvin Pickard, Oct. 17 - Nov. 5
LONGEST STREAK W/O REGULATION LOSS	3 games	Calvin Pickard, Oct. 17 - Nov. 5 (3-0-0)
LONGEST SHUTOUT STREAK	103:32	Calvin Pickard, Feb. 4-9
MOST CONSECUTIVE STARTS	7 games	Calvin Pickard, Dec. 23 - Jan. 6

## FASTEST GOALS

FASTEST GOAL TO START - GAME	0:30	Mikko Rantanen, Feb. 7 vs. Montreal
FASTEST GOAL AGAINST TO START - GAME	0:10	Jason Zucker, April 6 vs. Minnesota
FASTEST GOAL TO START - PERIOD	0:30	Mikko Rantanen, Feb. 7 vs. Montreal (1st)
FASTEST GOAL AGAINST TO START - PERIOD	0:07	Viktor Arvidsson, Nov. 29 vs. Nashville (2nd)
FASTEST TWO GOALS	0:22	Patrick Wiercioch 1:10, Rene Bourque 1:32 (2nd), Nov. 15 vs. Los Angeles
FASTEST TWO GOALS AGAINST	0:15	Blake Wheeler 9:47, Mark Scheifele 10:02 (1st), March 4 at Winnipeg
FASTEST TWO GOALS BY ONE PLAYER	6:54	Gabriel Landeskog 13:28 (3rd) and 0:22 (OT), Oct. 17 at Pittsburgh
FASTEST TWO GOALS AGAINST BY ONE PLAYER	1:20	David Pastrnak 12:03 and 13:23 (2nd), Dec. 8 at Boston
FASTEST THREE GOALS	5:05	Blake Comeau 9:03, Matt Nieto 10:06, Matt Duchene 14:08 (2nd), Jan. 17 vs. Chicago
FASTEST THREE GOALS AGAINST	0:34	Jonathan Toews 10:17, Richard Panik 10:34, Artemi Panarin 10:51 (3rd), March 19 at Chicago
FASTEST FOUR GOALS	10:40	Joe Colborne 16:25 (1st), Carl Soderberg 0:51, Nathan MacKinnon 6:08, Joe Colborne 7:05 (2nd), Oct. 15 vs. Dallas
FASTEST OVERTIME GOAL	0:22	Gabriel Landeskog, Oct. 17 at Pittsburgh
FASTEST OVERTIME GOAL - AGAINST	1:18	David Schlemko, Jan. 21 at San Jose

## HAT TRICKS

AVALANCHE (2): Joe Colborne, Oct. 15 vs. Dallas; Mikko Rantanen, Feb. 7 vs. Montreal

OPPONENT (4): Max Pacioretty (four goals), Dec 10 at Montreal; Chris Kreider, Dec. 31 vs. NY Rangers; Patrick Marleau (four goals), Jan. 23 vs. San Jose; Filip Forsberg, Feb. 23 at Nashville

## PENALTY SHOTS

AVALANCHE (0-3): Matt Nieto vs. Thomas Greiss (no goal), Jan. 6 vs. NY Islanders; Mikko Rantanen vs. Steve Mason (no goal), Feb. 28 at Philadelphia; Gabriel Landeskog vs. Jimmy Howard (no goal), March 15 vs. Detroit

OPPONENT (0-1): Eric Staal vs. Semyon Varlamov (no goal), Dec. 20 at Minnesota

**EMPTY-NET GOALS**

**AVALANCHE (5):** Gabriel Landeskog, Nov. 15 vs. Los Angeles; Blake Comeau, Dec. 11 at Toronto; Matt Nieto, Feb. 4 vs. Winnipeg; Gabriel Landeskog, Feb. 25 vs. Buffalo; Nathan MacKinnon, March 7 vs. Carolina

**OPPONENT (15):** Dominic Moore, Nov. 13 vs. Boston; Jordan Eberle, Nov. 23 vs. Edmonton; Patrick Eaves, Dec. 3 vs. Dallas; Nikolaj Ehlers, Dec. 18 at Winnipeg; Tyler Seguin, Dec. 29 at Dallas; Corey Perry, Jan. 12 vs. Anaheim; Tanner Kero, Jan. 17 vs. Chicago; Chris Kunitz, Feb. 9 vs. Pittsburgh; Kevin Hayes, Feb. 11 at NY Rangers; Filip Forsberg, Feb. 23 at Nashville; Marcus Kruger, March 19 at Chicago; Patrik Berglund, March 21 vs. St. Louis; Leon Draisaitl, March 23 vs. Edmonton; Johnny Gaudreau, March 27 at Calgary; Lars Eller, March 29 vs. Washington

**PULLED-GOALIE GOALS (IN FINAL 3 MINUTES OF THIRD PERIOD)**

**AVALANCHE (2 times, 0-1-1 record):** Matt Duchene, Feb. 19 vs. Tampa Bay (made game 2-2, Lightning won 3-2 in OT); Sven Andrighetto, March 27 at Calgary (made game 3-2, Flames won 4-2)

**OPPONENT (1 time, 0-1-0 record):** Jake Gardiner, Dec. 11 at Toronto (made game 1-2, Avs won 3-1).

**OVERTIME GOALS**

**AVALANCHE (7):** Gabriel Landeskog, Oct. 17 at Pittsburgh; Rene Bourque, Nov. 11 vs. Winnipeg; Matt Duchene, Nov. 21 at Columbus; Nathan MacKinnon, Dec. 23 at Chicago; Nathan MacKinnon, Jan. 6 vs. NY Islanders; Mikko Rantanen, Feb. 17 at Carolina; Erik Johnson, April 4 vs. Chicago

**OPPONENT (2):** David Schlemko, Jan. 21 at San Jose; Jonathan Drouin, Feb. 19 vs. Tampa Bay



Tyson Jost, the Avalanche's first-round pick in the 2016 NHL Draft, made his NHL debut at the end of the 2016-17 season.



# FRANCHISE RECORD BOOK



## YEAR-BY-YEAR RECORD

YEAR	GP	W	L	T	OTL	PTS	FINISHED	PLAYOFFS
1979-80	80	25	44	11	-	61	5th, Adams	None
1980-81	80	30	32	18	-	78	4th, Adams	Lost Prelim. Round
1981-82	80	33	31	16	-	82	4th, Adams	Lost Conf. Championship
1982-83	80	34	34	12	-	80	4th, Adams	Lost Div. Semi-Final
1983-84	80	42	28	10	-	94	3rd, Adams	Lost Div. Final
1984-85	80	41	30	9	-	91	2nd, Adams	Lost Conf. Championship
1985-86	80	43	31	6	-	92	1st, Adams	Lost Div. Semi-Final
1986-87	80	31	39	10	-	72	4th, Adams	Lost Div. Final
1987-88	80	32	43	5	-	69	5th, Adams	None
1988-89	80	27	46	7	-	61	5th, Adams	None
1989-90	80	12	61	7	-	31	5th, Adams	None
1990-91	80	16	50	14	-	46	5th, Adams	None
1991-92	80	20	48	12	-	52	5th, Adams	None
1992-93	84	47	27	10	-	104	2nd, Adams	Lost Div. Semi-Final
1993-94	84	34	42	8	-	76	5th, Northeast	None
1994-95	48	30	13	5	-	65	1st, Northeast	Lost Conf. Quarter-Final
1995-96	82	47	25	10	-	104	1st, Pacific	Won Stanley Cup
1996-97	82	49	24	9	-	107	1st, Pacific	Lost Conf. Final
1997-98	82	39	26	17	-	95	1st, Pacific	Lost Conf. Quarter-Final
1998-99	82	44	28	10	-	98	1st, Northwest	Lost Conf. Final
1999-00	82	42	28	11	1	96	1st, Northwest	Lost Conf. Final
2000-01	82	52	16	10	4	118	1st, Northwest	Won Stanley Cup
2001-02	82	45	28	8	1	99	1st, Northwest	Lost Conf. Final
2002-03	82	42	19	13	8	105	1st, Northwest	Lost Conf. Quarter-Final
2003-04	82	40	22	13	7	100	2nd, Northwest	Lost Conf. Semi-Final
2004-05	-	-	-	-	-	-	-	-
2005-06	82	43	30	-	9	95	2nd, Northwest	Lost Conf. Semi-Final
2006-07	82	44	31	-	7	95	4th, Northwest	None
2007-08	82	44	31	-	7	95	2nd, Northwest	Lost Conf. Semi-Final
2008-09	82	32	45	-	5	69	5th, Northwest	None
2009-10	82	43	30	-	9	95	2nd, Northwest	Lost Conf. Quarter-Final
2010-11	82	30	44	-	8	68	4th, Northwest	None
2011-12	82	41	35	-	6	88	3rd, Northwest	None
2012-13	48	16	25	-	7	39	5th, Northwest	None
2013-14	82	52	22	-	8	112	1st, Central	Lost 1st Round
2014-15	82	39	31	-	12	90	7th, Central	None
2015-16	82	39	39	-	4	82	6th, Central	None
2016-17	82	22	56	-	4	48	7th, Central	None
<b>Totals (QUE)</b>	<b>1256</b>	<b>497</b>	<b>599</b>	<b>160</b>	<b>0</b>			
<b>Totals (COL)</b>	<b>1688</b>	<b>845</b>	<b>635</b>	<b>101</b>	<b>107</b>			
<b>Overall Totals</b>	<b>2944</b>	<b>1342</b>	<b>1234</b>	<b>261</b>	<b>107</b>			

## PLAYOFF RECORD

YEAR	GP	W	L	FINISHED
1981	5	2	3	Lost Prelim. Round
1982	16	7	9	Lost Conf. Championship
1983	4	1	3	Lost Div. Semi-Final
1984	9	5	4	Lost Div. Final
1985	18	9	9	Lost Conf. Championship
1986	3	0	3	Lost Div. Semi-Final
1987	13	7	6	Lost Div. Final
1993	6	2	4	Lost Div. Semi-Final
1995	6	2	4	Lost Conf. Quarter-Final
1996	22	16	6	Won Stanley Cup
1997	17	10	7	Lost Conf. Final
1998	7	3	4	Lost Conf. Quarter-Final
1999	19	11	8	Lost Conf. Final
2000	17	11	6	Lost Conf. Final
2001	23	16	7	Won Stanley Cup
2002	21	11	10	Lost Conf. Final
2003	7	3	4	Lost Conf. Quarter-Final
2004	11	6	5	Lost Conf. Semi-Final
2006	9	4	5	Lost Conf. Semi-Final
2008	10	4	6	Lost Conf. Semi-Final
2010	6	2	4	Lost Conf. Quarter-Final
2014	7	3	4	Lost 1st Round
<b>Playoffs (QUE)</b>	<b>80</b>	<b>35</b>	<b>45</b>	
<b>Playoffs (COL)</b>	<b>176</b>	<b>100</b>	<b>76</b>	
<b>Playoff Totals</b>	<b>256</b>	<b>135</b>	<b>121</b>	



# ALL-TIME RECORD

## HOME RECORD

YEAR	GP	W	L	T	OTL
1979-80	40	17	16	7	-
1980-81	40	18	11	11	-
1981-82	40	24	13	3	-
1982-83	40	23	10	7	-
1983-84	40	24	11	5	-
1984-85	40	24	12	4	-
1985-86	40	23	13	4	-
1986-87	40	20	13	7	-
1987-88	40	15	23	2	-
1988-89	40	16	20	4	-
1989-90	40	8	26	6	-
1990-91	40	9	23	8	-
1991-92	40	18	19	3	-
1992-93	42	23	17	2	-
1993-94	42	19	17	6	-
1994-95	24	19	1	4	-
1995-96	41	24	10	7	-
1996-97	41	26	10	5	-
1997-98	41	21	10	10	-
1998-99	41	21	14	6	-
1999-00	41	25	12	4	0
2000-01	41	28	6	5	2
2001-02	41	24	12	4	1
2002-03	41	21	9	8	3
2003-04	41	19	14	6	2
2004-05	-	-	-	-	-
2005-06	41	25	10	-	6
2006-07	41	22	16	-	3
2007-08	41	27	12	-	2
2008-09	41	18	21	-	2
2009-10	41	24	14	-	3
2010-11	41	16	21	-	4
2011-12	41	22	17	-	2
2012-13	24	12	9	-	3
2013-14	41	26	11	-	4
2014-15	41	23	15	-	3
2015-16	41	17	20	-	4
2016-17	41	13	26	-	2
<b>Totals</b>	<b>1472</b>	<b>754</b>	<b>534</b>	<b>138</b>	<b>46</b>
<b>Totals (COL)</b>	<b>844</b>	<b>454</b>	<b>289</b>	<b>55</b>	<b>46</b>
<b>McNichols</b>	<b>164</b>	<b>92</b>	<b>44</b>	<b>28</b>	<b>-</b>
<b>Pepsi Center</b>	<b>679</b>	<b>362</b>	<b>244</b>	<b>27</b>	<b>46</b>
<b>Coors Field</b>	<b>1</b>	<b>0</b>	<b>1</b>	<b>-</b>	<b>0</b>

## ROAD RECORD

YEAR	GP	W	L	T	OTL
1979-80	40	8	28	4	-
1980-81	40	12	21	7	-
1981-82	40	9	18	13	-
1982-83	40	11	24	5	-
1983-84	40	18	17	5	-
1984-85	40	17	18	5	-
1985-86	40	20	18	2	-
1986-87	40	11	26	3	-
1987-88	40	17	20	3	-
1988-89	40	11	26	3	-
1989-90	40	4	35	1	-
1990-91	40	7	27	6	-
1991-92	40	2	29	9	-
1992-93	42	24	10	8	-
1993-94	42	15	25	2	-
1994-95	24	11	12	1	-
1995-96	41	23	15	3	-
1996-97	41	23	14	4	-
1997-98	41	18	16	7	-
1998-99	41	23	14	4	-
1999-00	41	17	16	7	1
2000-01	41	24	10	5	2
2001-02	41	21	16	4	0
2002-03	41	21	10	5	5
2003-04	41	21	8	7	5
2004-05	-	-	-	-	-
2005-06	41	18	20	-	3
2006-07	41	22	15	-	4
2007-08	41	17	19	-	5
2008-09	41	14	24	-	3
2009-10	41	19	16	-	6
2010-11	41	14	23	-	4
2011-12	41	19	18	-	4
2012-13	24	4	16	-	4
2013-14	41	26	11	-	4
2014-15	41	16	16	-	9
2015-16	41	22	19	-	0
2016-17	41	9	30	-	2
<b>Totals</b>	<b>1472</b>	<b>588</b>	<b>700</b>	<b>123</b>	<b>61</b>
<b>Totals (COL)</b>	<b>844</b>	<b>391</b>	<b>346</b>	<b>46</b>	<b>61</b>

## RECORDS VS. SINGLE OPPONENT

### MOST POINTS VS. ONE TEAM, CAREER

Peter Stastny	115	vs. Hartford/Carolina
Joe Sakic	103	vs. Calgary
Joe Sakic	99	vs. Edmonton
Michel Goulet	98	vs. Hartford/Carolina
Joe Sakic	97	vs. Vancouver

### MOST GOALS VS. ONE TEAM, CAREER

Michel Goulet	60	vs. Hartford/Carolina
Michel Goulet	50	vs. Montreal
Michel Goulet	42	vs. Boston
Joe Sakic	40	vs. Calgary

### MOST ASSISTS VS. ONE TEAM, CAREER

Peter Stastny	77	vs. Hartford/Carolina
Peter Stastny	69	vs. Boston
Joe Sakic	66	vs. Vancouver
Joe Sakic	63	vs. Calgary

### MOST POINTS VS. ONE TEAM, SEASON

Joe Sakic	20	2006-07 vs. Calgary
Peter Stastny	20	1987-88 vs. Hartford
Peter Stastny	18	1982-83 vs. Hartford

### MOST GOALS VS. ONE TEAM, SEASON

Michel Goulet	13	1982-83 vs. Hartford
Michel Goulet	11	1981-82 vs. Hartford
Michel Goulet	9	1987-88 vs. Montreal
Michel Goulet	9	1986-87 vs. Buffalo

### MOST ASSISTS VS. ONE TEAM, SEASON

Joe Sakic	15	2006-07 vs. Calgary
Peter Stastny	14	1987-88 vs. Hartford
Peter Stastny	13	1981-82 vs. Boston
Peter Stastny	13	1982-83 vs. Hartford

**RECORD BY MONTH** (note: the Nordiques played one game in May - 5/3/95, a 4-1 win over Hartford)

Year	October	November	December	January	February	March	April
1979-80	3-5-1	4-7-3	8-5-1	4-6-2	3-9-1	3-10-1	0-2-2
1980-81	1-6-3	4-6-3	5-6-2	2-8-5	10-2-0	8-2-4	0-2-1
1981-82	7-6-0	7-4-4	5-5-1	6-5-3	4-3-5	2-7-3	2-1-0
1982-83	6-4-1	6-6-1	5-4-4	7-7-0	4-5-4	4-8-2	2-0-0
1983-84	7-5-1	6-6-2	7-5-0	8-2-3	7-5-1	7-5-3	-
1984-85	4-6-1	7-5-0	5-5-5	8-4-1	7-4-1	8-4-1	2-2-0
1985-86	8-2-1	4-8-0	7-5-1	9-4-1	6-7-1	8-4-1	1-1-1
1986-87	6-3-2	6-6-2	4-8-2	3-9-1	5-6-1	4-7-2	3-0-0
1987-88	5-4-1	5-7-0	6-6-1	5-8-1	5-8-1	6-8-1	0-2-0
1988-89	5-7-0	3-9-2	5-7-2	5-6-2	4-8-0	5-7-1	0-2-0
1989-90	3-8-1	3-11-1	1-6-4	2-11-0	2-11-0	1-13-1	0-1-0
1990-91	3-7-3	1-11-2	5-7-2	2-8-2	1-9-2	4-8-3	-
1991-92	2-9-1	4-8-1	5-5-3	1-10-1	1-9-3	5-7-2	2-0-1
1992-93	7-3-1	6-5-4	9-4-1	6-4-2	7-4-1	8-4-1	4-3-0
1993-94	5-6-1	3-6-3	8-5-1	4-8-0	4-8-0	7-6-2	3-3-1
1994-95	-	-	-	5-0-0	8-4-2	10-4-1	6-5-2
1995-96	7-3-1	8-2-3	7-6-1	4-4-4	9-3-1	8-5-0	4-2-0
1996-97	8-4-1	8-2-3	7-4-1	8-2-3	7-4-0	8-5-1	3-3-0
1997-98	7-2-5	6-4-3	8-2-4	5-5-4	5-1-0	6-7-0	2-5-1
1998-99	2-6-1	6-5-1	8-6-1	9-2-1	5-3-4	9-4-2	5-2-0
1999-00	5-5-2-1	6-5-1-0	7-5-1-0	7-4-3-0	3-7-3-0	10-2-1-0	4-0-0-0
2000-01	9-1-2-0	8-3-1-0	8-4-2-0	10-0-3-1	5-4-1-1	10-3-0-2	2-1-1-0
2001-02	7-6-0-0	6-6-1-0	9-3-3-0	8-3-2-1	4-2-1-0	7-6-0-0	4-2-1-0
2002-03	4-1-3-2	4-5-5-1	6-3-1-2	6-5-2-0	10-1-0-2	10-3-2-1	2-1-0-0
2003-04	5-4-0-0	9-3-2-1	4-3-5-0	11-1-2-2	4-4-2-2	6-7-2-1	1-0-0-1
2004-05	-	-	-	-	-	-	-
2005-06	6-4-1	8-5-2	6-8-0	9-2-2	4-2-1	7-5-2	3-4-1
2006-07	5-4-2	7-7-0	6-7-0	7-3-2	5-8-1	11-1-2	3-1-0
2007-08	7-4-0	6-6-1	8-5-2	6-5-1	6-6-2	9-5-1	2-0-0
2008-09	5-5-0	6-7-0	8-5-1	4-9-0	5-8-0	3-9-1	1-2-3
2009-10	10-2-2	5-6-3	8-5-1	7-5-0	5-2-0	6-8-1	2-2-2
2010-11	6-4-1	7-5-1	7-4-3	5-6-1	1-11-1	2-10-1	2-4-0
2011-12	7-4-0	4-9-1	10-5-0	5-6-1	7-3-2	8-6-2	0-2-0
2012-13	-	-	-	3-4-0	5-4-3	4-10-1	4-7-3
2013-14	10-1-0	9-5-0	5-5-4	10-3-1	4-3-0	9-4-1	5-1-2
2014-15	3-4-4	6-6-1	5-5-3	7-3-3	6-7-0	8-4-1	4-2-0
2015-16	3-6-1	6-8-0	9-3-2	9-5-0	5-6-1	7-6-0	0-5-0
2016-17	4-3-0	5-8-1	3-12-0	1-9-1	4-9-1	4-12-0	1-3-1
<b>Totals</b>	<b>192-154-47</b>	<b>199-212-60</b>	<b>224-183-67</b>	<b>218-186-64</b>	<b>187-200-52</b>	<b>242-226-54</b>	<b>79-73-24</b>

**RECORD SELLOUT STREAK**

The Avalanche registered 487 consecutive home sellouts from Nov. 9, 1995 to Oct. 14, 2006, the longest recorded streak in NHL history. That run came to an end on Oct. 16, 2006 against Chicago, the team's first non-sellout crowd since Nov. 1, 1995. The Avalanche celebrated its 500th sellout since the franchise moved to Denver with a 3-1 victory over the Detroit Red Wings on Jan. 20, 2007.

# ALL-TIME ATTENDANCE

## REGULAR SEASON HOME ATTENDANCE

SEASON	GM	TOTAL	AVERAGE	SELLOUTS	RANK
1979-80	40	429,672	10,742	5	-
1980-81	40	489,096	12,227	18	-
1981-82	40	604,817	15,120	24	-
1982-83	40	602,318	15,058	22	-
1983-84	40	599,420	14,986	22	-
1984-85	40	594,712	14,868	15	-
1985-86	40	591,376	14,784	16	-
1986-87	40	593,289	14,832	17	-
1987-88	40	597,707	14,943	14	-
1988-89	40	581,795	14,545	9	-
1989-90	40	603,193	15,080	8	-
1990-91	40	567,762	14,194	4	-
1991-92	40	558,967	13,974	3	-
1992-93	42	613,479	14,607	17	-
1993-94	42	600,695	14,302	3	-
1994-95	24	299,353	14,261	8	-
1995-96	41	656,708	16,017	38	-
1996-97	41	658,501	16,061	41	-
1997-98	41	658,501	16,061	41	-
1998-99	41	658,501	16,061	41	-
1999-00	41	738,287	18,007	41	-
2000-01	41	738,287	18,007	41	8th
2001-02	41	738,287	18,007	41	10th
2002-03	41	738,287	18,007	41	10th
2003-04	41	738,287	18,007	41	10th
2004-05	-	-	-	-	-
2005-06	41	738,287	18,007	41	11th
2006-07	41	722,127	17,613	15	13th
2007-08	41	690,552	16,843	13	17th
2008-09	41	632,602	15,429	7	26th
2009-10	41	571,849	13,948	5	27th
2010-11	41	607,650	14,821	5	24th
2011-12	41	635,440	15,499	5	23rd
2012-13	24	370,677	15,445	3	26th
2013-14	41	668,133	16,296	9	22nd
2014-15	41	663,247	16,177	12	23rd
2015-16	41	698,327	17,032	10	19th
2016-17	41	608,252	14,835	2	25th
<b>TOTAL</b>	<b>1472</b>	<b>22,858,440</b>	<b>15,529</b>	<b>698</b>	-
<b>Colorado Totals</b>	<b>844</b>	<b>13,930,789</b>	<b>16,506</b>	<b>493</b>	-
<b>McNichols</b>	<b>164</b>	<b>2,632,211</b>	<b>16,050</b>	<b>161</b>	-
<b>Pepsi Center</b>	<b>679</b>	<b>11,248,483</b>	<b>16,566</b>	<b>331</b>	-
<b>Coors Field</b>	<b>1</b>	<b>50,095</b>	<b>50,095</b>	<b>1</b>	-

## AVALANCHE PLAYOFF ATTENDANCE (SINCE 1995-96)

SEASON	GM	TOTAL	AVERAGE	SELLOUTS
1995-96	11	176,671	16,061	11
1996-97	9	144,549	16,061	9
1997-98	4	64,244	16,061	4
1998-99	9	144,549	16,061	9
1999-00	9	162,063	18,007	9
2000-01	13	234,091	18,007	13
2001-02	11	198,077	18,007	11
2002-03	4	72,028	18,007	4
2003-04	6	108,042	18,007	6
2005-06	4	72,028	18,007	4
2007-08	5	90,035	18,007	5
2009-10	3	54,021	18,007	3
2013-14	4	73,405	18,351	4
<b>Colorado</b>	<b>92</b>	<b>1,593,803</b>	<b>17,324</b>	<b>92</b>

## ALL-TIME COACHES

	YEARS	GM	Regular Season				Pct.	Playoffs	
			W	L	T/OT	W		L	
Jacques Demers	1979-80	80	25	44	11	.381	0	0	
<b>Totals</b>	<b>1 Season</b>	<b>80</b>	<b>25</b>	<b>44</b>	<b>11</b>	<b>.381</b>	<b>0</b>	<b>0</b>	
Maurice Filion	1980-81	6	1	3	2	.333	0	0	
<b>Totals</b>	<b>1 Season</b>	<b>6</b>	<b>1</b>	<b>3</b>	<b>2</b>	<b>.333</b>	<b>0</b>	<b>0</b>	
Michel Bergeron	1980-81	74	29	29	16	.507	2	3	
Michel Bergeron	1981-82	80	33	31	16	.513	7	9	
Michel Bergeron	1982-83	80	34	34	12	.500	1	3	
Michel Bergeron	1983-84	80	42	28	10	.587	5	4	
Michel Bergeron	1984-85	80	41	30	9	.569	9	9	
Michel Bergeron	1985-86	80	43	31	6	.575	0	3	
Michel Bergeron	1986-87	80	31	39	10	.450	7	6	
Michel Bergeron	1989-90	80	12	61	7	.194	0	0	
<b>Totals</b>	<b>8 Seasons</b>	<b>634</b>	<b>265</b>	<b>283</b>	<b>86</b>	<b>.486</b>	<b>31</b>	<b>37</b>	
Andre Savard	1987-88	24	10	13	1	.438	0	0	
<b>Totals</b>	<b>1 Season</b>	<b>24</b>	<b>10</b>	<b>13</b>	<b>1</b>	<b>.438</b>	<b>0</b>	<b>0</b>	
Ron Lapointe	1987-88	56	22	30	4	.429	0	0	
Ron Lapointe	1988-89	33	11	20	2	.364	0	0	
<b>Totals</b>	<b>2 Seasons</b>	<b>89</b>	<b>33</b>	<b>50</b>	<b>6</b>	<b>.404</b>	<b>0</b>	<b>0</b>	
Jean Perron	1988-89	47	16	26	5	.394	0	0	
<b>Totals</b>	<b>1 Season</b>	<b>47</b>	<b>16</b>	<b>26</b>	<b>5</b>	<b>.394</b>	<b>0</b>	<b>0</b>	
Dave Chambers	1990-91	80	16	50	14	.288	0	0	
Dave Chambers	1991-92	18	3	14	1	.194	0	0	
<b>Totals</b>	<b>2 Seasons</b>	<b>98</b>	<b>19</b>	<b>64</b>	<b>15</b>	<b>.270</b>	<b>0</b>	<b>0</b>	
Pierre Page	1991-92	62	17	34	11	.363	0	0	
Pierre Page	1992-93	84	47	27	10	.619	2	4	
Pierre Page	1993-94	84	34	42	8	.452	0	0	
<b>Totals</b>	<b>3 Seasons</b>	<b>230</b>	<b>98</b>	<b>103</b>	<b>29</b>	<b>.489</b>	<b>2</b>	<b>4</b>	
Marc Crawford	1994-95	48	30	13	5	.677	2	4	
Marc Crawford	1995-96	82	47	25	10	.634	16	6	
Marc Crawford	1996-97	82	49	24	9	.652	10	7	
Marc Crawford	1997-98	82	39	26	17	.579	3	4	
<b>Totals</b>	<b>4 Seasons</b>	<b>294</b>	<b>165</b>	<b>88</b>	<b>41</b>	<b>.631</b>	<b>31</b>	<b>21</b>	
Bob Hartley	1998-99	82	44	28	10	.598	11	8	
Bob Hartley	1999-00	82	42	29	11	.579	11	6	
Bob Hartley	2000-01	82	52	20	10	.695	16	7	
Bob Hartley	2001-02	82	45	29	8	.598	11	10	
Bob Hartley	2002-03	31	10	12	9	.468	0	0	
<b>Totals</b>	<b>5 Seasons</b>	<b>359</b>	<b>193</b>	<b>118</b>	<b>48</b>	<b>.604</b>	<b>49</b>	<b>31</b>	
Tony Granato	2002-03	51	32	15	4	.667	3	4	
Tony Granato	2003-04	82	40	29	13	.567	6	5	
Tony Granato	2008-09	82	32	45	5	.421	0	0	
<b>Totals</b>	<b>3 Seasons</b>	<b>215</b>	<b>104</b>	<b>89</b>	<b>22</b>	<b>.535</b>	<b>9</b>	<b>9</b>	
Joel Quenneville	2005-06	82	43	30	9	.579	4	5	
Joel Quenneville	2006-07	82	44	31	7	.579	0	0	
Joel Quenneville	2007-08	82	44	31	7	.579	4	6	
<b>Totals</b>	<b>3 Seasons</b>	<b>246</b>	<b>131</b>	<b>92</b>	<b>23</b>	<b>.579</b>	<b>8</b>	<b>11</b>	
Joe Sacco	2009-10	82	43	30	9	.579	2	4	
Joe Sacco	2010-11	82	30	44	8	.415	0	0	
Joe Sacco	2011-12	82	41	35	6	.537	0	0	
Joe Sacco	2012-13	48	16	25	7	.406	0	0	
<b>Totals</b>	<b>4 Seasons</b>	<b>294</b>	<b>130</b>	<b>134</b>	<b>30</b>	<b>.493</b>	<b>2</b>	<b>4</b>	
Patrick Roy	2013-14	82	52	22	8	.683	3	4	
Patrick Roy	2014-15	82	39	31	12	.549	0	0	
Patrick Roy	2015-16	82	39	39	4	.500	0	0	
<b>Totals</b>	<b>3 Seasons</b>	<b>246</b>	<b>130</b>	<b>92</b>	<b>24</b>	<b>.577</b>	<b>3</b>	<b>4</b>	
Jared Bednar	2016-17	82	22	56	4	.293	0	0	
<b>Totals</b>	<b>1 Season</b>	<b>82</b>	<b>22</b>	<b>56</b>	<b>4</b>	<b>.293</b>	<b>0</b>	<b>0</b>	

# GENERAL MANAGERS, ASSISTANT COACHES, CAPTAINS

## GENERAL MANAGERS

NAME	YEAR
Maurice Filion	1979-80 to 1987-88
Martin Madden/Maurice Filion	1988-89 to 1989-90
Pierre Page	1990-91 to 1993-94
Pierre Lacroix	1994-95 to 2005-06
Francois Giguere	2006-07 to 2008-09
Greg Sherman	2009-10 to 2012-13
Joe Sakic	2013-14 to present

## ASSISTANT COACHES

YEAR		YEAR	
Andre Boudrias	1979-80	Jacques Cloutier, Mike Foligno	1997-98
Andre Boudrias, Michel Bergeron	1980-81	Jacques Cloutier, Bryan Trottier	1998-01
Charles Thiffault	1981-82	Jacques Cloutier, Eric Lacroix, Bryan Trottier	2001-02
Jacques Martin, Don Jackson, Simon Nolet, Charles Thiffault	1982-83	Jacques Cloutier, Tony Granato, Paul Jerrard, Rick Tocchet	2002-03
Simon Nolet, Charles Thiffault	1983-84	Jacques Cloutier, Rick Tocchet	2003-04
Don Jackson, Andre Savard, Simon Nolet, Guy Lapointe	1984-85	Jacques Cloutier, Tony Granato	2005-06
Simon Nolet, Ron Harris	1985-86	Jacques Cloutier, Tony Granato, Jeff Hackett	2006-08
Simon Nolet, Charles Thiffault, Guy Lapointe	1986-87	Jacques Cloutier, Dave Barr, Jeff Hackett	2008-09
Guy Lapointe, Alain Chainey	1987-88	Sylvain Lefebvre, Steve Konowalchuk, Adam Deadmarsh, Jocelyn Thibault	2009-10
Guy Lapointe, Alain Chainey, Serge Aubry	1988-89	Sylvain Lefebvre, Steve Konowalchuk, Adam Deadmarsh, Kirk McLean	2010-11
Guy Lapointe, Alain Chainey, Serge Aubry, Robbie Ftorek	1989-90	Sylvain Lefebvre, Adam Deadmarsh, Tim Army, Kirk McLean	2011-12
Jacques Martin, Robbie Ftorek	1990-91	Tim Army, David Quinn, Kirk McLean	2012-13
Jacques Martin, Don Jackson, Andre Savard	1991-92	Tim Army, Andre Tourigny, Mario Duhamel	2013-14
Andre Savard, Clement Jodoin	1992-93	Francois Allaire, Adam Foote	
Clement Jodoin, Lucien Deblois	1993-94	Tim Army, Andre Tourigny, Mario Duhamel	2014-15
Jacques Martin, Joel Quenneville	1994-95	Francois Allaire, Adam Foote	
Joel Quenneville, Jacques Cloutier, Jacques Martin	1995-96	Tim Army, Dave Farrish, Francois Allaire	2015-16
Joel Quenneville, Jacques Cloutier, Mike Foligno	1996-97	Tim Army, Dave Farrish, Nolan Pratt	2016-17
		Francois Allaire	

## CAPTAINS

YEAR		YEAR	
Marc Tardif	1979-80 to 1980-81	Mike Hough	1991-92
Robbie Ftorek, Andre Dupont	1981-82	Joe Sakic	1992-93 to 2008-09
Mario Marois	1982-83 to 1984-85	Adam Foote	2009-10 to 2010-11
Mario Marois, Peter Stastny	1985-86	Milan Hejduk	2011-12
Peter Stastny	1986-87 to 1989-90	Gabriel Landeskog	2012-13 to present
Joe Sakic, Steven Finn	1990-91		

## MOST TEAM GOALS, FRANCHISE HISTORY

G	DATE (Final Score)	G	DATE (Final Score)
12	Dec. 5, 1995 vs. San Jose (12-2)	10	March 6, 1993 vs. NY Rangers (10-2)
12	Oct. 20, 1984 at Toronto (12-3)	10	March 5, 1992 at Hartford (10-4)
12	Feb. 1, 1983 vs. Hartford (12-3)	10	Feb. 10, 1985 at Hartford (10-4)
11	March 26, 1995 at Ottawa (11-4)	10	Dec. 29, 1984 vs. Pittsburgh (10-2)
11	Oct. 22, 1983 vs. Minnesota North Stars (11-2)	10	March 5, 1983 vs. Hartford (10-3)
11	Feb. 22, 1981 at Washington (11-7)	10	Dec. 7, 1982 vs. Boston (10-5)

# FRANCHISE CAREER LEADERS

## GAMES PLAYED

Joe Sakic	1378
Milan Hejduk	1020
Adam Foote	967
Michel Goulet	813
Peter Stastny	737
Alain Cote	696
Cody McLeod	659
Anton Stastny	650
Steven Finn	605
Alex Tanguay	598

## GOALS

Joe Sakic	625
Michel Goulet	456
Peter Stastny	380
Milan Hejduk	375
Anton Stastny	252
Peter Forsberg	217
Matt Duchene	174
Alex Tanguay	167
Valeri Kamensky	166
Paul Stastny	160

## ASSISTS

Joe Sakic	1016
Peter Stastny	668
Peter Forsberg	538
Michel Goulet	490
Milan Hejduk	430
Anton Stastny	384
Dale Hunter	322
Alex Tanguay	321
Paul Stastny	298
Valeri Kamensky	248

## POINTS

Joe Sakic	1641
Peter Stastny	1048
Michel Goulet	946
Milan Hejduk	805
Peter Forsberg	755
Anton Stastny	636
Alex Tanguay	488
Dale Hunter	464
Paul Stastny	458
Matt Duchene	418

## PENALTY MINUTES

Dale Hunter	1562
Steven Finn	1514
Cody McLeod	1359
Paul Gillis	1354
Adam Foote	1279
Randy Moller	1002
Mario Marois	778
Adam Deadmarsh	723
Peter Stastny	687
Gord Donnelly	668

## POWER-PLAY GOALS

Joe Sakic	205
Michel Goulet	146
Milan Hejduk	140
Peter Stastny	120
Anton Stastny	80
Peter Forsberg	57
Valeri Kamensky	51
Owen Nolan	49
Paul Stastny	47
Adam Deadmarsh	45

## SHORT-HANDED GOALS

Joe Sakic	32
Peter Forsberg	15
Michel Goulet	15
Alain Cote	10
Scott Young	10
Mike Hough	9
Dale Hunter	9
Mats Sundin	8
Stephane Yelle	7
(3) Players Tied	6

## GAME-WINNING GOALS

Joe Sakic	86
Milan Hejduk	59
Michel Goulet	48
Peter Stastny	43
Peter Forsberg	38
Anton Stastny	31
Matt Duchene	28
Alex Tanguay	28
Paul Stastny	24
Claude Lemieux	23

## MULTI-POINT GAMES

Joe Sakic	473
Peter Stastny	313
Michel Goulet	256
Peter Forsberg	222
Milan Hejduk	198
Anton Stastny	167
Alex Tanguay	125
Dale Hunter	117
Paul Stastny	116

## GOALS BY DEFENSEMAN

Sandis Ozolinsh	72
John-Michael Liles	68
Rob Blake	62
Adam Foote	56
Jeff Brown	53
Tyson Barrie	47
Erik Johnson	41
Alexei Gusarov	38
Mario Marois	38
Curtis Leschyshyn	34

## ASSISTS BY DEFENSEMAN

John-Michael Liles	207
Adam Foote	203
Sandis Ozolinsh	181
Mario Marois	162
Rob Blake	146
Tyson Barrie	144
Alexei Gusarov	121
Randy Moller	119
Jeff Brown	117
Curtis Leschyshyn	107

## POINTS BY DEFENSEMAN

John-Michael Liles	275
Adam Foote	259
Sandis Ozolinsh	253
Rob Blake	208
Mario Marois	200
Tyson Barrie	191
Jeff Brown	170
Alexei Gusarov	159
Randy Moller	152
Erik Johnson	146

## APPEARANCES

Patrick Roy	478
Semyon Varlamov	289
Peter Budaj	242
Dan Bouchard	226
Mario Gosselin	192
Stephane Fiset	188
David Aebischer	174
Ron Tugnutt	153
Clint Malarchuk	139
Craig Anderson	104

## WINS

Patrick Roy	262
Semyon Varlamov	139
Dan Bouchard	107
Peter Budaj	101
David Aebischer	89
Stephane Fiset	84
Mario Gosselin	79
Clint Malarchuk	62
Craig Anderson	51
Jose Theodore	42

## SHUTOUTS

Patrick Roy	37
Semyon Varlamov	17
David Aebischer	13
Peter Budaj	9
Craig Anderson	7
Stephane Fiset	6
Mario Gosselin	6
Dan Bouchard	5
Clint Malarchuk	5
J.S. Giguere	4

## GOALS-AGAINST AVERAGE

### MINIMUM 50 GAMES

Patrick Roy	2.27
David Aebischer	2.35
J.S. Giguere	2.51
Craig Billington	2.61
Semyon Varlamov	2.70
Jose Theodore	2.76
Peter Budaj	2.83
Craig Anderson	2.83
Jocelyn Thibault	2.96
Stephane Fiset	3.32

## SAVE PERCENTAGE

### MINIMUM 50 GAMES

Patrick Roy	.918
Semyon Varlamov	.916
David Aebischer	.915
J.S. Giguere	.914
Calvin Pickard	.914
Craig Anderson	.911
Craig Billington	.910
Jose Theodore	.902
Peter Budaj	.901

## MINUTES

Patrick Roy	28317
Semyon Varlamov	16555
Dan Bouchard	13370
Peter Budaj	13313
Mario Gosselin	10525
Stephane Fiset	10384
David Aebischer	9992
Ron Tugnutt	8356
Clint Malarchuk	7984
Craig Anderson	6045

# SINGLE SEASON LEADERS

## GAMES PLAYED

84	Joe Sakic	1993-94
84	Mats Sundin	1993-94
84	Mike Ricci	1993-94
82	(52) Players Tied	

## GOALS

57	Michel Goulet	1982-83
56	Michel Goulet	1983-84
55	Michel Goulet	1984-85
54	Joe Sakic	2000-01
53	Michel Goulet	1985-86
52	Jacques Richard	1980-81
51	Joe Sakic	1995-96
50	Milan Hejduk	2002-03
49	Michel Goulet	1986-87
48	Joe Sakic	1992-93
48	Joe Sakic	1990-91
48	Michel Goulet	1987-88

## ASSISTS

93	Peter Stastny	1981-82
86	Peter Forsberg	1995-96
81	Peter Stastny	1985-86
77	Peter Forsberg	2002-03
77	Peter Stastny	1982-83
73	Peter Stastny	1983-84
70	Peter Stastny	1980-81
69	Joe Sakic	1995-96
68	Peter Stastny	1984-85
67	Peter Forsberg	1998-99
67	Mats Sundin	1992-93

## POINTS

139	Peter Stastny	1981-82
124	Peter Stastny	1982-83
122	Peter Stastny	1985-86
122	Michel Goulet	1983-84
120	Joe Sakic	1995-96
119	Peter Stastny	1983-84
118	Joe Sakic	2000-01
116	Peter Forsberg	1995-96
114	Mats Sundin	1992-93
111	Peter Stastny	1987-88

## PENALTY MINUTES

301	Gord Donnelly	1987-88
272	Dale Hunter	1981-82
267	Paul Gillis	1986-87
265	Dale Hunter	1985-86
259	Jeff Odgers	1998-99
250	Chris Simon	1995-96
235	Steven Finn	1988-89
234	Paul Gillis	1989-90
232	Dale Hunter	1983-84
228	Steven Finn	1990-91

## SHOTS-ON-GOAL

339	Joe Sakic	1995-96
332	Joe Sakic	2000-01
315	Claude Lemieux	1995-96
292	Claude Lemieux	1998-99
284	Michel Goulet	1987-88
279	Joe Sakic	1993-94
276	Jeff Brown	1988-89
276	Michel Goulet	1986-87
270	Gabriel Landeskog	2011-12
269	Rob Blake	2002-03

## POWER PLAY GOALS

29	Michel Goulet	1987-88
28	Michel Goulet	1985-86
20	Joe Sakic	1992-93
20	Peter Stastny	1987-88
19	Joe Sakic	2000-01
18	Milan Hejduk	2002-03
18	Valeri Kamensky	1995-96
17	Joe Sakic	1995-96
17	Owen Nolan	1991-92
17	Michel Goulet	1986-87
17	Michel Goulet	1984-85

## SHORT-HANDED GOALS

6	Joe Sakic	1995-96
6	Scott Young	1992-93
6	Michel Goulet	1981-82
5	Joe Sakic	1998-99
4	Peter Forsberg	1996-97
4	Mats Sundin	1992-93
4	Michel Goulet	1982-83
3	(21) Players Tied	

## GAME-WINNING GOALS

16	Michel Goulet	1983-84
12	Joe Sakic	2000-01
10	Claude Lemieux	1995-96
10	Mike Ricci	1992-93
9	Marek Svatos	2005-06
9	Milan Hejduk	2000-01
9	Milan Hejduk	1999-00
9	Joe Sakic	1993-94
9	Mats Sundin	1992-93
9	Peter Stastny	1984-85

## PLUS / MINUS

+62	Michel Goulet	1983-84
+52	Peter Forsberg	2002-03
+52	Milan Hejduk	2002-03
+51	Mario Marois	1983-84
+45	Joe Sakic	2000-01
+41	Normand Rochefort	1983-84
+35	Dale Hunter	1983-84
+35	Alex Tanguay	2000-01
+35	Michel Goulet	1981-82
+34	Alex Tanguay	2002-03

## GOALS BY DEFENSEMAN

23	Sandis Ozolinsh	1996-97
21	Jeff Brown	1988-89
20	Steve Duchesne	1992-93
17	Rob Blake	2002-03
16	Rob Blake	2001-02
16	Sandis Ozolinsh	1999-00
16	Jeff Brown	1987-88
14	John-Michael Liles	2006-07
14	Rob Blake	2005-06
14	John-Michael Liles	2005-06

## ASSISTS BY DEFENSEMAN

62	Steve Duchesne	1992-93
52	Ray Bourque	2000-01
47	Jeff Brown	1988-89
45	Sandis Ozolinsh	1996-97
41	Tyson Barrie	2014-15
40	John-Michael Liles	2010-11
40	Rob Blake	2001-02
38	Sandis Ozolinsh	1997-98
37	(4) Players Tied	

## POINTS BY DEFENSEMAN

82	Steve Duchesne	1992-93
68	Sandis Ozolinsh	1996-97
68	Jeff Brown	1988-89
59	Ray Bourque	2000-01
56	Rob Blake	2001-02
53	Tyson Barrie	2014-15
52	Sandis Ozolinsh	1999-00
52	Jeff Brown	1987-88
51	Rob Blake	2005-06
51	Sandis Ozolinsh	1997-98
50	Sandis Ozolinsh	1995-96

## GOALS BY ROOKIE

39	Anton Stastny	1980-81
39	Peter Stastny	1980-81
35	Marian Stastny	1981-82
32	Marek Svatos	2005-06
28	Paul Stastny	2006-07
27	Andrei Kovalenko	1992-93
24	Nathan MacKinnon	2013-14
24	Matt Duchene	2009-10
23	Joe Sakic	1988-89
23	Mats Sundin	1990-91

## ASSISTS BY ROOKIE

70	Peter Stastny	1980-81
54	Marian Stastny	1981-82
50	Paul Stastny	2006-07
46	Anton Stastny	1980-81
44	Dale Hunter	1980-81
41	Andrei Kovalenko	1992-93
39	Nathan MacKinnon	2013-14
39	Joe Sakic	1988-89
36	Mats Sundin	1990-91
35	Peter Forsberg	1994-95

## POINTS BY ROOKIE

109	Peter Stastny	1980-81
89	Marian Stastny	1981-82
85	Anton Stastny	1980-81
78	Paul Stastny	2006-07
78	Andrei Kovalenko	1992-93
63	Nathan MacKinnon	2013-14
63	Dale Hunter	1980-81
62	Joe Sakic	1988-89
59	Mats Sundin	1990-91
55	Matt Duchene	2009-10

## SHOTS BY ROOKIE

270	Gabriel Landeskog	2011-12
241	Nathan MacKinnon	2013-14
232	Peter Stastny	1980-81
185	Paul Stastny	2006-07
180	Matt Duchene	2009-10
178	Milan Hejduk	1998-99
177	Anton Stastny	1980-81
176	Marian Stastny	1981-82
165	Marek Svatos	2005-06
165	Wojtek Wolski	2006-07

## GW GOALS BY ROOKIE

9	Marek Svatos	2005-06
6	Paul Stastny	2006-07
5	Nathan MacKinnon	2013-14
5	Gabriel Landeskog	2011-12
5	Milan Hejduk	1998-99
4	Andrei Kovalenko	1992-93
4	Anton Stastny	1980-81
4	Peter Stastny	1980-81
3	(8) Players Tied	

# SINGLE SEASON / YEAR-BY-YEAR LEADERS

## APPEARANCES

71	Craig Anderson	2009-10
65	Patrick Roy	1997-98
63	Semyon Varlamov	2013-14
63	Patrick Roy	2002-03
63	Patrick Roy	2001-02
63	Patrick Roy	1999-00
62	David Aebischer	2003-04
62	Patrick Roy	2000-01
62	Patrick Roy	1996-97
61	Patrick Roy	1998-99

## WINS

41	Semyon Varlamov	2013-14
40	Patrick Roy	2000-01
38	Craig Anderson	2009-10
38	Patrick Roy	1996-97
35	Patrick Roy	2002-03
32	David Aebischer	2003-04
32	Patrick Roy	2001-02
32	Patrick Roy	1999-00
32	Patrick Roy	1998-99
31	(2) Players Tied	

## SHUTOUTS

9	Patrick Roy	2001-02
7	Craig Anderson	2009-10
7	Patrick Roy	1996-97
5	Semyon Varlamov	2014-15
5	Patrick Roy	2002-03
5	Patrick Roy	1998-99
4	Semyon Varlamov	2011-12
4	David Aebischer	2003-04
4	Patrick Roy	2000-01
4	Patrick Roy	1997-98
4	Clint Malarchuk	1985-86

## GOALS-AGAINST AVERAGE

QUALIFIERS (OR 25 GP)		
1.94	Patrick Roy	2001-02
2.09	David Aebischer	2003-04
2.18	Patrick Roy	2002-03
2.21	Patrick Roy	2000-01
2.24	David Aebischer	2000-01
2.27	J.S. Giguere	2011-12
2.28	Patrick Roy	1999-00
2.29	Patrick Roy	1998-99
2.32	Patrick Roy	1996-97
2.34	Jocelyn Thibault	1994-95

## SAVE PERCENTAGE

QUALIFIERS (OR 25 GP)		
.927	Semyon Varlamov	2013-14
.925	Patrick Roy	2001-02
.924	David Aebischer	2003-04
.923	Patrick Roy	1996-97
.921	Semyon Varlamov	2014-15
.920	Patrick Roy	2002-03
.919	J.S. Giguere	2011-12
.917	Jocelyn Thibault	1994-95
.917	Patrick Roy	1998-99
.917	Craig Anderson	2009-10

## MINUTES

4235	Craig Anderson	2009-10
3835	Patrick Roy	1997-98
3773	Patrick Roy	2001-02
3769	Patrick Roy	2002-03
3704	Patrick Roy	1999-00
3703	David Aebischer	2003-04
3698	Patrick Roy	1996-97
3648	Patrick Roy	1998-99
3640	Semyon Varlamov	2013-14
3585	Patrick Roy	2000-01

## YEAR-BY-YEAR LEADERS

YEAR	GOALS	ASSISTS	POINTS	PIM	PP GOALS	
1979-80	R. Cloutier	42	R. Cloutier	46	R. Cloutier	13
1980-81	J. Richard	52	Pe. Stastny	70	D. Hunter	16
1981-82	Pe. Stastny	46	Pe. Stastny	93	D. Hunter	272
1982-83	M. Goulet	57	Pe. Stastny	77	D. Hunter	206
1983-84	M. Goulet	56	Pe. Stastny	73	D. Hunter	232
1984-85	M. Goulet	55	Pe. Stastny	68	D. Hunter	209
1985-86	M. Goulet	53	Pe. Stastny	81	D. Hunter	265
1986-87	M. Goulet	49	Pe. Stastny	52	B. McRae	149
1987-88	M. Goulet	48	Pe. Stastny	65	G. Donnelly	301
1988-89	W. Poddubny	38	Pe. Stastny	50	S. Finn	235
1989-90	J. Sakic	39	J. Sakic	63	J. Sakic	102
1990-91	J. Sakic	48	J. Sakic	61	J. Sakic	109
1991-92	O. Nolan	42	J. Sakic	65	J. Sakic	94
1992-93	J. Sakic	48	M. Sundin	67	M. Sundin	114
1993-94	M. Sundin	32	J. Sakic	64	J. Sakic	92
1994-95	O. Nolan	30	J. Sakic	43	J. Sakic	62
1995-96	J. Sakic	51	P. Forsberg	86	J. Sakic	120
1996-97	A. Deadmarsh	33	P. Forsberg	58	P. Forsberg	86
1997-98	J. Sakic	27	P. Forsberg	66	P. Forsberg	91
1998-99	J. Sakic	41	P. Forsberg	67	P. Forsberg	97
1999-00	M. Hejduk	36	J. Sakic	53	J. Sakic	81
2000-01	J. Sakic	54	J. Sakic	64	J. Sakic	118
2001-02	J. Sakic	26	J. Sakic	53	J. Sakic	79
2002-03	M. Hejduk	50	P. Forsberg	77	P. Forsberg	106
2003-04	M. Hejduk	35	Sakic/Tanguay	54	J. Sakic	87
2004-05	--	--	--	--	--	--
2005-06	Sakic/Svatos	32	J. Sakic	55	J. Sakic	87
2006-07	J. Sakic	36	J. Sakic	64	J. Sakic	100
2007-08	M. Hejduk	29	Pa. Stastny	47	Pa. Stastny	71
2008-09	M. Hejduk	27	R. Smyth	33	Hejduk/Smyth	59
2009-10	C. Stewart	28	Pa. Stastny	59	Pa. Stastny	79
2010-11	Duchene/Jones	27	Duchene/Liles	40	M. Duchene	67
2011-12	G. Landeskog	22	R. O'Reilly	37	R. O'Reilly	55
2012-13	P. Parenteau	18	M. Duchene	26	Duchene/Parenteau	43
2013-14	R. O'Reilly	28	M. Duchene	47	M. Duchene	70
2014-15	J. Iginla	29	T. Barrie	41	Iginla/Landeskog	59
2015-16	M. Duchene	30	C. Soderberg	39	M. Duchene	59
2016-17	M. Rantanen	20	N. MacKinnon	37	N. MacKinnon	53
					N. Zadorov	73
					G. Landeskog	5

FRANCHISE RECORD BOOK



# YEAR-BY-YEAR LEADERS

## YEAR-BY-YEAR LEADERS

YEAR	SH GOALS	GW GOALS	PLUS/MINUS	SHOTS	TOI/GAME
1979-80	(4) Players Tied	1 M. Tardif	4 R. Ftorek	+6 R. Cloutier	254 --
1980-81	(3) Players Tied	2 J. Richard	6 M. Marois	+11 M. Goulet	265 --
1981-82	M. Goulet	6 R. Cloutier	5 M. Goulet	+35 M. Goulet	251 --
1982-83	M. Goulet	4 A. Stastny	7 M. Goulet	+30 M. Goulet	256 --
1983-84	W. Paierment	3 M. Goulet	16 M. Goulet	+62 M. Goulet	239 --
1984-85	Hunter/McKegney	3 Pe. Stastny	9 B. Bell	+30 M. Goulet	257 --
1985-86	Anderson/Cote	3 Pe. Stastny	8 D. Shaw	+13 M. Goulet	244 --
1986-87	(3) Players Tied	2 M. Goulet	6 J. Brown	+11 M. Goulet	276 --
1987-88	Eagles/Jackson	2 (3) Players Tied	4 G. Duchesne	+8 M. Goulet	284 --
1988-89	M. Hough	3 P. Stastny	5 R. Moller	+2 J. Brown	276 --
1989-90	C. Loisel	3 J. Brown	3 C. Wolanin	+2 J. Sakic	234 --
1990-91	J. Sakic	3 J. Sakic	7 S. Morin	+6 J. Sakic	245 --
1991-92	J. Sakic	3 G. Paslawski	4 M. Tatarinov	+8 M. Sundin	231 --
1992-93	S. Young	6 M. Ricci	10 C. Leschyshyn	+25 J. Sakic	264 --
1993-94	M. Ricci	3 J. Sakic	9 C. Wolanin	+16 J. Sakic	279 --
1994-95	S. Young	3 O. Nolan	8 C. Leschyshyn	+29 S. Young	167 --
1995-96	J. Sakic	6 C. Lemieux	10 C. Leschyshyn	+32 J. Sakic	339 --
1996-97	P. Forsberg	4 K. Jones	7 P. Forsberg	+31 J. Sakic	261 --
1997-98	P. Forsberg	3 P. Forsberg	7 U. Krupp	+21 C. Lemieux	261 --
1998-99	J. Sakic	5 C. Lemieux	8 P. Forsberg	+27 C. Lemieux	292 --
1999-00	(3) Players Tied	1 M. Hejduk	9 J. Sakic	+30 J. Sakic	242 A. Foote 25:52
2000-01	J. Sakic	3 J. Sakic	12 J. Sakic	+45 J. Sakic	332 R. Bourque 26:06
2001-02	(6) Players Tied	1 C. Drury	6 G. deVries	+18 J. Sakic	260 R. Blake 27:35
2002-03	R. Blake	2 D. Morris	7 Forsberg/Hejduk	+52 R. Blake	269 R. Blake 26:21
2003-04	D. Hinote	2 M. Hejduk	6 A. Tanguay	+30 J. Sakic	253 R. Blake 24:23
2004-05	--	--	--	--	--
2005-06	(3) Players Tied	2 M. Svatos	9 M. Hejduk	+13 R. Blake	264 R. Blake 24:22
2006-07	B. Richardson	3 Hejduk/Stastny	6 K. Klee	+18 J. Sakic	258 B. Clark 23:40
2007-08	Finger/Hejduk	1 Svatos/Wolski	6 Pa. Stastny	+22 M. Hejduk	205 B. Clark 23:09
2008-09	(4) Players Tied	1 (3) Players Tied	3 B. Guite	+2 R. Smyth	257 S. Hannan 22:22
2009-10	Jones/O'Reilly	2 C. Stewart	5 W. Wolski	+15 C. Stewart	221 K. Quincey 23:36
2010-11	Mauldin/Winnik	2 D. Jones	4 G. Mauldin	+5 M. Duchene	202 J. Liles 22:00
2011-12	(5) Players Tied	1 Jones/Landeskog	5 G. Landeskog	+20 G. Landeskog	270 K. Quincey 22:21
2012-13	G. Landeskog	3 M. Duchene	3 C. Kobasew	+6 M. Duchene	132 T. Barrie 21:34
2013-14	(3) Players Tied	1 Duchene/O'Reilly	6 G. Landeskog	+21 N. MacKinnon	241 E. Johnson 23:00
2014-15	(4) Players Tied	1 Duchene/Tanguay	4 T. Barrie	+5 G. Landeskog	214 E. Johnson 24:25
2015-16	Comeau/Johnson	2 Duchene/MacKinnon	6 Z. Redmond	+5 N. MacKinnon	245 F. Beauchemin 25:04
2016-17	N. MacKinnon	2 N. MacKinnon	4 S. Henley	+1 N. MacKinnon	251 T. Barrie 23:18

## OPPONENT RECORDS VS. AVALANCHE/NORDIQUES

### MOST CAREER POINTS

Ray Bourque	132
Wayne Gretzky	132
Ron Francis	111

### MOST CAREER ASSISTS

Ray Bourque	100
Wayne Gretzky	94
Ron Francis	74

### MOST CAREER GOALS

Stephane Richer	40
Wayne Gretzky	38
Cam Neely	38

### MOST POINTS IN A SEASON

1988-89	Chris Chelios, Montreal	16
1982-83	Rick Middleton, Boston	15
1990-91	Craig Janney, Boston	15
1981-82	Peter McNab, Boston	15

### MOST ASSISTS IN A SEASON

1988-89	Chris Chelios, Montreal	13
1993-94	Ray Bourque, Boston	12
1989-90	Ray Bourque, Boston	11
1991-92	Dale Hawerchuk, Buffalo	11
1985-86	Wayne Gretzky, Edmonton	11

### MOST GOALS IN A SEASON

1981-82	Peter McNab, Boston	9
1982-83	Steve Shutt, Montreal	8
1993-94	Adam Oates, Boston	8
1992-93	Alexander Mogilny, Buffalo	8
1982-83	Rick Middleton, Boston	8

## YEAR-BY-YEAR GOALTENDER LEADERS

YEAR	GAMES	WINS	SHUTOUTS	GAA	SAVE PCT.					
1979-80	M. Dion	50	M. Dion	15	M. Dion	3.70	--			
1980-81	M. Plasse	33	D. Bouchard	19	D. Bouchard	2	D. Bouchard	3.17	--	
1981-82	D. Bouchard	60	D. Bouchard	27	D. Bouchard	1	D. Bouchard	3.86	--	
1982-83	D. Bouchard	50	D. Bouchard	20	J. Garrett	3	D. Bouchard	4.01	D. Bouchard	.875
1983-84	D. Bouchard	56	D. Bouchard	29	Bouchard/Gosselin	1	D. Bouchard	3.20	D. Bouchard	.880
1984-85	M. Gosselin	35	M. Gosselin	19	Gosselin/Sevigny	1	M. Gosselin	3.34	M. Gosselin	.877
1985-86	C. Malarchuk	46	C. Malarchuk	26	C. Malarchuk	4	C. Malarchuk	3.21	C. Malarchuk	.895
1986-87	C. Malarchuk	54	C. Malarchuk	18	C. Malarchuk	1	M. Gosselin	3.18	C. Malarchuk	.884
1987-88	M. Gosselin	54	M. Gosselin	20	M. Brunetta	2	M. Brunetta	3.72	M. Brunetta	.874
1988-89	M. Gosselin	39	M. Gosselin	11	--	--	R. Tugnut	3.60	R. Tugnut	.890
1989-90	R. Tugnut	35	R. Tugnut	5	--	--	R. Tugnut	4.61	R. Tugnut	.856
1990-91	R. Tugnut	56	R. Tugnut	12	--	--	R. Tugnut	4.04	R. Tugnut	.885
1991-92	R. Tugnut	30	S. Fiset	7	(3) Players Tied	1	J. Cloutier	3.93	J. Cloutier	.876
1992-93	R. Hextall	54	R. Hextall	29	--	--	S. Fiset	3.40	R. Hextall	.888
1993-94	S. Fiset	50	S. Fiset	20	S. Fiset	2	J. Thibault	3.31	J. Thibault	.892
1994-95	S. Fiset	32	S. Fiset	17	S. Fiset	2	J. Thibault	2.34	J. Thibault	.917
1995-96	P. Roy	39	P. Roy/S. Fiset	22	P. Roy/S. Fiset	1	P. Roy	2.68	P. Roy	.909
1996-97	P. Roy	62	P. Roy	38	P. Roy	7	P. Roy	2.32	P. Roy	.923
1997-98	P. Roy	65	P. Roy	31	P. Roy	4	P. Roy	2.39	P. Roy	.916
1998-99	P. Roy	61	P. Roy	32	P. Roy	5	P. Roy	2.29	P. Roy	.917
1999-00	P. Roy	63	P. Roy	32	M. Denis	3	P. Roy	2.28	P. Roy	.914
2000-01	P. Roy	62	P. Roy	40	P. Roy	4	P. Roy	2.21	P. Roy	.913
2001-02	P. Roy	63	P. Roy	32	P. Roy	9	P. Roy	1.94	P. Roy	.925
2002-03	P. Roy	63	P. Roy	35	P. Roy	5	P. Roy	2.18	P. Roy	.920
2003-04	D. Aebischer	62	D. Aebischer	32	D. Aebischer	4	D. Aebischer	2.09	D. Aebischer	.924
2004-05	--	--	--	--	--	--	--	--	--	--
2005-06	D. Aebischer	43	D. Aebischer	25	D. Aebischer	3	P. Budaj	2.86	P. Budaj	.900
2006-07	P. Budaj	57	P. Budaj	31	P. Budaj	3	P. Budaj	2.68	P. Budaj	.905
2007-08	J. Theodore	53	J. Theodore	28	J. Theodore	3	J. Theodore	2.44	J. Theodore	.910
2008-09	P. Budaj	56	P. Budaj	20	P. Budaj	2	P. Budaj	2.86	P. Budaj	.899
2009-10	C. Anderson	71	C. Anderson	38	C. Anderson	7	C. Anderson	2.64	C. Anderson	.917
2010-11	P. Budaj	45	P. Budaj	15	P. Budaj	1	P. Budaj	3.20	C. Anderson	.897
2011-12	S. Varlamov	53	S. Varlamov	26	S. Varlamov	4	J. Giguere	2.27	J. Giguere	.919
2012-13	S. Varlamov	35	S. Varlamov	11	S. Varlamov	3	J. Giguere	2.84	J. Giguere	.908
2013-14	S. Varlamov	63	S. Varlamov	41	Giguere/Varlamov	2	S. Varlamov	2.41	S. Varlamov	.927
2014-15	S. Varlamov	57	S. Varlamov	28	S. Varlamov	5	S. Varlamov	2.56	S. Varlamov	.921
2015-16	S. Varlamov	57	S. Varlamov	27	S. Varlamov	2	S. Varlamov	2.81	S. Varlamov	.914
2016-17	C. Pickard	50	C. Pickard	15	C. Pickard	2	C. Pickard	2.98	C. Pickard	.904

### MOST SAVES, FRANCHISE HISTORY

NO	NAME	DATE	OPPONENT
70	Ron Tugnut	March 21, 1991	at Boston
54	Semyon Varlamov	Jan. 6, 2015	at Chicago
51	Semyon Varlamov	Dec. 11, 2016	at Toronto
51	Patrick Roy	Dec. 10, 1997	at Toronto
50	Semyon Varlamov	Feb. 16, 2013	at Edmonton
49	Semyon Varlamov	Oct. 28, 2014	San Jose
49	Jacques Cloutier	Feb. 23, 1991	at Calgary
49	Scott Gordon	Feb. 4, 1990	Boston

### MOST SAVES, AVALANCHE HISTORY

NO	NAME	DATE	OPPONENT
54	Semyon Varlamov	Jan. 6, 2015	at Chicago
51	Semyon Varlamov	Dec. 11, 2016	at Toronto
51	Patrick Roy	Dec. 10, 1997	at Toronto
50	Semyon Varlamov	Feb. 16, 2013	at Edmonton
49	Semyon Varlamov	Oct. 28, 2014	San Jose
48	Craig Anderson	Oct. 24, 2009	Detroit
48	Craig Anderson	March 14, 2010	at Dallas
48	Patrick Roy	Oct. 15, 1997	at Edmonton

### LONGEST WINNING STREAKS, GOALTENDER

PLAYER	GAMES	DATES	PLAYER	GAMES	DATES
Patrick Roy	11 games	Jan. 12 - Feb. 7, 1999	David Aebischer	7 games	Oct. 21 - Nov. 10, 2005
Stephane Fiset	9 games	Oct. 18 - Nov. 18, 1995	Patrick Roy	7 games	Jan. 10-30, 2001
Jocelyn Thibault	8 games	March 6-26, 1995	Patrick Roy	7 games	Oct. 10-28, 2000
J.S. Giguere	7 games	Oct. 10 - Dec. 6, 2013	Clint Malarchuk	7 games	Dec. 31, 1985 - Jan. 11, 1986
Andrew Raycroft	7 games	Nov. 29, 2008 - Jan. 10, 2009	Dan Bouchard	7 games	Nov. 24 - Dec. 10, 1983
David Aebischer	7 games	Jan. 3-17, 2006			

# ALL-TIME SCORING STREAKS

## LONGEST FRANCHISE SCORING STREAKS

GM	PLAYER	DATES
30	Mats Sundin	Oct. 8 - Dec. 10, 1992
20	*Paul Stastny	Feb. 3 - March 17, 2007
19	Peter Stastny	Nov. 29, 1983 - Jan. 14, 1984
18	Peter Stastny	Jan. 17 - Feb. 23, 1982
16	Alex Tanguay	Feb. 6 - March 7, 2003
16	Peter Stastny	Oct. 8 - Nov. 13, 1987
16	Peter Stastny	Feb. 10 - March 15, 1983
16	*Peter Stastny	Oct. 25 - Nov. 30, 1980
15	Steve Duchesne	Nov. 3-30, 1992
15	J.F. Sauve	Nov. 30, 1985 - Jan. 2, 1986
15	Michel Goulet	Feb. 25 - March 25, 1984
14	Joe Sakic	Feb. 29 - March 29, 2000
14	Michel Goulet	Oct. 19 - Nov. 22, 1985
13	*Nathan MacKinnon	Jan. 25 - March 6, 2014
13	Joe Sakic	March 12 - April 9, 2006
13	Milan Hejduk	Feb. 11 - March 7, 2003
13	Milan Hejduk	Dec. 6, 2002 - Jan. 2, 2003
13	Valeri Kamensky	March 2-31, 1993
13	Joe Sakic	Feb. 26 - March 24, 1992
13	Peter Stastny	Dec. 19, 1985 - Jan. 17, 1986
13	*Marian Stastny	Nov. 9 - Dec. 2, 1981
13	Marc Tardif	March 4-31, 1981
13	Michel Goulet	Nov. 24 - Dec. 21, 1980

\* - indicates rookie

## AVALANCHE GOAL / ASSIST STREAKS (SINCE 1995-96)

### LONGEST GOAL-SCORING STREAKS AVALANCHE HISTORY (Since 1995-96)

GM	PLAYER	DATES
7	Milan Hejduk	Feb. 11-23, 2003
7	Joe Sakic	Feb. 29 - March 14, 2000
7	Joe Sakic	Oct. 7-22, 1997
6	Joe Sakic	March 13-24, 2001
6	Peter Forsberg	Dec. 13-27, 1997
6	Peter Forsberg	March 3-14, 1997
5	Gabriel Landeskog	Feb. 12-20, 2015
5	Milan Hejduk	March 4-14, 2007
5	Milan Hejduk	March 29 - April 6, 2003
5	Chris Drury	Jan. 19-26, 2002
5	Adam Deadmarsh	Jan. 28 - Feb. 5, 1999
5	Valeri Kamensky	March 11-21, 1998
5	Claude Lemieux	Oct. 27 - Nov. 5, 1995

### LONGEST ASSIST STREAKS AVALANCHE HISTORY (Since 1995-96)

GM	PLAYER	DATES
10	Joe Sakic	Feb. 6-24, 2007
10	Joe Sakic	Dec. 27, 1999 - Jan. 17, 2000
9	John-Michael Liles	Oct. 7-26, 2010
8	Joe Sakic	Oct. 19 - Nov. 5, 2007
8	Andrew Brunette	March 7-25, 2007
8	Alex Tanguay	Feb. 8-21, 2003
8	Alex Tanguay	Nov. 1-16, 2000
7	Peter Forsberg	Jan. 2-13, 2004
7	Peter Forsberg	Jan. 6-18, 2001
7	Milan Hejduk	Nov. 15 - Dec. 1, 2000
7	Peter Forsberg	Dec. 26, 1998 - Jan. 6, 1999
7	Peter Forsberg	Oct. 15 - Nov. 2, 1998
7	Valeri Kamensky	April 2-18, 1998
7	Joe Sakic	Oct. 9-24, 1997
7	Valeri Kamensky	Dec. 1-13, 1995

## FRANCHISE ROOKIE GOAL-SCORING STREAKS

GM	PLAYER	DATES
5	Anton Stastny	Dec. 14-23, 1980
4	Paul Stastny	Feb. 6-13, 2007
4	Marek Svatos	Jan. 5-11, 2006
4	Andrei Kovalenko	Feb. 28 - March 6, 1993
4	Joe Sakic	Oct. 8-14, 1988
4	Marian Stastny	Oct. 28 - Nov. 4, 1981
4	Marian Stastny	Feb. 27 - March 6, 1982

## HAT TRICKS

	PLAYER	DATE	SCORE	GOALTENDER	
1979-80 (3)	1. Real Cloutier	Oct. 10, 1979	ATL 5 vs QUE 3	Daniel Bouchard	
	2. Marc Tardif	Mar. 29, 1980	QUE 7 at DET 9	Rogation Vachon	
	3. Real Cloutier	Mar. 30, 1980	NYI 9 vs QUE 6	Glenn Resch	
1980-81 (8)	4. John Wensink	Dec. 14, 1980	EDM 5 vs QUE 6	Ron Low (2) Ed Mio (1) Billy Smith	
	5. Marc Tardif	Jan. 31, 1981	NYI 1 vs QUE 5	Garry Bromley	
	6. Peter Stastny	Feb. 20, 1981	QUE 9 at VAN 3	Garry Bromley	
	7. Anton Stastny	Feb. 20, 1981	QUE 9 at VAN 3	Garry Bromley	
	8.* Peter Stastny (4 goals)	Feb. 22, 1981	QU 11 at WSH 7	Mike Palmateer (3) Wayne Stephenson (1)	
	9. Anton Stastny	Feb. 22, 1981	QUE 11 at WSH 7	Mike Palmateer (1) Wayne Stephenson (2)	
	10. Jacques Richard	Feb. 22, 1981	QUE 11 at WSH 7	Mike Palmateer (1) Wayne Stephenson (2)	
	11. Robbie Florek	Mar. 18, 1981	QUE 6 at WSH 4	Mike Palmateer (2) Dave Parro (1)	
	1981-82 (14)	12. Miroslav Frycer	Oct. 17, 1981	TOR 4 vs QUE 6	Michel Larocque
		13. Dale Hunter	Oct. 21, 1981	QUE 6 at WSH 3	Mike Palmateer
		14. Real Cloutier	Oct. 24, 1981	DET 3 vs QUE 8	Gilles Gilbert
15. Peter Stastny		Oct. 27, 1981	QUE 7 at LA 8	Mike Lessard	
16. Miroslav Frycer		Nov. 22, 1981	QUE 6 at BOS 1	Marco Baron	
17. Marc Tardif		Nov. 28, 1981	NJR 4 vs QUE 9	Steve Weeks	
18. Dale Hunter		Dec. 2, 1981	EDM 8 vs QUE 9	Ron Low	
19. Marc Tardif		Dec. 12, 1981	STL 6 vs QUE 4	Mike Liut	
20. Michel Goulet		Dec. 29, 1981	CHI 1 vs QUE 8	Tony Esposito (2) Murray Bannerman (1)	
21. Miroslav Frycer		Feb. 2, 1982	COL 7 vs QUE 8	Philippe Myre	
22. Miroslav Frycer		Feb. 16, 1982	WPG 3 vs QUE 7	Doug Soetaert	
23. Wilf Paiement		Mar. 13, 1982	CHI 3 vs QUE 9	Murray Bannerman	
24. Peter Stastny		Apr. 1, 1982	QUE 8 at BOS 5	Marco Baron (2) Rogation Vachon (1)	
25. Alain Cote		Apr. 1, 1982	QUE 8 at BOS 5	Rogation Vachon	
1982-83 (10)		26. Peter Stastny	Oct. 6, 1982	QUE 6 at BUF 4	Robert Sauve
		27. Peter Stastny	Oct. 9, 1982	BUF 4 vs QUE 6	Robert Sauve
		28. Marian Stastny	Oct. 21, 1982	PIT 4 vs QUE 8	Greg Millen
		29. Michel Goulet	Oct. 26, 1982	TOR 4 vs QUE 9	Michel Larocque
		30. Marian Stastny	Nov. 16, 1982	BOS 7 vs QUE 4	Pete Peeters
		31. Real Cloutier	Dec. 7, 1982	BOS 5 vs QUE 10	Pete Peeters (1) Mike Moffat (2)
		32. Peter Stastny	Dec. 11, 1982	QUE 7 at PIT 4	Dennis Herron
	33. Real Cloutier	Jan. 29, 1983	NJ 4 vs QUE 6	Glenn Resch	
	34. Michel Goulet	Mar. 5, 1983	HFD 3 vs QUE 10	Greg Millen (2) Mike Veisor (1) Greg Millen	
	35. Peter Stastny	Mar. 6, 1983	QUE 7 at HFD 3	Greg Millen	
	1983-84 (4)	36. Dale Hunter	Oct. 4, 1983	NYI 3 vs QUE 7	Roland Melanson
37. Anton Stastny		Oct. 8, 1983	BUF 2 vs QUE 9	Robert Sauve	
38. Michel Goulet		Jan. 17, 1984	BOS 3 vs QUE 7	Pete Peeters	
39. Michel Goulet		Mar. 8, 1984	QUE 8 at PIT 6	Dennis Herron	
1984-85 (7)		40. Tony McKegney	Oct. 31, 1984	QUE 5 at HFD 3	Greg Millen
	41. Marian Stastny	Dec. 1, 1984	HFD 4 vs QUE 8	Greg Millen	
	42. Michel Goulet	Dec. 29, 1984	PIT 2 vs QUE 10	Dennis Herron	
	43. Paul Gillis	Jan. 31, 1985	QUE 5 at BOS 6	Pete Peeters	
	44. Brent Ashton	Feb. 3, 1985	MIN 1 vs QUE 5	Don Beaupre	
	45. Brent Ashton	Mar. 5, 1985	BOS 4 vs QUE 6	Pete Peeters	
	46. Michel Goulet	Mar. 18, 1985	QUE 8 at BOS 4	Doug Keans	
	1985-86 (6)	47. Peter Stastny	Nov. 28, 1985	QUE 3 at BOS 0	Doug Keans
48.* Michel Goulet (4 goals)		Dec. 14, 1985	NJ 3 vs QUE 9	Alain Chevrier	
49. Brent Ashton		Dec. 14, 1985	NJ 3 vs QUE 9	Alain Chevrier	
50. Michel Goulet		Mar. 8, 1986	QUE 6 at HFD 3	Mike Liut	
51.* Michel Goulet (4 goals)		Mar. 17, 1986	QUE 8 at MTL 6	Patrick Roy	
52. Peter Stastny		Mar. 29, 1986	QUE 5 at LA 3	Roland Melanson	
1986-87 (4)	53. Brent Ashton	Oct. 28, 1986	LA 2 vs QUE 6	Darren Eliot	
	54. Michel Goulet	Nov. 21, 1986	QUE 6 at BUF 1	Jacques Cloutier	
	55. Brent Ashton	Dec. 13, 1986	BUF 0 vs QUE 7	Jacques Cloutier	
	56. Lane Lambert	Apr. 5, 1987	QUE 6 at BOS 4	Bill Ranford	
1987-88 (6)	57. Michel Goulet	Oct. 12, 1987	QUE 5 at MTL 2	Patrick Roy	
	58. Peter Stastny	Oct. 24, 1987	CGY 7 vs QUE 5	Mike Vernon	
	59. Alan Haworth	Nov. 3, 1987	STL 3 vs QUE 4	Greg Millen	
	60. Michel Goulet	Dec. 27, 1987	HFD 3 vs QUE 5	Mike Liut	
	61. Peter Stastny	Jan. 26, 1988	LA 3 vs QUE 5	Glenn Healy	
	62. Peter Stastny	Feb. 21, 1988	QUE 6 at BUF 5	Tom Barrasso	
1988-89 (5)	63. Joe Sakic	Oct. 22, 1988	QUE 3 at NYI 7	Kelly Hrudey	
	64. Walt Fordubny	Nov. 3, 1988	QUE 6 at PIT 2	Steve Guenette	
	65. Joe Sakic	Mar. 24, 1988	MTL 3 vs QUE 5	Brian Hayward	
	66.* Peter Stastny (4 goals)	Feb. 11, 1989	PIT 1 vs QUE 8	Wendell Young (2) Frank Pietrangolo (2) Bob Froese	
	67. Peter Stastny	Mar. 18, 1989	NJR 3 vs QUE 8	Kay Whitmore	
1989-90 (2)	68. Joe Sakic	Oct. 8, 1989	HFD 9 vs QUE 6	Kay Whitmore	
	69. Peter Stastny	Nov. 9, 1989	QUE 7 at NYI 5	Mark Fitzpatrick (1) Glenn Healy (2)	
1990-91 (5)	70. Mats Sundin	Nov. 24, 1990	WPG 11 vs QUE 4	Richard Tabaracci	
	71. Bryan Fogarty	Dec. 1, 1990	BUF 2 vs QUE 4	Clint Malarchuk	
	72. Jeff Jackson	Jan. 3, 1991	QUE 7 at STL 8	Vincent Riendeau	
	73. Mats Sundin	Feb. 23, 1991	QUE 8 at CGY 10	Mike Vernon	
	74. Joe Sakic	Mar. 19, 1991	EDM 7 vs QUE 6	Bill Ranford	
1991-92 (4)	75. Owen Nolan	Oct. 12, 1991	BUF 5 vs QUE 4	Daren Puppa	
	76. Owen Nolan	Oct. 29, 1991	WPG 2 vs QUE 7	Bob Essensa	
	77.* Mats Sundin (5 goals)	Mar. 5, 1992	QUE 10 at HFD 4	Peter Sidorkiewicz (3) Kay Whitmore (2)	
	78.* Joe Sakic (4 goals)	Apr. 14, 1992	BUF 3 vs QUE 7	Clint Malarchuk (4)	

# ALL-TIME HAT TRICKS

## HAT TRICKS (continued)

	PLAYER	DATE	SCORE	GOALTENDER
1992-93 (5)	79. Owen Nolan	Oct. 10, 1992	OTT 2 vs QUE 9	Steve Weeks (1) Peter Sidorikewicz (2)
	80. Andrei Kovalenko	Nov. 11, 1992	QUE 7 at OTT 3	Steve Weeks
	81. Owen Nolan	Nov. 26, 1992	QUE 5 at TOR 4	Felix Potvin
	82. Mats Sundin	Dec. 5, 1992	MIN 7 vs QUE 4	Jon Casey
83. Scott Young	Dec. 12, 1992	QUE 8 at SJ 7	Brian Hayward	
1993-94 (2)	84. Scott Young	Dec. 19, 1993	SJ 5 vs QUE 7	Jimmy Waite
	85.* Mike Ricci (5 goals)	Feb. 17, 1994	QUE 8 at SJ 2	Arturs Irbe (3), Jimmy Waite (2)
1994-95 (6)	86. Wendel Clark	Feb. 9, 1995	BOS 3 vs QUE 4	Vincent Riendeau
	87. Uwe Krupp	Mar. 1, 1995	TB 2 vs QUE 8	Daren Puppa
	88. Owen Nolan	Mar. 6, 1995	NJ 3 vs QUE 6	Martin Brodeur (2) Chris Terreri (1)
	89. Scott Young	Mar. 26, 1995	OTT 4 vs QUE 11	Don Beaupre (2) Craig Billington (1)
	90. Owen Nolan	Mar. 30, 1995	NYR 4 vs QUE 5	Mike Richter (2) Glenn Healy (1)
91. Owen Nolan	Apr. 2, 1995	OTT 5 vs QUE 7	Don Beaupre	
1995-96 (6)	92. Claude Lemieux	Nov. 28, 1995	COL 7 at NYI 3	Jamie McLennan
	93. Valeri Kamensky	Dec. 5, 1995	SJ 2 vs COL 12	Chris Terreri (2) Wade Flaherty (1)
	94. Claude Lemieux	Jan. 16, 1996	COL 5 at PIT 2	Ken Wregget
	95. Peter Forsberg	Feb. 11, 1996	COL 5 at PHI 3	Ron Hextall
	96. Peter Forsberg	Feb. 19, 1996	COL 7 at EDM 5	Curtis Joseph
97. Valeri Kamensky	Mar. 20, 1996	COL 5 at LA 2	Kelly Hrudey	
1996-97 (5)	98. Eric Lacroix	Oct. 15, 1996	EDM 2 vs COL 7	Curtis Joseph
	99. Scott Young	Nov. 9, 1996	MTL 2 vs COL 5	Pat Jablonski
	100. Joe Sakic	Mar. 14, 1997	PIT 3 vs COL 6	Ken Wregget
	101. Valeri Kamensky	Mar. 26, 1997	COL 5 at DET 6	Mike Vernon
102. Peter Forsberg	Apr. 2, 1997	COL 5 at CGY 1	Trevor Kidd	
1997-98 (2)	103. Claude Lemieux	Nov. 18, 1997	COL 6 at WSH 6	Bill Ranford
	104. Valeri Kamensky	Jan. 3, 1998	COL 5 at PIT 4	Peter Skudra
1998-99 (4)	105. Valeri Kamensky	Nov. 6, 1998	COL 5 at EDM 2	Bob Essensa
	106. Joe Sakic	Feb. 19, 1999	COL 4 at NSH 4	Mike Dunham
	107. Peter Forsberg	Mar. 3, 1999	COL 7 at FLA 5	Sean Burke
	108. Theo Fleury	Mar. 28, 1999	COL 5 vs LA 2	Jamie Storr (1) Stephane Fiset (2)
1999-00 (5)	109. Sandis Ozolinsh	Dec. 6, 1999	COL 5 vs VAN 2	Kevin Weekes
	110. Adam Deadmarsh	Jan. 5, 2000	COL 4 vs CGY 0	Fred Brathwaite
	111. Shjon Podelin	Feb. 18, 2000	COL 4 at NYR 2	Mike Richter
	112. Joe Sakic	Mar. 7, 2000	COL 8 at CGY 3	Fred Brathwaite
	113. Joe Sakic	Mar. 23, 2000	COL 4 at PHO 2	Bob Essensa
2000-01 (2)	114. Joe Sakic	Dec. 12, 2000	COL 5 vs LAK 2	Jamie Storr
	115. Joe Sakic	Apr. 4, 2001	COL 5 vs EDM 3	Tommy Salo
2001-02 (2)	116. Radim Vrbata	Feb. 8, 2002	COL 6 at MIN 0	Emmanuel Fernandez
	117. Seven Reinprecht	Apr. 3, 2002	COL 6 vs ATL 0	Frederic Cassivi
2002-03 (6)	118. Peter Forsberg	Dec. 29, 2002	COL 6 vs LAK 1	Felix Potvin
	119. Steven Reinprecht	Jan. 4, 2003	COL 6 at SJS 1	Evgeni Nabokov (1) Mikka Kiprusoff (2)
	120. Milan Hejduk	Feb. 8, 2003	COL 5 vs DET 3	Curtis Joseph
121. Peter Forsberg	Feb. 9, 2003	COL 4 vs CGY 2	Roman Turek	
122. Joe Sakic	Mar. 13, 2003	COL 5 at CBJ 1	Marc Denis	
123. Alex Tanguay	Mar. 22, 2003	COL 8 vs CHI 1	Craig Anderson	
2003-04 (5)	124. Peter Forsberg	Oct. 23, 2003	COL 6 vs EDM 1	Ty Conklin (2) Tommy Salo (1)
	125. Joe Sakic	Dec. 20, 2003	COL 3 at LAK 3	Roman Cechmanek (2) Cristobal Huet (1)
	126. Alex Tanguay	Jan. 21, 2004	COL 6 at FLA 5	Roberto Luongo
	127. Joe Sakic	Mar. 3, 2004	COL 5 vs VAN 5	Dan Cloutier
128. Milan Hejduk	Mar. 8, 2004	COL 9 at VAN 2	Dan Cloutier (1) Johan Hedberg (2)	
2005-06 (2)	129. Marek Svatos	Oct. 10, 2005	COL 7 vs CGY 3	Mikka Kiprusoff
	130. Marek Svatos	Jan. 9, 2006	COL 6 vs STL 1	Jason Bacashihua
2006-07 (3)	131. Andrew Brunette	Dec. 19, 2006	COL 7 at EDM 6	Dwayne Roloson
	132. Milan Hejduk	Feb. 15, 2007	COL 7 at CGY 5	Mikka Kiprusoff
	133. Milan Hejduk	Apr. 5, 2007	COL 3 at VAN 1	Roberto Luongo
2007-08 (3)	134. Paul Stastny	Oct. 3, 2007	COL 4 vs DAL 3	Marty Turco
	135. Joe Sakic	Oct. 13, 2007	COL 5 vs CBJ 1	Pascal Leclaire
	136. Milan Hejduk	Dec. 9, 2007	COL 9 vs STL 5	Hannu Toivonen
2008-09	None			
2009-10 (1)	137. Chris Stewart	March 6, 2010	COL 7 vs STL 3	Chris Mason (2) Ty Conklin (1)
	138. Chris Stewart	Oct. 28, 2010	COL 6 at CGY 5	Henrik Karlsson
2010-11 (2)	139. Tomas Fleischmann	Dec. 15, 2010	COL 4 at CHI 3	Corey Crawford
2011-12 (1)	140. Matt Duchene	Nov. 4, 2011	COL 6 at DAL 7	Kari Lehtonen
2012-13	None			
2013-14	None			
2014-15 (1)	141. Nathan MacKinnon	Feb. 22, 2015	COL 5 vs TBL 4	Andrei Vasilevsky
	142. Nathan MacKinnon	Dec. 28, 2015	COL 6 at SJS 3	Martin Jones (2), empty net (1)
2015-16 (1)	143. Joe Colborne	Oct. 15, 2016	COL 6 vs DAL 5	Antti Niemi
	144. Mikko Rantanen	Feb. 7, 2017	COL 4 vs MTL 0	Carey Price

## HAT TRICKS BY PLAYER

Peter Stastny . . . . .	16	Nathan MacKinnon . . . . .	2	Jeff Jackson . . . . .	1
Joe Sakic . . . . .	15	Steven Reinprecht . . . . .	2	Andrei Kovalenko . . . . .	1
Michel Goulet . . . . .	13	Chris Stewart . . . . .	2	Uwe Krupp . . . . .	1
Owen Nolan . . . . .	7	Marek Svatos . . . . .	2	Eric Lacroix . . . . .	1
Peter Forsberg . . . . .	7	Alex Tanguay . . . . .	2	Lane Lambert . . . . .	1
Brent Ashton . . . . .	5	Andrew Brunette . . . . .	1	Tony McKegney . . . . .	1
Real Cloutier . . . . .	5	Wendel Clark . . . . .	1	Sandis Ozolinsh . . . . .	1
Milan Hejduk . . . . .	5	Joe Colborne . . . . .	1	Wilf Paiement . . . . .	1
Valeri Kamensky . . . . .	5	Alain Cote . . . . .	1	Walt Poddubny . . . . .	1
Miroslav Frycer . . . . .	4	Adam Deadmarsh . . . . .	1	Shjon Podein . . . . .	1
Mats Sundin . . . . .	4	Matt Duchene . . . . .	1	Mikko Rantanen . . . . .	1
Marc Tardif . . . . .	4	Tomas Fleischmann . . . . .	1	Mike Ricci . . . . .	1
Scott Young . . . . .	4	Theo Fleury . . . . .	1	Jacques Richard . . . . .	1
Dale Hunter . . . . .	3	Bryan Fogarty . . . . .	1	Paul Stastny . . . . .	1
Claude Lemeux . . . . .	3	Robbie Ftorek . . . . .	1	Radim Vrbata . . . . .	1
Anton Stastny . . . . .	3	Paul Gillis . . . . .	1	John Wensink . . . . .	1
Marian Stastny . . . . .	3	Alan Haworth . . . . .	1		

## YOUNGEST PLAYERS TO SCORE HAT TRICK, FRANCHISE HISTORY

PLAYER	AGE	DATE / OPPONENT
Joe Sakic	19 years, 107 days	Oct. 22, 1988 at NY Islanders
Joe Sakic	19 years, 140 days	Nov. 24, 1988 vs. Montreal
Nathan MacKinnon	19 years, 174 days	Feb. 22, 2015 vs. Tampa Bay

## TOP SINGLE GAME PERFORMANCES, FRANCHISE HISTORY

### MOST GOALS SCORED IN A SINGLE GAME FRANCHISE HISTORY

G	PLAYER	DATES
5	Mike Ricci	Feb. 17, 1994 at San Jose
5	Mats Sundin	March 5, 1992 at Hartford
4	Joe Sakic	April 14, 1992 vs. Buffalo
4	Peter Stastny	Feb. 11, 1989 vs. Pittsburgh
4	Michel Goulet	March 17, 1986 at Montreal
4	Michel Goulet	Dec. 14, 1985 vs. New Jersey
4	Peter Stastny	Feb. 22, 1981 at Washington

### MOST ASSISTS IN A SINGLE GAME FRANCHISE HISTORY

A	PLAYER	DATES
5	Peter Forsberg	March 22, 2003 vs. Chicago
5	Peter Forsberg	Jan. 1, 2003 at Nashville
5	Joe Sakic	Oct. 15, 1996 vs. Edmonton
5	Peter Forsberg	Feb. 23, 1996 vs. Los Angeles
5	Mike Ricci	Dec. 12, 1992 at San Jose
5	Owen Nolan	March 5, 1992 at Hartford
5	Michel Goulet	Jan. 3, 1984 vs. Montreal
5	Anton Stastny	Feb. 22, 1981 at Washington

### MOST POINTS IN A SINGLE GAME FRANCHISE HISTORY

P	PLAYER	DATES
8	Anton Stastny	Feb. 22, 1981 at Washington
8	Peter Stastny	Feb. 22, 1981 at Washington
7	Mats Sundin	March 5, 1992 at Hartford
7	Peter Stastny	April 1, 1982 at Boston
6	Milan Hejduk	Dec. 9, 2007 vs. St. Louis
6	Peter Forsberg	Jan. 1, 2003 at Nashville
6	Peter Forsberg	March 3, 1999 at Florida
6	Joe Sakic	Oct. 15, 1996 vs. Edmonton
6	Mike Ricci	Dec. 12, 1992 at San Jose
6	Owen Nolan	March 5, 1992 at Hartford
6	Brent Ashton	March 5, 1985 vs. Boston
6	Michel Goulet	Jan. 3, 1984 vs. Montreal

# ALL-TIME PENALTY SHOTS

## PENALTY SHOTS BY AVALANCHE - REGULAR SEASON

46 Total (24 Made, 22 Missed)

PLAYER	DATE	OPPONENT	GOALTENDER	RESULT
1. Peter Stastny	Oct. 14, 1980	at Colorado	Al Smith	No Goal
2. Michel Goulet	Feb. 6, 1983	Washington	Pat Rigglin	Goal
3. Dale Hunter	Dec. 6, 1983	Calgary	Réjean Lemelin	Goal
4. Michel Goulet	Jan. 26, 1984	at NY Islanders	Kelly Hrudey	Goal
5. Michel Goulet	Dec. 29, 1984	Pittsburgh	Denis Herron	No Goal
6. Michel Goulet	Jan. 10, 1987	Montréal	Patrick Roy	Goal
7. Michel Goulet	Mar. 12, 1987	Pittsburgh	Pat Rigglin	No Goal
8. Mike Eagles	Nov. 9, 1987	Boston	Doug Keans	Goal
9. Lane Lambert	Mar. 15, 1988	Toronto	Ken Wregget	No Goal
10. Michel Goulet	Dec. 29, 1988	Toronto	Allan Bester	No Goal
11. Anton Stastny	Mar. 7, 1989	Toronto	Allan Bester	No Goal
12. Claude Loiselle	Oct. 28, 1989	Edmonton	Bill Ranford	No Goal
13. Joe Sakic	Dec. 9, 1989	Philadelphia	Ken Wregget	Goal
14. Scott Pearson	Mar. 16, 1991	at Pittsburgh	Tom Barrasso	Goal
15. Mats Sundin	Mar. 3, 1992	Buffalo	Tom Draper	Goal
16. Mats Sundin	Feb. 2, 1993	Los Angeles	Kelly Hrudey	No Goal
17. Alexei Gusarov	Mar. 10, 1993	Buffalo	Grant Fuhr	Goal
18. Andrei Kovalenko	Dec. 4, 1993	Vancouver	Kirk McLean	Goal
19. Joe Sakic	Jan. 14, 1996	Calgary	Trevor Kidd	Goal
20. Peter Forsberg	Feb. 1, 1996	Winnipeg	Tim Cheveldae	No Goal
21. Valeri Kamensky	Oct. 26, 1996	at Edmonton	Curtis Joseph	Goal
22. Peter Forsberg	Dec. 6, 1996	St. Louis	Grant Fuhr	No Goal
23. Adam Deadmarsh	Mar. 1, 1997	Chicago	Jeff Hackett	Goal
24. Joe Sakic	Nov. 1, 1997	Calgary	Tyler Moss	Goal
25. Chris Drury	Mar. 18, 2000	Detroit	Ken Wregget	Goal
26. Alex Tanguay	Dec. 1, 2000	Dallas	Ed Belfour	No Goal
27. Greg de Vries	Oct. 27, 2001	at Phoenix	Sean Burke	No Goal
28. Shjon Podein	Dec. 12, 2001	Columbus	Marc Denis	No Goal
29. Chris Drury	Apr. 12, 2002	at Anaheim	J. Giguere	Goal
30. Dean McAmmond	Jan. 23, 2003	Columbus	Marc Denis	No Goal
31. Milan Hejduk	Jan. 11, 2004	at Chicago	Michael Leighton	Goal
32. Milan Hejduk	Jan. 19, 2004	at Tampa Bay	Nikolai Khabibulin	Goal - OT
33. Paul Kariya	Feb. 28, 2004	at Columbus	Marc Denis	No Goal
34. Alex Tanguay	Nov. 12, 2005	at Calgary	Milikka Kiprusoff	Goal
35. Brett Clark	Nov. 18, 2005	at Anaheim	Ilya Bryzgalov	No Goal
36. Marek Svatos	Dec. 4, 2005	Buffalo	Martin Biron	Goal
37. Joe Sakic	Dec. 18, 2005	at NY Rangers	Kevin Weekes	Goal
38. Milan Hejduk	Oct. 12, 2008	at Edmonton	Mathieu Garon	Goal
39. Jordan Leopold	Dec. 15, 2008	at Detroit	Chris Osgood	Goal
40. Chris Stewart	Mar. 6, 2010	St. Louis	Ty Conklin	Goal
41. Kevin Porter	Jan. 18, 2011	Vancouver	Roberto Luongo	No Goal
42. Nathan MacKinnon	Feb. 4, 2016	Dallas	Antti Niemi	No Goal
43. Nathan MacKinnon	Mar. 3, 2016	Florida	Roberto Luongo	No Goal
44. Matt Nieto	Jan. 6, 2017	NY Islanders	Thomas Greiss	No Goal
45. Mikko Rantanen	Feb. 28, 2017	at Philadelphia	Steve Mason	No Goal
46. Gabriel Landeskog	Mar. 15, 2017	Detroit	Jimmy Howard	No Goal

## PENALTY SHOTS BY OPPONENTS - REGULAR SEASON

41 Total (18 Made, 23 Missed)

PLAYER	DATE	OPPONENT	GOALTENDER	RESULT
1. Dave Lumley	Dec. 2, 1981	Edmonton	Daniel Bouchard	Goal
2. Brent Peterson	Dec. 19, 1982	at Buffalo	Daniel Bouchard	No Goal
3. Blaine Stoughton	Mar. 5, 1983	Hartford	Clint Malarchuk	No Goal
4. Jim Peplinski	Oct. 13, 1984	at Calgary	Mario Gosselin	Goal
5. Mario Lemieux	Dec. 29, 1984	Pittsburgh	Mario Gosselin	Goal
6. Doug Smail	Oct. 13, 1985	at Winnipeg	Richard Sévigny	No Goal
7. Ron Francis	Jan. 17, 1986	at Hartford	Clint Malarchuk	Goal
8. Bobby Smith	Jan. 29, 1986	at Montréal	Mario Gosselin	No Goal
9. Dave Andreychuk	Nov. 22, 1986	Buffalo	Clint Malarchuk	No Goal
10. Mike Bullard	Mar. 19, 1988	Calgary	Mario Brunetta	No Goal
11. Lindy Ruff	Nov. 26, 1989	at NY Rangers	Mario Brunetta	Goal
12. Theoren Fleury	Feb. 23, 1991	Calgary	Ron Tugnutt	Goal
13. Dave McLlwain	Oct. 12, 1991	Buffalo	Ron Tugnutt	No Goal
14. Craig Janney	Jan. 9, 1992	at Boston	Stéphane Fiset	No Goal
15. Chris Dahlquist	Mar. 21, 1992	Minnesota	Stéphane Fiset	No Goal
16. Tony Granato	Nov. 25, 1993	Los Angeles	Jocelyn Thibault	No Goal
17. Martin Straka	Mar. 16, 1995	Pittsburgh	Jocelyn Thibault	No Goal
18. Kevin Miller	Dec. 5, 1995	San Jose	Stephane Fiset	Goal
19. Ville Peltonen	Mar. 5, 1996	San Jose	Patrick Roy	No Goal
20. Jamie Baker	Mar. 28, 1996	at San Jose	Patrick Roy	No Goal
21. Theoren Fleury	Oct. 22, 1996	at Calgary	Patrick Roy	Goal
22. Tom Chorske	Mar. 7, 1998	at NY Islanders	Patrick Roy	Goal
23. Andrew Cassels	Nov. 30, 1999	at Vancouver	Patrick Roy	No Goal
24. Alex Kolanos	Mar. 30, 2002	at Phoenix	Patrick Roy	Goal
25. Mike Comrie	Mar. 14, 2004	Phoenix	Tommy Salo	No Goal
26. Jonathan Hedstrom	Mar. 22, 2006	at Anaheim	Peter Budaj	Goal
27. Matthew Lombardi	Mar. 31, 2006	at Calgary	Peter Budaj	Goal
28. Alex Ovechkin	Oct. 25, 2006	Washington	Peter Budaj	No Goal
29. Mike Grier	Dec. 7, 2006	at San Jose	Jose Theodore	No Goal
30. Tomas Holmstrom	Mar. 4, 2007	at Detroit	Peter Budaj	No Goal
31. Jay McClement	Dec. 9, 2007	St. Louis	Jose Theodore	Goal
32. Simon Gagne	Oct. 16, 2008	Philadelphia	Andrew Raycroft	Goal
33. Taylor Pyatt	Nov. 12, 2008	at Vancouver	Peter Budaj	Goal
34. Rick Nash	Jan. 2, 2009	Columbus	Peter Budaj	Goal
35. Pavol Demitra	Mar. 27, 2009	Vancouver	Andrew Raycroft	No Goal
36. Ray Whitney	Oct. 23, 2009	Carolina	Craig Anderson	No Goal
37. Teemu Selanne	Mar. 28, 2011	at Anaheim	Brian Elliott	Goal
38. Oliver Ekman-Larsson	Dec. 29, 2011	Phoenix	Semyon Varlamov	No Goal
39. Devin Setoguchi	Mar. 6, 2012	Minnesota	Semyon Varlamov	Goal
40. Jim Slater	Mar. 10, 2014	Winnipeg	Semyon Varlamov	No Goal
41. Eric Staal	Dec. 20, 2016	at Minnesota	Semyon Varlamov	No Goal

FRANCHISE RECORD BOOK



# TEAM RECORDS

## WINS & LOSSES

<b>MOST WINS, SEASON</b>	52	2013-14 2000-01
<b>MOST HOME WINS</b>	28	2000-01
<b>MOST ROAD WINS</b>	26	2013-14
<b>FEWEST WINS</b>	12	1989-90
<b>FEWEST HOME WINS</b>	8	1989-90
<b>FEWEST ROAD WINS</b>	2	1991-92
<b>MOST LOSSES</b>	61	1989-90
<b>MOST HOME LOSSES</b>	26	2016-17 1989-90
<b>MOST ROAD LOSSES</b>	35	1989-90
<b>FEWEST LOSSES (FULL SEASON)</b>	16	2000-01
<b>FEWEST HOME LOSSES (FULL SEASON)</b>	6	2000-01
<b>FEWEST ROAD LOSSES (FULL SEASON)</b>	8	2003-04
<b>MOST WINS, SINGLE MONTH</b>	11	March, 2007 (11-1-2) January 2004 (11-1-2-2)
<b>LONGEST WINNING STREAK</b>	12	Jan. 10 - Feb. 7, 1999
<b>LONGEST HOME WINNING STREAK</b>	10	March 6 - April 16, 1995 Nov. 26, 1983 - Jan. 10, 1984
<b>LONGEST ROAD WINNING STREAK</b>	7	Jan. 10 - Feb. 7, 1999
<b>LONGEST UNDEFEATED STREAK</b>	12	Jan. 10 - Feb. 7, 1999 (12-0-0) Dec. 23, 1996 - Jan. 20, 1997 (9-0-3)
<b>LONGEST HOME UNDEFEATED STREAK</b>	14	Nov. 19, 1983 - Jan. 21, 1984 (11-0-3)
<b>LONGEST ROAD UNDEFEATED STREAK</b>	10	Jan. 10 - March 3, 1999 (8-0-2)
<b>CONSECUTIVE GAMES WITH AT LEAST ONE POINT</b>	16	Dec. 27, 2000 - Jan. 30, 2001 (12-0-3-1)
<b>CONSECUTIVE HOME GAMES WITH AT LEAST ONE POINT</b>	17	Jan. 20 - April 6, 2003 (14-0-2-1)
<b>CONSECUTIVE ROAD GAMES WITH AT LEAST ONE POINT</b>	15	Dec. 20, 2003 - Feb. 14, 2004 (9-0-4-2)
<b>LONGEST LOSING STREAK (REGULATION)</b>	14	Oct. 21 - Nov. 19, 1990
<b>LONGEST HOME LOSING STREAK (REGULATION)</b>	8	Nov. 29 - Dec. 31, 2016 Oct. 21 - Nov. 24, 1990
<b>LONGEST ROAD LOSING STREAK (REGULATION)</b>	18	Jan. 18 - April 1, 1990
<b>LONGEST WINLESS STREAK</b>	17	Oct. 21 - Nov. 25, 1990 (0-15-2)
<b>LONGEST HOME WINLESS STREAK</b>	11	Nov. 14 - Dec. 26, 1989 (0-7-4)
<b>LONGEST ROAD WINLESS STREAK</b>	33	Oct. 8, 1991 - Feb. 27, 1992 (0-25-8)

## MARGIN OF VICTORY & DEFEAT

<b>LARGEST MARGIN OF VICTORY</b>	10	Dec. 12, 1995 vs. San Jose (12-2)
<b>LARGEST MARGIN OF DEFEAT</b>	10	Feb. 6, 1990 at Washington (2-12)

## COMEBACK WINS

<b>LARGEST DEFICIT OVERCOME, VICTORY</b>	5	March 3, 1999 at Florida (trailed 0-5, won 7-5)
--	---	---

## TIES

<b>MOST TIES, SEASON</b>	18	1980-81
<b>MOST HOME TIES, SEASON</b>	11	1980-81
<b>MOST ROAD TIES, SEASON</b>	13	1981-82
<b>FEWEST TIES, SEASON (FULL SEASON)</b>	5	1987-88
<b>FEWEST HOME TIES, SEASON (FULL SEASON)</b>	2	1987-88, 1992-93
<b>FEWEST ROAD TIES, SEASON (FULL SEASON)</b>	1	1989-90

## OVERTIME

<b>MOST OVERTIME GAMES, SEASON</b>	28	2003-04 2002-03
<b>MOST OT WINS, SEASON (NOT INCLUDING SHOOTOUTS)</b>	10	2013-14
<b>MOST OT LOSSES, SEASON (NOT INCLUDING SHOOTOUTS)</b>	8	2002-03
<b>FEWEST OVERTIME WINS, SEASON</b>	0	5x (1983-84, '86-87, '89-90, '91-92, '93-94)
<b>FEWEST OVERTIME LOSSES</b>	0	1993-94

## GOALS

<b>MOST GOALS, SEASON</b>	360	1983-84
<b>MOST GOALS, HOME, SEASON</b>	203	1982-83
<b>MOST GOALS, ROAD, SEASON</b>	171	1992-93
<b>FEWEST GOALS, SEASON (FULL SEASON)</b>	165	2016-17
<b>FEWEST GOALS, HOME, SEASON (FULL SEASON)</b>	95	2016-17
<b>FEWEST GOALS, ROAD, SEASON (FULL SEASON)</b>	70	2016-17
<b>MOST GOALS SCORED BY DEFENSEMEN</b>	58	1992-93
<b>MOST GOALS, GAME</b>	12	Dec. 5, 1995 vs. San Jose (12-2) Oct. 20, 1984 at Toronto (12-3) Feb. 1, 1983 vs. Hartford (12-3)
<b>MOST GOALS, GAME, HOME</b>	12	Dec. 5, 1995 vs. San Jose (12-2) Feb. 1, 1983 vs. Hartford (12-3)
<b>MOST GOALS, GAME, ROAD</b>	12	Oct. 20, 1984 at Toronto (12-3)

## GOALS (continued)

### MOST GOALS, PERIOD

6 8x (last: March 3, 1999 at Florida - 3rd)

### MOST GOALS, PERIOD, HOME

6 Dec. 5, 1995 vs. San Jose (1st)  
Nov. 1, 1983 vs. Los Angeles (1st)  
Feb. 1, 1983 vs. Hartford (1st)  
Dec. 7, 1982 vs. Boston (2nd)

### MOST GOALS, PERIOD, ROAD

6 March 3, 1999 at Florida (3rd)  
Feb. 16, 1985 at Pittsburgh (2nd)  
Oct. 20, 1984 at Toronto (3rd)  
April 1, 1982 at Boston (1st)

### MOST GOALS AGAINST, SEASON

407 1989-90

### MOST GOALS AGAINST, HOME, SEASON

192 1989-90

### MOST GOALS AGAINST, ROAD, SEASON

215 1989-90

### MOST GOALS AGAINST, GAME

12 Feb. 6, 1990 at Washington (2-12)

### MOST GOALS AGAINST, GAME, HOME

11 Nov. 24, 1990 vs. Winnipeg (4-11)  
March 8, 1983 vs. Boston (5-11)

### MOST GOALS AGAINST, GAME, ROAD

12 Feb. 6, 1990 at Washington (2-12)

### MOST GOALS AGAINST, PERIOD

7 Feb. 27, 1995 vs Pittsburgh (2nd)  
Feb. 18, 1989 at Los Angeles (3rd)  
April 4, 1980 at Hartford (2nd)

### MOST GOALS AGAINST, HOME, PERIOD

7 Feb. 27, 1995 vs Pittsburgh (2nd)

### MOST GOALS AGAINST, ROAD, PERIOD

7 Feb. 18, 1989 at Los Angeles (3rd)  
April 4, 1980 at Hartford (2nd)

### FEWEST GOALS AGAINST, SEASON (FULL SEASON)

169 2001-02

### FEWEST GOALS AGAINST, HOME, SEASON (FULL SEASON)

80 2001-02  
1999-00

### FEWEST GOALS AGAINST, ROAD, SEASON (FULL SEASON)

89 2001-02

## COMBINED GOALS

### MOST GOALS COMBINED, GAME

18 Feb. 23, 1991 at Calgary (8-10)  
Feb. 22, 1981 at Washington (11-7)

### MOST GOALS, COMBINED, PERIOD

10 Dec. 7, 1982 vs. Boston (2nd)

## SHUTOUTS

### MOST SHUTOUTS, ONE SEASON

11 2001-02

### FEWEST SHUTOUTS, ONE SEASON

0 4x (1988-89, 1989-90, 1990-91, 1992-93)

### MOST TIMES SHUTOUT, ONE SEASON

12 2016-17  
2008-09

### FEWEST TIMES SHUTOUT, ONE SEASON

0 6x ('80-81, '81-82, '83-84, '86-87, '92-93, '94-95)

### MOST CONSECUTIVE SHUTOUTS

3 Nov. 14-18, 2001

### MOST CONSECUTIVE GAMES BEING SHUTOUT

2 7x (last: Dec. 20-22, 2016)

## SPECIALTY TEAMS

### MOST POWER-PLAY GOALS, SEASON

101 1992-93

### FEWEST POWER-PLAY GOALS, SEASON (FULL SEASON)

30 2016-17

### MOST POWER-PLAY GOALS AGAINST, SEASON

98 1990-91  
1989-90

### FEWEST POWER-PLAY GOALS AGAINST, SEASON (FULL SEASON)

37 2014-15

### FEWEST POWER-PLAY OPPORTUNITIES, SEASON (FULL SEASON)

223 2011-12

### MOST POWER-PLAY GOALS, GAME

5 Dec. 27, 1992 at Ottawa  
April 14, 1992 vs. Buffalo  
Oct. 13, 1986 at Vancouver

### MOST POWER-PLAY GOALS AGAINST, GAME

6 Oct. 13, 1993 at NY Rangers

### MOST POWER-PLAY GOALS, PERIOD

3 12x (last: Oct. 13, 2011 at Ottawa - 3rd)

### MOST POWER-PLAY GOALS AGAINST, PERIOD

4 Oct. 10, 1983 vs. Montreal (1st)

### MOST SHORT-HANDED GOALS, SEASON

21 2x (1992-93, 1995-96)

### FEWEST SHORT-HANDED GOALS, SEASON

2 2007-08

### MOST SHORT-HANDED GOALS, GAME

3 Dec. 26, 2005 vs. Phoenix  
Jan. 17, 1989 vs. New Jersey  
Oct. 20, 1984 at Toronto

### MOST SHORT-HANDED GOALS, PERIOD

2 April 4, 2017 vs. Chicago (2nd)  
Feb. 2, 2010 vs. Columbus (3rd)  
Dec. 26, 2005 vs. Phoenix (3rd)  
Dec. 3, 1995 vs. Dallas (2nd)  
Oct. 13, 1992 vs. Philadelphia (3rd)  
Oct. 31, 1991 at NY Rangers (3rd)  
Jan. 17, 1989 vs. New Jersey (3rd)

### FEWEST SHORT-HANDED GOALS AGAINST, SEASON

1 2013-14

### MOST POWER-PLAY GOALS, COMBINED, GAME

8 5x (last: Nov. 25, 1993 vs. Los Angeles)

### MOST POWER-PLAY GOALS, COMBINED, PERIOD

5 3x (last: Dec. 23, 1989 vs. Buffalo - 2nd)

### MOST SHORT-HANDED GOALS, COMBINED, GAME

4 3x (last: Dec. 3, 1995 vs. Dallas)

### MOST SHORT-HANDED GOALS, COMBINED, PERIOD

4 Dec. 3, 1995 vs. Dallas (2nd)

## SCORING PLATEAUS

### MOST 30-GOAL SCORERS, SEASON

5 1981-82

### MOST 20-GOAL SCORERS, SEASON

8 1983-84  
1981-82

## SHOTS-ON-GOAL

### MOST SHOTS-ON-GOAL, SEASON

2644 1995-96

### FEWEST SHOTS-ON-GOAL, SEASON

2030 1990-91

### MOST SHOTS-ON-GOAL, GAME

57 March 5, 1996 vs San Jose

# TEAM RECORDS

## SHOTS-ON-GOAL (continued)

**FEWEST SHOTS-ON-GOAL, GAME**  
9 Jan. 18, 1981 at Chicago

**LARGEST SHOT DIFFERENTIAL**  
+31 March 5, 1996 vs San Jose (57-26)

**MOST SHOTS AGAINST, SEASON**  
2863 1990-91

**FEWEST SHOTS AGAINST, SEASON (FULL SEASON)**  
2059 2000-01

**MOST SHOTS AGAINST, GAME**  
73 March 21, 1991 at Boston

**MOST SHOTS-ON-GOAL, PERIOD**  
29 Feb. 11, 1997 vs. Los Angeles (1st)

**MOST SHOTS AGAINST, PERIOD**  
26 Feb. 4, 1990 vs. Boston (1st)

**FEWEST SHOTS-ON-GOAL, PERIOD**  
0 Many Times (last: Oct. 27, 2005 vs. Vancouver - 3rd)

**FEWEST SHOTS AGAINST, GAME**  
9 Jan. 27, 2001 at Nashville

**FEWEST SHOTS AGAINST, PERIOD**  
0 Feb. 16, 2015 vs. Arizona (2nd)

## PENALTIES

**MOST PENALTY MINUTES, SEASON**  
2104 1989-90

**FEWEST PENALTY MINUTES, FULL SEASON**  
767 2016-17

**FEWEST TOTAL PENALTIES, FULL SEASON**  
306 2014-15

**MOST PENALTY MINUTES, GAME**  
118 April 15, 1992 at Buffalo

**MOST PENALTY MINUTES AGAINST, GAME**  
129 Feb. 26, 1987 at Boston

**MOST PENALTY MINUTES, PERIOD**  
94 Jan. 11, 1982 vs. Hartford (3rd)

**MOST PENALTY MINUTES AGAINST, PERIOD**  
105 Feb. 26, 1987 at Boston (2nd)

**FEWEST PENALTY MINUTES, GAME**  
0 6x (last: April 4, 2015 at Los Angeles)

**MOST PENALTY MINUTES, COMBINED, GAME**  
231 Feb. 26, 1987 at Boston (Que-102, Bos-129)

**FEWEST PENALTY MINUTES, COMBINED, GAME**  
0 Nov. 30, 2013 vs. Minnesota  
April 9, 2000 vs. Detroit

## FASTEST GOALS

**FASTEST GOAL TO START A GAME**  
0:08 Antti Laaksonen, Feb. 10, 2006 at Columbus

**FASTEST GOAL TO START A GAME, OPPONENT**  
0:08 Alex Steen, March 16, 2010 at St. Louis  
Paul Kariya, March 9, 1997 vs. Anaheim

**FASTEST GOAL TO START A PERIOD**  
0:05 Dale Hunter, Oct. 30, 1985 at Hartford (3rd)  
Marc Tardif, Nov. 2, 1981 vs. Montreal (3rd)

**FASTEST GOAL TO START A PERIOD, OPPONENT**  
0:06 F. Olausson, Oct. 29, 1991 vs. Winnipeg (2nd)

**FASTEST TWO GOALS SCORED**  
0:09 April 7, 2015 vs. Nashville  
(Jginla 15:32 - O'Reilly 15:41 of 2nd)  
0:09 Feb. 16, 2015 vs. Arizona  
(McLeod 2:54 - Duchene 3:03 of 1st)  
0:09 Jan. 23, 2002 at Edmonton  
(Foote 3:25 - Drury 3:34 of 1st)  
0:09 Oct. 17, 1997 at Calgary  
(Klemm 12:15 and 12:24 of 1st)

**FASTEST THREE GOALS SCORED**  
0:51 March 8, 2004 at Vancouver  
(Konowalchuk 14:40, Sakic 15:09,  
Hendrickson 15:31 of 1st)

**FASTEST TWO GOALS AGAINST**  
0:09 Feb. 10, 2001 vs. St. Louis  
(S. Young 7:26, J. Mayers 7:35 of 2nd)

**FASTEST THREE GOALS AGAINST**  
0:27 Oct. 17, 1989 vs. Calgary  
(G. Roberts (2), J. Peplinski)

**FASTEST TWO GOALS BY ONE PLAYER**  
0:09 Jon Klemm, Oct. 17, 1997 at Calgary  
(12:15 & 12:24)

**FASTEST THREE GOALS BY ONE PLAYER**  
2:17 Alain Cote, April 1, 1982 at Boston

**FASTEST TWO GOALS BY BOTH TEAMS**  
0:05 Nov. 5, 1985 vs. Boston (3rd)

**FASTEST OVERTIME GOAL**  
0:09 Kyle Cumiskey, Feb. 10, 2010 vs. Atlanta

**FASTEST OVERTIME GOAL, OPPONENT**  
0:08 K.E. Andersson, Nov. 20, 1983 at NY Rangers

## CONSECUTIVE STARTS BY A GOALTENDER, FRANCHISE HISTORY

GS	GOALTENDER	DATES
26	Ron Tugnut	Nov. 21, 1990 - Jan. 22, 1991
24	Dan Bouchard	Feb. 13 - April 5, 1981
23	Craig Anderson	Jan. 9 - March 14, 2010
22	Semyon Varlamov	Jan. 15 - March 8, 2015
18	Dan Bouchard	Nov. 15 - Dec. 27, 1983
16	Patrick Roy	Jan. 12 - Feb. 21, 1999
15	Craig Anderson	Oct. 1 - Nov. 1, 2009 (start of season)
14	Peter Budaj	March 9 - April 9, 2006

# ALL-TIME WINNING/LOSING STREAKS

## LONGEST WINNING / LOSING STREAKS (SINGLE SEASON)

### LONGEST WINNING STREAKS

GM	DATES
12	Jan. 10 - Feb. 7, 1999
9	Oct. 10-28, 2000
8	Dec. 31, 2005 - Jan. 17, 2006
8	March 23 - April 9, 2000
8	Oct. 18 - Nov. 5, 1995
7	Jan. 16-30, 2001
7	Feb. 4-16, 1995
7	Dec. 31, 1985 - Jan. 11, 1986
7	Oct. 10-21, 1985
7	Nov. 24 - Dec. 10, 1983

### LONGEST LOSING STREAKS (regulation)

GM	DATES
14	Oct. 21 - Nov. 19, 1990
11	Jan. 18 - Feb. 10, 1990
8	Jan. 26 - Feb. 14, 2011
8	Jan. 2-23, 1992
8	March 18 - April 1, 1990
8	Oct. 25 - Nov. 8, 1989
7	March 18-29, 2017
7	Feb. 9-23, 1980

## LONGEST UNBEATEN STREAKS (SINGLE SEASON)

### LONGEST UNBEATEN STREAKS

GM	W-L-T	DATES
12	12-0-0	Jan. 10 - Feb. 7, 1999
12	9-0-3	Dec. 23, 1996 - Jan. 20, 1997
11	9-0-2	Oct. 23 - Nov. 13, 1996
11	7-0-4	March 10-31, 1981
10	8-0-2	Jan. 20 - Feb. 11, 2003
10	8-0-2	Nov. 24 - Dec. 12, 2001
10	9-0-1	Jan. 10-30, 2001
10	6-0-4	Dec. 23, 1997 - Jan. 3, 1998
10	9-0-1	Oct. 18 - Nov. 11, 1995
9	9-0-0	Oct. 10-28, 2000
9	8-0-1	March 24 - April 11, 1999

### LONGEST STREAKS WITH AT LEAST ONE POINT

GM	W-L-T-OL	PTS	DATES
16	12-0-3-1	28	Dec. 27, 2000 - Jan. 30, 2001
14	11-0-2-1	25	Jan. 20 - Feb. 20, 2003
12	10-0-2	22	Feb. 27 - March 25, 2007
12	7-0-3-2	19	Jan. 19 - Feb. 14, 2004
12	12-0-0	24	Jan. 10 - Feb. 7, 1999
12	9-0-3	21	Dec. 23, 1996 - Jan. 20, 1997
11	9-0-2	20	Oct. 23 - Nov. 13, 1996
11	7-0-4	18	March 10-31, 1981
10	8-0-2	18	Oct. 10-28, 2009
10	8-0-2-0	18	Nov. 24 - Dec. 12, 2001
10	8-0-0-2	18	Feb. 19 - March 11, 2001
10	9-0-1-0	19	Jan. 10-30, 2001
10	6-0-4	16	Dec. 23, 1997 - Jan. 3, 1998
10	9-0-1	19	Oct. 18 - Nov. 11, 1995

## HOME/ROAD WINNING STREAKS (SINGLE SEASON)

### LONGEST HOME WINNING STREAKS

GM	DATES
10	March 6 - April 16, 1995
10	Nov. 26, 1983 - Jan. 10, 1984
8	Nov. 30 - Dec. 23, 2011
7	Jan. 23 - Feb. 25, 2003
7	Dec. 19, 1981 - Jan. 11, 1982
6	Oct. 1 - Nov. 6, 2009 (start of season)
6	Oct. 3 - Nov. 1, 2007 (start of season)
6	March 20 - April 6, 2003
6	Nov. 11 - Dec. 1, 2000
6	Jan. 5-17, 2000
6	Feb. 19 - March 3, 1996
6	Jan. 24 - Feb. 11, 1995 (start of season)
6	Nov. 21 - Dec. 10, 1991
6	Nov. 30 - Dec. 19, 1985
6	Jan. 4 - Feb. 1, 1983

### LONGEST ROAD WINNING STREAKS

GM	DATES
7	Jan. 10 - Feb. 7, 1999
6	Oct. 8 - Nov. 1, 2013 (start of season)
6	Oct. 10-22, 2011 (start of season)
6	Jan. 19 - March 11, 2002
6	March 7 - April 7, 2000
5	Dec. 5-26, 2001
5	Oct. 10-26, 2000
5	Oct. 25 - Nov. 11, 1995
5	Feb. 28 - March 24, 1986

# INDIVIDUAL FRANCHISE RECORDS

## SERVICE TIME

**MOST SEASONS, NORDIQUES/AVALANCHE**  
20 Joe Sakic, 1988-89 to 2008-09

## GAMES PLAYED

**MOST GAMES PLAYED, CAREER**  
1378 Joe Sakic

**MOST GAMES PLAYED, SEASON**  
84 Joe Sakic, 1993-94  
Mats Sundin, 1993-94

**MOST GAMES PLAYED, CONSECUTIVE**  
312 Dale Hunter, Oct. 9, 1980 - March 13, 1984

## GOALS

**MOST GOALS, CAREER**  
625 Joe Sakic

**MOST GOALS, SEASON**  
57 Michel Goulet, 1982-83

**MOST GOALS, SEASON, RIGHT WING**  
52 Jacques Richard, 1980-81

**MOST GOALS, SEASON, LEFT WING**  
57 Michel Goulet, 1982-83

**MOST GOALS, SEASON, CENTER**  
54 Joe Sakic, 2000-01

**MOST GOALS, SEASON, DEFENSEMAN**  
23 Sandis Ozolinsh, 1996-97

**MOST GOALS, SEASON, ROOKIE**  
39 Anton Stastny, 1980-81  
Peter Stastny, 1980-81

**MOST GOALS, MONTH**  
16 Michel Goulet, December 1985  
Michel Goulet, January 1984

**MOST GOALS, ROOKIE, MONTH**  
12 Peter Stastny, February 1981

**MOST GOALS, GAME**  
5 Mike Ricci, Feb. 17, 1994 at San Jose  
Mats Sundin, March 5, 1992 at Hartford

**MOST GOALS, PERIOD**  
3 15x (last: Fleischmann, Dec. 15, 2010 at Chi. -3rd)

## POWER PLAY GOALS

**MOST POWER-PLAY GOALS, CAREER**  
205 Joe Sakic

**MOST POWER-PLAY GOALS, SEASON**  
29 Michel Goulet, 1987-88

**MOST POWER-PLAY GOALS, SEASON, ROOKIE**  
12 Marek Svatos, 2005-06  
Anton Stastny, 1980-81

**MOST POWER-PLAY GOALS, GAME**  
3 Andrew Brunette, Dec. 19, 2006 at Edmonton  
Joe Sakic, April 14, 1992 vs. Buffalo  
Michel Goulet, Dec. 14, 1985 vs. New Jersey

## SHORT-HANDED GOALS

**MOST SHORT-HANDED GOALS, CAREER**  
32 Joe Sakic

**MOST SHORT-HANDED GOALS, SEASON**  
6 Joe Sakic, 1995-96  
Scott Young, 1992-93  
Michel Goulet, 1981-82

## GAME-WINNING GOALS

**MOST GAME-WINNING GOALS, CAREER**  
86 Joe Sakic

**MOST GAME-WINNING GOALS, SEASON**  
16 Michel Goulet, 1983-84

**MOST GAME-WINNING GOALS, SEASON, ROOKIE**  
9 Marek Svatos, 2005-06

## GAME-TYING GOALS

**MOST GAME-TYING GOALS, CAREER**  
13 Joe Sakic

**MOST GAME-TYING GOALS, SEASON**  
5 Michel Goulet, 1981-82  
Real Cloutier, 1979-80

## OVERTIME GOALS

**MOST OVERTIME GOALS, CAREER**  
9 Milan Hejduk

**MOST OVERTIME GOALS BY A DEFENSEMAN, CAREER**  
4 Tyson Barrie

**MOST OVERTIME GOALS, SEASON**  
3 Tyson Barrie, 2013-14  
David Jones, 2010-11

## ASSISTS

**MOST ASSISTS, CAREER**  
1016 Joe Sakic

**MOST ASSISTS, SEASON**  
93 Peter Stastny, 1981-82

**MOST ASSISTS, SEASON, RIGHT WING**  
60 Real Cloutier, 1981-82

**MOST ASSISTS, SEASON, LEFT WING**  
65 Michel Goulet, 1983-84

**MOST ASSISTS, SEASON, CENTER**  
93 Peter Stastny, 1981-82

**MOST ASSISTS, SEASON, DEFENSEMAN**  
62 Steve Duchesne, 1992-93

**MOST ASSISTS, SEASON, ROOKIE**  
70 Peter Stastny, 1980-81

**MOST ASSISTS, GAME**  
5 8x (last: Forsberg, March 22, 2003 vs. Chicago)

**MOST ASSISTS, PERIOD**  
4 Owen Nolan, March 5, 1992 vs. Hartford (2nd)  
Anton Stastny, April 4, 1987 vs. NJ (2nd)

## MOST POINTS

**MOST POINTS, CAREER**  
1641 Joe Sakic

**MOST POINTS, SEASON**  
139 Peter Stastny, 1981-82

**MOST POINTS, SEASON, RIGHT WING**  
103 Jacques Richard, 1980-81

**MOST POINTS, SEASON, LEFT WING**  
122 Michel Goulet, 1983-84

**MOST POINTS, SEASON, CENTER**  
139 Peter Stastny, 1981-82

**MOST POINTS, SEASON, DEFENSEMAN**  
82 Steve Duchesne, 1992-93

**MOST POINTS, SEASON, ROOKIE**  
109 Peter Stastny, 1980-81

**MOST POINTS, MONTH**  
28 Peter Stastny, February, 1981

# INDIVIDUAL FRANCHISE RECORDS

## MOST POINTS (continued)

<b>MOST POINTS, MONTH, ROOKIE</b>	28 Peter Stastny, February 1981
<b>MOST POINTS, GAME</b>	8 Anton Stastny, Feb. 22, 1981 at Washington Peter Stastny, Feb. 22, 1981 at Washington
<b>MOST POINTS, GAME, ROOKIE</b>	8 Anton Stastny, Feb. 22, 1981 at Washington Peter Stastny, Feb. 22, 1981 at Washington
<b>MOST POINTS, PERIOD</b>	5 Peter Forsberg, March 3, 1999 at Florida (3rd)
<b>MOST MULTIPLE POINT GAMES, SEASON</b>	42 Peter Stastny, 1981-82

## SCORING PLATEAUS

<b>MOST 30-GOAL SEASONS</b>	9 Joe Sakic
<b>MOST 100-POINT SEASONS</b>	7 Peter Stastny

## SHOTS ON GOAL

<b>MOST SHOTS-ON-GOAL, CAREER</b>	4621 Joe Sakic
<b>MOST SHOTS-ON-GOAL, SEASON</b>	339 Joe Sakic, 1995-96
<b>MOST SHOTS-ON-GOAL, SEASON, DEFENSEMAN</b>	276 Jeff Brown, 1988-89
<b>MOST SHOTS-ON-GOAL, SEASON, ROOKIE</b>	270 Gabriel Landeskog, 2011-12
<b>MOST SHOTS-ON-GOAL, GAME</b>	11 Ryan Smyth, Oct. 16, 2007 vs. Calgary Marek Svatos, Oct. 25, 2006 vs. Wash. Joe Sakic, March 23, 2004 vs. Chicago Peter Stastny, March 4, 1989 vs. Buffalo Michel Goulet, Oct. 6, 1981 vs. Hartford Real Cloutier, Oct. 18, 1979 at Colorado
<b>MOST SHOTS-ON-GOAL, GAME, ROOKIE</b>	9 Nathan MacKinnon, Nov. 12, 2013 at Carolina Gabriel Landeskog, Feb. 19, 2012 at Winnipeg Gabriel Landeskog, Feb. 4, 2012 vs. Vancouver

## PENALTY MINUTES

<b>MOST PENALTY MINUTES, CAREER</b>	1562 Dale Hunter
<b>MOST PENALTY MINUTES, SEASON</b>	301 Gord Donnelly, 1987-88
<b>MOST PENALTY MINUTES, SEASON, ROOKIE</b>	226 Dale Hunter, 1980-81
<b>MOST PENALTY MINUTES, GAME</b>	47 Jim Cummins, Dec. 20, 2003 at Los Angeles
<b>MOST PENALTY MINUTES, GAME, ROOKIE</b>	34 Chris Simon, March 23, 1993 at Washington
<b>MOST PENALTY MINUTES, PERIOD</b>	42 Jim Cummins, Dec. 20, 2003 at Los Angeles
<b>MOST 100-PIM SEASONS, CAREER</b>	8 Cody McLeod

## SCORING STREAKS

<b>LONGEST POINT STREAK</b>	30 Mats Sundin, Oct. 8-Dec. 10, 1992 (21g/25a)
<b>LONGEST POINT STREAK, ROOKIE</b>	20 Paul Stastny, Feb. 3-March 17, 2007 (11g/18a)
<b>LONGEST POINT STREAK, DEFENSEMAN</b>	15 Steve Duchesne, Nov. 3-30, 1992
<b>LONGEST POINT STREAK, ROOKIE DEFENSEMAN</b>	9 Kevin Shattenkirk, Nov. 17-Dec. 4, 2010 (4g/9a)
<b>LONGEST POINT STREAK, START OF A SEASON</b>	30 Mats Sundin, Oct. 8-Dec. 10, 1992 (21g/25a)
<b>LONGEST POINT STREAK, DEFENSEMAN, START OF A SEASON</b>	9 John-Michael Liles, Oct. 7-26, 2010 (0g/11a)
<b>LONGEST GOAL-SCORING STREAK</b>	9 Michel Goulet, Dec. 14, 1983-Jan. 5, 1984 (10g)
<b>LONGEST GOAL-SCORING STREAK, ROOKIE</b>	5 Anton Stastny, Dec. 14-23, 1980
<b>LONGEST ASSIST STREAK</b>	12 Joe Sakic, Feb. 27-March 24, 1992 (15a)
<b>LONGEST ASSIST STREAK, ROOKIE</b>	9 Miroslav Frycer, Jan. 31-Feb. 19, 1982
<b>LONGEST ASSIST STREAK, DEFENSEMAN</b>	9 John-Michael Liles, Oct. 7-26, 2010 (11a)

## FRANCHISE 30-GOAL SEASONS (listed chronologically)

PLAYER	SEASON	G	PLAYER	SEASON	G	PLAYER	SEASON	G
Real Cloutier	1979-80	42	Peter Stastny	1984-85	32	Joe Sakic	1995-96	51
Marc Tardif	1979-80	33	Michel Goulet	1985-86	53	Claude Lemieux	1995-96	39
Jacques Richard	1980-81	52	Peter Stastny	1985-86	41	Valeri Kamensky	1995-96	38
Anton Stastny	1980-81	39	Anton Stastny	1985-86	31	Peter Forsberg	1995-96	30
Peter Stastny	1980-81	39	Michel Goulet	1986-87	49	Adam Deadmarsh	1996-97	33
Michel Goulet	1980-81	32	Michel Goulet	1987-88	48	Joe Sakic	1998-99	41
Peter Stastny	1981-82	46	Peter Stastny	1987-88	46	Peter Forsberg	1998-99	30
Michel Goulet	1981-82	42	Walt Poddubny	1988-89	38	Milan Hejduk	1999-00	36
Marc Tardif	1981-82	39	Peter Stastny	1988-89	35	Joe Sakic	2000-01	54
Real Cloutier	1981-82	37	Joe Sakic	1989-90	39	Milan Hejduk	2000-01	41
Marian Stastny	1981-82	35	Joe Sakic	1990-91	48	Milan Hejduk	2002-03	50
Michel Goulet	1982-83	57	Owen Nolan	1991-92	42	Milan Hejduk	2003-04	35
Peter Stastny	1982-83	47	Mats Sundin	1991-92	33	Joe Sakic	2003-04	33
Marian Stastny	1982-83	36	Joe Sakic	1992-93	48	Joe Sakic	2005-06	32
Anton Stastny	1982-83	32	Mats Sundin	1992-93	47	Marek Svatos	2005-06	32
Michel Goulet	1983-84	56	Owen Nolan	1992-93	36	Joe Sakic	2006-07	36
Peter Stastny	1983-84	46	Scott Young	1992-93	30	Milan Hejduk	2006-07	35
Wilf Paiement	1983-84	39	Mats Sundin	1993-94	32	Matt Duchene	2015-16	30
Michel Goulet	1984-85	55	Mike Ricci	1993-94	30			
Anton Stastny	1984-85	38	Owen Nolan	1994-95	30			

# INDIVIDUAL FRANCHISE RECORDS

## PLUS / MINUS

### HIGHEST PLUS/MINUS RATING, CAREER

+210 Peter Forsberg

### HIGHEST PLUS/MINUS RATING, SEASON

+62 Michel Goulet, 1983-84

### HIGHEST PLUS/MINUS RATING, DEFENSEMAN, SEASON

+51 Mario Marois, 1983-84

### HIGHEST PLUS/MINUS RATING, SEASON, ROOKIE

+32 Bruce Bell, 1984-85

## APPEARANCES BY GOALTENDER

### MOST GAMES, GOALTENDER, CAREER

478 Patrick Roy

### MOST GAMES, GOALTENDER, SEASON

71 Craig Anderson, 2009-10

## STARTS BY GOALTENDER

### MOST GAMES STARTED, GOALTENDER, CAREER

471 Patrick Roy

### MOST GAMES STARTED, GOALTENDER, SEASON

71 Craig Anderson, 2009-10

### MOST GAMES STARTED, CONSECUTIVE, ONE SEASON

26 Ron Tugnutt, Nov. 21, 1990-Jan. 22, 1991

## MINUTES

### MOST MINUTES, GOALTENDER, CAREER

28317 Patrick Roy

### MOST MINUTES, GOALTENDER, SEASON

4235 Craig Anderson, 2009-10

## WINS BY GOALTENDER

### MOST WINS, CAREER

262 Patrick Roy

### MOST WINS, SEASON

41 Semyon Varlamov, 2013-14

### MOST WINS, HOME, SEASON

24 Semyon Varlamov, 2013-14  
Patrick Roy, 2000-01

### MOST WINS, ROAD, SEASON

18 David Aebischer, 2003-04

### MOST WINS, MONTH

10 Semyon Varlamov, January 2014  
Craig Anderson, October 2009  
Peter Budaj, March 2007  
Dan Bouchard, February 1981

### MOST WINS, CONSECUTIVE

11 Patrick Roy, Jan. 12 - Feb. 7, 1999

## MOST LOSSES

### MOST LOSSES, CAREER

140 Patrick Roy

### MOST LOSSES, SEASON

31 Calvin Pickard, 2016-17

## GOALS-AGAINST AVERAGE

### LOWEST GOALS-AGAINST AVERAGE, CAREER (MIN 50 GP)

2.27 Patrick Roy

### LOWEST GOALS-AGAINST AVERAGE, SEASON (MIN 25 GP)

1.94 Patrick Roy, 2001-02

## SAVE PERCENTAGE

### HIGHEST SAVE PERCENTAGE, CAREER (MIN 50 GP)

.918 Patrick Roy

### HIGHEST SAVE PERCENTAGE, SEASON (MIN 25 GP)

.927 Semyon Varlamov, 2013-14

## SHUTOUTS

### MOST SHUTOUTS, CAREER

37 Patrick Roy

### MOST SHUTOUTS, SEASON

9 Patrick Roy, 2001-02

### MOST SHUTOUTS, HOME, SEASON

5 Craig Anderson, 2009-10  
Patrick Roy, 2001-02

### MOST SHUTOUTS, ROAD, SEASON

4 Semyon Varlamov, 2011-12  
Patrick Roy, 2001-02

### MOST SHUTOUTS, MONTH

4 Patrick Roy, November 2001

### MOST SHUTOUTS, CONSECUTIVE

3 Patrick Roy, Nov. 14-18, 2001

### LONGEST SCORELESS STREAK, ONE SEASON (MIN.)

192:39 Patrick Roy, Nov. 10-20, 2001

## MOST SAVES

### MOST SAVES, CAREER

11924 Patrick Roy

### MOST SAVES, SEASON

2047 Craig Anderson, 2009-10

### MOST SAVES, GAME

70 Ron Tugnutt, March 21, 1991 at Boston

### MOST SAVES, HOME GAME

49 Semyon Varlamov, Oct. 28, 2014 vs. San Jose  
Scott Gordon, Feb. 4, 1990 vs. Boston

### MOST SAVES, ROAD GAME

70 Ron Tugnutt, March 21, 1991 at Boston

### MOST SAVES IN A SHUTOUT

54 Semyon Varlamov, Jan. 6, 2015 at Chicago

### MOST SAVES, PERIOD

25 Scott Gordon, Feb. 4, 1990 vs. Boston

## SHOTS FACED

### MOST SHOTS FACED, CAREER

12994 Patrick Roy

### MOST SHOTS FACED, SEASON

2233 Craig Anderson, 2009-10

### MOST SHOTS FACED, GAME

73 Ron Tugnutt, March 21, 1991 at Boston

### MOST SHOTS FACED, PERIOD

26 Scott Gordon, Feb. 4, 1990 vs. Boston (1st)

## GOALS ALLOWED

### MOST GOALS ALLOWED, CAREER

1070 Patrick Roy

### MOST GOALS ALLOWED, SEASON

230 Daniel Bouchard, 1981-82

### MOST GOALS ALLOWED, GAME

12 Scott Gordon, Feb. 6, 1990 at Washington

# ALL-TIME SPECIALTY TEAMS

## POWER PLAY

YEAR	GM	ADV	PPG	PCT	RK	SHGA
1979-80	80	298	63	21.1	13th	9
1980-81	80	339	81	23.9	8th	10
1981-82	80	314	83	26.4	4th	9
1982-83	80	294	61	20.7	19th	6
1983-84	80	316	69	21.8	10th	10
1984-85	80	306	64	20.9	17th	12
1985-86	80	424	99	23.3	7th	20
1986-87	80	354	76	21.5	8th	12
1987-88	80	456	99	21.7	8th	17
1988-89	80	392	85	21.7	6th	13
1989-90	80	371	70	18.9	16th	15
1990-91	80	328	51	15.5	21st	11
1991-92	80	385	66	17.1	20th	14
1992-93	84	464	101	21.8	5th	16
1993-94	84	430	67	15.6	22nd	18
1994-95	48	186	45	24.2	3rd	3
1995-96	82	404	86	21.3	2nd	22
1996-97	82	403	83	20.6	3rd	12
1997-98	82	426	74	17.4	7th	12
1998-99	82	375	71	18.9	5th	12
1999-00	82	302	59	19.5	4th	7
2000-01	82	363	80	22.0	3rd	11
2001-02	82	344	62	18.0	5th	7
2002-03	82	363	68	18.7	6th	6
2003-04	82	363	74	20.4	3rd	14
2004-05	--	--	--	--	--	--
2005-06	82	473	89	18.8	9th	12
2006-07	82	374	79	21.1	4th	9
2007-08	82	335	49	14.6	28th	5
2008-09	82	318	50	15.7	T-25th	8
2009-10	82	310	56	18.1	15th	9
2010-11	82	265	49	18.5	11th	11
2011-12	82	223	41	18.4	T-9th	4
2012-13	48	140	21	15.0	24th	3
2013-14	82	252	50	19.8	T-5th	1
2014-15	82	247	37	15.0	29th	2
2015-16	82	266	48	18.0	19th	9
2016-17	82	239	30	12.6	30th	2

## PENALTY KILL

YEAR	GM	TSH	PPGA	PCT	RK	SHGF
1979-80	80	266	71	73.3	20th	4
1980-81	80	335	79	76.4	12th	7
1981-82	80	331	71	78.5	7th	17
1982-83	80	348	92	73.6	16th	6
1983-84	80	361	70	80.6	5th	11
1984-85	80	306	66	78.4	10th	11
1985-86	80	379	71	81.3	2nd	11
1986-87	80	311	52	83.3	2nd	8
1987-88	80	410	96	76.6	19th	8
1988-89	80	385	82	78.7	13th	12
1989-90	80	382	98	74.3	21st	8
1990-91	80	368	98	73.4	21st	10
1991-92	80	421	87	79.3	16th	11
1992-93	84	438	85	80.6	15th	21
1993-94	84	426	87	79.6	22nd	10
1994-95	48	203	38	81.3	15th	9
1995-96	82	439	71	80.8	7th	21
1996-97	82	339	42	87.6	2nd	14
1997-98	82	409	53	87.1	3rd	8
1998-99	82	386	63	83.7	17th	7
1999-00	82	335	52	84.5	14th	3
2000-01	82	342	59	82.7	19th	11
2001-02	82	315	41	87.0	2nd	7
2002-03	82	359	63	82.5	21st	5
2003-04	82	357	58	83.8	16th	7
2004-05	--	--	--	--	--	--
2005-06	82	447	69	84.6	6th	11
2006-07	82	353	70	80.2	24th	7
2007-08	82	301	56	81.4	21st	2
2008-09	82	318	64	79.9	21st	4
2009-10	82	303	60	80.2	21st	8
2010-11	82	314	75	76.1	30th	8
2011-12	82	277	47	83.0	12th	5
2012-13	48	183	36	80.3	T-20th	3
2013-14	82	249	48	80.7	T-23rd	3
2014-15	82	241	37	84.6	5th	4
2015-16	82	258	51	80.2	23rd	7
2016-17	82	274	64	76.6	29th	5



# ALL-TIME SCORING LEADERS

	PLAYER	YEARS	GP	G	A	PTS	PIM	1ST FRANCHISE GOAL
1	Joe Sakic	20	1378	625	1016	1641	614	10/08/88 vs New Jersey
2	Peter Stastny	10	737	380	668	1048	687	10/26/80 vs Chicago
3	Michel Goulet	11	813	456	490	946	613	11/10/79 vs NY Rangers
4	Milan Hejduk	14	1020	375	430	805	316	10/10/98 vs Ottawa
5	Peter Forsberg	12	591	217	538	755	556	01/27/95 vs Buffalo
6	Anton Stastrup	9	650	252	384	636	150	10/14/80 vs Colorado
7	Alex Tanguay	9	598	167	321	488	287	10/08/00 at Pittsburgh
8	Dale Hunter	8	535	142	322	464	1562	10/29/80 vs Vancouver
9	Paul Stastny	8	538	160	298	458	264	10/21/06 at Montreal
10	<b>Matt Duchene</b>	<b>8</b>	<b>572</b>	<b>174</b>	<b>244</b>	<b>418</b>	<b>140</b>	<b>10/17/09 at Detroit</b>
11	Valeri Kamensky	8	460	166	248	414	303	02/26/92 vs San Jose
12	Mats Sundin	4	324	135	199	334	317	10/04/90 vs Hartford
13	Alain Cote	10	696	103	190	293	383	01/20/80 vs Washington
14	Adam Deadmarsh	7	453	138	150	288	723	01/27/95 vs Buffalo
15	Real Cloutier	4	236	122	162	284	94	10/10/79 vs Atlanta
16	<b>Gabriel Landeskog</b>	<b>6</b>	<b>428</b>	<b>118</b>	<b>161</b>	<b>279</b>	<b>354</b>	<b>10/12/11 at Columbus</b>
17	John-Michael Liles	7	523	68	207	275	218	10/16/03 at Minnesota
18	Adam Foote	17	967	56	203	259	1279	01/14/92 vs Calgary
19	Sandis Ozolinsh	5	333	72	181	253	271	11/01/95 vs Calgary
20	Scott Young	5	359	113	134	247	112	10/10/92 vs Ottawa
21	Ryan O'Reilly	6	427	90	156	246	64	10/15/09 at Montreal
22	Marc Tardif	4	272	116	128	244	154	10/18/79 vs Colorado
23	Marian Stastny	4	252	98	143	241	89	10/08/81 vs Boston
24	Paul Gillis	9	576	87	146	233	1354	03/20/83 vs Winnipeg
25	Mike Ricci	6	339	91	137	228	389	10/08/92 vs Buffalo
26	Owen Nolan	6	268	117	107	224	540	10/12/90 vs Buffalo
27	Wilf Paiement	5	280	102	121	223	621	03/09/82 vs Calgary
28	Chris Drury	4	314	85	137	222	189	10/18/98 vs Los Angeles
29	Claude Lemieux	5	297	106	106	212	381	10/11/95 vs Boston
30	Rob Blake	5	322	62	146	208	278	02/25/01 vs Atlanta
31	<b>Nathan MacKinnon</b>	<b>4</b>	<b>300</b>	<b>75</b>	<b>131</b>	<b>206</b>	<b>96</b>	<b>10/12/13 at Washington</b>
32	Andrew Brunette	3	246	70	135	205	98	10/19/05 vs Los Angeles
33	Mario Marois	8	403	38	162	200	778	10/14/81 vs Buffalo
34	Wojtek Wolski	5	302	73	120	193	81	10/10/05 vs Calgary
35	<b>Tyson Barrie</b>	<b>6</b>	<b>338</b>	<b>47</b>	<b>144</b>	<b>191</b>	<b>105</b>	<b>02/18/13 vs Nashville</b>
36	Jacques Richard	4	186	79	103	182	126	02/18/80 vs Minnesota
37	Jeff Brown	5	237	53	117	170	166	02/28/86 vs Buffalo
38	Mike Hough	7	363	68	97	165	461	12/04/86 vs Boston
39	Marek Svatos	6	316	96	68	164	207	04/02/04 at Columbus
40	Alexei Gusarov	11	565	38	121	159	301	02/07/91 vs Montreal
41	Brent Ashton	3	172	78	75	153	121	12/20/84 vs Detroit
42	Randy Moller	7	508	33	119	152	1002	10/11/80 vs Montreal
43	Andrei Kovalenko	4	210	68	79	147	150	10/17/92 vs St. Louis
44	<b>Erik Johnson</b>	<b>7</b>	<b>372</b>	<b>41</b>	<b>105</b>	<b>146</b>	<b>216</b>	<b>02/22/11 at St. Louis</b>
45	Stephane Yelle	8	516	54	90	144	256	11/01/95 vs Calgary
46	Curtis Leschystyn	9	522	34	107	141	431	12/06/88 vs Calgary
47	Normand Rochefort	8	480	32	104	136	452	12/30/80 vs NY Rangers
48	Robbie Ftorek	3	149	43	90	133	136	10/13/79 vs Montreal
49	Tony McKegney	4	203	69	63	132	124	10/18/83 vs Boston
50	Brett Clark	6	371	30	100	130	205	02/18/04 vs Edmonton
	Jean-Francois Sauve	4	192	41	89	130	47	12/06/83 vs Calgary
52	David Jones	6	272	70	56	126	84	03/11/08 at Atlanta
53	Jarome Iginla	3	225	59	65	124	137	10/24/14 vs Vancouver
54	Cody McLeod	10	659	66	51	117	1359	12/27/07 vs Detroit
55	Claude Lapointe	6	256	40	73	113	299	01/08/91 vs Boston
	Martin Skoula	5	383	27	86	113	198	11/22/99 at Dallas
	Chris Stewart	3	166	52	61	113	165	12/09/08 vs Los Angeles
58	Ian Laperriere	4	307	40	72	112	552	10/19/05 vs Los Angeles
59	John Mitchell	5	326	45	61	106	183	01/19/13 at Minnesota
	Martin Rucinsky	5	183	35	71	106	139	04/14/92 vs Buffalo
61	Robert Picard	4	289	25	79	104	299	12/10/85 vs Buffalo
	Steven Reinprecht	3	165	40	64	104	38	03/08/01 at St. Louis
63	Tyler Arnason	3	223	31	71	102	56	10/14/06 vs Edmonton
	Steven Finn	10	605	29	73	102	1514	02/04/87 vs Montreal
65	Marc Fortier	5	196	42	59	101	124	03/08/88 vs Hartford
	Pierre Lacroix	4	218	18	83	101	179	11/14/79 vs Minnesota
67	Ryan Smyth	2	132	40	56	96	112	10/07/07 vs San Jose
68	Rene Corbet	6	247	40	51	91	293	01/02/94 vs Dallas
	Craig Wolanin	7	364	24	67	91	398	11/10/90 vs Philadelphia
70	Dave Pichette	4	189	16	74	90	275	12/10/80 vs Boston
71	Jon Klemm	9	408	29	56	85	212	04/08/95 vs Ottawa
72	Greg de Vries	5	379	22	60	82	311	01/27/99 vs Anaheim
	Steve Duchesne	1	82	20	62	82	57	10/08/92 vs Buffalo
74	Jamie Hislop	2	130	38	42	80	21	10/28/79 vs Montreal
	Pat Price	5	255	8	72	80	497	03/29/83 vs Boston
76	Jamie McGinn	4	162	42	37	79	73	03/04/12 at Minnesota
77	Uwe Krupp	4	188	19	59	78	110	01/31/95 vs Philadelphia
78	Gaetan Duchesne	2	150	32	44	76	139	10/24/87 vs Calgary
	Derek Morris	2	144	17	59	76	115	11/4/02 vs Vancouver
	PA Parenteau	2	103	32	44	76	68	01/22/13 vs Los Angeles

# ALL-TIME SCORING LEADERS

	PLAYER	YEARS	GP	G	A	PTS	PIM	1ST FRANCHISE GOAL
81	Mike Eagles	3	224	34	41	75	180	10/13/85 vs Winnipeg
	Brett McLean	2	160	24	51	75	87	10/10/05 vs Calgary
	Walt Poddubny	1	72	38	37	75	107	10/08/88 vs New Jersey
84	Ray Bourque	2	94	15	58	73	54	03/10/00 at Edmonton
85	T.J. Galiardi	4	171	33	39	72	93	03/27/09 vs Vancouver
	Sylvain Lefebvre	5	351	11	61	72	192	02/23/95 vs Philadelphia
	Eric Messier	7	385	25	47	72	130	10/11/87 vs Phoenix
88	Shjon Podein	4	239	34	37	71	160	03/30/99 vs Calgary
89	Eric Lacroix	3	170	34	33	67	112	10/04/96 vs St. Louis
	Ryan Wilson	6	230	7	60	67	157	11/17/09 at Calgary
91	Dan Hinote	6	353	27	38	65	254	03/04/00 vs Tampa Bay
	<b>Carl Soderberg</b>	<b>2</b>	<b>162</b>	<b>18</b>	<b>47</b>	<b>65</b>	<b>54</b>	<b>10/30/15 at Carolina</b>
93	Mike Keane	4	223	27	37	64	153	12/15/95 vs Hartford
94	Dale Hoganson	3	168	7	56	63	79	10/28/79 vs Montreal
	Aaron Miller	8	311	17	46	63	179	10/1/96 vs Chicago
	Andre Savard	2	95	29	34	63	46	10/13/83 vs Hartford
97	Guy Lafleur	2	98	24	38	62	6	10/05/89 vs Buffalo
	Louis Sleigher	5	111	30	32	62	81	10/21/82 vs Pittsburgh
99	Nick Holden	3	214	21	40	61	74	11/10/13 vs Washington
	Jeff Jackson	4	176	24	37	61	206	10/10/87 vs Boston
	Jiro Jarvi	2	116	18	43	61	58	10/09/88 vs Minnesota
102	Bryan Fogarty	3	111	16	44	60	71	11/30/89 vs Montreal
	Tony Hrkac	2	92	20	40	60	18	12/14/89 vs Calgary
	Radim Vrbata	2	118	29	31	60	30	11/21/01 at NY Islanders
105	Jan Hejda	4	286	13	46	59	134	11/10/11 vs NY Islanders
106	Richard Leduc	2	97	24	34	58	55	10/21/79 vs Chicago
	Wally Weir	5	272	19	39	58	535	11/04/79 vs Detroit
108	Alan Haworth	1	72	23	34	57	112	10/10/87 vs Boston
	Keith Jones	3	102	28	29	57	147	11/06/96 vs San Jose
	Jason Lafreniere	2	96	23	34	57	12	10/13/86 vs Vancouver
<b>111</b>	<b>Blake Comeau</b>	<b>2</b>	<b>158</b>	<b>20</b>	<b>36</b>	<b>56</b>	<b>116</b>	<b>11/14/15 at Montreal</b>
	Chris Simon	4	146	24	32	56	555	03/20/93 vs New Jersey
113	Lane Lambert	2	89	20	35	55	139	03/07/87 vs Buffalo
114	Steve Konowalchuk	2	97	25	29	54	84	10/25/03 at Nashville
115	Scott Hannan	4	267	5	48	53	127	12/05/07 at Columbus
	Kyle Quincey	3	154	11	42	53	154	10/08/09 at Nashville
	Pierre Turgeon	2	79	20	33	53	42	10/08/05 at Dallas
118	Francois Beauchemin	2	163	13	39	52	70	11/01/15 vs San Jose
	Stephane Morin	3	84	15	37	52	46	11/1/90 vs Montreal
120	Mikhail Grigorenko	2	149	16	34	50	26	11/14/15 at Montreal
121	John Anderson	1	65	21	28	49	26	10/12/85 vs Toronto
	Patrice Brisebois	2	113	11	38	49	77	10/05/05 at Edmonton
123	Bo Berglund	2	87	20	28	48	26	10/04/83 vs NY Islanders
124	Michel Petit	2	82	16	31	47	262	10/19/89 vs Chicago
125	Bob Bassen	2	84	23	23	46	88	01/25/94 vs Philadelphia
	Mark Kumpel	3	129	19	27	46	59	12/29/84 vs Pittsburgh
	Ville Nieminen	3	104	24	22	46	68	11/18/00 at Los Angeles
	Risto Siltanen	3	79	12	34	46	38	03/14/86 vs Calgary
	Mikhail Tatarinov	2	94	13	33	46	100	10/10/91 vs Minnesota
130	Ben Guite	3	168	19	26	45	93	01/09/07 vs Detroit
	Greg Paslawski	1	80	28	17	45	18	10/05/91 vs Hartford
	David Shaw	5	167	7	38	45	158	10/13/85 vs Winnipeg
133	Andre Dupont	3	169	12	32	44	262	11/24/80 vs Los Angeles
	Daniel Winnik	2	143	16	28	44	77	10/12/10 at Detroit
135	Karlis Skrastins	4	275	9	33	42	141	11/02/03 at NY Rangers
136	Pierre Aubry	4	162	18	23	41	92	10/08/81 vs Boston
	Brandon Yip	3	113	23	18	41	84	12/22/09 vs Anaheim
138	Claude Loiselle	2	131	16	24	40	190	10/21/89 vs Minnesota
	Brad Richardson	3	136	19	21	40	48	01/28/06 vs Vancouver
	Maxime Talbot	2	133	12	28	40	70	12/06/13 at Calgary
	Darcy Tucker	2	134	18	22	40	114	10/18/08 at Dallas
142	Antti Laaksonen	2	122	19	19	38	56	10/05/05 at Edmonton
	Jordan Leopold	3	122	13	25	38	52	01/26/07 vs Phoenix
	<b>Mikko Rantanen</b>	<b>2</b>	<b>84</b>	<b>20</b>	<b>18</b>	<b>38</b>	<b>24</b>	<b>11/11/16 vs Winnipeg</b>
145	Bruce Bell	1	75	6	31	37	44	10/20/84 vs Toronto
	Iain Fraser	1	60	17	20	37	23	10/21/93 vs Chicago
	Miroslav Frycer	1	49	20	17	37	47	10/17/81 vs Toronto
	Garry Lariviere	2	127	5	32	37	106	11/18/79 vs Toronto
149	Paul Kariya	1	51	11	25	36	22	10/10/03 vs Chicago
	Peter Mueller	2	47	16	20	36	16	03/03/10 at Anaheim
151	Kyle Cumiskey	5	132	9	26	35	48	01/06/07 at Minnesota
	T.J. Hensick	3	99	11	24	35	16	12/01/07 at Los Angeles
	Kevin Porter	3	125	20	15	35	44	03/27/10 at Phoenix
154	Ruslan Salei	3	101	8	26	34	105	03/01/08 vs Los Angeles
155	Ken McRae	5	126	13	20	33	326	01/19/89 vs New Jersey
156	Tommy Albelin	2	74	5	27	32	74	10/08/87 vs Hartford
	Serge Bernier	2	78	10	22	32	49	10/18/79 vs Colorado
	Gino Cavallini	2	85	10	22	32	38	03/05/92 vs Hartford
	Shean Donovan	3	133	13	19	32	93	12/06/97 vs Vancouver
	Bob Fitchner	2	78	12	20	32	59	10/18/79 vs Colorado
	Scott Pearson	3	86	25	7	32	195	11/19/90 vs Montreal
	Teemu Selanne	1	78	16	16	32	32	10/16/03 at Minnesota

# ALL-TIME SCORING LEADERS

	PLAYER	YEARS	GP	G	A	PTS	PIM	1ST FRANCHISE GOAL
163	Brad Maxwell	1	50	7	24	31	119	01/31/85 vs Boston
164	Joe Cirella	2	95	6	24	30	126	10/17/89 vs Calgary
	Wendel Clark	1	37	12	18	30	45	01/27/95 vs Buffalo
	Cody McCormick	5	190	9	21	30	250	11/04/03 vs Minnesota
167	Andre Benoit	1	79	7	21	28	26	11/21/13 at Phoenix
	Jaroslav Hilinka	1	63	8	20	28	16	10/23/07 at Edmonton
	Kerry Huffman	2	81	4	24	28	82	10/10/92 vs Ottawa
	Dave Reid	2	138	12	16	28	49	11/13/00 at Calgary
	Doug Small	1	46	10	18	28	47	11/02/91 vs San Jose
172	Terry Carkner	1	63	3	24	27	159	01/06/88 vs Chicago
	John Ogradnick	1	32	11	16	27	4	01/18/87 vs Chicago
174	Gerry Hart	2	77	3	23	26	69	12/09/79 vs Los Angeles
	Zach Redmond	2	96	7	19	26	34	11/08/14 at Philadelphia
	Kevin Shattenkirk	1	46	7	19	26	20	11/17/10 vs San Jose
177	Jeff Finger	2	94	9	15	24	51	03/01/07 at Chicago
	Theoren Fleury	1	15	10	14	24	18	03/01/99 vs Edmonton
	Nate Guenin	3	173	3	21	24	80	02/28/14 vs Phoenix
	Shane O'Brien	2	104	3	21	24	165	11/26/11 vs Edmonton
	Herb Raglan	2	77	7	17	24	150	03/23/91 vs Hartford
	Blake Wesley	3	119	6	18	24	187	03/15/83 vs St. Louis
183	Chuck Kobasew	2	95	12	11	23	72	10/15/11 at Montreal
	Basil McRae	3	75	14	9	23	277	12/15/81 vs NY Islanders
185	Gilbert Delorme	2	83	4	18	22	65	10/10/85 vs Chicago
	Gord Donnelly	6	213	10	12	22	668	02/23/86 vs Winnipeg
	Matt Hunwick	4	128	3	19	22	40	02/24/12 at Columbus
	Jari Kurri	1	70	5	17	22	12	10/03/97 vs Calgary
	Rick Lapointe	3	65	4	18	22	71	11/10/82 vs Hartford
	Alain Lemieux	3	37	11	11	22	14	02/14/85 vs Philadelphia
	Kip Miller	2	49	9	13	22	19	02/10/91 vs Boston
	Mark Olver	3	74	10	12	22	39	03/17/11 at Calgary
	Ron Sutter	1	37	9	13	22	44	02/01/94 vs Hartford
194	Lucien Delbois	2	84	11	10	21	58	10/28/89 vs Edmonton
	Steve Downie	3	33	3	18	21	58	02/24/12 at Columbus
	Tomas Fleischmann	1	22	8	13	21	8	12/10/10 at Atlanta
	Darin Kimble	3	105	10	11	21	448	01/17/89 vs New Jersey
	Jay McClement	2	104	11	10	21	43	04/01/11 at Phoenix
	Troy Murray	1	63	7	14	21	22	10/27/95 vs Buffalo
	Ryan O'Byrne	3	172	2	19	21	182	10/20/11 vs Chicago
	Jeff Odgers	3	205	8	13	21	634	11/05/97 vs NY Rangers
202	Paul Baxter	1	61	7	13	20	145	10/24/79 vs Hartford
	Ken Quinney	3	59	7	13	20	23	10/22/86 vs Toronto
204	Jamie Baker	3	71	9	10	19	40	11/25/90 vs Los Angeles
	Ken Klee	1	81	3	16	19	68	11/02/06 at St. Louis
	Bill Lindsay	2	67	6	13	19	30	02/11/92 vs Washington
	Brian Willisie	5	115	8	11	19	43	10/23/01 vs Carolina
208	Rene Bourque	1	65	12	6	18	56	10/29/16 at Arizona
	Phillippe Dupuis	3	86	6	12	18	46	11/06/10 vs Dallas
	Stefan Elliott	4	63	6	12	18	12	11/26/11 vs Edmonton
	David Karpas	4	79	5	13	18	175	10/09/93 vs Boston
	Andreas Martinsen	2	110	7	11	18	79	11/21/15 at Washington
	Dean McAmmond	1	41	10	8	18	10	12/06/02 vs Montreal
	Pierre Plante	1	69	4	14	18	68	10/28/79 vs Montreal
	Brian Rolston	1	50	8	10	18	12	11/19/99 vs NY Islanders
	Kurt Sauer	4	153	2	16	18	108	10/12/05 vs Nashville
	Mark Vermette	4	67	5	13	18	33	03/17/90 vs Philadelphia
218	Andre Dore	1	25	1	16	17	25	02/21/84 vs Montreal
	Steve Patrick	1	27	4	13	17	17	02/18/86 vs Los Angeles
	Patrick Roy (G)	8	478	0	17	17	152	---
	Randy Velischeck	2	117	4	13	17	64	12/18/90 vs Montreal
222	<b>Sven Andrighetto</b>	<b>1</b>	<b>19</b>	<b>5</b>	<b>11</b>	<b>16</b>	<b>8</b>	<b>03/11/17 vs Ottawa</b>
	Patrick Bordeleau	3	129	8	8	16	185	04/11/13 at Los Angeles
	Jean Hamel	2	91	3	13	16	70	10/08/81 vs Boston
	Matt Hendricks	2	60	9	7	16	87	10/10/09 at Chicago
	Brad Larsen	5	92	4	12	16	60	03/28/02 at San Jose
	Scott Parker	6	237	5	11	16	538	11/16/00 at Phoenix
	Everett Sanipass	2	38	8	8	16	49	03/10/90 vs New Jersey
	Reggie Thomas	1	39	9	7	16	6	12/15/79 vs Detroit
230	Dan Lambert	2	29	6	9	15	22	11/21/91 vs Montreal
	Mike McKee	1	48	3	12	15	41	11/25/93 vs Los Angeles
232	Curt Brackenbury	1	63	6	8	14	55	11/22/79 vs Boston
	Marc-Andre Cliche	2	150	3	11	14	34	02/01/14 vs Buffalo
	Chris Lindberg	1	37	6	8	14	12	10/10/93 vs Pittsburgh
	Jack Skille	1	74	8	6	14	11	10/16/15 at Anaheim
	Blair Stewart	1	30	8	6	14	15	12/06/79 vs St. Louis
	Pascal Trepanier	2	89	4	10	14	77	11/03/01 at Toronto
238	Shawn Anderson	1	31	3	10	13	21	12/31/90 vs NY Islanders
	Serge Aubin	3	82	6	7	13	70	04/07/00 at Calgary
	Chris Dingman	3	110	9	4	13	247	11/5/99 vs NY Rangers
	Riku Hahl	3	92	5	8	13	38	04/01/02 vs Nashville
	Vaclav Nedorost	2	67	6	7	13	22	10/03/01 at Pittsburgh
	Brad Stuart	2	71	3	10	13	16	01/08/15 vs Ottawa
	Fedor Tyutin	1	69	1	12	13	38	12/16/16 vs Florida

# ALL-TIME SCORING LEADERS

	PLAYER	YEARS	GP	G	A	PTS	PIM	1ST FRANCHISE GOAL
245	Mikkel Boedker	1	18	4	8	12	2	03/03/16 vs Florida
	Daniel Briere	1	57	8	4	12	18	10/13/14 at Boston
	Daniel Bouchard (G)	5	225	0	12	12	69	---
	Garth Butcher	1	34	3	9	12	67	10/26/93 at Chicago
	Dennis Everberg	2	70	3	9	12	10	11/02/14 vs Anaheim
	Martin Gellinas	1	31	6	6	12	8	10/06/93 vs Ottawa
	David Latta	4	36	4	8	12	4	10/14/88 vs Buffalo
	Mike McNeill	2	40	3	9	12	12	03/23/91 vs Hartford
	Steve Moore	3	69	5	7	12	41	12/31/03 at Calgary
	Andrei Nikolishin	1	49	5	7	12	24	10/16/03 at Minnesota
	Mark Rycroft	1	66	6	6	12	31	11/01/06 at Columbus
	Trevor Stienburg	4	71	8	4	12	166	04/02/86 vs New Jersey
	Ossi Vaananen	3	139	2	10	12	127	11/17/06 at Columbus
	Patrick Wiercioch	1	57	4	8	12	23	10/17/16 at Pittsburgh
	<b>Nikita Zadorov</b>	<b>2</b>	<b>78</b>	<b>0</b>	<b>12</b>	<b>12</b>	<b>85</b>	---
	Wayne Babych	1	15	6	5	11	18	10/30/85 vs Hartford
	Brian Lawton	1	14	5	6	11	10	12/09/89 vs Philadelphia
Shawn Matthias	1	20	6	5	11	8	02/24/16 vs San Jose	
<b>Matt Nieto</b>	<b>1</b>	<b>43</b>	<b>7</b>	<b>4</b>	<b>11</b>	<b>4</b>	<b>01/17/17 vs Chicago</b>	
David Van Der Gulik	4	42	2	9	11	10	11/04/10 vs Vancouver	
Greg Mauldin	1	29	5	5	10	8	11/12/10 at Columbus	
Warren Rychel	3	88	6	4	10	233	12/01/95 vs NY Rangers	
Cory Sarich	1	54	1	9	10	38	10/08/13 at Toronto	
Tommy Sjodin	1	22	1	9	10	18	03/05/94 vs Toronto	
Peter Andersson	1	12	1	8	9	4	03/29/86 vs Los Angeles	
<b>Mark Barberio</b>	<b>1</b>	<b>34</b>	<b>2</b>	<b>7</b>	<b>9</b>	<b>4</b>	<b>02/14/17 at New Jersey</b>	
Matthew Barnaby	1	13	4	5	9	37	03/12/04 at Phoenix	
Aaron Broten	1	20	5	4	9	6	10/07/90 vs Boston	
Ron Chipperfield	2	16	4	5	9	10	03/23/80 vs Vancouver	
Stephane Fiset (G)	6	188	0	9	9	20	---	
Paul MacDermid	2	58	5	4	9	57	01/12/94 vs Vancouver	
Brad Malone	3	54	4	5	9	39	04/08/13 vs Calgary	
Greg Malone	2	33	3	6	9	18	02/02/86 vs Hartford	
Jimmy Mann	3	82	1	8	9	244	02/18/84 vs Minnesota	
Josef Marha	3	19	2	7	9	4	10/07/97 vs Boston	
Brad May	2	64	3	6	9	90	10/22/05 at Vancouver	
Aaron Palushaj	1	25	2	7	9	8	02/14/13 at Minnesota	
Jeff Shantz	1	74	3	6	9	35	10/27/02 vs Minnesota	
Wayne Van Dorp	2	28	4	5	9	139	11/21/90 vs Hartford	
John Wensink	1	53	6	3	9	124	12/14/80 vs Edmonton	
<b>285</b>	<b>Joe Colborne</b>	<b>1</b>	<b>62</b>	<b>4</b>	<b>4</b>	<b>8</b>	<b>34</b>	<b>10/15/16 vs Dallas</b>
Richard David	3	31	4	4	8	10	04/04/82 vs Buffalo	
Bill Derlago	1	18	3	5	8	6	01/18/87 vs Chicago	
Chris Dumo	2	43	4	4	8	47	12/26/09 vs Dallas	
Mario Gosselin (G)	6	192	0	8	8	40	---	
Tim Hunter	1	48	5	3	8	94	10/22/92 vs Minnesota	
John Smirke	1	30	3	5	8	2	11/04/79 vs Detroit	
Gaston Therrien	3	22	0	8	8	12	---	
John Van Boxmeer	1	18	5	3	8	12	10/08/83 vs Buffalo	
Bates Battaglia	2	17	1	6	7	14	03/20/03 vs San Jose	
Bob Boughner	2	52	1	6	7	62	01/03/06 vs Nashville	
Travis Brigley	1	36	3	4	7	10	11/02/03 at NY Rangers	
Peter Budaj (G)	6	242	0	7	7	12	---	
Jean-Marc Gaulin	5	26	4	3	7	8	11/13/84 vs Los Angeles	
John Paddock	1	32	2	5	7	25	11/11/80 vs Boston	
Reggie Savage	1	17	3	4	7	16	10/18/93 vs Montreal	
Brent Severyn	2	101	1	6	7	235	01/21/97 vs Tampa Bay	
Ryan Stoa	2	37	4	3	7	20	04/09/10 vs Chicago	
Tim Tookey	1	12	1	6	7	4	01/22/83 vs Pittsburgh	
Tony Twist	4	151	0	7	7	433	---	
Brad Werenka	1	11	0	7	7	8	---	
Jonas Holos	1	39	0	6	6	10	---	
Daniel Poudrier	3	25	1	5	6	10	02/28/86 vs Buffalo	
John Tonelli	1	19	2	4	6	14	03/05/92 vs Hartford	
<b>Semyon Varlamov (G)</b>	<b>6</b>	<b>289</b>	<b>0</b>	<b>6</b>	<b>6</b>	<b>14</b>	---	
Greg Zanon	1	44	0	6	6	28	---	
David Aebischer (G)	5	174	0	5	5	28	---	
Kim Clackson	1	61	0	5	5	204	---	
Roland Cloutier	1	14	2	3	5	0	12/06/79 vs St. Louis	
<b>J.T. Compher</b>	<b>1</b>	<b>21</b>	<b>3</b>	<b>2</b>	<b>5</b>	<b>4</b>	<b>03/15/17 vs Detroit</b>	
Daniel Dore	2	17	2	3	5	59	10/12/89 vs Philadelphia	
Mario Doyon	2	21	2	3	5	10	03/07/90 vs Winnipeg	
Luc Dufour	1	30	2	3	5	27	11/14/84 vs St. Louis	
Cody Golubeuf	1	33	0	5	5	25	---	
Jari Gronstrand	2	32	1	4	5	16	01/12/89 vs Philadelphia	
Joakim Lindstrom	1	16	2	3	5	0	10/13/11 at Ottawa	
Clint Malarchuk (G)	5	140	0	5	5	67	---	
Christian Matte	4	22	2	3	5	10	12/29/96 vs Dallas	
Max Mittenfior	3	10	1	4	5	4	12/17/86 vs Edmonton	
Dwayne Norris	2	17	2	3	5	6	03/07/94 vs New Jersey	

# ALL-TIME SCORING LEADERS

	PLAYER	YEARS	GP	G	A	PTS	PIM	1ST FRANCHISE GOAL	
325	Greg C. Adams	1	7	1	3	4	17	10/08/89 vs Hartford	
	Craig Anderson (G)	2	104	0	4	4	20	---	
	Rick Berry	2	76	0	4	4	98	---	
	Todd Gill	1	36	0	4	4	25	---	
	Darby Hendrickson	1	20	1	3	4	6	03/08/04 at Vancouver	
	Bill Huard	1	7	2	2	4	13	04/08/95 vs Ottawa	
	Janne Laukkanen	2	14	1	3	4	4	12/09/95 vs Ottawa	
	Bryan Muir	3	62	1	3	4	32	03/30/02 at Phoenix	
	Yves Sarault	2	30	3	1	4	6	01/15/97 vs Tampa Bay	
	Daniel Tjarnqvist	1	37	2	2	4	8	11/26/08 vs St. Louis	
	Ron Tugnutt (G)	5	153	0	4	4	4	---	
	Chris Wagner	1	26	4	0	4	9	11/25/15 vs Ottawa	
	Landon Wilson	2	16	2	2	4	29	11/29/95 vs New Jersey	
	Peter Worrell	1	49	3	1	4	179	12/31/03 at Calgary	
	339	<b>Andrew Agozzino</b>	<b>2</b>	<b>10</b>	<b>0</b>	<b>3</b>	<b>3</b>	<b>0</b>	---
		Dave Andreychuk	1	14	1	2	3	2	04/05/00 at Edmonton
		<b>Chris Bigras</b>	<b>1</b>	<b>31</b>	<b>1</b>	<b>2</b>	<b>3</b>	<b>16</b>	<b>03/01/16 at Minnesota</b>
Jim Cummins		1	55	1	2	3	147	10/28/03 vs Calgary	
Bobby Dollas		2	25	0	3	3	18	---	
Jim Dowd		1	18	2	1	3	2	03/25/06 at St. Louis	
Anders Eldebrink		1	12	1	2	3	8	02/06/83 vs Washington	
Tom Fitzgerald		1	11	2	1	3	22	03/28/98 vs Anaheim	
Jere Gillis		1	12	2	1	3	0	01/09/82 vs Boston	
Chris Gratton		1	13	2	1	3	18	03/16/04 at Montreal	
Barry Legge		1	31	0	3	3	18	---	
Francois Leroux		1	50	1	2	3	140	01/08/98 vs Vancouver	
Peter Loob		1	8	1	2	3	0	10/20/84 vs Toronto	
Bryan Marchment		1	14	0	3	3	33	---	
Calvin Pickard (G)		3	86	0	3	3	2	---	
Nolan Pratt		1	46	1	2	3	40	03/06/01 at Atlanta	
Jean-Marc Richard		2	5	2	1	3	2	02/02/88 vs Buffalo	
Cam Russell		1	35	1	2	3	84	12/08/98 vs NY Islanders	
John Slaney		1	7	0	3	3	4	---	
Wyatt Smith		1	25	0	3	3	8	---	
Greg Smyth		4	53	0	3	3	265	---	
Jose Theodore (G)		3	91	0	3	3	8	---	
361		Wade Belak	3	35	1	1	2	109	10/22/97 vs Washington
		Andrew Bodnarchuk	1	21	0	2	2	6	---
		Craig Billington (G)	3	67	0	2	2	6	---
		Paul Brousseau	1	8	1	1	2	2	01/10/96 vs Florida
		Marc Denis (G)	3	28	0	2	2	6	---
		Kelly Fairchild	1	10	2	0	2	2	01/09/02 vs Chicago
		Ron Hextall (G)	1	54	0	2	2	56	---
		Joey Hishon	1	13	1	1	2	0	04/07/15 vs Nashville
		Dean Hopkins	1	5	0	2	2	4	---
		Terry Johnson	4	25	0	2	2	55	---
		David Koci	2	78	2	0	2	164	10/28/09 at Calgary
	John Kordic	1	19	0	2	2	115	---	
	Jordan Krestanovich	2	22	0	2	2	6	---	
	Stu Kulak	1	14	1	1	2	28	11/14/87 vs Los Angeles	
	Ron Low (G)	1	15	0	2	2	0	---	
	Justin Mercier	1	9	1	1	2	0	02/04/10 at Nashville	
	Lee Norwood	2	13	1	1	2	11	10/12/80 vs Vancouver	
	Borna Rendulic	2	14	1	1	2	6	12/31/14 vs Philadelphia	
	Jaroslav Sevcik	1	13	0	2	2	2	---	
	Doug Shedden	1	16	0	2	2	8	---	
	Charlie Stephens	2	8	0	2	2	4	---	
	Paul Stewart	1	21	2	0	2	74	03/23/80 vs Vancouver	
	Daniel Vincolette	2	27	0	2	2	63	---	
	Tomas Vincour	2	9	0	2	2	4	---	
	Richard Zemlak	1	21	0	2	2	47	---	
	386	Niklas Andersson	1	3	0	1	1	2	---
		Reto Berra (G)	3	35	0	1	1	2	---
		Gilles Bilodeau	1	9	0	1	1	25	---
		Paul Carey	2	22	0	1	1	0	---
		Ted Crowley	1	7	0	1	1	2	---
		Jeff Daw	1	1	0	1	1	0	---
		Michel Dion (G)	2	62	0	1	1	8	---
		Leonard Esau	1	4	0	1	1	2	---
John Garrett (G)		2	29	0	1	1	2	---	
Cameron Gaunce		1	11	1	0	1	16	02/16/11 vs. Pittsburgh	
Eric Gellinas		2	33	0	1	1	12	---	
Brandon Gormley		1	26	0	1	1	8	---	
<b>A.J. Greer</b>		<b>1</b>	<b>5</b>	<b>0</b>	<b>1</b>	<b>1</b>	<b>4</b>	---	
<b>Rocco Grimaldi</b>		<b>1</b>	<b>4</b>	<b>0</b>	<b>1</b>	<b>1</b>	<b>2</b>	---	
Freddie Hamilton		1	17	1	0	1	0	03/19/15 at Arizona	
Dave Hannan		1	4	1	0	1	2	04/11/96 vs St. Louis	
Samuel Henley		1	1	1	0	1	2	12/01/16 vs Columbus	
Pat Hickey	1	7	0	1	1	4	---		
<b>Tyson Jost</b>	<b>1</b>	<b>6</b>	<b>1</b>	<b>0</b>	<b>1</b>	<b>0</b>	<b>04/06/17 vs Minnesota</b>		
Claude Julien	3	14	0	1	1	25	---		
David Liffiton	1	4	1	0	1	17	10/30/10 vs. Columbus		

# ALL-TIME SCORING LEADERS

PLAYER	YEARS	GP	G	A	PTS	PIM	1ST FRANCHISE GOAL
Vitaly Kolesnik (G)	1	8	0	1	1	2	---
Ray Macias	1	6	0	1	1	0	---
Bob Mason (G)	1	22	0	1	1	2	---
Chris McAllister	2	48	0	1	1	88	---
Anders Myrvold	1	4	0	1	1	6	---
Tom Preissing	1	4	0	1	1	0	---
Michel Plasse (G)	2	41	0	1	1	0	---
Bernie Saunders	2	10	0	1	1	8	---
Michael Sgarbossa	2	9	0	1	1	14	---
D.J. Smith	1	34	1	0	1	55	01/23/03 vs Columbus
Dennis Sobchuk	1	2	1	0	1	2	03/20/83 vs Winnipeg
Greg Tebbutt	1	2	0	1	1	4	---
Ed Ward	1	7	1	0	1	5	11/02/93 vs Tampa Bay
420 Sami Aittokallio (G)	2	0	0	0	0	0	---
Yuri Babenko	1	3	0	0	0	0	---
Joel Baillargeon	1	5	0	0	0	4	---
Don Barber	1	2	0	0	0	0	---
Shawn Belle	1	4	0	0	0	2	---
Michel Bolduc	2	10	0	0	0	6	---
Dennis Bonvie	1	1	0	0	0	0	---
<b>Gabriel Bourque</b>	<b>1</b>	<b>6</b>	<b>0</b>	<b>0</b>	<b>0</b>	<b>0</b>	<b>---</b>
Johnny Boychuk	1	4	0	0	0	0	---
Richard Brennan	1	2	0	0	0	0	---
Evan Brophey	1	3	0	0	0	0	---
Steve Brule	1	2	0	0	0	0	---
Mario Brunetta (G)	3	40	0	0	0	16	---
Jeff Buchanan	1	6	0	0	0	6	---
Jordan Caron	1	19	0	0	0	2	---
Stephane Charbonneau	1	2	0	0	0	0	---
Colby Cohen	1	3	0	0	0	4	---
Mike Connolly	1	2	0	0	0	2	---
Jacques Cloutier (G)	4	58	0	0	0	12	---
Alain Cote	1	6	0	0	0	4	---
Jim Dobson	1	1	0	0	0	0	---
Brian Elliott (G)	1	12	0	0	0	0	---
David Farrish	1	4	0	0	0	0	---
Brian Ford (G)	1	3	0	0	0	0	---
Mike Gaul	1	1	0	0	0	0	---
J.S. Giguere (G)	3	72	0	0	0	10	---
Scott Gordon (G)	2	23	0	0	0	0	---
Ron Grahame (G)	1	8	0	0	0	2	---
Wayne Groulx	1	1	0	0	0	0	---
Stephane Guerard	2	34	0	0	0	40	---
Roger Hagglund	1	3	0	0	0	0	---
Darren Haydard	1	1	0	0	0	0	---
Paul Healey	1	2	0	0	0	14	---
Sami Helenius	1	33	0	0	0	46	---
Yves Heroux	1	1	0	0	0	0	---
Goran Hogosta (G)	1	21	0	0	0	0	---
Mike Huribut	1	1	0	0	0	0	---
Kevin Kaminski	2	6	0	0	0	45	---
Darius Kasparaitis	1	11	0	0	0	19	---
Mikhail Kuleshov	1	3	0	0	0	0	---
Francois Lacombe	1	3	0	0	0	2	---
Per Ledin	1	3	0	0	0	2	---
Ed Lee	1	2	0	0	0	5	---
<b>Anton Lindholm</b>	<b>1</b>	<b>12</b>	<b>0</b>	<b>0</b>	<b>0</b>	<b>2</b>	<b>---</b>
Aaron MacKenzie	1	5	0	0	0	0	---
Jacques Mailhot	1	5	0	0	0	33	---
Bruce Major	1	4	0	0	0	0	---
David Marcynshyn	1	5	0	0	0	26	---
<b>Spencer Martin (G)</b>	<b>1</b>	<b>3</b>	<b>0</b>	<b>0</b>	<b>0</b>	<b>0</b>	<b>---</b>
Terry Martin	1	3	0	0	0	0	---
Greg Millen (G)	1	18	0	0	0	0	---
Sergei Mylnikov (G)	1	10	0	0	0	0	---
Mike Natyshak	1	4	0	0	0	0	---
Lawrence Nycholat	1	5	0	0	0	0	---
Wes O'Neill	2	5	0	0	0	6	---
Jaroslav Obsut	1	3	0	0	0	0	---
George Parros	2	0	0	0	0	0	---
Jeff Paul	1	2	0	0	0	7	---
Derek Peltier	2	14	0	0	0	2	---
Joel Prpic	1	3	0	0	0	2	---
Serge Roberge	1	9	0	0	0	24	---
Andrew Raycroft (G)	1	31	0	0	0	2	---
Jean-Marc Routhier	1	8	0	0	0	9	---
Andy Rymsha	1	6	0	0	0	23	---
Tommy Salo (G)	1	5	0	0	0	0	---
Philippe Sauve (G)	1	17	0	0	0	2	---
Paxton Schulte	1	1	0	0	0	2	---
Richard Sevigny (G)	4	35	0	0	0	30	---

# ALL-TIME SCORING LEADERS

PLAYER	YEARS	GP	G	A	PTS	PIM	1ST FRANCHISE GOAL
Scott Shaunessy	2	7	0	0	0	23	---
Rob Shearer	1	2	0	0	0	0	---
<b>Duncan Siemens</b>	<b>2</b>	<b>4</b>	<b>0</b>	<b>0</b>	<b>0</b>	<b>2</b>	---
Ben Smith	1	4	0	0	0	0	---
Colin Smith	1	1	0	0	0	0	---
Dan Smith	2	15	0	0	0	9	---
Jeremy Smith (G)	1	10	0	0	0	0	---
Garth Snow (G)	2	7	0	0	0	2	---
John C. Stewart	1	2	0	0	0	0	---
Karl Stollery	2	7	0	0	0	4	---
Ben Street	2	10	0	0	0	4	---
Rick Tabaracci (G)	1	2	0	0	0	0	---
Christian Tanguay	1	2	0	0	0	0	---
John Tanner (G)	3	21	0	0	0	6	---
Jocelyn Thibault (G)	3	57	0	0	0	2	---
Yvon Vautour	1	5	0	0	0	2	---
Mike Vernace	1	12	0	0	0	8	---
Tyler Weiman (G)	1	1	0	0	0	0	---
Brian White	1	2	0	0	0	0	---
Roman Will (G)	1	0	0	0	0	0	---

507



The Avalanche hosted the 2016 Coors Light NHL Stadium Series outdoor game on Feb. 27, 2016 at Coors Field against the Detroit Red Wings.

# ALL-TIME GOALTENDERS

NAME	GP	MIN	GA	SO	EN	GAA	SV %	W-L-T
David Aebischer	174	9992	391	13	18	2.35	.915	89-58-14
Sami Aittokallio	2	89	5	0	0	3.37	.884	0-1-0
Craig Anderson	104	6045	285	7	11	2.83	.911	51-40-10
Reto Berra	35	1541	69	3	5	2.69	.915	10-13-2
Craig Billington	67	3448	150	2	5	2.61	.910	30-23-7
Daniel Bouchard	226	13370	802	5	7	3.60	.877	107-80-36
Mario Brunetta	40	1967	128	0	3	3.90	.868	12-17-1
Peter Budaj	242	13313	627	9	32	2.83	.901	101-91-27
Jacques Cloutier	58	2803	183	0	3	3.92	.881	12-26-7
Marc Denis	28	1480	63	3	3	2.55	.916	10-10-4
Michel Dion	62	3461	232	2	7	4.02	---	15-33-9
Brian Elliott	12	690	44	0	1	3.83	.891	2-8-1
Stephane Fiset	188	10384	575	6	16	3.32	.892	84-67-22
Brian Ford	3	123	13	0	0	6.34	.814	1-1-0
John Garrett	29	1673	126	0	4	4.52	.868	10-13-5
J.S. Giguere	72	3940	165	4	9	2.51	.914	31-21-8
Scott Gordon	23	1082	101	0	3	5.60	.828	2-16-0
Mario Gosselin	192	10525	643	6	9	3.67	.870	79-82-12
Ron Grahame	8	439	40	0	1	5.47	---	1-5-1
Ron Hexall	54	2988	172	0	3	3.45	.888	29-16-5
Goran Hogosta	21	1199	83	1	3	4.15	---	5-12-3
Vitaly Kolesnik	8	370	20	0	0	3.24	.888	3-3-0
Ron Low	15	828	51	0	1	3.70	---	5-7-2
Clint Malarchuk	139	7984	482	5	1	3.62	.881	62-53-18
<b>Spencer Martin</b>	<b>3</b>	<b>179</b>	<b>13</b>	<b>0</b>	<b>0</b>	<b>4.36</b>	<b>.865</b>	<b>0-2-1</b>
Bob Mason	22	1168	92	0	1	4.73	.852	5-14-1
Greg Millen	18	1080	95	0	3	5.28	.849	3-14-1
Sergei Mylnikov	10	568	47	0	1	4.96	.855	1-7-2
Calvin Pickard	86	4700	217	3	18	2.77	.914	28-44-6
Michel Plasse	41	2321	153	0	3	3.96	---	12-17-10
Andrew Raycroft	31	1722	90	0	4	3.14	.892	12-16-0
Patrick Roy	478	28317	1070	37	34	2.27	.918	262-140-65
Tommy Salo	5	304	12	0	0	2.37	.912	1-3-1
Philippe Sauve	17	986	50	0	2	3.04	.896	7-7-3
Richard Sevigny	35	1716	106	1	0	3.71	.866	13-13-3
Jeremy Smith	10	543	32	0	3	3.54	.888	1-6-1
Garth Snow	7	398	27	0	0	4.07	.858	4-3-0
Rick Tabaracci	2	60	2	0	0	2.00	.889	1-0-0
John Tanner	21	1084	65	1	1	3.60	.883	2-11-5
Jose Theodore	91	5072	233	3	10	2.76	.902	42-39-5
Jocelyn Thibault	57	2960	146	1	3	2.96	.897	23-19-7
Ron Tugnutt	153	8356	568	1	13	4.08	.875	35-83-19
<b>Semyon Varlamov</b>	<b>289</b>	<b>16555</b>	<b>745</b>	<b>17</b>	<b>40</b>	<b>2.70</b>	<b>.916</b>	<b>139-121-23</b>
Tyler Weiman	1	16	0	0	0	0.00	1.000	0-0-0
Roman Will	1	18	1	0	0	3.33	.667	0-0-0



# OVERTIME RESULTS

## 1983-84 (0-5-10)

Date	Opponent	Result	OT Goal
Oct. 13, 1983	Hartford	T, 4-4	
Oct. 29, 1983	Detroit	L, 3-4	Manno 0:21
Nov. 5, 1983	vs. NY Rangers	T, 4-4	
Nov. 19, 1983	vs. Hartford	T, 4-4	
Nov. 20, 1983	at NY Rangers	L, 5-6	Andersson 0:08
Jan. 14, 1984	vs. Philadelphia	T, 3-3	
Jan. 21, 1984	vs. Chicago	T, 4-4	
Jan. 29, 1984	at Hartford	T, 5-5	
Feb. 25, 1984	vs. St. Louis	T, 3-3	
March 4, 1984	at Buffalo	T, 1-1	
March 11, 1984	at Winnipeg	L, 5-6	Hawerchuk 0:42
March 13, 1984	vs. Edmonton	L, 5-6	Coffey 4:35
March 18, 1984	vs. Minnesota	T, 5-5	
March 24, 1984	vs. Hartford	L, 2-3	Currie 0:46
March 25, 1984	at Hartford	T, 6-6	

## 1984-85 (3-2-9)

Date	Opponent	Result	OT Goal
Oct. 26, 1984	vs. Toronto	T, 2-2	
Nov. 13, 1984	vs. Los Angeles	L, 4-5	Nicholls 2:57
Nov. 20, 1984	vs. Chicago	W, 3-2	Goulet 1:17
Nov. 25, 1984	at NY Rangers	W, 3-2	Hunter 3:36
Dec. 3, 1984	vs. Boston	T, 3-3	
Dec. 6, 1984	at Philadelphia	T, 1-1	
Dec. 9, 1984	at Buffalo	T, 4-4	
Dec. 13, 1984	at Boston	T, 5-5	
Dec. 23, 1984	at Chicago	W, 3-2	Gillis, 3:33
Dec. 31, 1984	at Montreal	T, 4-4	
Jan. 22, 1985	vs. Toronto	T, 2-2	
Feb. 9, 1985	vs. New Jersey	T, 2-2	
March 9, 1985	at Calgary	T, 2-2	
March 15, 1985	vs. Winnipeg	L, 2-3	MacLean 4:41

## 1985-86 (4-1-6)

Date	Opponent	Result	OT Goal
Oct. 26, 1985	at Pittsburgh	T, 4-4	
Dec. 12, 1985	at Boston	T, 1-1	
Dec. 19, 1985	vs. Montreal	W, 5-4	Gillis 4:57
Jan. 20, 1986	vs. Montreal	W, 3-2	Ashton 3:59
Jan. 27, 1986	vs. NY Rangers	T, 6-6	
Feb. 1, 1986	vs. Philadelphia	T, 2-2	
Feb. 9, 1986	at Boston	W, 4-3	P. Stastny 4:49
Feb. 20, 1986	at New Jersey	L, 3-4	Preston 4:56
March 6, 1986	at Boston	W, 5-4	Eagles 3:28
Mar. 11, 1986	vs. Vancouver	T, 1-1	
Apr. 5, 1986	vs. Boston	T, 2-2	

## 1986-87 (0-4-10)

Date	Opponent	Result	OT Goal
Oct. 11, 1986	vs. Minnesota	T, 4-4	
Oct. 21, 1986	vs. Washington	T, 4-4	
Nov. 1, 1986	at Hartford	T, 2-2	
Nov. 2, 1986	vs. Hartford	T, 3-3	
Nov. 18, 1986	vs. NY Islanders	L, 3-4	Bossy 4:45
Dec. 21, 1986	at Winnipeg	T, 4-4	
Dec. 27, 1986	vs. New Jersey	T, 2-2	
Jan. 8, 1987	at New Jersey	T, 4-4	
Jan. 24, 1987	vs. NY Islanders	L, 1-2	Haanpaa 2:28
Feb. 17, 1987	vs. Winnipeg	T, 3-3	
Feb. 21, 1987	at St. Louis	L, 3-4	Paslawski 1:23
Mar. 7, 1987	vs. Buffalo	T, 5-5	
Mar. 21, 1987	vs. Philadelphia	T, 2-2	
March 26, 1987	at Philadelphia	L, 2-3	Poulin 3:22

## 1987-88 (2-2-5)

Date	Opponent	Result	OT Goal
Oct. 10, 1987	vs. Boston	W, 6-5	Moller 2:56
Oct. 16, 1987	at Buffalo	T, 2-2	
Oct. 31, 1987	vs. Pittsburgh	L, 4-5	Simmons 4:05
Nov. 23, 1987	vs. Montreal	W, 4-3	A. Stastny 1:44
Dec. 11, 1987	at Winnipeg	T, 3-3	
Jan. 19, 1988	vs. Edmonton	T, 4-4	
Feb. 7, 1988	vs. Chicago	T, 5-5	
March 19, 1988	vs. Calgary	L, 4-5	Loob 2:43
March 31, 1988	at Philadelphia	T, 4-4	

## 1988-89 (2-1-7)

Date	Opponent	Result	OT Goal
Oct. 29, 1988	vs. NY Islanders	W, 3-2	Albelin 2:33
Nov. 13, 1988	at Chicago	T, 5-5	
Nov. 15, 1988	vs. Boston	T, 5-5	
Dec. 17, 1988	at Boston	T, 2-2	
Dec. 28, 1988	vs. Hartford	T, 4-4	
Jan. 10, 1989	vs. Washington	T, 4-4	
Jan. 14, 1989	vs. Buffalo	T, 1-1	
Jan. 28, 1989	at Hartford	W, 3-2	Fortier 0:32
March 16, 1989	at Boston	T, 2-2	
March 30, 1989	at St. Louis	L, 3-4	Paslawski 1:39

## 1989-90 (0-1-7)

Date	Opponent	Result	OT Goal
Oct. 17, 1989	vs. Calgary	T, 8-8	
Nov. 21, 1989	vs. Calgary	T, 4-4	
Dec. 5, 1989	vs. Boston	T, 3-3	
Dec. 9, 1989	vs. Philadelphia	T, 6-6	
Dec. 17, 1989	at Vancouver	T, 2-2	
Dec. 16, 1989	vs. Hartford	T, 3-3	
March 3, 1990	vs. Buffalo	T, 3-3	
March 24, 1990	vs. Toronto	L, 3-4	Osborne 0:49

## 1990-91 (1-3-14)

Date	Opponent	Result	OT Goal
Oct. 4, 1990	at Hartford	T, 3-3	
Oct. 13, 1990	vs. Buffalo	T, 4-4	
Oct. 16, 1990	vs. Hartford	T, 1-1	
Nov. 11, 1990	at Montreal	L, 4-5	Lefebvre 4:07
Nov. 21, 1990	at Hartford	T, 4-4	
Nov. 25, 1990	vs. Los Angeles	T, 4-4	
Dec. 2, 1990	vs. Calgary	T, 5-5	
Dec. 10, 1990	at Vancouver	W, 3-2	Sakic 4:05
Dec. 19, 1990	at Montreal	T, 1-1	
Jan. 12, 1991	vs. St. Louis	T, 4-4	
Jan. 22, 1991	vs. Toronto	T, 4-4	
Feb. 12, 1991	vs. Buffalo	T, 4-4	
Feb. 14, 1991	at Chicago	L, 1-2	Rosenick 1:26
Feb. 18, 1991	at Vancouver	T, 3-3	
March 2, 1991	vs. Hartford	T, 3-3	
March 19, 1991	vs. Edmonton	L, 6-7	Messier 4:34
March 21, 1991	at Boston	T, 3-3	
March 28, 1991	at Buffalo	T, 4-4	

## 1991-92 (0-5-12)

Date	Opponent	Result	OT Goal
Oct. 13, 1991	vs. NY Islanders	T, 1-1	
Oct. 23, 1991	at Montreal	L, 2-3	Svoboda 3:22
Nov. 27, 1991	at Boston	T, 4-4	
Dec. 5, 1991	at Buffalo	T, 2-2	
Dec. 19, 1991	at Calgary	T, 5-5	
Dec. 22, 1991	at Vancouver	T, 6-6	
Jan. 31, 1992	at Winnipeg	T, 4-4	
Feb. 15, 1992	at Montreal	T, 4-4	
Feb. 20, 1992	at Pittsburgh	T, 4-4	
Feb. 23, 1992	at Montreal	T, 3-3	
March 3, 1992	vs. Buffalo	T, 4-4	
March 7, 1992	vs. Detroit	T, 4-4	
March 14, 1992	vs. Boston	L, 4-5	Carpenter 1:27
March 17, 1992	at Toronto	L, 3-4	Anderson 2:08
March 26, 1992	vs. Chicago	L, 4-5	Goulet 4:25
March 31, 1992	vs. Boston	L, 4-5	Hughes 4:24
April 12, 1992	at Boston	T, 1-1	

## 1992-93 (4-1-10)

Date	Opponent	Result	OT Goal
Oct. 21, 1992	at St. Louis	T, 5-5	
Nov. 3, 1992	at Hartford	T, 3-3	
Nov. 8, 1992	vs. Calgary	T, 5-5	
Nov. 12, 1992	at Pittsburgh	T, 4-4	
Nov. 25, 1992	at Buffalo	T, 1-1	
Nov. 26, 1992	at Toronto	W, 5-4	Nolan 0:23
Dec. 3, 1992	at Philadelphia	L, 2-3	Bolin 2:03
Dec. 12, 1992	at San Jose	W, 8-7	Young 4:19
Dec. 13, 1992	at Vancouver	T, 3-3	
Jan. 7, 1993	at Boston	W, 3-2	Kowalenko 1:35
Jan. 26, 1993	vs. Boston	T, 4-4	
Jan. 29, 1993	at Washington	T, 3-3	
Feb. 12, 1993	at Calgary	T, 4-4	
Feb. 14, 1993	at Edmonton	W, 3-2	Sundin 2:28
March 4, 1993	at Chicago	T, 3-3	

## 1993-94 (0-0-8)

Date	Opponent	Result	OT Goal
Oct. 6, 1993	at Ottawa	T, 5-5	
Nov. 20, 1993	vs. Winnipeg	T, 5-5	
Nov. 23, 1993	vs. New Jersey	T, 1-1	
Nov. 27, 1993	vs. Buffalo	T, 2-2	
Dec. 7, 1993	vs. Calgary	T, 4-4	
March 7, 1994	at New Jersey	T, 2-2	
March 10, 1994	vs. Montreal	T, 4-4	
April 5, 1994	vs. Florida	T, 3-3	

## 1994-95 (1-0-5)

Date	Opponent	Result	OT Goal
Feb. 23, 1995	vs. Philadelphia	T, 6-6	
Feb. 25, 1995	vs. Boston	T, 1-1	
March 2, 1995	vs. Buffalo	T, 1-1	
March 20, 1995	vs. Florida	W, 5-4	Nolan 2:33
April 8, 1995	at Ottawa	T, 2-2	
April 26, 1995	vs. Montreal	T, 1-1	

## 1995-96 (2-3-10)

Date	Opponent	Result	OT Goal
Oct. 9, 1995	vs. Pittsburgh	T, 6-6	
Nov. 9, 1995	vs. Dallas	T, 1-1	
Nov. 20, 1995	at Edmonton	T, 3-3	
Nov. 25, 1995	at Montreal	T, 2-2	
Nov. 29, 1995	at New Jersey	L, 3-4	Richer 0:57
Dec. 23, 1995	at Los Angeles	T, 2-2	
Jan. 4, 1996	vs. Philadelphia	T, 2-2	
Jan. 10, 1996	vs. Florida	T, 4-4	
Jan. 14, 1996	vs. Calgary	T, 4-4	
Jan. 25, 1996	vs. Vancouver	T, 2-2	
Jan. 27, 1996	at San Jose	W, 4-3	Kamensky 2:49
Feb. 7, 1996	vs. Tampa Bay	T, 4-4	
Feb. 9, 1996	vs. Hartford	L, 2-3	Burt 3:24
Feb. 16, 1996	at Florida	W, 5-4	Keane 0:55
April 14, 1996	vs. Los Angeles	L, 4-5	Perreault 4:12

## 1996-97 (3-3-9)

Date	Opponent	Result	OT Goal
Oct. 10, 1996	vs. Anaheim	T, 6-6	
Nov. 2, 1996	vs. Buffalo	T, 0-0	
Nov. 3, 1996	at Anaheim	T, 1-1	
Nov. 16, 1996	vs. Hartford	T, 4-4	
Dec. 18, 1996	at Edmonton	T, 4-4	
Jan. 6, 1997	at Edmonton	T, 4-4	
Jan. 8, 1997	at New Jersey	T, 1-1	
Jan. 21, 1997	at Tampa Bay	L, 2-3	Houlder 2:02
Jan. 23, 1997	at Pittsburgh	W, 4-3	Kamensky 3:55
Feb. 18, 1997	at Colorado	W, 3-2	Lemieux 4:56
Feb. 21, 1997	at Edmonton	W, 4-3	Ricci 2:26
March 9, 1997	vs. Anaheim	T, 2-2	
March 26, 1997	at Detroit	L, 5-6	McCarthy 0:39
April 4, 1997	at San Jose	L, 6-7	Guolla 0:35

## 1997-98 (2-3-17)

Date	Opponent	Result	OT Goal
Oct. 1, 1997	at Dallas	T, 2-2	
Oct. 17, 1997	at Phoenix	T, 3-3	
Oct. 17, 1997	at Calgary	L, 5-6	Nylander 4:40
Oct. 19, 1997	at Vancouver	T, 4-4	
Oct. 23, 1997	vs. Los Angeles	L, 1-2	Robitaille 2:43
Oct. 24, 1997	at Carolina	T, 3-3	
Oct. 30, 1997	at St. Louis	T, 2-2	
Nov. 1, 1997	vs. Calgary	T, 3-3	
Nov. 18, 1997	at Washington	T, 6-6	
Nov. 26, 1997	at Tampa Bay	T, 2-2	
Dec. 10, 1997	at Toronto	T, 3-3	
Dec. 17, 1997	vs. Detroit	T, 2-2	
Dec. 19, 1997	vs. Pittsburgh	T, 3-3	
Dec. 29, 1997	vs. Montreal	T, 1-1	
Jan. 2, 1998	at Buffalo	T, 2-2	
Jan. 3, 1998	at Pittsburgh	W, 5-4	Kamensky 3:04
Jan. 8, 1998	vs. Vancouver	T, 4-4	
Jan. 10, 1998	vs. Ottawa	T, 3-3	
Jan. 15, 1998	vs. San Jose	T, 2-2	
Jan. 26, 1998	vs. Edmonton	W, 2-1	Lacroix 1:49
March 2, 1998	vs. Edmonton	L, 4-5	Fraser 0:11
April 13, 1998	at Anaheim	T, 2-2	

## 1998-99 (2-0-10)

Date	Opponent	Result	OT Goal
Oct. 16, 1998	at Los Angeles	T, 5-5	
Nov. 10, 1998	at Phoenix	T, 1-1	
Dec. 14, 1998	vs. St. Louis	T, 0-0	
Jan. 6, 1999	vs. Florida	T, 2-2	
Jan. 10, 1999	at Chicago	W, 3-2	Lemieux 3:31
Feb. 14, 1999	vs. Philadelphia	T, 4-4	
Feb. 19, 1999	at Nashville	T, 4-4	
Feb. 21, 1999	at Dallas	T, 1-1	
Feb. 23, 1999	vs. Vancouver	T, 4-4	
March 9, 1999	at Washington	W, 3-2	Zolinski 0:19
March 20, 1999	vs. Chicago	T, 5-5	
March 30, 1999	vs. Calgary	T, 3-3	

\* - Denotes shootout  
Note: OT losses counted as a point starting in 1999-00

# OVERTIME RESULTS

## 1999-00 (5-11)

Date, Opponent	Result	OT Goal
Oct. 8, 1999 at Pittsburgh	T, 3-3	-
Oct. 11, 1999 at Boston	T, 3-3	-
Oct. 23, 1999 at Atlanta	W, 3-2	Sakic 0:40
Oct. 23, 1999 at Philadelphia	L, 4-5	Zeljukin 4:51
Nov. 15, 1999 at Vancouver	T, 2-2	-
Nov. 22, 1999 at Dallas	W, 3-2	Deadmarsh
Dec. 12, 1999 at Vancouver	W, 3-2	Hejduk 1:36
Dec. 18, 1999 at Nashville	T, 2-2	-
Jan. 3, 2000 vs. Edmonton	T, 2-2	-
Jan. 19, 2000 vs. San Jose	T, 0-0	-
Jan. 21, 2000 at Anaheim	T, 3-3	-
Feb. 3, 2000 vs. San Jose	T, 3-3	-
Feb. 17, 2000 at New Jersey	T, 5-5	-
Feb. 27, 2000 at Dallas	T, 1-1	-
March 16, 2000 vs. Nashville	T, 2-2	-
March 26, 2000 at Dallas	W, 2-1	Hejduk 3:17
April 2, 2000 vs. Dallas	W, 3-2	Podain 4:13

## 2000-01 (6-4-10)

Date, Opponent	Result	OT Goal
Oct. 4, 2000 at Dallas	T, 2-2	-
Oct. 7, 2000 at Edmonton	T, 1-1	-
Oct. 17, 2000 at Washington	W, 4-3	Forsberg 2:37
Oct. 25, 2000 vs. Nashville	W, 2-1	Forsberg 3:58
Nov. 9, 2000 vs. St. Louis	T, 3-3	-
Nov. 13, 2000 vs. Pittsburgh	W, 3-2	Sakic 3:56
Nov. 25, 2000 vs. Calgary	W, 3-2	Hejduk 0:39
Dec. 11, 2000 vs. Tampa Bay	T, 2-2	-
Dec. 13, 2000 vs. Philadelphia	T, 3-3	-
Dec. 23, 2000 vs. Vancouver	W, 3-2	Hejduk 3:59
Jan. 4, 2001 vs. San Jose	T, 2-2	-
Jan. 6, 2001 at Carolina	T, 2-2	-
Jan. 7, 2001 at Detroit	L, 3-4	Yzerman 1:08
Jan. 14, 2001 at Chicago	T, 2-2	-
Feb. 10, 2001 vs. St. Louis	L, 3-4	Corso 0:50
Feb. 13, 2001 at Montreal	W, 3-2	Sakic 2:21
Feb. 17, 2001 at Toronto	T, 5-5	-
March 3, 2001 vs. Buffalo	L, 2-3	Barnes 2:08
March 10, 2001 at Dallas	L, 2-3	Lukovich 1:47
April 4, 2001 vs. Anaheim	T, 1-1	-

## 2001-02 (4-1-8)

Date, Opponent	Result	OT Goal
Nov. 6, 2001 at Montreal	T, 1-1	-
Dec. 1, 2001 at Calgary	T, 2-2	-
Dec. 10, 2001 vs. Anaheim	T, 1-1	-
Dec. 16, 2001 at Minnesota	W, 3-2	Sakic 4:09
Dec. 21, 2001 vs. Calgary	T, 2-2	-
Jan. 1, 2002 at Nashville	T, 4-4	-
Jan. 3, 2002 vs. NY Rangers	W, 3-2	Blake 1:41
Jan. 12, 2002 at Edmonton	T, 2-2	-
Jan. 15, 2002 vs. San Jose	L, 1-1	Selanne 4:57
Jan. 17, 2002 vs. Phoenix	W, 3-2	Nieminen 4:58
Feb. 26, 2002 vs. Calgary	T, 2-2	-
Feb. 28, 2002 vs. Phoenix	W, 2-1	Drury 3:15
April 14, 2002 vs. Dallas	T, 2-2	-

## 2002-03 (7-8-13)

Date, Opponent	Result	OT Goal
Oct. 9, 2002 vs. Dallas	T, 1-1	-
Oct. 20, 2002 at Anaheim	L, 2-3	McDonald 4:49
Oct. 22, 2002 vs. Edmonton	T, 3-3	-
Oct. 27, 2002 vs. Minnesota	T, 3-3	-
Oct. 29, 2002 at Minnesota	L, 2-3	Sekeras 3:43
Nov. 2, 2002 at Calgary	T, 4-4	-
Nov. 8, 2002 vs. Anaheim	L, 2-3	Havelid 0:20
Nov. 17, 2002 at Phoenix	T, 4-4	-
Nov. 21, 2002 vs. Nashville	T, 1-1	-
Nov. 27, 2002 vs. St. Louis	T, 4-4	-
Nov. 29, 2002 at Minnesota	T, 2-2	-
Dec. 6, 2002 vs. Montreal	W, 7-6	Wtata 1:52
Dec. 13, 2002 at Edmonton	L, 0-1	Chimera 3:21
Dec. 16, 2002 vs. Washington	T, 2-2	-
Dec. 27, 2002 vs. Philadelphia	L, 1-2	Desjardins 1:38
Jan. 12, 2003 at Carolina	W, 3-2	Hejduk 2:04
Jan. 20, 2003 vs. Dallas	T, 1-1	-
Jan. 28, 2003 at Columbus	T, 2-2	-
Jan. 30, 2003 at NY Rangers	W, 4-3	de Vries 2:29
Feb. 4, 2003 at Boston	W, 3-2	de Vries 4:17
Feb. 13, 2003 at Vancouver	L, 1-2	Morrison 1:58
Feb. 27, 2003 vs. Atlanta	L, 3-4	Savard 1:12
March 2, 2003 at Chicago	W, 3-2	Tanguay 3:38
March 8, 2003 at Philadelphia	W, 2-1	Forsberg 0:26
March 10, 2003 vs. Phoenix	T, 2-2	-
March 24, 2003 at Buffalo	L, 3-4	Hecht 4:15
March 25, 2003 at Ottawa	T, 2-2	-
April 4, 2003 at Anaheim	W, 4-3	Hejduk 4:50

## 2003-04 (8-7-13)

Date, Opponent	Result	OT Goal
Nov. 2, 2003 at NY Rangers	W, 3-2	Stastny 1:14
Nov. 4, 2003 vs. Minnesota	T, 4-4	-
Nov. 9, 2003 at Chicago	W, 4-3	Korvick 4:54
Nov. 13, 2003 at Phoenix	L, 2-3	Radivojevic 1:51
Nov. 18, 2003 vs. Anaheim	W, 2-1	Selanne 3:11
Nov. 27, 2003 at Calgary	W, 6-5	Morris 2:24
Nov. 30, 2003 vs. New Jersey	T, 1-1	-
Dec. 4, 2003 at San Jose	T, 2-2	-
Dec. 11, 2003 at Vancouver	T, 1-1	-
Dec. 13, 2003 at Calgary	T, 1-1	-
Dec. 20, 2003 at Los Angeles	T, 3-3	-
Dec. 26, 2003 at St. Louis	T, 3-3	-
Dec. 27, 2003 vs. Philadelphia	W, 3-2	Hejduk 1:42
Jan. 8, 2004 at Nashville	L, 3-4	York 1:12
Jan. 11, 2004 at Chicago	W, 5-4	Tanguay 3:42
Jan. 19, 2004 at Tampa Bay	W, 5-4	Hejduk 0:59
Jan. 22, 2004 at Atlanta	T, 1-1	-
Jan. 29, 2004 at Los Angeles	T, 3-3	-
Jan. 30, 2004 at Anaheim	L, 3-4	Havelid 3:39
Feb. 5, 2004 vs. Detroit	L, 2-3	Hull 0:57
Feb. 10, 2004 vs. NY Islanders	T, 1-1	-
Feb. 26, 2004 vs. St. Louis	T, 2-2	-
Feb. 28, 2004 at Columbus	L, 4-5	Spacak 3:24
March 3, 2004 vs. Vancouver	T, 5-5	-
March 10, 2004 at Edmonton	W, 3-2	Foote 2:37
March 31, 2004 at Minnesota	L, 4-5	Chouard 0:53
April 4, 2004 vs. Nashville	L, 1-2	Legwand 0:32
March 23, 2004 vs. Chicago	T, 2-2	-

## 2005-06 (6-9)

### 3-3 in overtime, 3-6 in shootouts

Date, Opponent	Result	OT Goal
Oct. 14, 2005 vs. Chicago	L, 2-3*	-
Oct. 29, 2005 vs. Vancouver	W, 4-3	Lapeniere 1:55
Nov. 5, 2005 vs. Dallas	L, 2-3*	-
Nov. 21, 2005 vs. Calgary	L, 2-3*	-
Dec. 9, 2005 at New Jersey	W, 4-3*	-
Jan. 7, 2006 vs. Columbus	W, 3-2*	-
Jan. 14, 2006 at Philadelphia	W, 4-3*	Tanguay 4:14
Jan. 26, 2006 vs. Dallas	L, 2-3*	-
Jan. 28, 2006 vs. Vancouver	L, 3-4*	-
Feb. 2, 2006 at Nashville	L, 3-4	Sullivan 2:09
March 7, 2006 at St. Louis	W, 2-1*	-
March 22, 2006 at Anaheim	L, 4-5	Hedstrom 3:22
March 25, 2006 at St. Louis	W, 3-2	Sakic 0:57
March 26, 2006 vs. Edmonton	L, 3-4*	-
April 15, 2006 at Vancouver	L, 3-4	Morrison 4:23

## 2006-07 (8-7)

### 3-3 in overtime, 5-6 in shootouts

Date, Opponent	Result	OT Goal
Oct. 4, 2006 vs. Dallas	L, 2-3	Sydor 2:07
Oct. 5, 2006 at Dallas	L, 2-3	White 1:03
Nov. 18, 2006 at Minnesota	W, 2-1*	-
Nov. 22, 2006 vs. Anaheim	W, 3-2*	-
Jan. 6, 2007 at Minnesota	W, 2-1*	-
Jan. 9, 2007 vs. Detroit	L, 3-4*	-
Jan. 13, 2007 vs. Anaheim	W, 3-2*	-
Jan. 26, 2007 vs. Phoenix	L, 4-5*	-
Feb. 6, 2007 vs. Florida	W, 5-4	Sakic 0:25
Feb. 24, 2007 at Los Angeles	L, 5-6*	-
March 4, 2007 at Detroit	W, 4-3	Richardson 2:41
March 11, 2007 at Minnesota	L, 2-3	Burns 4:41
March 18, 2007 vs. San Jose	W, 4-3	Hejduk 0:19
March 23, 2007 at Edmonton	L, 3-4*	-
March 25, 2007 at Vancouver	W, 5-4*	-

## 2007-08 (11-7)

### 4-4 in overtime, 7-3 in shootouts

Date, Opponent	Result	OT Goal
Oct. 16, 2007 vs. Calgary	W, 5-4*	-
Oct. 26, 2007 at Calgary	W, 3-2	Smyth 0:23
Nov. 7, 2007 vs. Edmonton	W, 4-3*	-
Nov. 9, 2007 at Vancouver	L, 1-2	H. Sedin 1:22
Dec. 19, 2007 at Anaheim	L, 1-2	Schneider 3:31
Dec. 21, 2007 vs. NY Rangers	W, 4-3	Wolski 1:16
Dec. 31, 2007 at Phoenix	L, 3-4*	-
Jan. 5, 2008 vs. NY Islanders	W, 2-1	Svatos 2:05
Jan. 13, 2008 at Florida	W, 4-3*	-
Jan. 18, 2008 vs. Chicago	L, 1-2*	-
Feb. 4, 2008 vs. Phoenix	L, 3-4	Wtata 3:23
Feb. 20, 2008 at Anaheim	L, 2-3*	-
Feb. 22, 2008 at Phoenix	W, 3-2*	-
Feb. 26, 2008 at Calgary	W, 3-2	Stastny 3:02
Feb. 27, 2008 at Vancouver	W, 3-2*	-
March 28, 2008 vs. Edmonton	W, 5-4*	-
March 30, 2008 at Minnesota	L, 2-3	Gaborik 3:10
April 6, 2008 vs. Minnesota	W, 4-3*	-

## 2008-09 (12-5)

### 3-1 in overtime, 9-4 in shootouts

Date, Opponent	Result	OT Goal
Oct. 25, 2008 vs. Buffalo	W, 2-1*	-
Nov. 12, 2008 at Vancouver	W, 2-1*	-
Nov. 15, 2008 at Edmonton	W, 3-2*	-
Nov. 22, 2008 at Los Angeles	W, 4-3*	-
Dec. 5, 2008 at Dallas	L, 1-2*	-
Dec. 7, 2008 vs. Vancouver	W, 5-4*	-
Dec. 18, 2008 at Tampa Bay	W, 2-1*	-
Dec. 23, 2008 vs. Phoenix	W, 5-4	Clark 1:48
Dec. 27, 2008 vs. Detroit	W, 4-3*	-
Feb. 15, 2009 at Detroit	W, 6-5*	-
Feb. 17, 2009 vs. Ottawa	W, 3-2	Wolski 1:20
March 12, 2009 vs. Minnesota	W, 2-1*	-
March 14, 2009 at Edmonton	W, 3-2	Liles 0:42
March 14, 2009 at Minnesota	L, 2-3*	-
April 7, 2009 at San Jose	L, 0-1*	-
April 9, 2009 vs. Dallas	L, 2-3*	-
April 11, 2009 vs. Vancouver	L, 0-1	H.Sedin 0:40

## 2009-10 (9-9)

### 2-4 in overtime, 7-5 in shootouts

Date, Opponent	Result	OT Goal
Oct. 10, 2009 at Chicago	L, 3-4*	-
Oct. 17, 2009 at Detroit	W, 4-3*	-
Oct. 21, 2009 at Minnesota	L, 2-3*	-
Nov. 6, 2009 vs. Chicago	W, 4-3*	-
Nov. 11, 2009 at Calgary	L, 2-3*	-
Nov. 25, 2009 vs. Nashville	L, 3-4	Legwand 3:07
Nov. 28, 2009 vs. Minnesota	L, 2-3	-
Dec. 2, 2009 at Florida	L, 5-6*	-
Dec. 11, 2009 vs. Tampa Bay	W, 2-1*	-
Jan. 9, 2010 at Buffalo	W, 4-3*	-
Jan. 11, 2010 at Calgary	W, 3-2*	-
Feb. 10, 2010 vs. Atlanta	W, 4-3	Cumiskey 0:09
March 22, 2010 at Los Angeles	L, 3-4	Doughty 3:40
March 24, 2010 vs. Los Angeles	W, 4-3*	-
April 6, 2010 at Vancouver	W, 5-4	Liles 2:59
April 7, 2010 at Vancouver	W, 4-3*	-
April 7, 2010 at Edmonton	L, 1-2	R.Whitey 3:50
April 11, 2010 vs. Los Angeles	L, 4-5	D. Brown 1:31

## 2010-11 (12-8)

### 6-7 in overtime, 6-1 in shootouts

Date, Opponent	Result	OT Goal
Oct. 7, 2010 vs. Chicago	W, 4-3	Stastny 3:40
Oct. 12, 2010 at Detroit	W, 5-4*	-
Oct. 26, 2010 at Vancouver	L, 3-4	Raymond 0:28
Nov. 17, 2010 vs. San Jose	W, 4-3*	-
Nov. 20, 2010 at Dallas	W, 4-3*	-
Nov. 30, 2010 vs. Atlanta	L, 2-3	Stewart 1:49
Dec. 3, 2010 at Carolina	L, 1-2	Sutter 1:16
Dec. 7, 2010 at Florida	L, 3-4	Weiss 4:40
Dec. 17, 2010 vs. Ottawa	W, 6-5	Duchene 2:36
Dec. 27, 2010 vs. Detroit	L, 3-4	Kronwall 3:42
Dec. 30, 2010 at Edmonton	W, 4-3*	-
Jan. 4, 2011 vs. Buffalo	W, 4-3	Jones 4:17
Jan. 8, 2011 vs. NY Islanders	L, 3-4	Tavares 3:52
Jan. 18, 2011 vs. Vancouver	W, 4-3	Jones 2:52
Feb. 16, 2011 vs. Pittsburgh	L, 2-3	Kennedy 4:10
March 1, 2011 at San Jose	L, 1-2*	-
March 19, 2011 at Edmonton	W, 5-4*	-
March 22, 2011 vs. Columbus	W, 3-2*	-
April 1, 2011 at Phoenix	W, 4-3*	-
April 10, 2011 vs. Edmonton	W, 4-3	Jones 3:57

\* - Denotes shootout

Note: OT losses counted as a point starting in 1999-00

# OVERTIME RESULTS

## 2011-12 (16-6)

### 7-4 in overtime, 9-2 in shootouts

Date	Opponent	Result	OT Goal
Oct. 12, 2011 at Columbus	W, 3-2*		
Oct. 15, 2011 at Montreal	W, 6-5*		
Oct. 17, 2011 at Toronto	W, 3-2	Jones 1:11	
Oct. 22, 2011 at Chicago	W, 5-4*		
Nov. 4, 2011 at Dallas	L, 6-7	Eriksson 3:55	
Nov. 10, 2011 vs. NY Islanders	W, 4-3	Quinicy 2:39	
Dec. 2, 2011 vs. St. Louis	W, 3-2*		
Dec. 13, 2011 vs. San Jose	W, 4-3*		
Dec. 19, 2011 vs. Philadelphia	W, 3-2*		
Dec. 23, 2011 vs. Tampa Bay	W, 2-1*	Duchene 3:38	
Jan. 2, 2012 at Los Angeles	W, 2-1*		
Jan. 18, 2012 vs. Florida	W, 4-3	O'Reilly 3:55	
Feb. 4, 2012 vs. Vancouver	L, 2-3*		
Feb. 10, 2012 vs. Carolina	W, 4-3	O'Reilly 4:58	
Feb. 11, 2012 at St. Louis	L, 2-3	Colacovo 3:18	
March 10, 2012 vs. Edmonton	W, 3-2*		
March 12, 2012 vs. Anaheim	W, 3-2	Landeskog 1:52	
March 14, 2012 at Buffalo	W, 5-4*		
March 15, 2012 at New Jersey	L, 0-1*		
March 20, 2012 vs. Calgary	W, 2-1	Jones 3:51	
March 24, 2012 vs. Vancouver	L, 2-3	Higgins 1:40	

## 2012-13 (5-7)

### 3-5 in overtime, 2-2 in shootouts

Date	Opponent	Result	OT Goal
Feb. 11, 2013 vs. Phoenix	L, 2-3	Doan 4:01	
Feb. 14, 2013 at Minnesota	W, 4-3*		
Feb. 20, 2013 vs. St. Louis	W, 1-0	Jones 4:43	
Feb. 24, 2013 at Anaheim	L, 3-4	Perry 4:14	
Feb. 26, 2013 at San Jose	L, 2-3*		
March 3, 2013 at Columbus	L, 1-2	Anisimov 2:26	
March 10, 2013 vs. San Jose	W, 3-2	Duchene 4:59	
March 30, 2013 vs. Nashville	W, 1-0	Barrie 0:50	
April 5, 2013 vs. Detroit	L, 2-3	Datsyuk 4:44	
April 11, 2013 at Los Angeles	L, 2-3*		
April 15, 2013 vs. Columbus	L, 3-4	Foligno 4:31	
April 26, 2013 at Phoenix	W, 5-4*		

## 2013-14 (15-8)

### 10-4 in overtime, 5-4 in shootouts

Date	Opponent	Result	OT Goal
Nov. 1, 2013 at Dallas	W, 3-2	Stashny 3:36	
Nov. 21, 2013 at Phoenix	W, 4-3	O'Reilly 4:18	
Nov. 23, 2013 at Los Angeles	W, 1-0	McGinn 2:32	
Nov. 30, 2013 vs. Minnesota	W, 3-2*		
Dec. 12, 2013 at Winnipeg	W, 4-3*		
Dec. 14, 2013 vs. Minnesota	L, 1-2*		
Dec. 21, 2013 at Los Angeles	L, 2-3*		
Dec. 23, 2013 at San Jose	L, 4-5*		
Dec. 29, 2013 vs. Winnipeg	L, 1-2	Wheeler 4:58	
Jan. 8, 2014 vs. Ottawa	W, 4-3	Barrie 0:33	
Jan. 10, 2014 vs. NY Islanders	L, 1-2	Grahner 1:46	
Jan. 14, 2014 vs. Chicago	W, 3-2	Barrie 4:09	
Jan. 16, 2014 vs. New Jersey	W, 2-1*		
Feb. 3, 2014 at New Jersey	W, 2-1	O'Reilly 0:28	
March 6, 2014 at Detroit	W, 3-2	Benoit 4:28	
March 10, 2014 vs. Winnipeg	W, 3-2	Duchene 2:33	
March 19, 2014 at Winnipeg	L, 4-5	Wheeler 1:42	
March 25, 2014 at Nashville	W, 5-4*		
March 27, 2014 vs. Vancouver	W, 3-2	Barrie 0:55	
April 1, 2014 at Columbus	W, 3-2	Landeskog 4:27	
April 3, 2014 vs. NY Rangers	W, 3-2*		
April 6, 2014 vs. Pittsburgh	L, 2-3*		
April 13, 2014 at Anaheim	L, 2-3	Bonino 1:33	

## 2014-15 (12-12)

### 2-8 in overtime, 10-4 in shootouts

Date	Opponent	Result	OT Goal
Oct. 14, 2014 at Toronto	L, 2-3	Kessel 0:34	
Oct. 21, 2014 vs. Florida	L, 3-4	Boyes 2:23	
Oct. 26, 2014 at Winnipeg	L, 1-2	Little 4:35	
Oct. 28, 2014 vs. San Jose	L, 2-3*		
Nov. 1, 2014 at St. Louis	L, 2-3*		
Nov. 6, 2014 vs. Toronto	W, 4-3*		
Nov. 13, 2014 at NY Rangers	W, 4-3*		
Nov. 25, 2014 at Arizona	W, 4-3	Briere 3:16	
Dec. 4, 2014 at Calgary	L, 3-4	Monahan 1:47	
Dec. 11, 2014 vs. Winnipeg	W, 4-3*		
Dec. 13, 2014 vs. St. Louis	L, 2-3	Oshie 1:03	
Dec. 18, 2014 at Pittsburgh	L, 0-1	Comeau 2:24	
Dec. 21, 2014 at Detroit	W, 2-1*		
Dec. 31, 2014 vs. Philadelphia	W, 4-3	O'Reilly 4:40	
Jan. 2, 2015 vs. Edmonton	W, 2-1*		
Jan. 13, 2015 at Carolina	L, 2-3*		
Jan. 17, 2015 at Tampa Bay	L, 2-3*		
Jan. 21, 2015 vs. Boston	W, 3-2*		
Jan. 27, 2015 at Nashville	L, 3-4	Smith 2:46	
Feb. 3, 2015 at Dallas	W, 3-2*		
Feb. 27, 2015 at Dallas	W, 5-4*		
March 12, 2015 vs. New Jersey	W, 2-1*		
March 20, 2015 at Anaheim	L, 2-3	Perry 1:25	
April 9, 2015 vs. Winnipeg	W, 1-0*		

## 2015-16 (6-4)

### 2-4 in overtime, 4-0 in shootouts

Date	Opponent	Result	OT Goal
Oct. 21, 2015 vs. Carolina	L, 0-1	Rask 1:49	
Dec. 7, 2015 vs. Minnesota	W, 2-1*	Mitchell 3:35	
Dec. 27, 2015 vs. Arizona	L, 1-2	Boedker 4:17	
Dec. 31, 2015 vs. Chicago	L, 3-4	Toews 3:29	
Jan. 6, 2016 vs. St. Louis	W, 4-3	Landeskog 4:43	
Jan. 22, 2016 vs. St. Louis	W, 2-1*		
Feb. 4, 2016 vs. Dallas	L, 3-4	Klingberg 0:35	
Feb. 12, 2016 vs. Detroit	W, 3-2*		
Feb. 24, 2016 vs. San Jose	W, 3-2*		
March 18, 2016 vs. Calgary	W, 4-3*		

## 2016-17 (8-4)

### 7-2 in overtime, 1-2 in shootouts

Date	Opponent	Result	OT Goal
Oct. 17, 2016 at Pittsburgh	W, 4-3	Landeskog 0:22	
Nov. 11, 2016 vs. Winnipeg	W, 3-2	R. Bourque 1:23	
Nov. 21, 2016 at Columbus	W, 3-2	Duchene 1:49	
Nov. 28, 2016 vs. Vancouver	L, 2-3*		
Dec. 23, 2016 at Chicago	W, 2-1	MacKinnon 0:25	
Jan. 6, 2017 vs. NY Islanders	W, 2-1	MacKinnon 4:43	
Jan. 21, 2017 at San Jose	L, 2-3	Schlemko 1:18	
Feb. 19, 2017 at Carolina	W, 2-1	Rantanen 4:23	
Feb. 19, 2017 vs. Tampa Bay	L, 2-3	Drouin 2:27	
March 31, 2017 vs. St. Louis	W, 3-2*		
April 4, 2017 vs. Chicago	W, 4-3	Johnson 1:57	
April 8, 2017 at Dallas	L, 3-4*		

\* - Denotes shootout.

Note: OT losses counted as a point starting in 1999-00.

## 2005-06 (9 GAMES, 3-6 RECORD)

Date	Opponent	Final Score	Shootout Score	COL	OPP	Deciding Goal	Goalies (Road / Home)
Oct. 14, 2005	CHICAGO	L, 2-3	1-3	1-2	3-3	T. Ruutu	Khabibulin / BUDAJ
Nov. 5, 2005	DALLAS	L, 2-3	0-2	0-2	2-2	Zubov	Turco / BUDAJ
Nov. 21, 2005	CALGARY	L, 2-3	0-1	0-3	1-3	Amonte	Sauve / BUDAJ
Dec. 9, 2005	at New Jersey	W, 4-3	1-0	1-7	0-7	LAAKSONEN	KOLESNIK / Brodeur
Jan. 7, 2006	COLUMBUS	W, 3-2	2-1	2-4	1-4	TANGUAY	Leclaire / AEBISCHER
Jan. 26, 2006	DALLAS	L, 2-3	1-2	1-3	2-3	Jokinen	Turco / BUDAJ
Jan. 28, 2006	VANCOUVER	L, 3-4	0-1	0-3	1-3	J. Ruutu	Auld / AEBISCHER
March 7, 2006	at St. Louis	W, 2-1	1-0	1-3	0-3	HEJDJUK	AEBISCHER / Sanford
March 26, 2006	EDMONTON	L, 3-4	0-1	0-3	1-3	Samsonov	Rolosen / BUDAJ

## 2006-07 (9 GAMES, 5-4 RECORD)

Date	Opponent	Final Score	Shootout Score	COL	OPP	Deciding Goal	Goalies (Road / Home)
Nov. 18, 2006	at Minnesota	W, 2-1	2-1	2-3	1-3	SAKIC	BUDAJ / Backstrom
Nov. 22, 2006	ANAHEIM	W, 3-2	1-0	1-3	0-3	SAKIC	Giguere / THEODORE
Jan. 6, 2007	at Minnesota	W, 2-1	2-1	2-4	1-4	HEJDJUK	BUDAJ / Fernandez
Jan. 9, 2007	DETROIT	L, 3-4	1-2	1-3	2-3	Zetterberg	Hasek / BUDAJ
Jan. 13, 2007	at Anaheim	W, 3-2	2-1	2-4	1-4	HEJDJUK	BUDAJ / Bryzgalov
Jan. 26, 2007	PHOENIX	L, 4-5	0-1	0-3	1-2	Nagy	Joseph / BUDAJ
Feb. 24, 2007	at Los Angeles	L, 5-6	3-4	3-6	4-6	D. Brown	BUDAJ / Burke
March 23, 2007	at Edmonton	L, 3-4	0-1	0-5	1-5	Reasoner	BUDAJ / Rolosen
March 25, 2007	at Vancouver	W, 5-4	1-0	1-2	0-3	McLEAN	THEODORE / Luongo

## 2007-08 (10 GAMES, 7-3 RECORD)

Date	Opponent	Final Score	Shootout Score	COL	OPP	Deciding Goal	Goalies (Road / Home)
Oct. 16, 2007	CALGARY	W, 5-4	2-1	2-3	1-3	SMYTH	Kiprusoff / THEODORE
Nov. 7, 2007	EDMONTON	W, 4-3	2-1	2-4	1-4	SVATOS	Rolosen / BUDAJ
Dec. 31, 2007	at Phoenix	L, 3-4	0-2	0-2	2-2	Mueller	BUDAJ / Bryzgalov
Jan. 13, 2008	at Florida	W, 4-3	1-0	1-3	0-3	HEJDJUK	THEODORE / Vokoun
Jan. 18, 2008	CHICAGO	L, 1-2	1-2	1-4	2-4	Lang	Lalime / THEODORE
Feb. 20, 2008	at Anaheim	L, 2-3	0-1	0-3	1-3	Perry	BUDAJ / Giguere
Feb. 22, 2008	at Phoenix	W, 3-2	3-2	3-12	2-12	McLEOD	THEODORE / Tellqvist
Feb. 27, 2008	at Vancouver	W, 3-2	2-0	2-3	0-2	SAKIC	THEODORE / Luongo
March 28, 2008	EDMONTON	W, 5-4	3-1	3-3	1-2	SAKIC	Rolosen / THEODORE
April 6, 2008	MINNESOTA	W, 4-3	2-0	2-2	0-2	WOLSKI	Harding / THEODORE

## 2008-09 (13 GAMES, 9-4 RECORD)

Date	Opponent	Final Score	Shootout Score	COL	OPP	Deciding Goal	Goalies (Road / Home)
Oct. 25, 2008	BUFFALO	W, 2-1	3-2	3-5	2-5	SMYTH	Miller / BUDAJ
Nov. 12, 2008	at Vancouver	W, 2-1	2-1	2-3	1-3	SVATOS	BUDAJ / Luongo
Nov. 15, 2008	at Edmonton	W, 3-2	2-1	2-5	1-5	TUCKER	BUDAJ / Rolosen
Nov. 22, 2008	at Los Angeles	W, 4-3	2-0	2-2	0-2	SVATOS	BUDAJ / Ersberg
Dec. 5, 2008	at Dallas	L, 1-2	1-2	1-4	2-4	Modano	BUDAJ / Turco
Dec. 7, 2008	VANCOUVER	W, 5-4	3-1	3-3	1-2	SVATOS	Schneider / BUDAJ
Dec. 18, 2008	at Tampa Bay	W, 2-1	1-0	1-2	0-3	HEJDJUK	RAYCROFT / M. Smith
Dec. 27, 2008	DETROIT	W, 4-3	1-0	1-3	0-3	WOLSKI	Conklin / BUDAJ
Feb. 15, 2009	at Detroit	W, 6-5	2-1	2-5	1-5	LEOPOLD	RAYCROFT / Osgood
March 12, 2009	MINNESOTA	W, 2-1	2-0	2-2	0-2	WOLSKI	Backstrom / BUDAJ
March 17, 2009	at Minnesota	L, 2-3	1-2	1-3	2-3	Zidlicky	BUDAJ / Backstrom
April 7, 2009	at San Jose	L, 0-1	0-1	0-3	1-3	Pavelski	BUDAJ / Nabokov
April 9, 2009	DALLAS	L, 2-3	2-3	2-3	3-3	Ribeiro	Climie / BUDAJ

## 2009-10 (12 GAMES, 7-5 RECORD)

Date	Opponent	Final Score	Shootout Score	COL	OPP	Deciding Goal	Goalies (Road / Home)
Oct. 10, 2009	at Chicago	L, 3-4	3-4	3-9	4-9	Ladd	ANDERSON / Huet
Oct. 17, 2009	at Detroit	W, 4-3	2-1	2-2	1-3	HEJDJUK	ANDERSON / Osgood
Oct. 21, 2009	at Minnesota	L, 2-3	0-1	0-3	1-3	Koivu	ANDERSON / Backstrom
Nov. 6, 2009	CHICAGO	W, 4-3	2-1	2-8	1-8	STEWART	Niemi / ANDERSON
Nov. 11, 2009	at Chicago	L, 2-3	1-2	1-3	2-3	Sharp	ANDERSON / Huet
Nov. 28, 2009	MINNESOTA	L, 2-3	0-2	0-2	2-2	Ebbett	Harding / ANDERSON
Dec. 2, 2009	at Florida	L, 5-6	0-1	0-5	1-5	Weiss	BUDAJ / Clemmensen
Dec. 11, 2009	TAMPA BAY	W, 2-1	1-0	1-3	0-3	WOLSKI	Nittymaki / ANDERSON
Jan. 9, 2010	at Buffalo	W, 4-3	4-3	4-11	3-11	HENDRICKS	ANDERSON / Lalime
Jan. 11, 2010	at Calgary	W, 3-2	2-1	2-3	1-3	STEWART	ANDERSON / Kiprusoff
March 24, 2010	LOS ANGELES	W, 4-3	2-1	2-3	1-3	STEWART	Ersberg / ANDERSON
April 6, 2010	at Vancouver	W, 4-3	1-0	1-3	0-3	DUCHENE	ANDERSON / Luongo

# ALL-TIME SHOOTOUTS

## 2010-11 (7 GAMES, 6-1 RECORD)

Date	Opponent	Final Score	Shootout Score	COL	OPP	Deciding Goal	Goalies (Road / Home)
Oct. 12, 2010	at Detroit	W, 5-4	1-0	1-6	0-6	YIP	BUDAJ / Howard
Nov. 20, 2010	at Dallas	W, 4-3	2-1	2-5	1-5	PORTER	BUDAJ / Lehtonen
Dec. 30, 2010	at Edmonton	W, 4-3	1-0	1-2	0-3	HEJDUK	ANDERSON / Dubnyk
March 1, 2011	at San Jose	L, 1-2	0-1	0-3	1-3	Clowe	ELLIOTT / Niemi
March 19, 2011	at Edmonton	W, 3-2	1-0	1-4	0-4	STOA	ELLIOTT / Khabibulin
March 22, 2011	COLUMBUS	W, 5-4	1-0	1-3	0-3	HEJDUK	Mason / ELLIOTT
April 1, 2011	at Phoenix	W, 4-3	1-0	1-2	0-3	O'REILLY	BUDAJ / Bryzgalov

## 2011-12 (11 GAMES, 9-2 RECORD)

Date	Opponent	Final Score	Shootout Score	COL	OPP	Deciding Goal	Goalies (Road / Home)
Oct. 12, 2011	at Columbus	W, 3-2	2-1	2-2	1-3	DUCHENE	VARLAMOV / Mason
Oct. 15, 2011	at Montreal	W, 6-5	2-0	2-2	0-2	HEJDUK	VARLAMOV / Price
Oct. 22, 2011	at Chicago	W, 5-4	1-0	1-3	0-3	LINDSTROM	VARLAMOV / Crawford
Dec. 2, 2011	ST. LOUIS	W, 3-2	1-0	1-3	0-3	O'REILLY	Halak / VARLAMOV
Dec. 13, 2011	SAN JOSE	W, 4-3	2-1	2-5	1-5	LANDESKOG	Niemi / VARLAMOV
Dec. 19, 2011	PHILADELPHIA	W, 3-2	3-2	3-3	2-3	O'REILLY	Bryzgalov / GIGUERE
Jan. 2, 2012	at Los Angeles	W, 2-1	1-0	1-2	0-3	HEJDUK	VARLAMOV / Quick
Feb. 4, 2012	VANCOUVER	L, 2-3	0-1	0-3	1-2	Raymond	Luongo / GIGUERE
March 10, 2012	EDMONTON	W, 3-2	2-0	2-2	0-2	HEJDUK	Khabibulin / VARLAMOV
March 14, 2012	at Buffalo	W, 5-4	1-0	1-2	0-3	MUELLER	VARLAMOV / Miller
March 15, 2012	at New Jersey	L, 0-1	0-2	0-2	2-2	Kovalchuk	GIGUERE / Brodeur

## 2012-13 (4 GAMES, 2-2 RECORD)

Date	Opponent	Final Score	Shootout Score	COL	OPP	Deciding Goal	Goalies (Road / Home)
Feb. 14, 2013	at Minnesota	W, 4-3	2-0	2-2	0-2	HEJDUK	GIGUERE / Backstrom
Feb. 26, 2013	at San Jose	L, 2-3	1-2	1-4	2-4	Marleau	VARLAMOV / Niemi
April 11, 2013	at Los Angeles	L, 2-3	1-3	1-2	3-3	Brown	GIGUERE / Quick
April 26, 2013	at Phoenix	W, 5-4	2-0	2-2	0-2	DUCHENE	VARLAMOV / Smith

## 2013-14 (9 GAMES, 5-4 RECORD)

Date	Opponent	Final Score	Shootout Score	COL	OPP	Deciding Goal	Goalies (Road / Home)
Nov. 30, 2013	MINNESOTA	W, 3-2	1-0	1-3	0-3	O'REILLY	Harding / VARLAMOV
Dec. 12, 2013	at Winnipeg	W, 4-3	2-0	2-2	0-2	DUCHENE	VARLAMOV / Pavelec
Dec. 14, 2013	MINNESOTA	L, 1-2	1-2	1-3	2-2	Koivu	Harding / VARLAMOV
Dec. 21, 2013	at Los Angeles	L, 2-3	0-1	0-3	1-3	Kopitar	VARLAMOV / Jones
Dec. 23, 2013	at San Jose	L, 4-5	0-2	0-2	2-3	Couture	VARLAMOV / Niemi
Jan. 16, 2014	NEW JERSEY	W, 2-1	2-0	2-3	0-2	DUCHENE	Schneider / VARLAMOV
March 25, 2014	at Nashville	W, 5-4	2-1	2-3	1-3	LANDESKOG	VARLAMOV / Rinne
April 3, 2014	NY RANGERS	W, 3-2	1-0	1-3	0-3	BARRIE	Hundqvist / VARLAMOV
April 6, 2014	PITTSBURGH	L, 2-3	0-1	0-3	1-2	Jokinen	Fleury / VARLAMOV

## 2014-15 (14 GAMES, 10-4 RECORD)

Date	Opponent	Final Score	Shootout Score	COL	OPP	Deciding Goal	Goalies (Road / Home)
Oct. 28, 2014	SAN JOSE	L, 2-3	0-2	0-2	2-2	Marleau	Niemi / VARLAMOV
Nov. 1, 2014	at St. Louis	L, 2-3	0-1	0-3	1-3	Lindstrom	VARLAMOV / Elliott
Nov. 6, 2014	TORONTO	W, 4-3	3-1	3-3	1-2	DUCHENE	Bernier / BERRA
Nov. 13, 2014	at NY Rangers	W, 4-3	2-1	2-3	1-3	TANGUAY	VARLAMOV / Lundqvist
Dec. 11, 2014	WINNIPEG	W, 4-3	2-0	2-2	0-2	MackINNON	Pavelec / PICKARD
Dec. 21, 2014	at Detroit	W, 2-1	3-2	3-9	2-9	IGINLA	PICKARD / Mrizek
Jan. 2, 2015	EDMONTON	W, 2-1	2-0	2-3	0-2	DUCHENE	Scrivens / VARLAMOV
Jan. 13, 2015	at Carolina	L, 2-3	0-2	0-2	2-2	Rask	PICKARD / Khudobin
Jan. 17, 2015	at Tampa Bay	L, 2-3	1-2	1-3	2-3	Callahan	VARLAMOV / Bishop
Jan. 21, 2015	BOSTON	W, 3-2	1-0	1-3	0-3	MackINNON	Rask / VARLAMOV
Feb. 3, 2015	at Dallas	W, 3-2	4-3	4-11	3-11	TALBOT	VARLAMOV / Lehtonen
Feb. 27, 2015	at Dallas	W, 5-4	1-0	1-3	0-3	O'REILLY	VARLAMOV / Lehtonen
March 12, 2015	NEW JERSEY	W, 2-1	2-1	2-3	1-3	IGINLA	Schneider / VARLAMOV
April 9, 2015	WINNIPEG	W, 1-0	2-0	2-2	0-2	O'REILLY	Pavelec / VARLAMOV

# ALL-TIME SHOOTOUTS

## 2015-16 (4 GAMES, 4-0 RECORD)

Date	Opponent	Final Score	Shootout Score	COL	OPP	Deciding Goal	Goalies (Road / Home)
Jan. 22, 2016	ST. LOUIS	W, 2-1	1-0	1-3	0-3	LANDESKOG	Elliott / VARLAMOV
Feb. 12, 2016	at Detroit	W, 3-2	2-1	2-4	1-4	COMEAU	VARLAMOV / Mrazek
Feb. 24, 2016	SAN JOSE	W, 4-3	2-0	2-3	0-2	MackINNON	Jones / PICKARD
March 18, 2016	at Calgary	W, 4-3	1-0	1-2	0-3	BOEKDER	VARLAMOV / Orto

## 2016-17 (3 GAMES, 1-2 RECORD)

Date	Opponent	Final Score	Shootout Score	COL	OPP	Deciding Goal	Goalies (Road / Home)
Nov. 26, 2016	VANCOUVER	L, 2-3	0-1	0-3	1-2	Granlund	Markstrom / PICKARD
March 31, 2017	ST. LOUIS	W, 2-1	2-0	2-3	0-2	DUCHENE	Allen / PICKARD
April 8, 2017	at Dallas	L, 3-4	0-1	0-3	1-2	Seguin	SMITH / Lehtonen

## ALL-TIME SHOOTOUT STATISTICS

**ALL-TIME RECORD (105 GP):** 68-37  
**HOME (46 GP):** 30-16    **ROAD (59 GP):** 38-21

### ALL-TIME SHOOTOUT PERCENTAGES

	ATT	GOALS	PCT.
AVALANCHE	362	142	39.2
OPPONENT	360	102	28.3

SHOOTERS	ATT	GOALS	PCT.	GDG
Amason	1	1	100.0	0
Barrie	4	1	25.0	1
Boedker	1	1	100.0	1
Briere	2	1	50.0	0
Brunette	3	0	0.0	0
Comeau	1	1	100.0	1
Duchene	48	18	37.5	8
Galiardi	2	0	0.0	0
Guite	1	0	0.0	0
Hejduk	60	25	41.7	12
Hendricks	2	1	50.0	1
Hensick	3	0	0.0	0
Iginla	3	2	66.7	2
Johnson	1	0	0.0	0
Jones, D.	7	0	0.0	0
Jost	1	0	0.0	0
Laaksonen	3	1	33.3	1
Landeskog	12	4	33.3	3
Laperriere	1	0	0.0	0
Leopold	1	1	100.0	1
Liles	2	1	50.0	0
Lindstrom	1	1	100.0	1
Mackinnon	18	9	50.0	3
McLean	3	2	66.7	1
McLeod	1	1	100.0	1
Mitchell	3	0	0.0	0

SHOOTERS	ATT	GOALS	PCT.	GDG
Mueller	4	3	75.0	1
O'Reilly	23	10	43.5	6
Parenteau	7	4	57.1	0
Porter	2	1	50.0	1
Rantanen	2	0	0.0	0
Redmond	1	0	0.0	0
Sakic	21	7	33.3	4
Smyth	7	2	28.6	2
Stastny	8	0	0.0	0
Stewart	10	4	40.0	3
Stoa	2	1	50.0	1
Svatos	33	12	36.4	4
Talbot, M.	1	1	100.0	1
Tanguay	15	5	33.3	2
Tucker	4	2	50.0	1
Turgeon	1	0	0.0	0
Yip	2	1	50.0	1
Wolski	34	18	52.9	4
<b>Totals</b>	<b>362</b>	<b>142</b>	<b>39.2</b>	<b>68</b>

GOALIES	RECORD	ATT	GA	SV%
Aebischer	2-1	10	2	.800
Anderson	8-4	54	16	.704
Berra	2-0	4	1	.750
Budaj	14-16	104	39	.625
Elliott	2-1	10	1	.900
Giguere	2-3	12	8	.333
Kolesnik	1-0	7	0	1.000
Pickard	4-2	19	5	.737
Raycroft	2-0	8	1	.875
Smith	0-1	2	1	.500
Theodore	8-1	34	6	.824
Varlamov	23-8	96	22	.771
<b>Totals</b>	<b>68-37</b>	<b>360</b>	<b>102</b>	<b>.717</b>

# ALL-TIME SHOOTOUT STATISTICS

## 2005-06 (9 GAMES, 3-6 RECORD)

Team Totals	Att	Goals	Pct.
AVALANCHE	30	6	20.0
OPPONENT	31	11	35.5

Players	Att	Goals	Pct.
Brunette	1	0	0.0
Hejduk	7	1	14.3
Laaksonen	3	1	33.3
Sakic	7	0	0.0
Svatos	5	2	40.0
Tanguay	6	2	33.3
Turgeon	1	0	0.0

<b>Totals</b>	<b>30</b>	<b>6</b>	<b>20.8</b>
---------------	-----------	----------	-------------

Goaltenders	Record	Att	GA	Sv Pct.
Aebischer	2-1	10	2	.800
Budaj	0-5	14	9	.357
Kolesnik	1-0	7	0	1.000

<b>Totals</b>	<b>3-6</b>	<b>31</b>	<b>11</b>	<b>.645</b>
---------------	------------	-----------	-----------	-------------

## 2006-07 (9 GAMES, 5-4 RECORD)

Team Totals	Att	Goals	Pct.
AVALANCHE	33	12	36.4
OPPONENT	33	11	33.3

Players	Att	Goals	Pct.
Brunette	1	0	0.0
Hejduk	7	2	28.6
McLean	3	2	66.7
Sakic	8	4	50.0
Stastny	3	0	0.0
Svatos	5	1	20.0
Wolski	6	3	50.0

<b>Totals</b>	<b>33</b>	<b>12</b>	<b>36.4</b>
---------------	-----------	-----------	-------------

Goaltenders	Record	Att	GA	Sv Pct.
Budaj	3-4	27	11	.593
Theodore	2-0	6	0	1.000

<b>Totals</b>	<b>5-4</b>	<b>33</b>	<b>11</b>	<b>.667</b>
---------------	------------	-----------	-----------	-------------

## 2007-08 (10 GAMES, 7-3 RECORD)

Team Totals	Att	Goals	Pct.
AVALANCHE	39	16	41.0
OPPONENT	37	10	27.0

Players	Att	Goals	Pct.
Arnason	1	1	100.0
Brunette	1	0	0.0
Guite	1	0	0.0
Hejduk	6	3	50.0
Hensick	2	0	0.0
Jones, D.	1	0	0.0
Laperriere	1	0	0.0
Liles	1	1	100.0
McLeod	1	1	100.0
Sakic	5	3	60.0
Smyth	3	1	33.3
Stastny	1	0	0.0
Svatos	7	2	28.6
Wolski	8	4	50.0

<b>Totals</b>	<b>39</b>	<b>16</b>	<b>41.0</b>
---------------	-----------	-----------	-------------

Goaltenders	Record	Att	GA	Sv Pct.
Budaj	1-2	9	4	.556
Theodore	6-1	28	6	.786

<b>Totals</b>	<b>7-3</b>	<b>37</b>	<b>10</b>	<b>.730</b>
---------------	------------	-----------	-----------	-------------

## 2008-09 (13 GAMES, 9-4 RECORD)

Team Totals	Att	Goals	Pct.
AVALANCHE	43	22	51.2
OPPONENT	43	14	32.5

Players	Att	Goals	Pct.
Hejduk	13	6	46.2
Hensick	1	0	0.0
Leopold	1	1	100.0
Sakic	1	0	0.0
Smyth	4	1	25.0
Stewart	1	0	0.0
Svatos	9	3	33.3
Tucker	1	1	100.0
Wolski	12	10	83.3

<b>Totals</b>	<b>43</b>	<b>22</b>	<b>51.2</b>
---------------	-----------	-----------	-------------

Goaltenders	Record	Att	GA	Sv Pct.
Budaj	7-4	35	13	.629
Raycroft	2-0	8	1	.875

<b>Totals</b>	<b>9-4</b>	<b>43</b>	<b>14</b>	<b>.674</b>
---------------	------------	-----------	-----------	-------------

## 2009-10 (12 GAMES, 7-5 RECORD)

Team Totals	Att	Goals	Pct.
AVALANCHE	55	18	32.7
OPPONENT	56	17	30.4

Players	Att	Goals	Pct.
Duchene	7	2	28.6
Gallardi	2	0	0.0
Hejduk	8	4	50.0
Hendricks	2	1	50.0
Jones	1	0	0.0
Liles	1	0	0.0
Mueller	1	1	100.0
O'Reilly	3	1	33.3
Stastny	4	0	0.0
Stewart	7	3	42.9
Svatos	7	4	57.1
Tucker	3	1	33.3
Wolski	8	1	12.5
Yip	1	0	0.0

<b>Totals</b>	<b>55</b>	<b>18</b>	<b>32.7</b>
---------------	-----------	-----------	-------------

Goaltenders	Record	Att	GA	Sv Pct.
Anderson	7-4	51	16	.686
Budaj	0-1	5	1	.800

<b>Totals</b>	<b>7-5</b>	<b>56</b>	<b>17</b>	<b>.696</b>
---------------	------------	-----------	-----------	-------------

## 2010-11 (7 GAMES, 6-1 RECORD)

Team Totals	Att	Goals	Pct.
AVALANCHE	25	7	28.0
OPPONENT	27	2	7.4

Players	Att	Goals	Pct.
Duchene	6	0	0.0
Hejduk	6	2	33.3
Jones	4	0	0.0
O'Reilly	2	1	50.0
Porter	2	1	50.0
Stewart	2	1	50.0
Stoa	2	1	50.0
Yip	1	1	100.0

<b>Totals</b>	<b>25</b>	<b>7</b>	<b>28.0</b>
---------------	-----------	----------	-------------

Goaltenders	Record	Att	GA	Sv Pct.
Anderson	1-0	3	0	1.000
Budaj	3-0	14	1	.929
Elliott	2-1	10	1	.900

<b>Totals</b>	<b>6-1</b>	<b>27</b>	<b>2</b>	<b>.926</b>
---------------	------------	-----------	----------	-------------

# ALL-TIME SHOOTOUT STATISTICS

## 2011-12 (11 GAMES, 9-2 RECORD)

Team Totals	Att	Goals	Pct.
AVALANCHE	29	15	51.7
OPPONENT	31	7	22.6

Players	Att	Goals	Pct.
Duchene	6	3	50.0
Hejduk	11	6	54.5
Jones	1	0	0.0
Landeskog	2	1	50.0
Lindstrom	1	1	100.0
Mueller	3	2	66.7
O'Reilly	5	2	40.0

<b>Totals</b>	<b>29</b>	<b>15</b>	<b>51.7</b>
---------------	-----------	-----------	-------------

Goaltenders	Record	Att	GA	Sv Pct.
Giguere	1-2	7	5	.286
Varlamov	8-0	24	2	.917

<b>Totals</b>	<b>9-2</b>	<b>31</b>	<b>7</b>	<b>.774</b>
---------------	------------	-----------	----------	-------------

## 2012-13 (4 GAMES, 2-2 RECORD)

Team Totals	Att	Goals	Pct.
AVALANCHE	10	6	60.0
OPPONENT	11	5	45.5

Players	Att	Goals	Pct.
Duchene	3	2	66.7
Hejduk	2	1	50.0
Landeskog	1	0	0.0
Mitchell	1	0	0.0
Parenteau	3	3	100.0

<b>Totals</b>	<b>10</b>	<b>6</b>	<b>60.0</b>
---------------	-----------	----------	-------------

Goaltenders	Record	Att	GA	Sv Pct.
Giguere	1-1	5	3	.400
Varlamov	1-1	6	2	.667

<b>Totals</b>	<b>2-2</b>	<b>11</b>	<b>5</b>	<b>.545</b>
---------------	------------	-----------	----------	-------------

## 2013-14 (9 GAMES, 5-4 RECORD)

Team Totals	Att	Goals	Pct.
AVALANCHE	25	9	36.0
OPPONENT	23	7	30.4

Players	Att	Goals	Pct.
Barrie	2	1	50.0
Duchene	6	3	50.0
Landeskog	3	1	33.3
Mackinnon	3	0	0.0
O'Reilly	7	3	42.9
Parenteau	4	1	25.0

<b>Totals</b>	<b>25</b>	<b>9</b>	<b>36.0</b>
---------------	-----------	----------	-------------

Goaltenders	Record	Att	GA	Sv Pct.
Varlamov	5-4	23	7	.696

<b>Totals</b>	<b>5-4</b>	<b>23</b>	<b>7</b>	<b>.696</b>
---------------	------------	-----------	----------	-------------

## 2014-15 (14 GAMES, 10-4 RECORD)

Team Totals	Att	Goals	Pct.
AVALANCHE	52	23	44.2
OPPONENT	50	15	30.0

Players	Att	Goals	Pct.
Barrie	2	0	0.0
Briere	2	1	50.0
Duchene	14	6	42.9
Iginla	3	2	66.7
Landeskog	3	1	33.3
Mackinnon	9	6	66.7
Mitchell	2	0	0.0
O'Reilly	6	3	50.0
Redmond	1	0	0.0
Talbot	1	1	100.0
Tanguay	9	3	33.3

<b>Totals</b>	<b>52</b>	<b>23</b>	<b>44.2</b>
---------------	-----------	-----------	-------------

Goaltenders	Record	Att	GA	Sv Pct.
Berra	2-0	4	1	.750
Pickard	2-1	13	4	.692
Varlamov	6-3	33	10	.697

<b>Totals</b>	<b>10-4</b>	<b>50</b>	<b>15</b>	<b>.700</b>
---------------	-------------	-----------	-----------	-------------

## 2015-16 (4 GAMES, 4-0 RECORD)

Team Totals	Att	Goals	Pct.
AVALANCHE	12	6	50.0
OPPONENT	12	1	8.3

Players	Att	Goals	Pct.
Boedker	1	1	100.0
Comeau	1	1	100.0
Duchene	3	1	33.3
Johnson	1	0	0.0
Landeskog	3	1	33.3
Mackinnon	3	2	66.7

<b>Totals</b>	<b>12</b>	<b>6</b>	<b>50.0</b>
---------------	-----------	----------	-------------

Goaltenders	Record	Att	GA	Sv Pct.
Pickard	1-0	2	0	1.000
Varlamov	3-0	10	1	.900

<b>Totals</b>	<b>4-0</b>	<b>12</b>	<b>1</b>	<b>.917</b>
---------------	------------	-----------	----------	-------------

## 2016-17 (3 GAMES, 1-2 RECORD)

Team Totals	Att	Goals	Pct.
AVALANCHE	9	2	22.2
OPPONENT	6	2	33.3

Players	Att	Goals	Pct.
Duchene	3	1	33.3
Jost	1	0	0.0
Mackinnon	3	1	33.3
Rantanen	2	0	0.0

<b>Totals</b>	<b>9</b>	<b>2</b>	<b>22.2</b>
---------------	----------	----------	-------------

Goaltenders	Record	Att	GA	Sv Pct.
Pickard	1-1	4	1	.750
Smith	0-1	2	1	.500

<b>Totals</b>	<b>1-2</b>	<b>6</b>	<b>2</b>	<b>.667</b>
---------------	------------	----------	----------	-------------



# NHL AWARDS



Gabriel Landeskog 2012 Calder Trophy



Peter Forsberg 2003 Hart Trophy



Milan Hejduk 2003 Rocket Richard Trophy

## INDIVIDUAL AWARDS

### HART TROPHY

Joe Sakic, 2001  
Peter Forsberg, 2003

### CONN SMYTHE TROPHY

Joe Sakic, 1996  
Patrick Roy, 2001

### ART ROSS TROPHY

Peter Forsberg, 2003

### CALDER MEMORIAL TROPHY

Peter Stastny, 1981  
Peter Forsberg, 1995  
Chris Drury, 1999  
Gabriel Landeskog, 2012  
Nathan MacKinnon, 2014

### JACK ADAMS AWARD

Marc Crawford, 1995  
Patrick Roy, 2014

### LADY BYNG MEMORIAL TROPHY

Joe Sakic, 2001  
Ryan O'Reilly, 2014

### MAURICE "ROCKET" RICHARD TROPHY

Milan Hejduk, 2003

### WILLIAM JENNINGS TROPHY

Patrick Roy, 2002

### KING CLANCY MEMORIAL TROPHY

Shjon Podein, 2001

### NHL FOUNDATION PLAYER AWARD

Joe Sakic, 2007

### LESTER B. PEARSON AWARD

Joe Sakic, 2001

### BUD LIGHT PLUS/MINUS AWARD

Joe Sakic, 2001  
Peter Forsberg & Milan Hejduk, 2003

### NHL/SHERATON ROAD

PERFORMER AWARD  
Joe Sakic, 2004

## NHL ALL-STAR TEAM

### 1982-83

Michel Goulet (second team)

### 1983-84

Michel Goulet (first team)

### 1985-86

Michel Goulet (first team)

### 1986-87

Michel Goulet (first team)

### 1987-88

Michel Goulet (second team)

### 1996-97

Sandis Ozolinsh (first team)

### 1997-98

Peter Forsberg (first team)

### 1998-99

Peter Forsberg (first team)

### 2000-01

Ray Bourque (first team)

Joe Sakic (first team)

Rob Blake (second team)

### 2001-02

Patrick Roy (first team)

Joe Sakic (first team)

Rob Blake (second team)

### 2002-03

Peter Forsberg (first team)

Milan Hejduk (second team)

### 2003-04

Joe Sakic (first team)

### 2013-14

Semyon Varlamov (second team)

## NHL ALL-ROOKIE TEAM

### 1984-85

Bruce Bell

### 1994-95

Peter Forsberg

### 1998-99

Chris Drury

Milan Hejduk

### 2003-04

John-Michael Liles

### 2006-07

Paul Stastny

### 2009-10

Matt Duchene

### 2011-12

Gabriel Landeskog

### 2013-14

Nathan MacKinnon

# AVALANCHE IN THE OLYMPICS

## 1998 NAGANO, JAPAN

---

### CANADA

Joe Sakic  
Adam Foote  
Patrick Roy  
Marc Crawford (coach)

### CZECH REPUBLIC

Milan Hejduk - gold medal

### FINLAND

Jari Kurri - bronze medal

### GERMANY

Uwe Krupp

### RUSSIA

Alexi Gusarov - silver medal  
Valeri Kamensky - silver medal

### SWEDEN

Peter Forsberg

### USA

Adam Deadmarsh

## 2002 SALT LAKE CITY, UTAH

---

### CANADA

Rob Blake - gold medal  
Adam Foote - gold medal  
Joe Sakic - gold medal

### CZECH REPUBLIC

Milan Hejduk  
Martin Skoula

### FINLAND

Ville Nieminen

### SWITZERLAND

David Aebischer

### SWEDEN

Peter Forsberg (injured)

### USA

Chris Drury - silver medal

## 2006 TORINO, ITALY

---

### CANADA

Rob Blake  
Joe Sakic (captain)

### CZECH REPUBLIC

Milan Hejduk - bronze medal

### FINLAND

Antti Laaksonen - silver medal  
Ossi Vaananen (injured)

### KAZAKHSTAN

Vitaly Kolesnik

### LATVIA

Karlis Skrastins

### SLOVAKIA

Peter Budaj  
Marek Svatos

### SWITZERLAND

David Aebischer

### USA

John-Michael Liles

## 2010 VANCOUVER, B.C.

---

### BELARUS

Ruslan Salei

### NORWAY

Jonas Holos

### SLOVAKIA

Peter Budaj

### USA

Paul Stastny - silver medal

## 2014 SOCHI, RUSSIA

---

### CANADA

Matt Duchene - gold medal

### RUSSIA

Semyon Varlamov

### SWEDEN

Gabriel Landeskog - silver medal

### USA

Paul Stastny

# AVALANCHE IN THE ALL-STAR GAME

## 1979-80 (February 5, 1980 in Detroit)

Real Cloutier (1+1=2)

## 1980-81 (February 10, 1981 in Los Angeles)

Peter Stastny (0+0=0)

## 1981-82 (February 9, 1982 in Washington)

Peter Stastny (0+1=1)

Marc Tardif (1+0=1)

## 1982-83 (February 8, 1983 in Uniondale, NY)

Peter Stastny (0+1=1)

Marian Stastny (0+0=0)

Michel Goulet (1+0=1)

## 1983-84 (January 31, 1984 in New Jersey)

Michel Goulet (0+0=0)

Peter Stastny (0+1=0)

## 1984-85 (February 12, 1985 in Calgary)

Michel Goulet (0+1=1)

## 1985-86 (February 4, 1986 in Hartford)

\*Mario Gosselin (31:03, GA 1)

\*Michel Goulet (0+0=0)

Peter Stastny (0+0=0)

## 1986-87 (Rendezvous '87, Feb. 11-13, 1987 in Quebec City)

\*Michel Goulet

\*Clint Malarchuk

Normand Rochefort

## 1987-88 (February 9, 1988 in St. Louis)

\*Michel Goulet (0+0=0)

Peter Stastny (1+0=1)

## 1988-89 (February 7, 1989 in Edmonton)

Walt Poddubny (2+0=2)

## 1989-90 (January 21, 1990 in Pittsburgh)

Joe Sakic (0+2=2)

## 1990-91 (January 19, 1991 in Chicago)

\*Joe Sakic (0+1=1)

## 1991-92 (January 18, 1992 in Philadelphia)

Joe Sakic (0+2=2)

Owen Nolan (1+1=2)

## 1992-93 (February 6, 1993 in Montreal)

Joe Sakic (0+3=3)

Steve Duchesne (0+0=0)

## 1993-94 (January 22, 1994 in New York)

Joe Sakic (1+2=3)

## 1995-96 (January 20, 1996 in Boston)

Joe Sakic (0+0=0)

Peter Forsberg (0+0=0)

## 1996-97 (January 18, 1997 in San Jose)

Patrick Roy (20:00, GA 4)

\*Sandis Ozolinsh (0+3=3)

+Peter Forsberg (injured - DND)

\*+Joe Sakic (injured - DND)

## 1997-98 (January 18, 1998 in Vancouver)

\*Peter Forsberg (0+1=1)

Valeri Kamensky (0+0=0)

Jari Kurri (1+0=1)

\*Sandis Ozolinsh (0+0=0)

\*Patrick Roy (20:00, 3 GA)

Joe Sakic (0+2=2)

## 1998-99 (January 24, 1999 in Tampa Bay)

\*Peter Forsberg (0+0=0)

## 1999-00 (February 6, 2000 in Toronto)

+Peter Forsberg (injured - DND)

Milan Hejduk (0+1=1)

Joe Sakic (1+0=1)

\*Sandis Ozolinsh (0+0=0)

## 2000-01 (February 4, 2001 in Denver)

\*Joe Sakic (1+0=1)

\*Peter Forsberg (1+2=3)

\*Ray Bourque (0+0=0)

\*\*Milan Hejduk (1+0=0)

\*Patrick Roy (20:00, 3 GA)

## 2001-02 (February 2, 2002 in Los Angeles)

Joe Sakic (0+0)

\*Rob Blake (0+1)

\*Patrick Roy (20:00, 2 GA)

## 2002-03 (February 2, 2003 in Florida)

\*Rob Blake (0+0)

Peter Forsberg (1+0)

\*Patrick Roy (20:00, 2 GA)

## 2003-04 (February 8, 2004 in Minnesota)

\*Rob Blake (0+0=0)

Joe Sakic (3+0=3) MVP

Alex Tanguay (0+0=0)

## 2006-07 (January 24, 2007 in Dallas)

\*Joe Sakic (0+4=4) Team Captain

## 2007-08 (January 27, 2008 in Atlanta)

+Paul Stastny (injured - DND)

## 2008-09 (January 25, 2009 in Montreal)

Milan Hejduk (1+2=3)

## 2010-11 (January 30, 2011 in Carolina)

Matt Duchene (1+0=1)

Paul Stastny (1+1=2)

## 2014-15 (January 25, 2015 in Columbus)

+Erik Johnson (injured - DND)

## 2015-16 (January 31, 2016 in Nashville)

Matt Duchene (1 game of 3-on-3 format, 0+2=2)

## 2016-17 (January 29, 2017 in Los Angeles)

Nathan MacKinnon (1 game of 3-on-3 format, 0+0=0)

\* Voted a starter \*\* Named as a replacement starter

+ Did not participate due to injury

- Rendezvous 87. The NHL did not play an All-Star Game in 1986-87 and instead held a two-game exhibition tournament featuring the NHL All-Stars against the Soviet National Team.

- No All-Star Game in 1994-95, 2004-05 or 2012-13 due to lockout

- No All-Star Game in 2005-06, 2009-10, 2013-14 due to Olympics

- No Avalanche players selected in 2011-12

## AVALANCHE IN THE NHL YOUNG STARS GAME / NHL SUPERSKILLS

### 2003

David Aebischer (29:38, 7 GA)

### 2004

Phil Sauve (30:00, 3 GA)

### 2007

Peter Budaj (29:12, 9 GA, 1 assist)

Wojtek Wolski (0+2=2)

### 2011 (rookies participated in SuperSkills)

Kevin Shattenkirk

### 2012 (rookies participated in SuperSkills)

Gabriel Landeskog



## 3 J.C. TREMBLAY

TREMBLAY'S #3 WAS RETIRED BY THE QUEBEC NORDIQUES IN 1979

- Tremblay's #3 jersey was retired by the Nordiques just before the franchise's move into the National Hockey League in 1979
- Has the distinction of being one of only three players to have a number retired by an NHL team without ever actually playing for it (the others being Johnny McKenzie by the Hartford Whalers and Frank Finnigan by the modern-day Ottawa Senators)
- Was the only player to play for the Nordiques all seven seasons of the World Hockey Association from 1972-79
- Named the WHA's top defenseman in 1973 and 1975
- Named to the WHA's First All-Star Team in 1973, 1975, 1976 and Second All-Star Team in 1974
- Led the WHA in assists in 1973 and 1976
- Second in WHA history in career assists (358)
- Led his team to the 1977 AVCO World Trophy championship
- Played 13 seasons with the Montreal Canadiens, winning five Stanley Cups



## 8 MARC TARDIF

TARDIF'S #8 WAS RETIRED BY THE QUEBEC NORDIQUES IN 1983

- Was the Quebec Nordiques' first captain when the franchise joined the NHL in 1979
- Played six seasons with the Nordiques in the World Hockey Association (1974-79) and then four more after Quebec joined the NHL (1979-83)
- WHA's all-time leading goal scorer with 316 goals
- Ranks second in WHA history in points (666) and third in assists (350)
- Two-time winner of the Gordie Howe Trophy as WHA player of the year (1976, '78)
- Two-time winner of the Bill Hunter Trophy as WHA scoring champion (1976, '78)
- WHA First All-Star Team (1976, '77, '78) and Second All-Star Team (1975)



## 16 MICHEL GOULET

GOULET'S #16 WAS RETIRED BY THE QUEBEC NORDIQUES ON MARCH 16, 1995

- Inducted into the Hockey Hall of Fame in 1998
- Five-time NHL All-Star
  - First Team (1983-84, 1985-86, 1986-87)
  - Second Team (1982-83, 1987-88)
- Amassed 548 goals, 604 assists and 1,152 points in 1,089 career NHL games
- Ranked 11th on the all-time goal-scoring list at the time of his retirement in 1995
- Compiled eight 30-goal seasons, seven 40-goal seasons and four 50-goal campaigns
- Owns the top three goal-scoring seasons in franchise history, including a record 57 in 1982-83
- Still ranks second in franchise history with 456 goals
- Selected to five All-Star Games



## 26 PETER STASTNY

STASTNY'S #26 WAS RETIRED BY THE QUEBEC NORDIQUES IN FEBRUARY OF 1996

- Inducted into the Hockey Hall of Fame in 1998
- Inducted into the International Ice Hockey Federation's Hall of Fame in 2000
- Retired as the 17th highest scorer in NHL history with 1,239 career points (450 goals, 789 assists)
- His 1.268 career points-per-game average still ranks seventh all time
- After Wayne Gretzky, Stastny was the most prolific scorer in the NHL during the decade of the 1980s (986 points in 675 games)
- Captured the Calder Trophy in 1980-81 after setting an NHL rookie record with 109 points
- Was the leading scorer in Quebec Nordiques history with 1,048 points. Only Joe Sakic is above him on the franchise scoring list
- His 668 assists in a Nordiques sweater is also No. 1 all-time, second to only Sakic in franchise annals
- Played in six NHL All-Star Games
- Represented Czechoslovakia in the 1980 Olympic Games... He also represented Canada in the 1984 Canada Cup and skated for his native Slovakia at the 1994 Olympics

# RETIRED NUMBERS – COLORADO AVALANCHE



## 77 RAY BOURQUE

BOURQUE'S #77 WAS RETIRED BY THE COLORADO AVALANCHE ON NOVEMBER 24, 2001

- Inducted into the Hockey Hall of Fame in 2004
- NHL's all-time leading scorer among defensemen with 1,579 career points
- Ranks first among defensemen in all three scoring categories: goals (410), assists (1,169) and points
- 19-time NHL All-Star, most-ever by a defenseman
- Only Gordie Howe (21) was named to more All-Star teams in league history
- NHL-record 13 First-Team All-Star selections
- Five-time Norris Trophy winner (1987, '88, '90, '91, '94)
- Calder Memorial Trophy (1980)
- King Clancy Award (1992)
- NHL-record 19 consecutive All-Star Game selections
- Captured Stanley Cup in his 22nd and final season in the NHL, 2000-01 with Colorado



## 33 PATRICK ROY

ROY'S #33 WAS RETIRED BY THE COLORADO AVALANCHE ON OCTOBER 28, 2003

- Inducted into the Hockey Hall of Fame in 2006
- Retired as the winningest goaltender in NHL history with 551 victories...Currently ranks second in that category.
- Is still the winningest playoff goaltender in NHL history with 151 postseason victories.
- Only goaltender in NHL history to win 200 or more games with two different teams
- Four-time Stanley Cup Champion -- two with Montreal (1986, '93) and two with Colorado (1996, '01)
- Only player in NHL history to win three Conn Smythe Trophies as playoff MVP (1986, '93, 2001)
- Three Vezina Trophies (1989, '90, '92)
- Five William Jennings Trophies (1987, '88, '89, '92, '02)
- Selected to NHL All-Star Team on six occasions
  - First Team (1988-89, 1989-90, 1991-92, 2001-02)
  - Second Team (1987-88, 1990-91)
- Participated in 11 All-Star Games
- NHL All-Rookie Team (1985-86)
- First NHL goalie to play in 1,000 games
- Spent parts of 11 seasons with the Montreal Canadiens...Traded to Colorado in December of 1995 and spent parts of eight seasons with the Avalanche



## 19 JOE SAKIC

SAKIC'S #19 WAS RETIRED BY THE COLORADO AVALANCHE ON OCTOBER 1, 2009

- Won two Stanley Cups (1996, 2001)
- 20 NHL seasons, all with the Colorado Avalanche/Quebec Nordiques
- Team captain for 16 consecutive seasons (17 seasons overall), the second-longest serving captain in NHL history
- 2001 Hart Trophy (league MVP), Lester B. Pearson Award (NHLPA MVP) and Lady Byng Trophy (sportsmanship)
- 1996 Conn Smythe Trophy (playoff MVP)
- NHL First Team All-Star: 2001, 2002, 2004
- Retired as the eighth-highest scorer in NHL history with 1,641 career points
- Ranked 14th all-time in goals (625) and 11th in assists (1,016) at the time of his retirement
- Ranked seventh all-time in both playoff goals (84) and playoff points (188-tied)
- Holds NHL record with eight postseason overtime goals
- Tied for third all-time in playoff game-winning goals (19)
- Franchise leader (regular season and playoffs) in games, goals, assists, points, power-play goals, short-handed goals and game-winning goals
- Selected to 13 NHL All-Star Games, making 12 appearances...MVP of the 2004 All-Star Game
- Holds All-Star Game record for career assists with 16
- Three-time Olympian with Canada (1998, 2002, 2006)...MVP of the 2002 Olympics after lifting Canada to gold medal
- 2007 NHL Foundation Player Award for community service



## 21 PETER FORSBERG

FORSEBERG'S #21 WAS RETIRED BY THE COLORADO AVALANCHE ON OCTOBER 8, 2011

- Won two Stanley Cups (1996, 2001)
- 2003 Hart Trophy (league MVP)
- 2003 Art Ross Trophy (NHL scoring champion)
- Named to NHL First All-Star Team on three occasions: 1998, 1999, 2003
- 1995 Calder Trophy (NHL rookie of the year)
- 1995 NHL All-Rookie Team
- Selected to seven NHL All-Star Games and participated in five (1996, 1998, 1999, 2001, 2003)
- Ranks 8th all-time in points-per-game (1.25)
- Ranks fourth all-time in assists-per-game (.898)
- 14 NHL seasons, 12 with the Avalanche franchise
- Retired as the fourth-highest scorer in franchise history with 755 points (217g/538a) in 591 games
- Ranks second in franchise playoff history with 159 points (58g/101a) in 140 postseason contests
- Represented Sweden at four Olympics, five World Championships, two World Cups of Hockey and two World Junior Championships
- Helped Sweden capture two Olympic gold medals, 1994 and 2006
- Also won gold at the 1992 and 1998 World Championships

# RETIRED NUMBERS - COLORADO AVALANCHE



## 52 ADAM FOOTE

FOOTE'S #52 WAS RETIRED BY THE COLORADO AVALANCHE ON NOVEMBER 2, 2013

- Won two Stanley Cups (1996, 2001)
- Played 19 seasons in the NHL, 17 of those with the Avalanche/Nordiques franchise
- Appeared in more regular season games (967) and playoff contests (170) than any other defenseman in franchise history
- Is the second-highest scoring defenseman in Avalanche/Nordiques history with 259 points (56g/203a) in 967 games
- Spent two seasons as Colorado's team captain (2009-11)
- Helped the franchise capture a NHL-record nine consecutive division titles from 1995 to 2003
- Was a combined +99 throughout his career... Was +129 in an Avs sweater, the second-highest plus/minus rating in franchise annals behind only Peter Forsberg (+210)
- Selected by Quebec in the second round (22nd overall) of the 1989 Entry Draft
- Represented Canada in three Olympics: 1998, 2002 and 2006
- Helped Canada win the gold medal at the 2002 Winter Olympic Games in Salt Lake City
- Foote also won a gold medal and was named to the All-Tournament Team at the 2004 World Cup of Hockey

### AVALANCHE PLAYER OF THE WEEK, MONTH (SINCE 1995-96)

#### NHL THREE STARS OF THE MONTH

Peter Budaj (First Star)	March, 2007
Craig Anderson (First Star)	October, 2009
Chris Stewart (Third Star)	October, 2010
Matt Duchene (Third Star)	November 2015

#### NHL PLAYER OF THE MONTH

Peter Forsberg	February, 1996
Patrick Roy	January, 1999
Joe Sakic	March, 2000
Peter Forsberg	February, 2003

#### NHL THREE STARS OF THE WEEK

Joe Sakic (Third Star)	Feb. 12-18, 2007
Peter Budaj (Third Star)	Feb. 26 - March 4, 2007
Joe Sakic (Second Star)	March 12-18, 2007
Joe Sakic (Second Star)	April 2-8, 2007
Paul Stastny (First Star)	Oct. 3-7, 2007
Milan Hejduk (First Star)	Dec. 3-9, 2007
Peter Budaj (Second Star)	Oct. 20-26, 2008
Wojtek Wolski (First Star)	Jan. 5-11, 2009
Craig Anderson (Second Star)	Oct. 1-4, 2009
Craig Anderson (Second Star)	Oct. 12-18, 2009
Matt Duchene (Third Star)	Nov. 30 - Dec. 6, 2009
Craig Anderson (Second Star)	Jan. 18-24, 2010
Chris Stewart (First Star)	March 1-7, 2010
John-Michael Liles (Second Star)	Nov. 15-21, 2010
Matt Duchene (First Star)	Dec. 13-19, 2010
Tommas Fleischmann (Second Star)	Dec. 13-19, 2010
Ryan O'Reilly (Second Star)	Nov. 28 - Dec. 4, 2011
J.S. Giguere (Third Star)	Dec. 19-25, 2011
Giguere/Varlamov (Second Star)	Oct. 7-13, 2013
Matt Duchene (Third Star)	Dec. 16-22, 2013
Semyon Varlamov (Second Star)	March 31 - April 6, 2014
Semyon Varlamov (Second Star)	Jan. 5-11, 2015
Semyon Varlamov (Second Star)	March 2-8, 2015
Ryan O'Reilly (Third Star)	March 23-29, 2015
Matt Duchene (First Star)	Nov. 9-15, 2015
Semyon Varlamov (First Star)	Dec. 14-20, 2015
Tyson Barrie (Third Star)	Jan. 4-10, 2016
Semyon Varlamov (First Star)	Jan. 18-24, 2016

#### NHL ROOKIE OF THE MONTH

Radim Vrba	February, 2002
Wojtek Wolski	December, 2006
Paul Stastny	February, 2007
Matt Duchene	December, 2009
Gabriel Landeskog	February, 2012

#### NHL PLAYER OF THE WEEK

Peter Forsberg	Dec. 4-10, 1995
Joe Sakic	Oct. 14-20, 1996
Patrick Roy	Jan. 6-12, 1997
Patrick Roy	Oct. 1-5, 1997
Claude Lemieux	Nov. 17-23, 1997
Joe Sakic	Jan. 18-24, 1999
Peter Forsberg	March 1-7, 1999
Patrick Roy	March 22-28, 1999
Peter Forsberg	Jan. 10-16, 2000
Patrick Roy	Oct. 4-15, 2000
Alex Tanguay	Jan. 15-21, 2001
Peter Forsberg	Feb. 19-25, 2001
Joe Sakic	March 19-25, 2001
Joe Sakic	April 2-8, 2001
Patrick Roy	Nov. 12-18, 2001
Joe Sakic	Dec. 3-9, 2001
Joe Sakic	Oct. 28 - Nov. 3, 2002
Patrick Roy*	Jan. 20-26, 2003
Patrick Roy*	Feb. 3-9, 2003
Milan Hejduk (co)	March 31 - April 6, 2003
Milan Hejduk (offensive)	Jan. 19-25, 2004
Joe Sakic (offensive)	March 8-14, 2004
D. Aebischer (co-defensive)	Jan. 2-8, 2006

\* -- consecutive

# FRANCHISE ALL-TIME ROSTER

## A (16)

ADAMS, GREG C.  
 AEBISCHER, DAVID  
 AGOZZINO, ANDREW  
 AITOKALLIO, SAMI  
 ALBELIN, TOMMY  
 ANDERSON, CRAIG  
 ANDERSON, JOHN  
 ANDERSON, SHAWN  
 ANDERSSON, NIKLAS  
 ANDERSSON, PETER  
 ANDREYCHUK, DAVE  
 ANDRIGHETTO, SVEN  
 ARNASON, TYLER  
 ASHTON, BRENT  
 AUBIN, SERGE  
 AUBRY, PIERRE

## B (50)

BABENKO, YURI  
 BABYCH, WAYNE  
 BAILLARGEON, JOEL  
 BAKER, JAMIE  
 BARBER, DON  
 BARBERIO, MARK  
 BARNABY, MATTHEW  
 BARRIE, TYSON  
 BASSEN, BOB  
 BATTAGLIA, BATES  
 BAXTER, PAUL  
 BEAUCHEMIN, FRANCOIS  
 BELAK, WADE  
 BELL, BRUCE  
 BELLE, SHAWN  
 BENOIT, ANDRE  
 BERGLUND, BO  
 BERNIER, SERGE  
 BERRA, RETO  
 BERRY, RICK  
 BIGRAS, CHRIS  
 BILLINGTON, CRAIG  
 BILODEAU, GILLES  
 BLAKE, ROB  
 BODNARCHUK, ANDREW  
 BOEDKER, MIKKEL  
 BOLDDUC, MICHEL  
 BONVIE, DENNIS  
 BORDELEAU, PATRICK  
 BOUCHARD, DANIEL  
 BOUGHNER, BOB  
 BOURQUE, GABRIEL  
 BOURQUE, RAYMOND  
 BOURQUE, RENE  
 BOYCHUK, JOHNNY  
 BRACKENBURY, CURT  
 BRENNAN, RICHARD  
 BRIERE, DANIEL  
 BRIGLEY, TRAVIS  
 BRISEBOIS, PATRICE  
 BROPHY, EVAN  
 BROTEN, AARON  
 BROUSSEAU, PAUL  
 BROWN, JEFF  
 BRULE, STEVE  
 BRUNETTA, MARIO  
 BRUNETTE, ANDREW  
 BUCHANAN, JEFF  
 BUDAJ, PETER  
 BUTCHER, GARTH

## C (25)

CAREY, PAUL  
 CARKNER, TERRY  
 CARON, JORDAN  
 CAVALLINI, GINO  
 CHARBONNEAU, STEPHANE  
 CHIPPERFIELD, RON  
 CIRELLA, JOE  
 CLACKSON, KIM  
 CLARK, BRETT  
 CLARK, WENDEL  
 CLICHE, MARC-ANDRE  
 CLOUTIER, JACQUES  
 CLOUTIER, REAL  
 CLOUTIER, ROLAND  
 COHEN, COLBY  
 COLBORNE, JOE  
 COMEAU, BLAKE  
 COMPHER, J.T.  
 CONNOLLY, MIKE  
 CORBET, RENE  
 COTE, ALAIN  
 COTE, ALAIN G.  
 CROWLEY, TED  
 CUMISKEY, KYLE  
 CUMMINS, JIM

## D (27)

DAVID, RICHARD  
 DAW, JEFF  
 DEADMARSH, ADAM  
 DeBLOIS, LUCIEN  
 DELORME, GILBERT  
 DENIS, MARC  
 DERLAGO, BILL  
 DE VRIES, GREG  
 DINGMAN, CHRIS  
 DION, MICHEL  
 DOBSON, JIM  
 DOLLAS, BOBBY  
 DONNELLY, GORD  
 DONOVAN, SHEAN  
 DORE, ANDRE  
 DORE, DANIEL  
 DOWD, JIM  
 DOWNIE, STEVE  
 DOYON, MARIO  
 DRURY, CHRIS  
 DUCHENE, MATT  
 DUCHESNE, GAETAN  
 DUCHESNE, STEVE  
 DUFOUR, LUC  
 DUPONT, ANDRE  
 DUPUIS, PHILIPPE  
 DURNO, CHRIS

## E (6)

EAGLES, MIKE  
 ELDEBRINK, ANDERS  
 ELLIOTT, BRIAN  
 ELLIOTT, STEFAN  
 ESAU, LEN  
 EVERBERG, DENNIS

## F (17)

FAIRCHILD, KELLY  
 FARRISH, DAVE  
 FINGER, JEFF  
 FINN, STEVEN  
 FISET, STEPHANE  
 FITCHNER, BOB  
 FITZGERALD, TOM  
 FLEISCHMANN, TOMAS  
 FLEURY, THEOREN  
 FOGARTY, BRYAN  
 FOOTE, ADAM  
 FORD, BRIAN  
 FORSBERG, PETER  
 FORTIER, MARC  
 FRASER, IAIN  
 FRYCER, MIROSLAV  
 FTOREK, ROBBIE

## G (27)

GALIARDI, T.J.  
 GARRETT, JOHN  
 GAUL, MIKE  
 GAULIN, JEAN-MARC  
 GAUNCE, CAMERON  
 GELINAS, ERIC  
 GELINAS, MARTIN  
 GIGUEPE, JEAN-SEBASTIEN  
 GILL, TODD  
 GILLIS, JERE  
 GILLIS, PAUL  
 GOLOUBEV, CODY  
 GORDON, SCOTT  
 GORMLEY, BRANDON  
 GOSSELIN, MARIO  
 GOULET, MICHEL  
 GRAHAME, RON  
 GRATTON, CHRIS  
 GREER, A.J.  
 GRIGORENKO, MIKHAIL  
 GRIMALDI, ROCCO  
 GRONSTRAND, JARI  
 GROULX, WAYNE  
 GUENIN, NATE  
 GUERARD, STEPHANE  
 GUITE, BEN  
 GUSAROV, ALEXEI

## H (37)

HAGGLUND, ROGER  
 HAHL, RIKU  
 HAMEL, JEAN  
 HAMILTON, FREDDIE  
 HANNAN, DAVE  
 HANNAN, SCOTT  
 HART, GERRY  
 HAWORTH, ALAN  
 HAYDAR, DARREN  
 HEALEY, PAUL  
 HEJDA, JAN  
 HEJDUK, MILAN  
 HELENIUS, SAMI  
 HENDRICKS, MATT  
 HENDRICKSON, DARBV  
 HENLEY, SAMUEL  
 HENSICK, T.J.  
 HEROUX, YVES  
 HEXTALL, RON  
 HICKEY, PAT  
 HINOTE, DAN  
 HISHON, JOEY  
 HISLOP, JAMIE  
 HLINKA, JAROSLAV  
 HOGANSON, DALE  
 HOGOSTA, GORAN  
 HOLDEN, NICK  
 HOLOS, JONAS  
 HOPKINS, DEAN  
 HOUGH, MIKE  
 HRKAC, TONY  
 HUARD, BILL  
 HUFFMAN, KERRY  
 HUNTER, DALE  
 HUNTER, TIM  
 HUNWICK, MATT  
 HURLBUT, MIKE

## I (1)

IGINLA, JAROME

## J (8)

JACKSON, JEFF  
 JARVI, IIRO  
 JOHNSON, ERIK  
 JOHNSON, TERRY  
 JONES, DAVID  
 JONES, KEITH  
 JOST, TYSON  
 JULIEN, CLAUDE

# FRANCHISE ALL-TIME ROSTER

## K (21)

KAMENSKY, VALERI  
KAMINSKI, KEVIN  
KARIYA, PAUL  
KARPA, DAVID  
KASPARAITIS, DARIUS  
KEANE, MIKE  
KIMBLE, DARIN  
KLEE, KEN  
KLEMM, JON  
KOBASEW, CHUCK  
KOZI, DAVID  
KOLESNIK, VITALY  
KONOWALCHUK, STEVE  
KORDIC, JOHN  
KOVALENKO, ANDREI  
KRESTANOVICH, JORDAN  
KRUPP, UWE  
KULAK, STU  
KULESHOV, MIKHAIL  
KUMPEL, MARK  
KURRI, JARI

## L (36)

LAAKSONEN, ANTTI  
LACOMBE, FRANÇOIS  
LACROIX, ERIC  
LACROIX, PIERRE  
LAFLEUR, GUY  
LAFRENIERE, JASON  
LAMBERT, DAN  
LAMBERT, LANE  
LANDESKÖG, GABRIEL  
LAPERRIERE, IAN  
LAPOINTE, CLAUDE  
LAPOINTE, RICK  
LARIVIERE, GARRY  
LARSEN, BRAD  
LATTA, DAVID  
LAUKKANEN, JARNE  
LAWTON, BRIAN  
LEDIN, PER  
LEDEUC, RICHARD  
LEE, ED  
LEFEBVRE, SYLVAIN  
LEGGE, BARRY  
LEMIEUX, ALAIN  
LEMIEUX, CLAUDE  
LEOPOLD, JORDAN  
LEROUX, FRANCOIS  
LESCHYSHYN, CURTIS  
LIFFITON, DAVID  
LILES, JOHN-MICHAEL  
LINDBERG, CHRIS  
LINDHOLM, ANTON  
LINDSAY, BILL  
LINDSTROM, JOAKIM  
LOISELLE, CLAUDE  
LOOB, PETER  
LOW, RON

## M (51)

MacDERMID, PAUL  
MACIAS, RAY  
MacKENZIE, AARON  
MacKINNON, NATHAN  
MAILHOT, JACQUES  
MAJOR, BRUCE  
MALARCHUK, CLINT  
MALONE, BRAD  
MALONE, GREG  
MANN, JIMMY  
MARCHMENT, BRYAN  
MARCINYSHYN, DAVID  
MARHA, JOSEF  
MAROIS, MARIO  
MARTIN, SPENCER  
MARTIN, TERRY  
MARTINSEN, ANDREAS  
MASON, BOB  
MATTE, CHRISTIAN  
MATTHIAS, SHAWN  
MAULDIN, GREG  
MAXWELL, BRAD  
MAY, BRAD  
McALLISTER, CHRIS  
McAMMOND, DEAN  
McCLEMENT, JAY  
McCORMICK, CODY  
McGINN, JAMIE  
McKEE, MIKE  
McKEGNEY, TONY  
McLEAN, BRETT  
McLEOD, CODY  
McNEILL, MIKE  
McRAE, BASIL  
McRAE, KEN  
MERCIER, JUSTIN  
MESSIER, ERIC  
MIDDENDORF, MAX  
MILLEN, GREG  
MILLER, AARON  
MILLER, KIP  
MITCHELL, JOHN  
MOLLER, RANDY  
MOORE, STEVE  
MORIN, STEPHANE  
MORRIS, DEREK  
MUELLER, PETER  
MUIR, BRYAN  
MURRAY, TROY  
MYLNIKOV, SERGEI  
MYRVOLD, ANDERS

## N (9)

NATYSHAK, MIKE  
NEDOROST, VACLAV  
NIEMINEN, VILLE  
NIETO, MATT  
NIKOLISHIN, ANDREI  
NOLAN, OWEN  
NORRIS, DWAYNE  
NORWOOD, LEE  
NYCHOLAT, LAWRENCE

## O (9)

OBSUT, JAROSLAV  
O'BRIEN, SHANE  
O'BYRNE, RYAN  
ODGERS, JEFF  
OGRODNICK, JOHN  
OLVER, MARK  
O'NEILL, WES  
O'REILLY, RYAN  
OZOLINSH, SANDIS

## P (25)

PADDOCK, JOHN  
PAIEMENT, WILF  
PALUSHAJ, AARON  
PARENTEAU, PA  
PARKER, SCOTT  
PARROS, GEORGE  
PASLAWSKI, GREG  
PATRICK, STEVE  
PAUL, JEFF  
PEARSON, SCOTT  
PELTIER, DEREK  
PETIT, MICHEL  
PICARD, ROBERT  
PICKARD, CALVIN  
PICHETTE, DAVE  
PLANTE, PIERRE  
PLASSE, MICHEL  
PODDUBNY, WALT  
PODEIN, SHJON  
PORTER, KEVIN  
POUDRIER, DANIEL  
PRATT, NOLAN  
PREISSING, TOM  
PRICE, PAT  
PRPIC, JOEL

## Q (2)

QUINCEY, KYLE  
QUINNEY, KEN

## R (21)

RAGLAN, HERB  
RANTANEN, MIKKO  
RAYCROFT, ANDREW  
REDMOND, ZACH  
REID, DAVE  
REINPRECHT, STEVEN  
RENDULIC, BORNA  
RICCI, MIKE  
RICHARD, JACQUES  
RICHARD, JEAN-MARC  
RICHARDSON, BRAD  
ROBERGE, SERGE  
ROCHEFORT, NORMAND  
ROLSTON, BRIAN  
ROUTHIER, JEAN-MARC  
ROY, PATRICK  
RUCINSKY, MARTIN  
RUSSELL, CAM  
RYCHEL, WARREN  
RYCROFT, MARK  
RYMSHA, ANDY

## S (63)

SAKIC, JOE  
SALEI, RUSLAN  
SALO, TOMMY  
SANIPASS, EVERETT  
SARAUULT, YVES  
SARICH, CORY  
SAUER, KURT  
SAUNDERS, BERNIE  
SAUVE, JEAN-FRANCOIS  
SAUVE, PHILIPPE  
SAVAGE, REGINALD  
SAVARD, ANDRE  
SCHULTE, PAXTON  
SELANNE, TEEMU  
SEVCIK, JAROSLAV  
SEVERYN, BRENT  
SEVIGNY, RICHARD  
SGARBOSSA, MICHAEL  
SHANTZ, JEFF  
SHATTENKIRK, KEVIN  
SHAUNESSY, SCOTT  
SHAW, DAVID  
SHEARER, ROB  
SHEDDEN, DOUG  
SIEMENS, DUNCAN  
SILTANEN, RISTO  
SIMON, CHRIS  
SJDION, TOMMY  
SKILLE, JACK  
SKOULA, MARTIN  
SKRASTINS, KARLIS  
SLANEY, JOHN  
SLEIGHER, LOUIS  
SMAIL, DOUG  
SMITH, BEN  
SMITH, COLIN  
SMITH, DAN  
SMITH, D.J.  
SMITH, JEREMY  
SMITH, WYATT  
SMRKE, JOHN  
SMYTH, GREG  
SMYTH, RYAN  
SNOW, GARTH  
SOBCHUK, DENNIS  
SODERBERG, CARL  
STASTNY, ANTON  
STASTNY, MARIAN  
STASTNY, PAUL  
STASTNY, PETER  
STEPHENS, CHARLIE  
STEWART, BLAIR  
STEWART, CHRIS  
STEWART, J.C.  
STEWART, PAUL  
STIENBURG, TREVOR  
STOA, RYAN  
STOLLERY, KARL  
STREET, BEN  
STUART, BRAD  
SUNDIN, MATS  
SUTTER, RON  
SVATOS, MAREK

## ROSTER BREAKDOWN

507 players have appeared in a regular season game for the Avalanche/Nordiques, 462 skaters and 45 goaltenders.



# FRANCHISE ALL-TIME ROSTER

## T (21)

TABARACCI, RICK  
 TALBOT, MAXIME  
 TANGUAY, ALEX  
 TANGUAY, CHRISTIAN  
 TANNER, JOHN  
 TARDIF, MARC  
 TATARINOV, MIKHAIL  
 TEBBUTT, GREG  
 THEODORE, JOSE  
 THERRIEN, GASTON  
 THIBAUT, JOCELYN  
 THOMAS, REGGIE  
 TJARNQVIST, DANIEL  
 TONELLI, JOHN  
 TOOKEY, TIM  
 TREPANIER, PASCAL  
 TUCKER, DARCY  
 TUGNUTT, RON  
 TURGEON, PIERRE  
 TWIST, TONY  
 TYUTIN, FEDOR

## U (0)

## V (12)

VAANANEN, OSSI  
 VAN BOXMEER, JOHN  
 VAN DER GULIK, DAVID  
 VAN DORP, WAYNE  
 VARLAMOV, SEMYON  
 VAUTOUR, YVON  
 VELISCHEK, RANDY  
 VERMETTE, MARK  
 VERNACE, MIKE  
 VINCELETTE, DANIEL  
 VINCOUR, TOMAS  
 VRBATA, RADIM

## W (17)

WAGNER, CHRIS  
 WARD, ED  
 WEIMAN, TYLER  
 WEIR, WALLY  
 WENSINK, JOHN  
 WERENKA, BRAD  
 WESLEY, BLAKE  
 WHITE, BRIAN  
 WIERCIOCH, PATRICK  
 WILL, ROMAN  
 WILLSIE, BRIAN  
 WILSON, LONDON  
 WILSON, RYAN  
 WINNIK, DANIEL  
 WOLANIN, CRAIG  
 WOLSKI, WOJTEK  
 WORRELL, PETER

## X (0)

## Y (3)

YELLE, STEPHANE  
 YIP, BRANDON  
 YOUNG, SCOTT

## Z (3)

ZADOROV, NIKITA  
 ZANON, GREG  
 ZEMLAK, RICHARD



John-Michael Liles is the highest-scoring defenseman in franchise history with 275 points.

# FRANCHISE SWEATER NUMBERS

## 1

Michel Plasse, 1980-82  
John Garrett, 1982-83  
Richard Sevigny, 1984-87  
Bob Mason, 1988-89  
Ron Tugnut, 1989-92  
Ron Hextall, 1992-93  
Garth Snow, 1994-95  
Craig Billington, 1996-99  
David Aebischer, 2000-06  
Andrew Raycroft, 2008-09  
Semyon Varlamov, 2011-17

## 2

Wally Weir, 1979-84  
Daniel Poudrier, 1986-88  
Bobby Dollas, 1988-89  
Joe Cirella, 1989-90  
Greg Smyth, 1990-92  
Kerry Huffman, 1992-94  
Tommy Sjodin, 1993-94  
Sylvain Lefebvre, 1995-99  
Bryan Muir, 2001-03  
Ken Klee, 2006-07  
Wes O'Neill, 2009-10  
Nick Holden, 2013-16

## 3

Aaron Miller, 1996-2001  
Pascal Trepanier, 2001-02  
Karlis Skrastins, 2003-08  
Lawrence Nycholat, 2008-09  
Ryan O'Byrne, 2010-13  
Karl Stollery, 2013-15  
Chris Bigras, 2015-16

## 4

Paul Baxter, 1979-80  
Kim Clackson, 1980-81  
Michel Bolduc, 1982-83  
Jean Hamel, 1983-84  
John Van Boxmeer, 1983-84  
Brad Maxwell, 1984-85  
David Shaw, 1985-87  
Terry Carkner, 1987-88  
Greg Smyth, 1988-90  
Mikhail Tatarinov, 1991-93  
Mike Hurlbut, 1993-94  
Uwe Krupp, 1995-98  
Cam Russell, 1998-99  
Rob Blake, 2001-06  
John-Michael Liles, 2006-11  
Greg Zanon, 2012-13  
Tyson Barrie, 2013-17

## 5

Garry Lariviere, 1979-81  
Normand Rochefort, 1981-88  
Jari Gronstrand, 1988-89  
Brent Severyn, 1989-90  
Wayne Van Dorp, 1990-91  
Mikhail Tatarinov, 1991  
Alexei Gusarov, 1991-2000  
Todd Gill, 2001-02  
Brett Clark, 2003-10  
David Liffiton, 2010-11  
Shawn Belle, 2010-11  
Shane O'Brien, 2011-13  
Nate Guenin, 2013-16

## 6

Gerry Hart, 1979-81  
Rick Lapointe, 1982-84  
Bruce Bell, 1984-85  
Gilbert Delorme, 1985-86  
Scott Shaunnessy, 1986-87  
Stephane Guerard, 1987-89  
Craig Wolanin, 1989-96  
Wade Belak, 1996-98  
Chris Dingman, 1998-99  
Rick Berry, 2001-02  
D.J. Smith, 2002-03  
Bob Boughner, 2004-06  
Jeff Finger, 2007-08  
Derek Peltier, 2009-10  
Jonas Holos, 2010-11  
Erik Johnson, 2010-17

## 7

Robbie Florek, 1979-80  
Ron Chipperfield, 1980-81  
David Shaw, 1982-83  
Pat Price, 1983-84  
Lune Lambert, 1986-89  
Curtis Leschyshyn, 1989-96  
Pascal Trepanier, 1997-98  
Greg de Vries, 1998-2003  
Darby Hendrickson, 2004  
Johnny Boychuk, 2008  
T.J. Hensick, 2009-10  
David Van Der Gulik, 2010-12  
John Mitchell, 2012-17

## 8

Marc Tardif, 1979-83  
Sandis Ozolins, 1995-2000  
Tommy Selanne, 2003-04  
Wojtek Wolski, 2005-10  
Kevin Shattenkirk, 2010-11  
Jan Hejda, 2011-15  
Jack Skille, 2015-16  
Joe Colborne, 2016-17

## 9

Real Cloutier, 1979-83  
Tony McKeegney, 1983-85  
Brent Ashton, 1984-87  
Doug Shedden, 1987  
Marc Fortier, 1987-92  
Mike Ricci, 1992-98  
Brad Larsen, 2000-03  
Paul Kariya, 2003-04  
Matt Duchene, 2009-17

## 10

Richard Leduc, 1979-81  
Gaston Therrien, 1982-83  
Andrew Elderbink, 1982-83  
Jimmy Mann, 1983-86  
Max Middendorf, 1986-87  
Bill Derlago, 1986-87  
Jason Lafreniere, 1987-88  
Mark Vermette, 1988-89  
Guy Lafleur, 1989-91  
Troy Murray, 1995-96  
Josef Marha, 1996-98  
Warren Rychel, 1997-98  
Ville Nieminen, 2001-02  
Serge Aubin, 2002-03  
Brad May, 2005-07  
Wyatt Smith, 2007-08  
Kyle Cumiskey, 2009-11  
Ben Street, 2014-16  
Sven Andrighetto, 2016-17

## 11

Jamie Hislop, 1979-81  
Basil McRae, 1981-83  
Andre Savard, 1984-85  
Mike Eagles, 1985-88  
Iiro Jarvi, 1988-90  
Owen Nolan, 1990-95  
Keith Jones, 1996-98  
Chris Dingman, 1999-2001  
Darius Kasparaitis, 2002  
Jeff Shantz, 2002-03  
Andrei Nikolishin, 2003-04  
Cody McCormick, 2005-09  
Philippe Dupuis, 2009-11  
Jamie McGinn, 2011-15

## 12

Bob Fitchner, 1979-80  
John Paddock, 1980-81  
Jere Gillis, 1981-82  
Louis Sleigher, 1981-84  
Wayne Groulx, 1984  
Claude Julien, 1984-85  
Risto Siltanen, 1985-87  
Max Middendorf, 1987-88  
Ken Quinney, 1987-88  
Ken McRae, 1988-92  
Chris Simon, 1992-96  
Shean Donovan, 1997-99  
Mike Keane, 2002-03  
Brad Richardson, 2005-08  
Darren Haydar, 2009-10  
Kevin Porter, 2010-12  
Chuck Kobasew, 2012-13  
Jarome Iginla, 2014-17

## 13

Mats Sundin 1990-94  
Valeri Kamensky, 1995-99  
Dan Hinote, 2000-06  
Freddie Hamilton, 2014-15

## 14

Pierre Plante, 1979-80  
Bob Fitchner, 1980-81  
Pierre Aubry, 1981-84  
Luc Dufour, 1984-85  
Alain Lemieux, 1984-85  
Trevor Stienberg, 1985-87  
John Anderson, 1985-86  
Jean-François Sauve, 1986-87  
Gaetan Duchesne, 1987-89  
Jean-Marc Routhier, 1989  
Tony McKeegney, 1989-90  
Herb Raglan, 1990-92  
Dwayne Norris, 1993-95  
Landon Wilson, 1995-96  
Dave Hannan, 1996  
Christian Matte, 1997-98  
Tom Fitzgerald, 1997-98  
Theoren Fleury, 1999  
Dave Reid, 1999-2001  
Ian Laperriere, 2005-09  
Tomas Fleischmann, 2010-11  
David Van Der Gulik, 2012-14  
Blake Comeau, 2015-17

## 15

Curt Brackenbury, 1979-80  
Miroslav Frycer, 1981-82  
Richard David, 1982-83  
Jean-François Sauve, 1983-86  
Jean-Lapfeniere, 1986-87  
Alan Haworth, 1987-88  
Dean Hopkins, 1988-89  
Darin Kimble, 1989-90  
Tony Twist, 1990-94  
Bill Huard, 1994-95  
Josef Marha, 1995-96  
Yves Sarault, 1996-98  
Ted Crowley, 1998-99  
Mike Gaul, 1998-99  
Brian Rolston, 1999-2000  
Brad Larsen, 2003-04  
Andrew Brunette, 2005-08  
Matt Hendricks, 2009-10  
PA Parenteau, 2012-14  
Duncan Siemens, 2016-17

## 16

Michel Goulet, 1979-90  
Warren Rychel, 1995-96  
Jeff Odgers, 1997-98  
Warren Rychel, 1998-99  
Darcy Tucker, 2008-10  
Jay McClement, 2010-12  
Cory Sarich, 2013-14  
Duncan Siemens, 2014-15  
Nikita Zadorov, 2015-17

## 17

Blair Stewart, 1979-80  
Pierre Aubry, 1980-81  
Pat Hickey, 1981-82  
Christian Tanguay, 1981-82  
Tim Tookey, 1982-83  
Bo Berglund, 1983-84  
Mark Kumpel, 1984-86  
Basil McRae, 1986-87  
Stu Kulak, 1987-88  
Trevor Stienberg, 1988-89  
Daniel Vincelette, 1989-90  
Kevin Kaminski, 1989-90  
Brian Lawton, 1989-90  
Valeri Kamensky, 1991-93  
Chris Lindberg, 1993-94  
Wendell Clark, 1994-95  
Landon Wilson, 1996-97  
Jari Kurri, 1997-98  
Christian Matte, 1998-2000  
Radim Vrba, 2001-03  
Jim Cummins, 2003-04  
Jaroslav Hlinka, 2007-08  
Chuck Kobasew, 2011-12  
Aaron Palushaj, 2012-13  
Steve Downie, 2013-14  
Brad Stuart, 2014-16  
Rene Bourque, 2016-17

# FRANCHISE SWEATER NUMBERS

## 18

John Smrke, 1979-80  
John Wensink, 1980-81  
Marian Stastny, 1981-85  
Wayne Babych, 1985-86  
Greg Malone, 1985-86  
Mike Natyshak, 1986  
Scott Shaunesy, 1986  
Mike Hough, 1986-93  
Adam Deadmarsh, 1995-2001  
Chris Drury, 2001-02  
Alex Tanguay, 2003-06  
Brian Willisie, 2008-10  
Stephane Yelle, 2009-10  
Brandon Yip, 2010-12  
Mike Connolly, 2011-12  
Shawn Matthias, 2015-16  
Cody Goloubof, 2016-17

## 19-RETIRED

Alain Cote, 1979-89  
Joe Sakic, 1989-2009

## 20

Terry Martin, 1979-80  
Anton Stastny, 1980-89  
Claude Loiselle, 1989-91  
Mike McNeill, 1991-92  
Valeri Kamensky, 1991-92  
Bill Lindsay, 1992-93  
Rene Corbet, 1995-99  
Kelly Fairchild, 2001-02  
Bryan Marchment, 2002-03  
Cody McCormick, 2003-04  
Vitaly Kolesnik, 2005-06  
Mark Rycroft, 2006-07  
Tom Preissing, 2009-10  
Greg Mauldin, 2010-11  
Reto Berra, 2013-16  
Ben Smith, 2016-17

## 21-RETIRED

Serge Bernier, 1979-81  
Louis Sleigher, 1981-82  
Randy Moller, 1982-89  
Michel Petit, 1989-90  
Jamie Baker, 1989-90  
Everett Sanipass, 1990-91  
Stephane Charbonneau, 1991-92  
John Tonelli, 1991-92  
Peter Forsberg, 1995-04,  
2008, 2011

## 22

Reggie Thomas, 1979-80  
François Lacombe, 1979-80  
John C. Stewart, 1979-80  
Bernie Saunders, 1979-80  
Gaston Therrien, 1980  
Mario Marois, 1980-85  
Jeff Brown, 1986-89  
Stephane Morin, 1989-90  
Shawn Anderson, 1990-91  
Scott Pearson, 1991-93  
Martin Gelinax, 1993-94  
Ron Sutter, 1993-94  
Janne Laukkanen, 1994-95  
Claude Lemieux, 1995-99  
Vaclav Nedorost, 2001-03  
Steve Konowalchuk, 2003-06  
Scott Hannan, 2007-11  
Matt Hunwick, 2011-14  
Zach Redmond, 2014-16  
Rocco Grimaldi, 2016-17

## 23

Roland Cloutier, 1979-80  
Dave Farrish, 1979-80  
Jacques Richard, 1979-83  
Paul Gillis, 1983-91  
Greg Paslawski, 1991-92  
Paul MacDermid, 1993-95  
Brent Severyn, 1996-97  
Milan Hejduk, 1998-2013

## 24

Ron Chipperfield, 1979-80  
Gilles Bilodeau, 1979-80  
Terry Johnson, 1980-83  
Andre Dore, 1983-84  
Jean-Marc Gaulin, 1982-85  
Robert Picard, 1985-89  
Michel Petit, 1989-91  
Wayne Van Dorp, 1991-92  
Paxton Schulte, 1993-94  
Jon Klemm, 1995-2001  
Chris McAllister, 2003-04  
Chris Gratton, 2003-04  
Antti Laaksonen, 2005-07  
Ruslan Salei, 2007-10  
Tomas Vincour, 2012-13  
Marc-Andre Cliche, 2013-15

## 25

Barry Legge, 1979-80  
Bernie Saunders, 1979-80  
Pierre Lacroix, 1980-83  
Blake Wesley, 1983-85  
Steve Patrick, 1985-86  
Steven Finn, 1985-86  
John Ogradnick, 1986-87  
Richard Zemlak, 1986-87  
Jeff Jackson, 1987-90  
Stephane Morin, 1990-92  
Martin Rucinsky, 1992-95  
Mike Keane, 1995-97  
Shjon Podein, 1998-2002  
Chris Stewart, 2009-11  
Maxime Talbot, 2013-15  
Mikhail Grigorenko, 2015-17

## 26

Pierre Lacroix, 1979-80  
Peter Stastny, 1980-90  
Stephane Yelle, 1985-2002  
John-Michael Liles, 2003-06  
Paul Stastny, 2006-14

## 27

Paul Stewart, 1979-80  
Richard David, 1980-82  
Wilfrid Paiement, 1982-86  
David Latta, 1986-89  
Mark Vermette, 1989-90  
Jaroslav Sevcik, 1989-90  
Randy Velishek, 1990-92  
Ron Hextall, 1992-93  
Brad Werenka, 1993-94  
Christian Matte, 1996-97  
Francois Leroux, 1997-98  
Scott Parker, 1998-2003  
Ossi Vaananen, 2004-07  
Scott Parker, 2007-08  
Kyle Quincey, 2009-12  
Steve Downie, 2011-13  
Andreas Martinsen, 2015-17  
Tyson Jost, 2016-17

## 28

Greg Tebbutt, 1979-80  
Louis Sleigher, 1979-80  
Terry Johnson, 1979-80  
Andre Dupont, 1980-83  
Gord Donnelly, 1983-84  
Ed Lee, 1984-85  
Yvon Vautour, 1984-85  
Alain Lemieux, 1984-86  
Jeff Brown, 1985-86  
Tommy Albelin, 1987-89  
Jacques Mailhot, 1988-89  
Tony Hrkac, 1989-90  
Mario Doyon, 1989-90  
Aaron Broten, 1990  
Jamie Baker, 1990-92  
Steve Duchesne, 1992-93  
Bob Bassen, 1993-95  
Eric Lacroix, 1996-98  
Steven Reinprecht, 2001-03  
Peter Worrell, 2003-04  
Ben Guite, 2006-09  
David Koci, 2009-11  
Joakim Lindstrom, 2011-12  
Paul Carey, 2013-15  
Andrew Agozzino, 2015-16  
Patrick Wiercioch, 2016-17

## 29

Goran Hogosta, 1979-80  
Dave Pichette, 1980-84  
Jim Dobson, 1983-84  
Roger Hagglund, 1984-85  
Peter Andersson, 1985-86  
Yves Heroux, 1986-87  
Steven Finn, 1986-95  
Eric Messier, 1996-2003  
Scott Parker, 2006-07  
Daniel Tjarnqvist, 2008-09  
Ryan Stoa, 2009-11  
Nathan MacKinnon, 2013-17

## 30

Michel Dion, 1979-81  
Clint Malarchuk, 1981-87  
Mario Brunetta, 1987-89  
Stephane Fiset, 1989-90  
Scott Gordon, 1990-91  
Marc Denis, 1996-2000  
Philippe Sauve, 2003-04  
Brian Elliott, 2010-11  
Sami Aittokallio, 2012-14  
Spencer Martin, 2016-17

## 31

Normand Rochefort, 1980-81  
Michel Bolduc, 1981-83  
Jean-Marc Gaulin, 1985-86  
Peter Loob, 1984-85  
Mike Hough, 1986-87  
Greg Malone, 1986-87  
Greg Millen, 1989-90  
John Tanner, 1989-90  
Stephane Fiset, 1989-92  
Valeri Kamensky, 1993-94  
Aaron Miller, 1995-96  
Peter Budaj, 2005-11  
Calvin Pickard, 2014-17

## 32

Lucien Deblois, 1988-90  
Jeff Jackson, 1990-91  
Jacques Cloutier, 1991-94  
Richard Brennan, 1996-97  
Jeff Buchanan, 1998-99  
Dale Hunter, 1998-99  
Riku Hahl, 2002-04  
Kevin Porter, 2009-10  
Andrew Agozzino, 2014-15  
Francois Beauchemin, 2015-17

## 33-RETIRED

Dale Hoganson, 1979-82  
Dennis Sobchuk, 1982-83  
Paul Gillis, 1982-83  
Mario Gosselin, 1983-89  
Daniel Dore, 1989-91  
Reginald Savage, 1993-94  
Patrick Roy, 1995-2003

## 34

Lee Norwood, 1980-82  
Brian Ford, 1983-84  
Claude Julien, 1984-85  
Gord Donnelly, 1985-89  
Sergei Mylnikov, 1989-90  
John Tanner, 1990-92  
Kurt Sauer, 2004-08  
Aaron Mackenzie, 2009  
Daniel Winnik, 2010-12  
Carl Soderberg, 2015-17

## 35

Ron Grahame, 1980-81  
Daniel Bouchard, 1981-85  
Andy Rymsha, 1991-92  
Stephane Fiset, 1992-96  
Rick Tabaracci, 1999-2000  
Tommy Salo, 2003-04  
Tyler Weiman, 2007-08  
J.S. Giguere, 2011-14  
Roman Will, 2015-16

## 36

Ken Quinney, 1990-91  
Jeff Odgers, 1998-2000  
Steve Moore, 2002-04  
Colby Cohen, 2010-11  
Jonas Holos, 2010-11

# FRANCHISE SWEATER NUMBERS

## 37

Richard Zemlak, 1986-87  
John Kordic, 1991-92  
Martin Rucinsky, 1991-92  
Chris Drury, 1998-2001  
Jordan Krestanovich, 2002-04  
Dean McAmmond, 2002-03  
Dennis Bonvie, 2003-04  
T.J. Hensick, 2007-09  
Ryan O'Reilly, 2009-12  
Colin Smith, 2014-15  
J.T. Compher, 2016-17

## 38

Robbie Florek, 1980-82  
Joël Baillargeon, 1988-89  
David Latta, 1990-91  
David Marcynshym, 1991-92  
Iain Fraser, 1993-94  
Paul Brousseau, 1995-96  
Dan Hinote, 1999-2000  
Dave Andreychuk, 1999-2000  
Charlie Stephens, 2002-03  
Matthew Barnaby, 2004  
Jim Dowd, 2005-06  
Joey Hishon, 2014-15

## 39

Ken McRae, 1987-88  
Serge Roberge, 1990-91  
Ville Nieminen, 1992-2001  
Jeff Paul, 2002-03  
Tyler Armason, 2006-09  
T.J. Galiardi, 2009-12

## 40

Ron Tugnut, 1987-89  
Tony Hrkac, 1990-91  
Kevin Kaminski, 1991-92  
Brad Larsen, 1997-98  
Alex Tanguay, 1999-2003  
Marek Svatos, 2003-10  
Mark Oliver, 2010-13  
Alex Tanguay, 2013-16  
Jeremy Smith, 2016-17

## 41

Jean-Marc Richard, 1987-90  
Doug Smail, 1991-92  
Jocelyn Thibault, 1993-95  
Martin Skoula, 2000-04  
Mike Vernace, 2008-09  
Craig Anderson, 2009-11  
Tyson Barrie, 2011-13  
Andrew Bodnarchuk, 2015-16

## 42

Bruce Major, 1990-91  
Jon Klemm, 1992-94  
Chris Stewart, 2008-09  
Ray Macias, 2010-11  
Brad Malone, 2011-14  
Samuel Henley, 2016-17

## 43

Bryan Fogarty, 1989-92  
Len Esau, 1992-93  
Dan Smith, 1998-2000  
Jaroslav Obsut, 2001-02  
Mikhail Kuleshov, 2003-04  
T.J. Galiardi, 2008-09  
Justin Mercier, 2009-10  
Cameron Gaunce, 2010-11  
Michael Sgarbossa, 2012-13  
2014-15

## 44

Ken Quinney, 1986-88  
Mario Marois, 1988-90  
John Kordic, 1991-92  
Gino Cavallini, 1992-93  
Aron Miller, 1993-94  
Serge Aubin, 1998-99  
Sami Helenius, 1999-2000  
Rob Shearer, 2000-01  
Nolan Pratt, 2000-01  
Bates Battaglia, 2003-04  
Jordan Leopold, 2006-09  
Ryan Wilson, 2009-15  
Eric Gelinax, 2015-17

## 45

Mark Vermette, 1990-92  
Mike McKee, 1993-94  
Rick Berry, 2000-01  
Jeff Daw, 2001-02  
Steve Brule, 2002-03  
Chris Durno, 2008-10  
Dennis Everberg, 2014-16  
Mark Barberio, 2016-17

## 46

Curtis Leschyshyn, 1988-89  
Niklas Andersson, 1992-93  
Yuri Babenko, 2000-01  
Stefan Elliott, 2011-15  
Brandon Gormley, 2015-16  
A.J. Greer, 2016-17

## 47

Claude Lapointe, 1990-95  
Ray Macias, 2008-09  
Evan Brophay, 2011-12

## 48

Max Middelendorf, 1987-90  
Scott Young, 1992-97  
Kyle Cumiskey, 2006-09  
Matt Hunwick, 2010-11  
Daniel Briere, 2014-15

## 49

Kip Miller, 1991-92  
Serge Aubin, 1999-2000

## 50

Dan Lambert, 1990-92  
Brian Willste, 2000-2003  
Derek Peltier, 2008-09

## 51

Andrei Kovalenko, 1992-95  
Fedor Tyutin, 2016-17

## 52-RETIRED

Adam Foote, 1991-2004,  
2008-11

## 53

Jamie Baker, 1989-90  
Bill Lindsay, 1992-93  
Derek Morris, 2002-04  
Brett McLean, 2005-07  
Matt Hendricks, 2008-09

## 54

Ed Ward, 1993-94  
David Jones, 2007-13  
Anton Lindholm, 2016-17

## 55

Rene Corbet, 1993-94  
Garth Butcher, 1993-94  
Anders Myrvold, 1995-96  
Martin Skoula, 1999-2000  
Cody McLeod, 2007-17

## 57

George Parros, 2006-07  
Gabriel Bourque, 2016-17

## 58

Mario Doyon, 1990-91  
Patrick Bordeleau, 2012-15

## 59

Dave Karpa, 1992-95  
Brian White, 1998-99  
Philippe Dupuis, 2008-09  
Brandon Yip, 2009-10

## 60

Andy Rymsha, 1991-92  
Don Barber, 1991-92  
Travis Brigley, 2003-04  
Jose Theodore, 2005-08

## 61

Andre Benoit, 2013-14

## 62

Paul Stastny, 2006-07  
Wes O'Neill, 2008-09  
Chris Wagner, 2015-16

## 63

Joel Prpic, 2000-01

## 65

Tim Hunter, 1992-93

## 71

Patrice Brisebois, 2005-07  
Borna Rendulic, 2014-16

## 73

Alain Cote, 1993-94

## 75

Walt Poddubny, 1988-89

## 77-RETIRED

Raymond Bourque, 2000-01

## 81

Tomas Vincour, 2014-15

## 83

Matt Nieto, 2016-17

## 87

Pierre Turgeon, 2005-07

## 88

Joe Sakic, 1988-89  
Owen Nolan, 1990-91  
Peter Mueller, 2009-12

## 89

Mikkel Boedker, 2015-16

## 90

Ryan O'Reilly, 2012-15

## 92

Gabriel Landeskog, 2011-17

## 94

Ryan Smyth, 2007-09

## 96

Mikko Rantanen, 2015-17

## 97

Per Ledin, 2008-09

# AMATEUR DRAFT PICKS

RD	PLAYER	CHOICE	TEAM	RD	PLAYER	CHOICE	TEAM
<b>1979</b>				<b>1985</b>			
1.	Michel Goulet, LW	20	Birmingham (WHA)	1.	David Latta, LW	15	Kitchener (OHL)
2.	Dale Hunter, C	41	Sudbury (OHL)	2.	Jason Lafreniere, C	36	Hamilton (OHL)
3.	Lee Norwood, D	62	Oshawa (OHL)	3.	Max Middendorf, RW	57	Sudbury (OHL)
4.	Anton Stastny, LW	83	Slovan Bratislava (Czech.)	4.	Peter Massey, LW	65	New Hampton (USHS)
5.	Pierre Lacroix, D	104	Trois Rivières (QMJHL)	4.	Dave Espe, D	78	White Bear Lake (USHS)
6.	Scott McGeown, D	125	Toronto (OHL)	5.	Bruce Major, C	99	Richmond Jr. A
<b>1980</b>				5.	Andy Akervik, C	120	Eau Claire Memorial (USHS)
2.	Normand Rochefort, D	24	Quebec (QMJHL)	7.	Mike Oliverio, C	141	Sault Ste-Marie (OHL)
4.	Jay Miller, LW	66	Univ. of New Hamp. (H.E.)	8.	Mario Brunetta, G	162	Quebec (QMJHL)
5.	Basil McRae, LW	87	London (OHL)	9.	Brit Peer, RW	183	Sault Ste-Marie (OHL)
6.	Mark Kumpel, RW	108	Univ. of Mass Lowell (H.E.)	10.	Tom Sasso, C	204	Babson College (IND.)
7.	Gaston Therien, D	129	Quebec (QMJHL)	11.	Gary Murphy, D	225	Arlington (USHS)
8.	Michel Bolduc, D	150	Chicoutimi (QMJHL)	12.	Jean Bois, LW	246	Trois Rivières (QMJHL)
9.	Christian Tanguay, RW	171	Trois Rivières (QMJHL)	<b>1986</b>			
10.	William Robinson, D	192	Boxborough - Mass. (USHS)	1.	Ken McRae, C	18	Sudbury (OHL)
<b>1981</b>				2.	Jean-Marc Routhier, RW	39	Hull (QMJHL)
1.	Randy Moller, D	11	Lethbridge (WHL)	2.	Stephane Guerard, D	41	Shawinigan (QMJHL)
3.	Jean-Marc Gaulin, RW	53	Sorel (QMJHL)	8.	Ron Tugnut, G	81	Peterborough (OHL)
4.	Clint Malarчук, G	74	Portland (WHL)	5.	Gerald Bzdel, D	102	Regina (WHL)
5.	Ed Lee, RW	95	Princeton Univ. (ECAC)	6.	Scott White, D	117	Mich. Tech Univ. (WCHA)
6.	Mike Eagles, C	116	Kitchener (OHL)	6.	Morgan Samuelsson, F	123	Boden (SWEDEN)
8.	Andre Cote, RW	158	Quebec (QMJHL)	7.	Mark Vermette, RW	134	Lake Superior State (CCHA)
9.	Marc Brisebois, RW	179	Sorel (QMJHL)	7.	Jean-Francois Nault, C	144	Granby (QMJHL)
10.	Karri Takko, G	200	Assat (Finland)	8.	Keith Miller, LW	165	Guelph (OHL)
<b>1982</b>				9.	Pierre Millier, D	186	Chicoutimi (QMJHL)
1.	David Shaw, D	13	Kitchener (OHL)	10.	Chris Lappin, D	207	Canterbury (USHS)
2.	Paul Gillis, C	34	Niagara Falls (OHL)	11.	Martin Latreille, D	228	Laval Titans (QMJHL)
3.	Mario Gosselin, G	55	Shawinigan (QMJHL)	12.	Sean Boudreau, F	249	Mount St. Charles (USHS)
4.	Jiri Lala, RW	76	Dukla Jihlava (Czech.)	<b>1987</b>			
5.	Phil Stanger, LW	97	Seattle (WHL)	1.	Bryan Fogarty, D	9	Kingston (OHL)
7.	Daniel Poudrier, D	131	Shawinigan (QMJHL)	1.	Joe Sakic, C	15	Swift Current (WHL)
9.	Mike Hough, LW	181	Kitchener (OHL)	3.	Jim Sprott, D	51	London (OHL)
10.	Vincent Luka, LW	202	Dukla Jihlava (Czech.)	4.	Kip Miller, C	72	Michigan State U (CCHA)
11.	Andre Martin, D	223	Montreal (QMJHL)	5.	Rob Mendel, D	93	Univ. of Wisconsin (WCHA)
12.	Jozef Lukac, C	244	Kosice (Czech.)	6.	Garth Snow, G	114	Mount St. Charles (USHS)
12.	Jan Jasko, LW	248	Slovan Bratislava (Czech.)	7.	Tim Hanus, LW	135	Minnetonka (USHS)
<b>1983</b>				8.	Jake Enebak, LW	156	Northfield Prep (USHS)
2.	Yves Heroux, RW	32	Chicoutimi (QMJHL)	9.	Jaroslav Sevcik, LW	177	Zetor Brno (Czech.)
3.	Bruce Bell, D	53	Windsor (OHL)	9.	Ladislav Tressl, C	183	Zetor Brno (Czech.)
3.	Iiro Jarvi, RW	55	IFK Helsinki (Finland)	10.	Darren Nauss, RW	198	North Battleford (Canada H.S.)
5.	Luc Guenette, G	95	Quebec (QMJHL)	11.	Mike Williams, G	219	Ferris State Univ. (CCHA)
6.	Brad Walcott, D	116	Kingston (OHL)	<b>1988</b>			
7.	Craig Mack, D	137	East Grand Forks (USHS)	1.	Curtis Leschyshyn, D	3	Saskatoon (WHL)
8.	Tommy Albelin, D	158	Djurgardens (Sweden)	1.	Daniel Dore, RW	5	Drummondville (QMJHL)
9.	Wayne Groulx, C	179	Sault Ste-Marie (OHL)	2.	Stephane Fiset, G	24	Victoriaville (QMJHL)
10.	Scott Shaunessy, D	200	St. John's Prep (USHS)	3.	Petri Aaltonen, C	45	IFK Helsinki (Finland)
12.	Bo Berglund, RW	242	Djurgardens (Sweden)	4.	Darin Kimble, RW	66	Prince Albert (WHL)
12.	Jindrich Kokrment, C	249	Czechoslovakia NAT'l Team	5.	Stephane Venne, D	87	Univ. of Vermont (ECAC)
<b>1984</b>				6.	Ed Ward, RW	108	Northern Mich. Univ. (WCHA)
1.	Trevor Stienburg, RW	15	Guelph (OHL)	7.	Valeri Kamensky, LW	129	CSKA Moscow (Russia)
2.	Jeff Brown, D	36	Sudbury (OHL)	8.	Sakari Lindfors, G	150	IFK Helsinki (Finland)
3.	Steven Finn, D	57	Laval (QMJHL)	9.	Dan Wiebe, LW	171	Univ. of Alberta (CIAU)
4.	Terry Perkins, RW	78	Portland (WHL)	11.	Alexei Gusarov, D	213	CSKA Moscow (Russia)
6.	Darren Cota, RW	120	Kelowna (WHL)	12.	Claude Lapointe, C	234	Laval (QMJHL)
7.	Henrik Cedergren, RW	141	Brynäs (Sweden)	<b>1989</b>			
8.	Jyrki Maki, D	162	St. Paul Simley (USHS)	1.	Mats Sundin, RW	1	Nacka (Sweden)
9.	Guy Ouellette, C	183	Quebec (QMJHL)	2.	Adam Foote, D	22	Sault Ste-Marie (OHL)
10.	Ken Quinney, RW	203	Calgary (WHL)	3.	Stephane Morin, C	43	Chicoutimi (QMJHL)
12.	Peter Loob, D	244	Sodertälje (Sweden)	3.	John Tanner, G	54	Peterborough (OHL)
				4.	Niklas Andersson, LW	68	Frolunda (Sweden)
				4.	Eric Dubois, D	76	Laval (QMJHL)
				5.	Kevin Kaiser, LW	85	Univ. of Minn. Duluth (WCHA)
				6.	Dan Lambert, D	106	Swift Current (WHL)
				7.	Sergei Mylnikov, G	127	Traktor Chel. (Russia)
				8.	Paul Krake, G	148	Univ. of Alaska-Anch. (WCHA)
				9.	Viacheslav Bykov, C	169	CSKA Moscow (Russia)
				10.	Andrei Khomutov, RW	190	CSKA Moscow (Russia)
				11.	Byron Witkowski, LW	211	Nipawin Tier II, Jr. A
				12.	Noel Rahn, C	232	Edina (USHS)

# AMATEUR DRAFT PICKS

RD	PLAYER	CHOICE	TEAM	RD	PLAYER	CHOICE	TEAM
<b>1990</b>				<b>1993</b>			
1.	Owen Nolan, RW	1	Cornwall (OHL)	1.	Jocelyn Thibault, G	10	Sherbrooke (QMJHL)
2.	Ryan Hughes, C	22	Cornell University (ECAC)	1.	Adam Deadmarsh, C	14	Portland (WHL)
3.	Bradley Zavisha, LW	43	Seattle (WHL)	2.	Ashley Buckberger, RW	49	Swift Current (WHL)
6.	Jeff Parrott, D	106	Minnesota-Duluth (WCHA)	3.	William Pierce, C	75	Lawrence Academy (USHS)
7.	Dwayne Norris, RW	127	Michigan State (CCHA)	4.	Ryan Tocher, D	101	Niagara Falls (OHL)
8.	Andrei Kovalenko, RW	148	CSKA Moscow (Russia)	5.	Anders Myrvold, D	127	Farjestad Karlstad (Sweden)
8.	Alexander Karpovtsev, D	158	Dynamo Moscow (Russia)	6.	Nicholas Checco, C	137	Bloom. Jefferson (USHS)
9.	Pat Mazzoli, G	169	Humboldt Tier II, Jr. A	6.	Christian Matte, RW	153	Granby (QMJHL)
10.	Scott Davis, D	190	Univ. of Manitoba (CIAJ)	7.	David Ling, RW	179	Kingston (OHL)
11.	Mika Stromberg, D	211	Jokerit (Finland)	8.	Petr Franek, G	205	Litvinov (Czech)
12.	Wade Klippenstein, LW	232	Alaska-Fairbanks (CCHA)	9.	Vincent Auger, C	231	Hawkesbury, Jr. A
<b>1991</b>				10.	Mark Pivetz, D	257	Saskatoon, Jr. A
1.	Eric Lindros, C	1	Oshawa (OHL)	11.	John Hillman, C	283	St. Paul, Jr. A
2.	Rene Corbet, LW	24	Drummondville (QMJHL)	<b>1994</b>			
3.	Richard Brennan, D	46	Tabor Academy (USHS)	1.	Wade Belak, D	12	Saskatoon (WHL)
4.	Dave Karpa, D	68	Ferris State (CCHA)	1.	Jeffrey Kealty, D	22	Catholic Memorial (USHS)
5.	Patrick Labrecque, G	90	St-Jean (QMJHL)	2.	Josef Marha, C	35	Dukla Jihlava (Czech)
5.	Bill Lindsay, LW	103	Tri-City (WHL)	3.	Sebastien Bety, D	61	Drummondville (QMJHL)
7.	Mikael Johansson, C	134	Djurgardens (Sweden)	3.	Chris Drury, C	72	Fairfield Prep (USHS)
8.	Janne Laukkanen, D	156	Reipas (Finland)	4.	Milan Hejduk, RW	87	Pardubice (Czech)
8.	Aaron Asp, C	157	Ferris State (CCHA)	5.	Tony Tuzzolino, RW	113	Michigan State (CCHA)
9.	Adam Bartell, D	178	Niagara, Jr. A	6.	Nicholas Windsor, D	139	Cornwall, Tier II
9.	Brent Brekke, D	188	Western Michigan (CCHA)	7.	Calvin Elfring, D	165	Powell River, Tier II
10.	Paul Koch, D	200	Omaha (USHL)	8.	Jay Bertsch, RW	191	Spokane (WHL)
11.	Doug Friedman, LW	222	Boston University (H.E.)	9.	Tim Thomas, G	217	Univ. of Vermont (ECAC)
12.	Eric Meloche, RW	244	Drummondville (QMJHL)	10.	Chris Pittman, LW	243	Kitchener (OHL)
<b>1992</b>				11.	Steven Low, D	285	Sherbrooke (QMJHL)
1.	Todd Warriner, LW	4	Windsor (OHL)	<b>1995</b>			
2.	Paul Brousseau, RW	28	Hull (QMJHL)	1.	Marc Denis, G	25	Chicoutimi (QMJHL)
2.	Tuomas Gronman, D	29	Tacoma (WHL)	2.	Nic Beaudoin, LW	51	Detroit (OHL)
3.	Emmanuel Fernandez, G	52	Laval (QMJHL)	3.	John Tripp, RW	77	Oshawa (OHL)
4.	Ian McIntyre, C	76	Beaumont (QMJHL)	4.	Tomi Kallio, LW	81	Kiekko-67 (Finland)
5.	Charlie Wasley, D	100	St. Paul, Jr. A	5.	Brent Johnson, G	129	Owen Sound (OHL)
6.	Paxton Schulte, LW	124	Spokane (WHL)	6.	John Cirjak, RW	155	Spokane (WHL)
7.	Martin Lepage, D	148	Hull (QMJHL)	7.	Dan Smith, D	181	Univ. of British Columbia (CIAJ)
8.	Mike Jickling, C	172	Spokane (WHL)	8.	Tomi Hirvonen, C	207	Ilves Tampere (Finland)
9.	Steve Passmore, G	196	Victoria (WHL)	9.	Chris George, RW	228	Sarnia (OHL)
10.	Anson Carter, C	220	Wexford, Jr. A				
11.	Aaron Ellis, G	244	Culver Military Acad. (USHS)				

# AMATEUR DRAFT PICKS

RD	PLAYER	CHOICE	TEAM	RD	PLAYER	CHOICE	TEAM
<b>1996</b>				<b>2001</b>			
1.	Peter Ratchuk, D	25	Shattuck St. Mary's (USHS)	2.	Peter Budaj, G	63	Toronto St. Michael's (OHL)
2.	Yuri Babenko, C	51	Krylja Sovetov (Russia)	3.	Danny Bois, RW	97	London (OHL)
3.	Mark Parrish, LW	79	St. Cloud State Univ. (WCHA)	4.	Colt King, LW	130	Guelph (OHL)
4.	Ben Storey, D	98	Harvard Univ. (ECAC)	5.	Frantisek Skladany, LW	143	Boston Univ. (H-East)
4.	Randy Petruk, G	107	Kamloops (WHL)	5.	Cody McCormick, C/W	144	Belleville (OHL)
5.	Luke Curtin, LW	134	Kelowna (WHL)	5.	Mikko Vitanen, D	149	Ahmat (Fin. D.1)
6.	Brian Willisie, RW	146	Guelph (OHL)	5.	Pierre-Luc Emond, C	165	Drummondville (QMJHL)
6.	Kai Fischer, G	160	Dusseldorf (Germany)	6.	Scott Horvath, RW	184	Mass-Amherst (H-East)
7.	Dan Hinote, RW	167	Army (IND.)	6.	Charlie Stevens, C/RW	196	Guelph (OHL)
7.	Samuel Pahlsson, C	176	MoDo (Sweden)	7.	Marek Svatos, RW	227	Kootenay (WHL)
7.	Roman Pylner, C	188	Litvinov (Czech)	<b>2002</b>			
8.	Matthew Scorsune, D	214	Hotchkiss (USHS)	1.	Jonas Johansson, W	28	HV71 (Sweden)
9.	Justin Clark, RW	240	Univ. of Mich. (CCHA)	2.	Johnny Boychuk, D	61	Calgary (WHL)
<b>1997</b>				3.	Eric Lundberg, D	94	Providence College (H-East)
1.	Kevin Grimes, D	26	Kingston (OHL)	4.	Mikko Kalteva, D	107	Jokerit Jr. (Finland)
2.	Graham Belak, D	53	Edmonton (WHL)	4.	Tom Gilbert, D	129	Chicago (USHL)
3.	Rick Berry, D	55	Seattle (WHL)	5.	Tyler Weiman, G	164	Tri-City (WHL)
3.	Ville Nieminen, RW	78	Tappara Tampere (Finland)	6.	Taylor Christie, D	195	Bowling Green (CCHA)
4.	Brad Larsen, LW	87	Swift Current (WHL)	7.	Ryan Steeves, C/W	227	Yale University (ECAC)
5.	Aaron Miskovich, RW	133	Green Bay (USHL)	8.	Sergei Shemetov, W	258	Yaroslavl (Russia)
6.	David Aebischer, G	161	Fribourg (Switzerland)	9.	Sean Collins, LW	289	Univ. of New Hamp (H-East)
8.	Doug Schmidt, D	217	Waterloo (USHL)	<b>2003</b>			
9.	Kyle Kidney, LW	243	Salisbury (USHS)	2.	David Liffitt, D	63	Plymouth (OHL)
9.	Stephen Lafleur, D	245	Belleville (OHL)	4.	David Svagrovsky, RW	131	Seattle (WHL)
<b>1998</b>				5.	Mark McCutcheon, C	146	New England (EJHL)
1.	Alex Tanguay, C	12	Halifax (QMJHL)	5.	Brad Richardson, C	163	Owen Sound (OHL)
1.	Martin Skoula, D	17	Barrie (OHL)	7.	Linus Videll, LW	204	Sodertalje Jr. (SWEDEN)
1.	Robyn Regehr, D	19	Kamloops (WHL)	7.	Brett Hemingway, LW	225	Coquitlam (BCHL)
1.	Scott Parker, RW	20	Kelowna (WHL)	8.	Darryl Yacboski, D	257	Regina (WHL)
2.	Ramzi Abid, LW	28	Chicoutimi (QMJHL)	9.	David Jones, RW	288	Coquitlam (BCHL)
2.	Phillippe Sauve, G	38	Rimouski (QMJHL)	<b>2004</b>			
2.	Steve Moore, C	53	Harvard (ECAC)	1.	Wojtek Wolski, LW	21	Brampton (OHL)
3.	Evgeny Lazarev, LW	79	Kitchener Jr. B. (OJHL)	2.	Victor Oreskovich, RW	55	Green Bay (USHL)
5.	K.C. Timmons, LW	141	Tri City (WHL)	3.	Denis Parshin, RW	72	CSKA 2 (Russia)
6.	Alexander Ryazantsev, D	167	Victoriaville (QMJHL)	5.	R. Dement-Williaume, D	154	Frolunda Jr. (Sweden)
<b>1999</b>				6.	Derek Peltier, D	184	Cedar Rapids (USHL)
1.	Mikhail Kuleshov, LW	25	Cherapovets (Russia)	7.	Ian Keserich, G	215	Cleveland (NAHL)
2.	Martin Grenier, D	45	Quebec (QMJHL)	8.	Brandon Yip, RW	239	Coquitlam (BCHL)
3.	Branko Radivojevic, RW	93	Belleville (OHL)	8.	J.D. Corbin, LW	249	Univ. of Denver (WCHA)
4.	Sanny Lindstrom, D	112	Huddinge (Sweden)	9.	Stephen McClellan, D	281	Catholic Memorial (USHS)
4.	Kristian Kovac, RW	122	Kosice (Slovakia)	<b>2005</b>			
5.	William Magnuson, D	142	Lake Superior (CCHA)	2.	Ryan Stoa, C	34	U.S. Nat'l U-18 (USA)
5.	Jordan Krestanovich, LW	152	Calgary (WHL)	2.	Paul Stastny, C	44	Univ. of Denver (WCHA)
6.	Anders Lovdahl, C	158	HV 71 (Sweden)	2.	Tom Fritsche, LW	47	Ohio State Univ. (CCHA)
6.	Riku Hahl, C	183	Hameenlinna (Finland)	2.	Chris Durand, C	52	Seattle (WHL)
7.	Radim Vrbata, RW	212	Hull (QMJHL)	3.	T.J. Hensick, C	88	Univ. of Michigan (CCHA)
8.	Jeff Finger, D	240	Green Bay (USHL)	4.	Ray Macias, D	124	Kamloops (WHL)
<b>2000</b>				6.	Jason Lynch, D	166	Spokane (WHL)
1.	Vaclav Nedorost, C	14	Budejovice (Czech)	6.	Justin Mercier, C/W	168	U.S. Nat'l U-18 (USA)
2.	Jared Aulin, C	47	Kamloops (WHL)	7.	Kyle Cumiskey, D	222	Kelowna (WHL)
2.	Sergei Soin, C	50	Krylja Sovetov (Russia)	<b>2006</b>			
2.	Argis Saviels, D	63	Owen Sound (OHL)	1.	Chris Stewart, RW	18	Kingston (OHL)
3.	Kurt Sauer, D	88	Spokane (WHL)	2.	Nigel Williams, D	51	U.S. Nat'l U-18 (USA)
3.	Sergei Klyazmin, LW	92	Tver (Russia)	2.	Codey Burki, C	59	Brandon (WHL)
4.	Brian Fahey, D	119	Wisconsin (WCHA)	3.	Michael Carman, C	81	U.S. Nat'l U-18 (USA)
5.	John-Michael Liles, D	159	Michigan State (CCHA)	4.	Kevin Montgomery, D	110	U.S. Nat'l U-18 (USA)
6.	Chris Bahen, D	189	Clarkson (ECAC)	7.	Billy Sauer, G	201	Univ. of Michigan (CCHA)
7.	Aaron Molnar, G	221	London (OHL)	<b>2007</b>			
8.	Darryl Bootland, RW	252	Toronto St. Michael's (OHL)	1.	Kevin Shattenkirch, D	14	U.S. Nat'l U-18 (USA)
9.	Sean Kotary, C	266	Northwood Prep (USHS)	2.	Colby Cohen, D	45	Lincoln (USHL)
9.	Blake Ward, G	285	Tri-City (WHL)	2.	Trevor Cann, G	49	Peterborough (OHL)
				2.	T.J. Gallardi, LW	55	Dartmouth (ECAC)
				4.	Brad Malone, C	105	Sioux Falls (USHL)
				4.	Kent Patterson, G	113	Cedar Rapids (USHL)
				5.	Paul Carey, C	135	Salisbury CT High (USHS)
				6.	Jens Hellgren, D	155	Frolunda Jr. (Sweden)
				7.	Johan Alcen, W	195	Brynäs (Sweden)

# AMATEUR DRAFT PICKS

RD	PLAYER	CHOICE	TEAM	RD	PLAYER	CHOICE	TEAM
<b>2008</b>				<b>2013</b>			
2.	Cameron Gaunce, D	50	Miss. St. Michael's (OHL)	1.	Nathan MacKinnon, C	1	Halifax (QMJHL)
2.	Peter Delmas, G	61	Lewiston (QMJHL)	2.	Chris Bigras, D	32	Owen Sound (OHL)
4.	Kelsey Tessier, C	110	Quebec (QMJHL)	3.	Spencer Martin, G	63	Mississauga (OHL)
5.	Mark Olver, C	140	Northern Mich. U. (CCHA)	4.	Mason Geertsen, D	93	Vancouver (WHL)
6.	Joel Chouinard, D	167	Victoriaville (QMJHL)	5.	Will Butcher, D	123	U.S. Nat'l U-18 (USA)
6.	Jonas Holos, D	170	Sarpsborg (Norway)	6.	Ben Storm, D	153	Muskegon (USHL)
7.	Nathan Condon, C	200	Wausau (Wisc.) H.S.	7.	Wilhelm Westlund, D	183	Farjestad (Sweden)
<b>2009</b>				<b>2014</b>			
1.	Matt Duchene, C	3	Brampton (OHL)	1.	Conner Bleackley, C	23	Red Deer (WHL)
2.	Ryan O'Reilly, C	33	Erie (OHL)	3.	Kyle Wood, D	84	North Bay (OHL)
2.	Stefan Elliott, D	49	Saskatoon (WHL)	4.	Nicholas Magyar, RW	93	Kitchener (OHL)
3.	Tyson Barrie, D	64	Kelowna (WHL)	4.	Alexis Pepin, LW	114	Gatineau (QMJHL)
5.	Kieran Millan, G	124	Boston Univ. (Hockey East)	5.	Anton Lindholm, D	144	Skelleftea (Sweden)
6.	Brandon Maxwell, G	154	U.S. Nat'l U-18 (USA)	6.	Maximilian Pajpach, G	174	Slovakia U18 (Slovakia)
7.	Gus Young, D	184	Nobles (Mass.) H.S.	7.	Julien Nantel, LW/C	204	Rouyn-Noranda (QMJHL)
<b>2010</b>				<b>2015</b>			
1.	Joey Hishon, C	17	Owen Sound (OHL)	1.	Mikko Rantanen, RW	10	TPS (Finland)
2.	Calvin Pickard, G	49	Seattle (WHL)	2.	A.J. Greer, LW	39	Boston Univ. (Hockey East)
3.	Michael Bournival, LW	71	Shawinigan (QMJHL)	2.	Nicolas Meloche, D	40	Baie-Comeau (QMJHL)
4.	Stephen Silas, D	95	Belleville (OHL)	3.	J.C. Beaudin, C	71	Rouyn-Noranda (QMJHL)
4.	Sarni Aittokallio, G	107	Ilves Jr. (Finland Jr.)	4.	Andrei Mironov, D	101	Dynamo Moscow (Russia)
5.	Troy Rutkowski, D	137	Portland (WHL)	6.	Sergei Boikov, D	161	Drummondville (QMJHL)
5.	Luke Walker, RW	139	Portland (WHL)	7.	Gustav Olhaver, C	191	Rogle Jr. (Sweden)
7.	Luke Moffatt, C	197	U.S. Nat'l U-18 (USA)	<b>2016</b>			
<b>2011</b>				1.	Tyson Jost, C	10	Penticton (BCHL)
1.	Gabriel Landeskog, LW	2	Kitchener (OHL)	2.	Cameron Morrison, LW	40	Youngstown (USHL)
1.	Duncan Siemens, D	11	Saskatoon (WHL)	3.	Josh Anderson, D	71	Prince George (WHL)
4.	Joachim Nermark, C	93	Linkoping Jr. (Sweden)	5.	Adam Werner, G	131	Farjestad Jr. (Sweden)
5.	Garrett Meurs, C	123	Plymouth (OHL)	6.	Nathan Clurman, D	161	Culver Academy (USHS)
6.	Gabriel Beaupre, D	153	Val-d'Or (QMJHL)	7.	Travis Barron, LW	191	Ottawa (OHL)
7.	Dillon Donnelly, D	183	Shawinigan (QMJHL)	<b>2017</b>			
<b>2012</b>				1.	Cale Makar, D	4	Brooks (AJHL)
2.	Mitchell Heard, C	41	Plymouth (OHL)	2.	Conor Timmins, D	32	Sault Ste. Marie (OHL)
3.	Troy Bourke, LW	72	Prince George (WHL)	4.	Nick Henry, RW	94	Regina (WHL)
5.	Michael Clarke, C	132	Windsor (OHL)	4.	Petr Kvaca, G	114	Ceske Budejovice (Czech)
6.	Joseph Blandisi, C/RW	162	Owen Sound (OHL)	5.	Igor Shyryev, C	125	Magnitogorsk (Russia)
7.	Colin Smith, C	192	Kamloops (WHL)	6.	Denis Smirnov, LW	156	Penn State (Big Ten)
				7.	Nick Leiwermann, D	187	Eden Prairie (USHS)



# YEAR-BY-YEAR PLAYER STATISTICS

## 1979-80 QUEBEC NORDIQUES

25-44-11, 61 points, 5th Adams Div.



PLAYER	GP	G	A	PTS	PIM
Real Cloutier	67	42	47	89	12
Marc Tardif	58	33	35	68	30
Michel Goulet	77	22	32	54	48
Robbie Florek	52	18	33	51	28
Richard Leduc	75	21	27	48	49
Ron Chipperfield	(QUE) 12	4	4	8	8
	(EDM) 67	18	19	37	24
	(NHL) 79	22	23	45	32
Dale Hoganson	77	4	36	40	31
Jamie Hislop	80	19	20	39	6
Bob Fitchner	70	11	20	31	59
Pierre Lacroix	76	9	21	30	45
Gerry Hart	71	3	23	26	59
Serge Bernier	32	8	14	22	31
Garry Lariviere	75	2	19	21	56
Paul Baxter	61	7	13	20	145
Pierre Plante	69	4	14	18	68
Alain Cote	41	5	11	16	13
Reggie Thomas	39	9	7	16	6

PLAYER	GP	G	A	PTS	PIM
Jacques Richard	14	3	12	15	4
Wally Weir	73	3	12	15	133
Blair Stewart	30	8	6	14	15
Curt Brackentbury	63	6	8	14	55
John Smrke	30	3	5	8	2
Roland Cloutier	14	2	3	5	2
Barry Legge	31	0	3	3	8
Ron Low	15	0	2	2	0
Paul Stewart	20	2	0	2	74
Louis Sleigher	2	0	1	1	0
Greg Tebbutt	2	0	1	1	4
Gilles Bloddeau	9	0	1	1	25
John C. Stewart	2	0	0	0	2
Terry Johnson	3	0	0	0	0
Terry Martin	3	0	0	0	0
Francois Lacombe	3	0	0	0	2
David Farrish	4	0	0	0	0
Bernie Saunders	4	0	0	0	0
Richard David	10	0	0	0	2

GOALIE	GP	MNS	GA	SO	GAA	W-L-T
Michel Dion	50	2773	171	2	3.70	15-25-6
Ron Low	15	828	51	0	3.70	5-7-2

GOALIE	GP	MNS	GA	SO	GAA	W-L-T
Goran Hogosta	21	1199	83	1	4.15	5-12-3

## 1980-81 QUEBEC NORDIQUES

30-32-18, 78 points, 4th Adams Div.



PLAYER	GP	G	A	PTS	PIM
Peter Stastny	77	39	70	109	37
Jacques Richard	78	52	51	103	39
Anton Stastny	80	39	46	85	12
Robbie Florek	78	24	49	73	46
Michel Goulet	76	32	39	71	45
Dale Hunter	80	19	44	63	226
Marc Tardif	63	23	31	54	35
Jamie Hislop	50	19	22	41	15
Pierre Lacroix	61	5	34	39	54
Real Cloutier	34	15	16	31	18
Alain Cote	51	8	18	26	64
Mario Marois	(QUE) 11	0	7	7	20
	(VAN) 8	4	12	16	112
	(NVR) 9	1	2	3	46
	(NHL) 69	5	21	26	183
David Pichette	46	4	16	20	62
Dale Hoganson	61	3	14	17	32
Garry Lariviere	52	3	13	16	50
Wally Weir	54	6	8	14	77

PLAYER	GP	G	A	PTS	PIM
Andre Dupont	63	5	8	13	93
Richard Leduc	29	3	7	10	61
Normand Rochefort	56	3	7	10	18
Serge Bernier	46	2	8	10	18
John Wensink	53	6	3	9	124
John Paddock	32	2	5	7	25
Kim Clackson	61	0	5	5	204
Daniel Bouchard	(QUE) 29	0	0	0	4
	(CGY) 14	0	4	4	6
	(NHL) 43	0	4	4	10
Lee Norwood	11	1	1	2	9
Bob Fitchner	8	1	0	1	0
Gaston Therrien	14	0	7	7	6
Ron Chipperfield	4	0	1	1	2
Bernie Saunders	6	0	1	1	8
Terry Johnson	13	0	1	1	46
Michel Plasse	33	0	1	1	0
Pierre Aubry	1	0	0	0	0
Gerry Hart	6	0	0	0	10

GOALIE	GP	MNS	GA	SO	GAA	W-L-T
Michel Plasse	33	1933	118	0	3.66	10-14-9
Michel Dion	12	688	61	0	5.32	0-8-3

GOALIE	GP	MNS	GA	SO	GAA	W-L-T
Daniel Bouchard	29	1740	92	2	3.17	19-5-5
Ron Grahame	8	439	40	0	5.47	1-5-1

## 1981-82 QUEBEC NORDIQUES

33-31-16, 82 points, 4th Adams Div.



PLAYER	GP	G	A	PTS	PIM
Peter Stastny	80	46	93	139	91
Real Cloutier	67	37	60	97	34
Marian Stastny	74	35	54	89	27
Michel Goulet	80	42	42	84	48
Anton Stastny	68	26	46	72	16
Dale Hunter	80	22	50	72	272
Wilfrid Paiement	(QUE) 8	7	6	13	18
	(TOR) 69	18	40	58	203
	(NHL) 77	25	46	71	221
Marc Tardif	75	39	31	70	55
Mario Marois	71	11	32	43	161
Jacques Richard	59	15	26	41	77
Miroslav Frycer	49	20	17	37	47
David Pichette	67	7	30	37	152
Alain Cote	79	15	16	31	82
Pat Hickey	7	0	1	1	4
	(TOR) 1	0	0	0	0
	(NVR) 53	15	14	29	32
	(NHL) 61	15	15	30	36
Pierre Lacroix	68	4	23	27	74
Pierre Aubry	62	10	13	23	27
Normand Rochefort	72	4	14	18	115

PLAYER	GP	G	A	PTS	PIM
Andre Dupont	60	4	12	16	100
Jere Gillis	(QUE) 12	2	1	3	0
	(NVR) 26	3	9	12	16
	(NHL) 38	5	10	15	16
Robbie Florek	19	1	8	9	4
Wally Weir	62	3	5	8	173
Basil McRae	20	4	3	7	69
Jean Hamel	40	1	6	7	32
Gaston Therrien	14	0	7	7	6
Dale Hoganson	30	0	6	6	16
Daniel Bouchard	60	0	3	3	36
Richard David	5	1	2	4	4
Terry Johnson	6	0	1	1	5
Michel Plasse	8	0	1	1	0
John Garrett	(QUE) 12	0	0	0	0
	(HFD) 16	0	1	1	2
	(NHL) 28	0	1	1	2
Lee Norwood	2	0	0	0	2
Christian Tanguay	2	0	0	0	0
Michel Bolduc	3	0	0	0	0
Louis Sleigher	8	0	0	0	0

GOALIE	GP	MNS	GA	SO	GAA	W-L-T
Daniel Bouchard	60	3572	230	1	3.86	27-22-11
Michel Plasse	8	388	35	0	5.41	2-3-1

GOALIE	GP	MNS	GA	SO	GAA	W-L-T
John Garrett	12	720	62	0	5.16	4-5-3
Clint Malarchuk	2	120	14	0	7.00	0-1-1

FRANCHISE RECORD BOOK

# YEAR-BY-YEAR PLAYER STATISTICS

## 1982-83 QUEBEC NORDIQUES

34-34-12, 80 points, 4th Adams Div.



PLAYER	GP	G	A	PTS	PIM
Peter Stastny	75	47	77	124	78
Michel Goulet	80	57	48	105	51
Anton Stastny	79	32	60	92	25
Marian Stastny	60	36	43	79	32
Real Cloutier	68	28	39	67	30
Wilfrid Paiement	80	26	38	64	170
Dale Hunter	80	17	46	63	206
Marc Tardif	76	21	31	52	34
Alain Cote	79	12	28	40	45
Louis Sleigher	51	14	10	24	49
David Pichette	53	3	21	24	49
Jacques Richard	35	9	14	23	6
Normand Rochefort	62	6	17	23	40
Pierre Aubry	75	7	9	16	48
Wally Weir	58	5	11	16	135
Andre Dupont	46	3	12	15	69
Pat Price	(QUE) 14	1	2	3	28
	(PIT) 38	1	11	12	104
	(NHL) 52	2	13	15	132
Mario Marois	36	2	12	14	108
Randy Moller	75	2	12	14	145
Michel Bolduc	7	0	0	0	6

GOALIE	GP	MNS	GA	SO	GAA	W-L-T
Daniel Bouchard	50	2947	197	1	4.01	20-21-8
Clint Malarchuk	15	900	71	0	4.73	8-5-2

PLAYER	GP	G	A	PTS	PIM
Blake Wesley	(QUE) 52	4	8	12	84
	(HFD) 22	0	1	1	46
	(NHL) 74	4	9	13	130
Rick Lapointe	43	2	9	11	59
Jean Hamel	51	2	7	9	38
Tim Tockey	12	1	6	7	4
Richard David	16	3	3	6	4
Anders Eldebrink	(QUE) 12	1	2	3	8
	(VAN) 5	1	1	2	0
	(NHL) 17	2	3	5	8
Pierre Lacroix	13	0	5	5	6
Daniel Bouchard	50	0	4	4	8
Basil McRae	22	1	1	2	59
Paul Gillis	7	0	2	2	2
Dennis Sobchuk	2	0	1	1	2
John Garrett	17	1	0	1	2
Jean-Marc Gaulin	1	0	0	0	0
Mike Eagles	2	0	0	0	2
David Shaw	2	0	0	0	0
Terry Johnson	3	0	0	0	2
Gaston Therrien	5	0	0	0	4

GOALIE	GP	MNS	GA	SO	GAA	W-L-T
John Garrett	17	953	64	0	4.03	6-8-2

## 1983-84 QUEBEC NORDIQUES

42-28-10, 94 points, 3rd Adams Div.



PLAYER	GP	G	A	PTS	PIM
Michel Goulet	75	56	66	122	76
Peter Stastny	80	46	73	119	73
Dale Hunter	77	24	55	79	232
Wilfrid Paiement	80	39	37	76	121
Anton Stastny	69	25	37	62	14
Marian Stastny	68	20	32	52	26
Tony McKeegney	75	24	27	51	23
Mario Marois	80	13	36	49	151
Andre Savard	60	20	24	44	38
Alain Cote	77	19	24	43	41
Bo Berglund	75	16	27	43	20
Louis Sleigher	44	15	19	34	32
Andre Dore	(QUE) 25	1	16	17	25
	(STL) 55	3	12	15	58
	(NHL) 80	4	28	32	83
Pat Price	72	3	25	28	188
Jean-Francois Sauve	39	10	17	27	2
Normand Rochefort	75	2	22	24	47

GOALIE	GP	MNS	GA	SO	GAA	W-L-T
Daniel Bouchard	57	3313	178	1	3.22	29-18-8
Mario Gosselin	3	148	3	1	1.21	2-0-0

PLAYER	GP	G	A	PTS	PIM
Randy Moller	74	4	14	18	147
Paul Gillis	57	8	9	17	59
Rick Lapointe	22	2	9	11	12
Blake Wesley	46	2	8	10	75
David Pichette	23	2	7	9	12
John Van Boomeer	18	5	3	8	12
Wally Weir	25	2	3	5	17
Gord Donnelly	37	0	5	5	60
Jimmy Mann	(QUE) 22	1	1	2	42
	(WPG) 16	0	1	1	54
	(NHL) 38	1	2	3	96
Daniel Bouchard	57	0	3	3	19
Pierre Aubry	21	1	1	2	17
Clint Malarchuk	23	0	1	1	9
Jim Dobson	1	0	0	0	0
David Shaw	3	0	0	0	0
Mario Gosselin	3	0	0	0	2
Jean-Marc Gaulin	2	0	0	0	0

GOALIE	GP	MNS	GA	SO	GAA	W-L-T
Clint Malarchuk	22	1215	80	0	3.95	10-9-2
Brian Ford	3	125	13	0	6.34	1-1-0

## 1984-85 QUEBEC NORDIQUES

41-30-9, 91 points, 2nd Adams Div.



PLAYER	GP	G	A	PTS	PIM
Peter Stastny	75	32	68	100	95
Michel Goulet	69	55	40	95	55
Anton Stastny	79	38	42	80	30
Dale Hunter	80	20	52	72	209
Brent Ashton	(QUE) 49	27	24	51	38
	(MIN) 29	4	7	11	15
	(NHL) 78	31	31	62	53
Wilfrid Paiement	68	23	28	51	167
Mario Marois	76	6	37	43	91
Paul Gillis	77	14	28	42	171
Jean-Francois Sauve	64	13	29	42	21
Brad Maxwell	(QUE) 50	7	24	31	119
	(MIN) 18	3	7	10	53
	(NHL) 68	10	31	41	172
Bruce Bell	75	6	31	37	44
Alain Cote	80	13	22	35	31
Randy Moller	79	7	22	29	120
Alain Lemieux	(QUE) 30	11	11	22	12
	(STL) 19	4	2	6	0
	(NHL) 49	15	13	28	12
Pat Price	68	1	26	27	118

GOALIE	GP	MNS	GA	SO	GAA	W-L-T
Mario Gosselin	35	1960	109	1	3.34	19-9-3
Richard Sevigny	20	1104	62	1	3.37	10-6-2

PLAYER	GP	G	A	PTS	PIM
Normand Rochefort	73	3	21	24	74
Tony McKeegney	30	12	9	21	12
Marian Stastny	50	7	14	21	4
Andre Savard	36	9	10	19	8
Mark Kumpel	42	8	7	15	26
Jean-Marc Gaulin	22	3	3	6	8
Luc Dufour	30	3	3	6	27
Bo Berglund	12	4	1	5	6
Jimmy Mann	25	0	4	4	54
Louis Sleigher	8	1	2	3	0
Peter Loob	8	1	2	3	0
Blake Wesley	21	0	2	2	28
Daniel Bouchard	29	0	2	2	2
Wayne Groulx	1	0	0	0	0
Claude Julien	1	0	0	0	0
Ed Lee	2	0	0	0	5
Roger Hagglund	3	0	0	0	0
Yvon Vautour	5	0	0	0	2
David Shaw	14	0	0	0	11
Gord Donnelly	22	0	0	0	33

GOALIE	GP	MNS	GA	SO	GAA	W-L-T
Daniel Bouchard	30	1798	103	0	3.44	12-14-4

# YEAR-BY-YEAR PLAYER STATISTICS

## 1985-86 QUEBEC NORDIQUES

43-31-6, 92 points, 1st Adams Div.



PLAYER	GP	G	A	PTS	PIM
Peter Stastny	76	41	81	122	60
Michel Goulet	75	53	51	104	64
Anton Stastny	74	31	43	74	19
Dale Hunter	80	28	42	70	265
Brent Ashton	77	26	32	58	66
Jean-Francois Sauve	75	16	40	56	20
John Anderson	65	21	28	49	26
Paul Gillis	80	19	24	43	203
Robert Picard	(QUE) 48	7	27	34	36
	(WPG) 20	2	5	7	17
	(NHL) 68	9	32	41	53
Risto Siltanen	(QUE) 13	2	5	7	6
	(HFD) 52	8	22	30	30
	(NHL) 65	10	27	37	36
Alain Cote	78	13	21	34	29
Peter Andersson	(QUE) 12	1	8	9	4
	(WSH) 61	6	16	22	36
	(NHL) 73	7	24	31	40
David Shaw	73	7	19	26	78
Steve Patrick	(QUE) 27	4	13	17	17
	(NYR) 28	4	3	7	37
	(NHL) 55	8	16	24	54
Mike Eagles	73	11	12	23	49
Randy Moller	69	5	18	23	141

PLAYER	GP	G	A	PTS	PIM
Mark Kumpel	47	10	12	22	17
Greg Malone	(QUE) 27	3	5	8	18
	(HFD) 22	6	7	13	24
	(NHL) 49	9	12	21	42
Gilbert Delorme	64	2	18	20	51
Wilfrid Paiement	44	7	12	19	145
Pat Price	54	3	13	16	82
Mario Marois	20	1	12	13	42
Wayne Babych	(QUE) 15	6	5	11	18
	(PIT) 2	0	0	0	0
	(NHL) 17	6	5	11	18
Normand Rochefort	26	5	4	9	30
Daniel Poudrier	13	1	5	6	10
Jeff Brown	8	3	2	5	6
Gord Donnelly	36	2	2	4	85
Mario Gosselin	31	0	3	3	2
Jimmy Mann	35	0	3	3	148
Clint Malarchuk	46	0	2	2	21
Jean-Marc Gaudin	1	1	0	1	0
Trevor Steinburg	2	1	0	1	0
Claude Julien	13	0	1	1	25
Steven Finn	17	0	1	1	28
Dave Latta	1	0	0	0	0
Alain Lemieux	7	0	0	0	8

GOALIE	GP	MNS	GA	SO	GAA	W-L-T
Clint Malarchuk	46	2657	142	4	3.21	26-12-4
Mario Gosselin	31	1726	111	2	3.86	14-14-1

GOALIE	GP	MNS	GA	SO	GAA	W-L-T
Richard Sevigny	11	468	33	0	4.23	3-5-1

## 1986-87 QUEBEC NORDIQUES

31-39-10, 72 points, 4th Adams Div.



PLAYER	GP	G	A	PTS	PIM
Michel Goulet	75	49	47	96	61
Peter Stastny	64	24	53	77	43
John Ogrodnick	(QUE) 32	11	16	27	4
	(DET) 39	12	28	40	6
	(NHL) 71	23	44	67	10
Anton Stastny	77	27	35	62	10
Brent Ashton	46	25	19	44	17
Paul Gillis	76	13	26	39	267
Dale Hunter	46	10	29	39	135
Risto Siltanen	66	10	29	39	32
Alain Cote	80	12	24	36	38
Mike Eagles	73	13	19	32	55
Jeff Brown	44	7	22	29	16
Jason Lafreniere	56	13	15	28	8
Robert Picard	78	8	20	28	71
Doug Sheddin	(QUE) 16	0	2	2	8
	(DET) 33	6	12	18	6
	(NHL) 49	6	14	20	14
David Shaw	(QUE) 75	0	19	19	69
	(DET) 33	9	5	14	149
	(NHL) 36	2	2	4	193
Bill Derlago	(QUE) 69	11	7	18	342
	(WPG) 18	3	5	8	6
	(COL) 30	3	6	9	12
	(COL) 48	6	11	17	18

PLAYER	GP	G	A	PTS	PIM
Lane Lambert	(QUE) 15	5	5	10	18
	(NYR) 18	2	2	4	33
	(NHL) 33	7	8	15	51
Normand Rochefort	70	6	9	15	46
Mike Hough	56	6	8	14	79
Randy Moller	71	5	9	14	144
Ken Quinney	25	2	7	9	16
Mark Kumpel	40	1	8	9	16
Steven Finn	36	2	5	7	40
Pat Price	47	0	6	6	81
Jean Francois Sauve	14	2	3	5	4
Max Middendorf	6	1	4	5	4
Mario Gosselin	30	0	3	3	20
Gilbert Delorme	19	2	0	2	14
Richard Zemlak	21	0	2	2	47
Gord Donnelly	38	0	2	2	143
Clint Malarchuk	54	0	2	2	37
Trevor Steinburg	6	1	0	1	12
Greg Malone	6	0	1	1	0
Yves Heroux	1	0	0	0	0
Scott Shaunessy	3	0	0	0	7
Richard Sevigny	4	0	0	0	14
Daniel Poudrier	6	0	0	0	0

GOALIE	GP	MNS	GA	SO	GAA	W-L-T
Clint Malarchuk	54	3092	175	1	3.40	18-26-9
Richard Sevigny	4	144	11	0	4.58	0-2-0

GOALIE	GP	MNS	GA	SO	GAA	W-L-T
Mario Gosselin	30	1625	86	0	3.18	13-11-1

## 1987-88 QUEBEC NORDIQUES

32-43-5, 69 points, 5th Adams Div.



PLAYER	GP	G	A	PTS	PIM
Peter Stastny	76	46	65	111	69
Michel Goulet	80	48	58	106	56
Anton Stastny	69	27	45	72	14
Alan Haworth	72	23	34	57	112
Jeff Brown	78	16	36	52	64
Gaetan Duchesne	80	24	23	47	83
Lane Lambert	61	13	28	41	98
Jason Lafreniere	40	10	19	29	4
Jeff Jackson	68	9	18	27	103
Terry Carkner	63	3	24	27	159
Tommy Albelin	60	3	23	26	47
Randy Moller	66	3	22	25	169
Alain Cote	76	4	18	22	26
Mike Eagles	76	10	10	20	74
Paul Gillis	80	7	10	17	164
Robert Picard	65	3	13	16	103
Marc Fortier	27	4	10	14	12

PLAYER	GP	G	A	PTS	PIM
Normand Rochefort	46	3	10	13	49
Steven Finn	75	3	7	10	198
Gord Donnelly	63	4	3	7	301
Mike Hough	17	3	2	5	2
Ken Quinney	15	2	2	4	5
Jean-Marc Richard	4	2	1	3	2
Stu Kulak	14	1	1	2	28
Ron Tugnutt	6	0	1	1	0
Trevor Steinburg	8	0	1	1	24
Ken McPhee	1	0	0	0	0
Max Middendorf	1	0	0	0	0
Mike Natyshak	4	0	0	0	0
Daniel Poudrier	6	0	0	0	0
Bobby Dollas	9	0	0	0	2
David Latta	10	0	0	0	0
Mario Brunetta	29	0	0	0	16
Stephane Guerard	30	0	0	0	34

GOALIE	GP	MNS	GA	SO	GAA	W-L-T
Mario Gosselin	54	3002	189	2	3.78	20-28-4
Ron Tugnutt	6	284	16	0	3.38	2-3-0

GOALIE	GP	MNS	GA	SO	GAA	W-L-T
Mario Brunetta	29	1550	96	0	3.72	10-12-1

FRANCHISE RECORD BOOK

# YEAR-BY-YEAR PLAYER STATISTICS

## 1988-89 QUEBEC NORDIQUES

27-46-7, 61 points, 5th Adams Div.



PLAYER	GP	G	A	PTS	PIM	
Peter Stastny	72	35	50	85	117	
Walt Poddubny	72	38	37	75	107	
Jeff Brown	76	21	47	62	62	
Michel Goulet	69	26	38	64	67	
Joe Sakic	70	23	39	62	24	
Iiro Jarvi	75	11	30	41	40	
Paul Gillis	79	15	25	40	163	
Marc Fortier	57	20	19	39	45	
Anton Stastny	55	7	30	37	12	
Gaetan Duchesne	70	8	21	29	56	
Randy Moller	74	7	22	29	136	
Robert Picard	74	7	14	21	61	
Mike Hough	46	9	10	19	39	
Ken McRae	37	6	11	17	68	
Mario Marois	(QUE) 42	2	11	13	101	
	(WPG) 4	1	1	2	17	
	(NHL) 49	3	12	15	118	
Curtis Leschyshyn	71	4	9	7	71	
David Latta	24	4	8	12	4	
<b>GOALIE</b>	<b>GP</b>	<b>MNS</b>	<b>GA</b>	<b>SO</b>	<b>GAA</b>	<b>W-L-T</b>
Mario Gosselin	39	2064	146	0	4.24	11-19-3
Bob Mason	22	1168	92	0	4.73	5-14-1

PLAYER	GP	G	A	PTS	PIM	
Jeff Jackson	33	4	6	10	28	
Alain Cote	55	2	8	10	14	
Trevor Steinburg	55	6	3	9	125	
Steven Finn	77	2	6	8	235	
Tommy Albelin	14	2	4	6	27	
Gord Donnelly	16	4	0	4	46	
Darin Kimble	26	3	1	4	149	
Lane Lambert	13	2	2	4	23	
Jari Gronstrand	25	1	3	4	14	
Mark Vermette	12	0	4	4	7	
Bob Dallas	16	0	3	3	16	
Ron Tugnutt	26	0	3	3	2	
Dean Hopkins	5	0	2	2	4	
Mario Gosselin	39	0	2	2	6	
Greg Smyth	10	0	1	1	70	
Bob Mason	22	0	1	1	2	
Scott Shaunessy	4	0	0	0	16	
Joel Bailiarque	5	0	0	0	4	
Jacques Mailhot	5	0	0	0	33	
<b>GOALIE</b>	<b>GP</b>	<b>MNS</b>	<b>GA</b>	<b>SO</b>	<b>GAA</b>	<b>W-L-T</b>
Ron Tugnutt	26	1367	82	0	3.60	10-10-3
Mario Brunetta	5	226	19	0	5.04	1-3-0

## 1989-90 QUEBEC NORDIQUES

12-61-7, 31 points, 5th Adams Div.



PLAYER	GP	G	A	PTS	PIM	
Joe Sakic	80	29	63	102	27	
Peter Stastny	82	24	38	62	24	
Michel Goulet	57	16	29	45	42	
Michel Petit	63	12	24	36	215	
Guy Lafleur	39	12	22	34	4	
Tony McKegney	(QUE) 48	16	11	27	45	
	(DET) 14	2	1	3	8	
	(NHL) 62	18	12	30	53	
Marc Fortier	(QUE) 22	13	8	21	28	
Tony Hrkac	(STL) 28	5	12	17	8	
	(NHL) 50	9	20	29	10	
Mike Hough	43	13	13	26	84	
Claude Loiselle	72	11	14	25	104	
Paul Gillis	71	8	14	22	234	
Jeff Jackson	65	8	12	20	71	
Iiro Jarvi	41	7	13	20	18	
Joe Cirella	56	4	14	18	67	
Mario Marois	67	3	15	18	104	
Lucien Deblois	70	9	8	17	45	
Jeff Brown	29	6	10	16	18	
Ken McRae	66	7	8	15	191	
Bryan Fogarty	45	4	10	14	31	
Steven Finn	64	3	9	12	208	
Brian Lawton	14	5	6	11	10	
Craig Wolanin	13	0	3	3	10	
<b>GOALIE</b>	<b>GP</b>	<b>MNS</b>	<b>GA</b>	<b>SO</b>	<b>GAA</b>	<b>W-L-T</b>
Ron Tugnutt	35	1978	152	0	4.61	5-24-3
Greg Millen	18	1080	95	0	5.28	3-14-1
Scott Gordon	10	597	53	0	5.33	2-8-0
Sergei Mylnikov	10	568	47	0	4.96	1-7-2

PLAYER	GP	G	A	PTS	PIM	
Everett SaniPASS	(LJLD) 37	1	7	8	47	
	(NHL) 50	1	10	11	57	
	(QUE) 9	3	3	6	8	
	(CHI) 12	2	2	4	17	
	(NHL) 21	5	5	10	25	
Darin Kimble	44	5	5	10	185	
Curtis Leschyshyn	68	2	6	8	44	
Mark Vermette	11	1	5	6	8	
Mario Doyon	9	2	3	6	6	
Daniel Dore	16	2	3	5	59	
Robert Picard	24	0	5	5	28	
Greg C. Adams	7	1	3	4	17	
Stephane Morin	6	0	2	2	2	
Jaroslav Sevcik	13	0	2	2	42	
Brent Severyn	35	0	1	1	2	
Jari Gronstrand	(QUE) 11	0	1	1	25	
Daniel Vincolette	(CHI) 2	0	0	0	4	
	(NHL) 13	0	1	1	29	
Jamie Baker	1	0	0	0	0	
Kevin Kaminski	1	0	0	0	0	
Jean-Marc Richard	1	0	0	0	0	
Max Middendorff	3	0	0	0	0	
Stephane Guerdar	4	0	0	0	0	
Jean-Marc Routhier	8	0	0	0	9	
Greg Smyth	13	0	0	0	57	
<b>GOALIE</b>	<b>GP</b>	<b>MNS</b>	<b>GA</b>	<b>SO</b>	<b>GAA</b>	<b>W-L-T</b>
Stephane Fiset	6	342	34	0	5.96	0-5-1
Mario Brunetta	6	191	13	0	4.08	1-2-0
John Tanner	1	60	3	0	3.00	0-1-0

## 1990-91 QUEBEC NORDIQUES

16-50-14, 46 points, 5th Adams Div.



PLAYER	GP	G	A	PTS	PIM	
Joe Sakic	80	48	61	109	24	
Mats Sundin	80	23	36	59	58	
Tony Hrkac	70	16	32	48	16	
Stephane Morin	48	13	27	40	28	
Tony McKegney	50	17	16	33	44	
Mike Hough	63	13	20	33	111	
Bryan Fogarty	31	9	22	31	24	
Guy Lafleur	59	12	16	28	2	
Steven Finn	71	6	13	19	228	
Craig Wolanin	80	5	13	18	89	
Scott Pearson	(QUE) 35	11	4	15	84	
	(TOR) 12	0	0	0	20	
	(NHL) 47	11	4	15	104	
Claude Loiselle	59	5	10	15	86	
Shawn Anderson	31	3	5	13	21	
Owen Nolan	59	3	10	13	109	
Alexei Gusarov	36	3	9	12	12	
Joe Cirella	39	2	10	12	59	
Randy Velischek	79	2	7	12	42	
Michel Petit	(QUE) 14	2	5	7	47	
Mike McNeill	(CHI) 23	2	2	4	6	
	(NHL) 47	4	7	11	10	
Paul Gillis	49	3	8	11	91	
Everett SaniPASS	29	5	5	10	41	
<b>GOALIE</b>	<b>GP</b>	<b>MNS</b>	<b>GA</b>	<b>SO</b>	<b>GAA</b>	<b>W-L-T</b>
Ron Tugnutt	56	3144	212	0	4.05	12-29-10
Scott Gordon	13	485	48	0	5.94	0-8-0
Stephane Fiset	3	186	12	0	3.87	0-2-1

PLAYER	GP	G	A	PTS	PIM	
Herb Raglan	(QUE) 15	1	3	4	30	
	(STL) 32	3	3	6	52	
	(NHL) 47	4	6	10	82	
Curtis Leschyshyn	55	3	7	10	49	
Aaron Broten	20	5	4	9	6	
Kip Miller	13	4	3	7	7	
Ken Quinney	19	3	4	7	2	
Mark Vermette	34	3	4	7	10	
Darin Kimble	35	2	5	7	114	
Jeff Jackson	10	3	1	4	4	
Claude Lapointe	13	2	2	4	4	
Lucien Deblois	14	2	2	4	13	
Marc Fortier	14	0	4	4	6	
Jamie Baker	18	2	0	2	8	
Wayne Van Dorp	4	1	0	1	30	
Dan Vincolette	16	0	1	1	38	
Daniel Dore	1	0	0	0	0	
Dave Latta	1	0	0	0	0	
Greg Smyth	1	0	0	0	0	
Dan Lambert	1	0	0	0	0	
Bruce Major	4	0	0	0	0	
Serge Robarge	9	0	0	0	24	
Mario Doyon	12	0	0	0	4	
Ken McRae	12	0	0	0	36	
Tony Twist	24	0	0	0	104	
<b>GOALIE</b>	<b>GP</b>	<b>MNS</b>	<b>GA</b>	<b>SO</b>	<b>GAA</b>	<b>W-L-T</b>
Jacques Cloutier	15	829	61	0	4.41	3-8-2
John Tanner	6	228	16	0	4.21	1-3-1

FRANCHISE RECORD BOOK

# YEAR-BY-YEAR PLAYER STATISTICS

## 1991-92 QUEBEC NORDIQUES

20-48-12, 52 points, 5th Adams Div.



PLAYER	GP	G	A	PTS	PIM
Joe Sakic	69	29	65	94	20
Mats Sundin	80	33	43	76	105
Owen Nolan	75	42	31	73	181
Greg Pastasewski	80	28	17	45	18
Mike Hough	61	16	22	38	77
Mikhail Tatarinov	66	11	27	38	72
Claude Lapointe	78	13	20	33	86
Doug Small	46	10	18	28	47
Gino Cavallini	(QUE) 18	1	7	8	4
	(STL) 48	9	7	16	40
	(NHL) 66	10	14	24	44
Alexei Gusarov	68	5	18	23	22
Valeri Kamensky	23	7	14	21	14
Herb Raglan	62	6	14	20	120
Jamie Bakor	52	7	10	17	32
Curtis Leschyshyn	42	5	12	17	42
Dan Lambert	28	6	9	15	22
Kip Miller	36	5	10	15	12
Bryan Fogarty	20	3	12	15	16
Marc Fortier	39	5	9	14	33
John Tonelli	(QUE) 19	2	4	6	14
	(CHI) 33	1	7	8	37
	(NHL) 52	3	11	14	51
Craig Wolanin	69	2	11	13	80

PLAYER	GP	G	A	PTS	PIM
Steven Finn	65	4	7	11	194
Stephane Morin	30	2	8	10	14
Wayne Van Dorp	24	3	5	8	109
Adam Foote	46	2	5	7	44
Bill Lindsay	23	2	4	6	14
Randy Velischeck	38	2	3	5	22
Mike McNeill	26	1	4	5	8
Scott Pearson	10	1	2	3	14
Martin Rucinsky	(QUE) 4	1	1	2	2
	(EDM) 2	0	0	0	0
	(NHL) 6	1	1	2	2
John Kordic	18	0	2	2	115
Greg Smyth	29	0	2	2	138
Mark Vermette	10	1	0	1	8
Jon Klemm	4	0	1	1	0
Ken McPhee	10	0	1	1	31
Tony Twist	44	0	1	1	164
Don Barber	2	0	0	0	0
Stephane Charbonneau	2	0	0	0	0
David Karpa	4	0	0	0	14
Kevin Kaminsky	5	0	0	0	45
Dave Marcinyshyn	5	0	0	0	26
Andy Rymsha	6	0	0	0	23
Jacques Cloutier	26	0	0	0	6

GOALIE	GP	MNS	GA	SO	GAA	W-L-T
Ron Tugnutt	30	1583	106	1	4.02	6-17-3
Stephane Fiset	23	1133	71	1	3.76	7-10-2

GOALIE	GP	MNS	GA	SO	GAA	W-L-T
Jacques Cloutier	26	1345	88	0	3.93	6-14-3
John Tanner	14	796	46	1	3.47	1-7-4

## 1992-93 QUEBEC NORDIQUES

47-27-10, 104 points, 2nd Adams Div.



PLAYER	GP	G	A	PTS	PIM
Mats Sundin	80	47	67	114	96
Joe Sakic	78	48	57	105	40
Steve Duchesne	82	20	62	82	57
Mike Ricci	77	27	51	78	123
Owen Nolan	73	36	41	77	185
Andrei Kovalenko	81	27	41	68	57
Scott Young	82	30	30	60	20
Martin Rucinsky	77	18	30	48	51
Valeri Kamensky	32	15	22	37	14
Claude Lapointe	74	10	26	36	98
Curtis Leschyshyn	87	9	23	32	61
Mike Hough	77	8	22	30	69
Alexei Gusarov	79	8	22	30	57
Gino Cavallini	67	9	15	24	34
Kerry Huffman	52	4	18	22	54

PLAYER	GP	G	A	PTS	PIM
Adam Foote	81	4	12	16	168
Scott Pearson	41	13	1	14	95
Steven Finn	80	5	9	14	160
Bill Lindsay	44	4	9	13	16
Tim Hunter	48	5	3	8	94
Mikhail Tatarinov	28	2	6	8	28
Craig Wolanin	24	1	4	5	49
Chris Simon	16	1	1	2	67
Tony Twist	34	0	2	2	64
Stephane Fiset	37	0	2	2	2
Ron Hextall	54	0	2	2	56
Niklas Andersson	3	0	1	1	2
Leonard Esau	4	0	1	1	2
David Karpa	12	0	3	1	13
Jacques Cloutier	3	0	0	0	0

GOALIE	GP	MNS	GA	SO	GAA	W-L-T
Ron Hextall	54	2988	172	0	3.45	29-16-5
Jacques Cloutier	3	154	10	0	3.90	0-2-1

GOALIE	GP	MNS	GA	SO	GAA	W-L-T
Stephane Fiset	37	1939	110	0	3.40	18-9-4

## 1993-94 QUEBEC NORDIQUES

34-42-8, 76 points, 5th Northeast Div.



PLAYER	GP	G	A	PTS	PIM
Joe Sakic	84	28	64	92	18
Mats Sundin	84	32	53	85	60
Valeri Kamensky	76	28	37	65	42
Mike Ricci	83	30	21	51	113
Scott Young	76	26	25	51	14
Ron Sutter	(QUE) 37	9	13	22	44
	(STL) 36	6	12	18	46
	(NHL) 73	15	25	40	90
Iain Fraser	60	17	20	37	23
Andrei Kovalenko	58	16	17	33	46
Martin Rucinsky	60	9	23	32	58
Bob Bassen	(QUE) 37	11	8	19	55
	(STL) 46	2	7	9	44
	(NHL) 83	13	15	28	99
Claude Lapointe	59	11	17	28	70
Alexei Gusarov	76	5	20	25	38
Curtis Leschyshyn	72	5	17	22	65
Garth Butcher	(QUE) 34	3	9	12	67
	(STL) 43	1	6	7	76
	(NHL) 77	4	15	19	143
David Karpa	60	5	12	17	148
Steven Finn	80	4	13	17	159
Craig Wolanin	63	6	10	16	80
Mike McKee	48	3	12	15	41

PLAYER	GP	G	A	PTS	PIM
Chris Lindberg	37	6	8	14	12
Tommy Sjodin	(QUE) 22	1	9	10	18
	(DAL) 7	0	2	2	4
	(NHL) 29	1	11	12	22
Martin Gelinas	31	6	6	12	8
Brad Werewika	(QUE) 11	0	7	7	8
	(EDM) 15	0	4	4	14
	(NHL) 26	0	11	11	22
Chris Simon	37	4	4	8	132
Adam Foote	45	2	6	8	67
Reggie Savage	17	3	4	7	16
Kerry Huffman	28	0	6	6	28
Paul MacDermid	44	2	3	5	35
Owen Nolan	6	2	2	4	8
Tony Twist	49	0	4	4	101
Stephane Fiset	50	0	3	3	8
Dwayne Norris	4	1	1	2	4
Rene Corbet	6	1	1	2	2
Ed Ward	7	1	0	1	5
Mike Hurlbut	1	0	0	0	0
Aaron Miller	1	0	0	0	0
Paxton Schulte	1	0	0	0	2
Alain Cote	6	0	0	0	4
Jon Klemm	7	0	0	0	4

GOALIE	GP	MNS	GA	SO	GAA	W-L-T
Stephane Fiset	50	2798	158	2	3.39	20-25-4
Jacques Cloutier	14	475	24	0	3.03	3-2-1

GOALIE	GP	MNS	GA	SO	GAA	W-L-T
Jocelyn Thibault	29	1504	83	0	3.31	8-13-3
Garth Snow	5	279	16	0	3.44	3-2-0

# YEAR-BY-YEAR PLAYER STATISTICS

## 1994-95 QUEBEC NORDIQUES

30-13-5, 65 points, 1st Northeast Div.



PLAYER	GP	G	A	PTS	PIM
Joe Sakic	47	19	43	62	30
Peter Forsberg	47	15	35	50	16
Owen Nolan	46	30	19	49	46
Scott Young	48	18	21	39	14
Mike Ricci	48	15	21	36	40
Wendel Clark	37	12	18	30	45
Valeri Kamensky	40	10	20	30	22
Bob Bassen	47	12	15	27	33
Andrei Kovalenko	45	14	10	24	31
Uwe Krupp	44	6	17	23	20
Adam Deadmarsh	48	9	8	17	56
Curtis Leschystyn	44	2	13	15	20
Sylvain Lefebvre	48	2	11	13	17
Claude Lapointe	29	4	8	12	106
Chris Simon	29	3	9	12	106
Martin Rucinsky	20	3	6	9	14

PLAYER	GP	G	A	PTS	PIM
Craig Wolanin	40	3	6	9	40
Adam Foote	35	0	7	7	52
Bill Huard	7	2	2	4	13
(QUE)	26	1	1	2	64
(OTT)	33	3	3	6	77
(NHL)	14	3	1	4	22
Paul MacDermid	13	1	2	3	2
Dwayne Norris	14	1	2	3	6
Alexei Gusarov	8	0	3	3	2
Rene Corbet	9	0	3	3	6
Aaron Miller	11	0	3	3	4
Janne Laukkanen	32	0	3	3	2
Stephane Fiset	40	0	3	3	64
Steven Finn	4	1	0	1	2
Jon Klemm	2	0	0	0	0
David Karpa	18	0	0	0	0
Jocelyn Thibault	2	0	0	0	0

GOALIE	GP	MNS	GA	SO	GAA	W-L-T
Stephane Fiset	32	1879	87	2	2.78	17-10-3
Garth Snow	2	119	11	0	5.55	1-1-0

GOALIE	GP	MNS	GA	SO	GAA	W-L-T
Jocelyn Thibault	18	898	35	1	2.34	12-2-2

## 1995-96 COLORADO AVALANCHE

47-25-10, 104 points, 1st Pacific Div.



PLAYER	GP	G	A	PTS	PIM	
Joe Sakic	82	51	69	120	44	
Peter Forsberg	82	30	86	116	47	
Valeri Kamensky	81	38	47	85	85	
Claude Lemieux	79	39	32	71	117	
Scott Young	81	21	39	60	50	
Sandis Ozolinsh	(COL)	66	13	37	50	50
(SJS)	7	1	3	4	4	
(NHL)	73	14	40	54	54	
Adam Deadmarsh	78	21	27	48	142	
Chris Simon	64	16	18	34	250	
Stephane Yelle	71	13	14	27	30	
Mike Keane	(COL)	55	10	10	20	40
(MTL)	18	0	7	7	6	
(NHL)	73	10	17	27	46	
Craig Wolanin	75	7	20	27	50	
Mike Ricci	62	6	21	27	52	
Troy Murray	63	7	14	21	22	
Alexei Gusarov	65	5	15	20	56	
Curtis Leschystyn	77	4	15	19	73	

PLAYER	GP	G	A	PTS	PIM	
Dave Hannan	(COL)	4	1	0	1	2
(BUF)	57	6	10	16	30	
(NHL)	61	7	10	17	32	
Adam Foote	73	5	11	16	88	
Sylvain Lefebvre	75	5	11	16	49	
Martin Rucinsky	22	4	11	15	14	
Jon Klemm	56	3	12	15	20	
Rene Corbet	33	3	6	9	33	
Warren Rychel	52	6	2	8	147	
Owen Nolan	9	4	4	8	9	
Uwe Krupp	6	0	3	3	4	
Paul Brousseau	8	1	1	2	2	
Landon Wilson	7	1	0	1	6	
Josef Marha	2	0	1	0	0	
Anders Myrvald	4	0	1	1	6	
Stephane Fiset	37	0	1	1	2	
Claude Lapointe	3	0	0	0	0	
Aaron Miller	5	0	0	0	0	
Patrick Roy	39	0	0	0	4	

GOALIE	GP	MNS	GA	SO	GAA	W-L-T
Patrick Roy	39	2305	103	1	2.68	22-15-1
Jocelyn Thibault	10	558	28	0	3.01	3-4-2

GOALIE	GP	MNS	GA	SO	GAA	W-L-T
Stephane Fiset	37	1012	103	1	2.93	22-6-7

## 1996-97 COLORADO AVALANCHE

49-24-9, 107 points, 1st Pacific Div.



PLAYER	GP	G	A	PTS	PIM	
Peter Forsberg	65	28	58	86	73	
Joe Sakic	65	22	52	74	34	
Sandis Ozolinsh	80	23	45	68	88	
Valeri Kamensky	68	28	38	66	38	
Adam Deadmarsh	78	33	27	60	136	
Keith Jones	(COL)	67	23	20	43	105
(WSH)	11	2	3	5	13	
(NHL)	78	25	23	48	118	
Scott Young	72	18	19	37	14	
Eric Lacroix	81	18	18	36	26	
Mike Ricci	63	13	19	32	59	
Claude Lemieux	45	11	17	28	43	
Rene Corbet	76	12	15	27	67	
Mike Keane	81	10	17	27	63	
Stephane Yelle	79	9	17	26	38	
Jon Klemm	80	9	15	24	37	

PLAYER	GP	G	A	PTS	PIM
Uwe Krupp	60	4	17	21	48
Adam Foote	78	2	19	21	135
Aaron Miller	56	5	12	17	15
Alexei Gusarov	58	2	12	14	28
Sylvain Lefebvre	71	2	11	13	30
Brent Severyn	66	1	4	5	193
Curtis Leschystyn	11	0	5	5	6
Yves Sarault	28	2	1	3	6
Landon Wilson	9	1	2	3	23
Christian Matte	5	1	1	2	0
Craig Billington	23	0	2	2	2
Josef Marha	6	0	1	1	0
Patrick Roy	62	0	1	1	15
Richard Brennan	2	0	0	0	0
Wade Belak	5	0	0	0	11
Eric Messier	21	0	0	0	4

GOALIE	GP	MNS	GA	SO	GAA	W-L-T
Patrick Roy	62	3698	143	7	2.32	38-15-7
Marc Denis	1	60	3	0	3.00	0-1-0

GOALIE	GP	MNS	GA	SO	GAA	W-L-T
Craig Billington	23	1200	53	1	2.65	11-8-2

FRANCHISE RECORD BOOK

# YEAR-BY-YEAR PLAYER STATISTICS

## 1997-98 COLORADO AVALANCHE

39-26-17, 95 points, 1st Pacific Div.



PLAYER	GP	G	A	PTS	PIM	
Peter Forsberg	72	25	66	91	94	
Valeri Kamensky	75	26	40	66	60	
Joe Sakic	64	27	36	63	50	
Claude Lemieux	78	26	27	53	115	
Sandis Ozolinsh	66	13	38	51	65	
Adam Deadmarsh	73	22	21	43	125	
Eric Lacroix	82	16	15	31	84	
Uwe Krupp	78	9	22	31	38	
Rene Corbet	68	16	12	28	133	
Stephane Yelle	81	7	15	22	48	
Jari Kurri	70	5	17	22	12	
Tom Fitzgerald	(COL)	11	2	1	3	22
(FLA)	89	10	5	15	57	
(NHL)	80	12	6	18	79	
Shean Donovan	(COL)	47	5	7	12	48
(SJS)	20	3	3	6	22	
(NHL)	67	8	10	18	70	
Adam Foote	77	3	14	17	124	
Eric Messier	62	4	12	16	20	

PLAYER	GP	G	A	PTS	PIM
Jon Klemm	67	6	8	14	30
Alexei Gusarov	72	4	10	14	42
Jeff Odgers	68	5	8	13	213
Warren Rychel	(COL)	8	0	0	23
(ANA)	63	5	6	11	198
(NHL)	71	5	6	11	221
Keith Jones	23	3	7	10	22
Sylvain Lefebvre	81	0	10	10	48
Patrick Roy	11	2	5	7	4
Aaron Miller	55	2	2	4	51
Mike Ricci	6	0	4	4	2
Francois Leroux	50	1	2	3	140
Patrick Roy	65	0	3	3	29
Wade Belak	8	1	1	2	0
Yves Sarault	2	1	0	1	0
Pascal Trepanier	15	0	1	1	18
Brad Larsen	1	0	0	0	0
Christian Matte	5	0	0	0	6

GOALIE	GP	MNS	GA	SO	GAA	W-L-T
Patrick Roy	65	3835	153	4	2.39	31-19-13

GOALIE	GP	MNS	GA	SO	GAA	W-L-T
Craig Billington	23	1162	45	1	2.32	8-7-4

## 1998-99 COLORADO AVALANCHE

44-28-10, 98 pts, 1st Northwest Div.



PLAYER	GP	G	A	PTS	PIM	
Peter Forsberg	78	30	67	97	108	
Joe Sakic	73	41	55	96	299	
Theoren Fleury	(COL)	15	10	14	24	18
(CGY)	60	30	39	69	68	
(NHL)	75	40	53	93	86	
Claude Lemieux	82	27	24	51	102	
Adam Deadmarsh	86	22	27	49	99	
Milan Hejduk	82	14	34	48	26	
Chris Drury	79	20	24	44	62	
Valeri Kamensky	65	14	30	44	28	
Sandis Ozolinsh	39	7	25	32	22	
Rene Corbet	53	8	14	22	58	
Adam Foote	64	5	16	21	92	
Sylvain Lefebvre	76	2	18	20	48	
Shean Donovan	68	7	12	19	37	
Aaron Miller	76	5	13	18	42	
Stephane Yelle	72	8	7	15	40	
Alexei Gusarov	54	3	10	13	24	
Dale Hunter	(COL)	12	2	4	6	17
(WSH)	50	0	5	5	102	
(NHL)	62	2	9	11	119	
Shjon Podein	(COL)	41	2	6	8	24
(PHI)	14	1	0	1	0	
(NHL)	55	3	6	9	24	
Eric Messier	31	4	2	6	14	

PLAYER	GP	G	A	PTS	PIM	
Jeff Odgers	75	2	3	5	259	
Keith Jones	12	2	2	4	20	
Greg de Vries	(COL)	67	1	3	4	60
(NSH)	6	0	0	0	4	
(NHL)	73	1	3	4	64	
Jon Klemm	(COL)	39	1	2	3	31
Cam Russell	(CHI)	35	1	2	3	84
(NHL)	42	1	2	3	94	
Christian Matte	7	1	1	2	0	
Warren Rychel	28	0	2	2	63	
Patrick Roy	61	0	2	2	28	
Ted Crowley	7	0	1	1	2	
Serge Aubin	1	0	0	0	0	
Mike Gaul	1	0	0	0	0	
Brian White	2	0	0	0	0	
Chris Dingman	(COL)	1	0	0	0	7
(CGY)	2	0	0	0	17	
(NHL)	3	0	0	0	24	
Jeff Buchanan	6	0	0	0	6	
Eric Lacroix	7	0	0	0	2	
Dan Smith	12	0	0	0	9	
Wade Belak	22	0	0	0	71	
Craig Billington	21	0	0	0	2	
Scott Parker	27	0	0	0	17	

GOALIE	GP	MNS	GA	SO	GAA	W-L-T
Patrick Roy	61	3648	139	5	2.29	32-19-8
Marc Denis	4	217	9	0	2.49	1-1-1

GOALIE	GP	MNS	GA	SO	GAA	W-L-T
Craig Billington	21	1086	52	0	2.87	11-8-1

## 1999-00 COLORADO AVALANCHE

42-28-11-1, 96 pts, 1st Northwest Div.



PLAYER	GP	G	A	PTS	PIM	
Joe Sakic	60	28	53	81	28	
Milan Hejduk	82	36	36	72	16	
Chris Drury	82	20	47	67	42	
Raymond Bourque	(COL)	14	8	6	14	6
(BOS)	65	10	28	38	20	
(NHL)	79	18	34	52	26	
Sandis Ozolinsh	82	16	36	52	46	
Alex Tangway	76	17	34	51	22	
Peter Forsberg	49	14	37	51	52	
Adam Deadmarsh	71	18	27	45	106	
Dave Andreychuk	(COL)	14	1	2	3	2
(BOS)	63	19	14	33	28	
(NHL)	77	20	16	36	30	
Stephane Yelle	79	8	14	22	28	
Shjon Podein	75	11	8	19	29	
Dave Reid	65	11	7	18	28	
Brian Rolston	50	8	10	18	12	
Adam Foote	59	5	13	18	98	
Martin Skoula	80	3	13	16	20	
Jon Klemm	73	5	7	12	34	

PLAYER	GP	G	A	PTS	PIM	
Chris Dingman	68	8	3	11	132	
Claude Lemieux	13	3	6	9	4	
Eric Messier	61	3	6	9	24	
Greg de Vries	69	2	7	9	73	
Aaron Miller	53	1	7	8	36	
Alexei Gusarov	34	2	2	4	10	
Dan Hinote	27	1	3	4	10	
Serge Aubin	15	2	1	3	6	
Jeff Odgers	62	1	2	3	162	
Patrick Roy	63	0	3	3	10	
Marc Denis	23	0	2	2	6	
Shean Donovan	18	1	0	1	8	
Christian Matte	5	0	1	1	4	
Brian Wiltsie	1	0	0	0	0	
Ville Nieminen	1	0	0	0	0	
Rick Tabaracci	(COL)	2	0	0	0	0
(ATL)	1	0	0	0	0	
(NHL)	3	0	0	0	0	
Dan Smith	3	0	0	0	0	
Sami Helenius	33	0	0	0	46	

GOALIE	GP	MNS	GA	SO	GAA	W-L-T
Patrick Roy	63	3704	141	2	2.28	32-21-8
Rick Tabaracci	2	60	2	0	2.00	1-0-0

GOALIE	GP	MNS	GA	SO	GAA	W-L-T
Marc Denis	23	1203	51	3	2.54	9-8-3

FRANCHISE RECORD BOOK

# YEAR-BY-YEAR PLAYER STATISTICS

## 2000-01 COLORADO AVALANCHE

52-16-10-4, 118 pts, 1st Northwest Div.



PLAYER	GP	G	A	PTS	PIM	PLAYER	GP	G	A	PTS	PIM		
Joe Sakic	82	54	64	118	30	Adam Foote	35	3	12	15	42		
Peter Forsberg	73	27	62	89	54	Stephane Yelle	50	4	10	14	20		
Milan Hejduk	80	41	38	79	36	Aaron Miller	56	4	9	13	29		
Alex Tanguay	82	27	50	77	37	Eric Messier	64	5	7	12	26		
Chris Drury	71	24	41	65	47	Dave Reid	73	1	9	10	21		
Rob Blake	(COL) 13	2	8	10	8	Scott Parker	69	2	3	5	155		
	(LAK) 54	17	32	49	69	Patrick Roy	62	0	5	5	10		
	(NHL) 67	19	40	59	77	Rick Berry	19	0	4	4	38		
Raymond Bourque	80	7	52	59	48	Nolan Pratt	46	1	2	3	40		
Steve Reinprecht	(COL) 21	3	4	7	2	Bryan Muir	(COL) 8	0	0	0	4		
	(LAK) 59	12	17	29	12		(TBL) 10	0	3	3	15		
	(NHL) 80	15	21	36	14		(NHL) 18	0	3	3	19		
Shjon Podein	82	15	17	32	68	Chris Dingman	41	1	1	2	108		
Adam Deadmarsh	39	13	13	26	59	Alexei Gusarov	9	0	1	1	6		
Martin Skoula	82	8	17	25	38	David Aebischer	26	0	1	1	0		
Ville Nieminen	50	14	8	22	38	Rob Shearer	2	0	0	0	0		
Greg de Vries	79	5	12	17	51	Yuri Babenko	3	0	0	0	0		
Dan Hinote	76	5	10	15	51	Joel Prpic	3	0	0	0	2		
Jon Klemm	78	4	11	15	54	Brad Larsen	9	0	0	0	0		
<b>GOALIE</b>	<b>GP</b>	<b>MNS</b>	<b>GA</b>	<b>SO</b>	<b>GAA</b>	<b>W-L-T</b>	<b>GOALIE</b>	<b>GP</b>	<b>MNS</b>	<b>GA</b>	<b>SO</b>	<b>GAA</b>	<b>W-L-T</b>
Patrick Roy	62	3585	132	4	2.21	40-13-7	David Aebischer	26	1393	52	3	2.24	12-7-3

## 2001-02 COLORADO AVALANCHE

45-28-8-1, 99 points, 1st Northwest Div.



PLAYER	GP	G	A	PTS	PIM	PLAYER	GP	G	A	PTS	PIM		
Joe Sakic	82	26	53	79	18	Pascal Trepanier	74	4	9	13	59		
Rob Blake	75	16	40	56	58	Shjon Podein	41	6	6	12	39		
Alex Tanguay	70	13	35	48	36	Dan Hinote	58	6	6	12	39		
Chris Drury	82	21	25	46	38	Brad Larsen	50	2	7	9	47		
Steven Reinprecht	67	19	27	46	18	Riku Hahl	22	2	3	5	14		
Milan Hejduk	62	21	23	44	24	Scott Parker	63	1	4	5	154		
Martin Skoula	82	10	21	31	42	Vaclav Nedrost	25	2	2	4	2		
Radim Vrbata	52	18	12	30	14	Todd Gill	36	0	4	4	25		
Adam Foote	55	5	22	27	55	Patrick Roy	63	0	3	3	26		
Ville Nieminen	53	10	14	24	30	Kelly Fairchild	10	2	0	2	2		
Greg de Vries	82	8	12	20	57	Bryan Muir	22	1	1	2	9		
Mike Keane	(COL) 22	2	5	7	16	Jordan Krestanovich	8	0	2	2	0		
	(STL) 56	4	6	10	22	Phil Sauve	1	0	1	1	0		
	(NHL) 78	6	11	17	38	Jaroslav Obsut	3	0	0	0	0		
Stephane Yelle	73	5	12	17	48	Steve Moore	8	0	0	0	4		
Eric Messier	74	5	10	15	26	David Aebischer	21	0	0	0	0		
Brian Willisie	56	7	7	14	14								
Darius Kasparaitis	(COL) 11	0	0	0	19								
	(PIT) 69	2	12	14	123								
	(NHL) 80	2	12	14	142								
<b>GOALIE</b>	<b>GP</b>	<b>MNS</b>	<b>GA</b>	<b>SO</b>	<b>GAA</b>	<b>W-L-T</b>	<b>GOALIE</b>	<b>GP</b>	<b>MNS</b>	<b>GA</b>	<b>SO</b>	<b>GAA</b>	<b>W-L-T</b>
Patrick Roy	63	3773	122	9	1.94	32-23-8	David Aebischer	21	1184	37	2	1.88	13-6-0

## 2002-03 COLORADO AVALANCHE

42-19-13-8, 105 points, 1st Northwest Div.



PLAYER	GP	G	A	PTS	PIM	PLAYER	GP	G	A	PTS	PIM		
Peter Forsberg	75	29	77	106	70	Mike Keane	65	5	5	10	34		
Milan Hejduk	82	50	48	98	32	Serge Aubin	66	4	6	10	64		
Alex Tanguay	82	26	41	67	36	Vaclav Nedrost	42	4	5	9	20		
Joe Sakic	58	26	32	58	24	Jeff Shantz	74	3	6	9	35		
Steve Reinprecht	77	18	33	51	18	Riku Hahl	42	3	4	7	12		
Derek Morris	75	11	37	48	68	Scott Parker	43	1	3	4	82		
Rob Blake	79	17	28	45	57	Brad Larsen	6	0	3	3	2		
Greg de Vries	82	6	26	32	70	Bryan Muir	32	0	2	2	19		
Adam Foote	78	11	20	31	82	D.J. Smith	34	1	0	1	55		
Radim Vrbata	66	11	19	30	16	Brian Willisie	12	0	1	1	15		
Bates Battaglia	(COL) 13	1	5	6	10	Chris McAllister	(COL) 14	0	1	1	26		
	(CAR) 70	5	14	19	90		(PHI) 19	0	0	0	21		
	(NHL) 83	6	19	25	100		(NHL) 33	0	1	1	47		
Martin Skoula	81	4	21	25	68	Patrick Roy	63	0	0	0	20		
Dean McAmmond	41	10	8	18	10	David Aebischer	22	0	0	0	4		
Eric Messier	72	4	10	14	16	Steve Brule	2	0	0	0	0		
Bryan Marchment	(COL) 14	0	3	3	33	Jeff Paul	2	0	0	0	7		
	(SJS) 67	2	9	11	108	Charlie Stephens	2	0	0	0	0		
	(NHL) 81	2	12	14	141	Steve Moore	4	0	0	0	0		
Dan Hinote	80	6	4	10	49								
<b>GOALIE</b>	<b>GP</b>	<b>MNS</b>	<b>GA</b>	<b>SO</b>	<b>GAA</b>	<b>W-L-T</b>	<b>GOALIE</b>	<b>GP</b>	<b>MNS</b>	<b>GA</b>	<b>SO</b>	<b>GAA</b>	<b>W-L-T</b>
Patrick Roy	63	3769	137	5	2.18	35-15-13	David Aebischer	22	1235	50	1	2.43	7-12-0



# YEAR-BY-YEAR PLAYER STATISTICS

## 2003-04 COLORADO AVALANCHE

40-22-13-7, 100 points, 2nd Northwest Div.



PLAYER	GP	G	A	PTS	PIM
Joe Sakic	81	33	54	87	42
Alex Tanguay	69	25	54	79	42
Milan Hejduk	82	35	40	75	20
Peter Forsberg	39	18	37	55	30
Rob Blake	74	13	33	46	61
Matthew Barnaby	(COL) 13	4	5	9	37
	(NHL) 69	12	20	32	120
Steve Konowalchuk	(NHL) 82	16	25	41	157
	(COL) 76	19	20	39	70
	(WSH) 6	0	1	1	0
	(NHL) 82	19	21	40	70
Paul Kariya	51	11	25	36	22
John-Michael Liles	79	10	24	34	28
Teemu Selanne	78	16	16	32	32
Chris Gratton	(COL) 13	2	1	3	18
	(PHD) 68	11	18	29	93
	(NHL) 81	13	19	32	111
Adam Foote	73	8	22	30	87
Derek Morris	69	6	22	28	47
Martin Skoula	58	2	14	16	30
Karlis Skrastins	82	5	8	13	26
Andrei Nikolishin	49	5	7	12	24
Steve Moore	57	5	7	12	37
Dan Hinote	59	4	7	11	57
Travis Bringle	36	3	4	7	10
Ossi Vaananen	(COL) 12	0	0	0	2
	(PHD) 67	2	4	6	87
	(NHL) 79	2	4	6	89

PLAYER	GP	G	A	PTS	PIM
Kurt Sauer	(COL) 14	0	1	1	19
	(ANA) 55	1	4	5	32
	(NHL) 69	1	5	6	51
Darby Hendrickson	(COL) 20	1	3	4	6
	(MIN) 14	1	0	1	6
	(NHL) 34	2	3	5	12
Cody McCormick	44	2	3	5	73
Bob Boughner	(COL) 11	0	0	0	8
	(CAR) 43	0	5	5	80
	(NHL) 54	0	5	5	88
Peter Worrell	49	3	1	4	179
Brad Larsen	26	2	2	4	11
Jim Cummins	55	1	2	3	147
Marek Svatos	4	2	0	2	0
Brett Clark	12	1	1	2	6
Charlie Stephens	6	0	2	2	4
Bates Battaglia	4	0	1	1	4
Riku Hahl	(COL) 28	0	1	1	12
	(EDM) 45	0	0	0	0
	(NHL) 44	0	1	1	2
David Aebischer	49	0	1	1	2
Dennis Bonvie	62	0	1	1	4
Mikhail Kulestov	3	0	0	0	0
Jordan Krstanovich	14	0	0	0	2
Phil Sauve	17	0	0	0	2
Chris McAllister	34	0	0	0	62

GOALIE	GP	MNS	GA	SO	GAA	W-L-T
David Aebischer	62	3703	129	4	2.09	32-19-9
Phil Sauve	17	986	50	0	3.04	7-7-3

GOALIE	GP	MNS	GA	SO	GAA	W-L-T
Tommy Salo	(COL) 5	304	12	0	2.37	1-3-1
	(EDM) 44	2487	107	3	2.58	17-18-6
	(NHL) 49	2791	119	3	2.56	18-21-7

## 2005-06 COLORADO AVALANCHE

43-30-9, 95 points, 2nd Northwest Div.



PLAYER	GP	G	A	PTS	PIM
Joe Sakic	82	32	55	87	60
Alex Tanguay	71	29	49	78	46
Andrew Brunette	82	24	39	63	48
Milan Hejduk	74	24	34	58	24
Rob Blake	81	14	37	51	94
Marek Svatos	61	32	18	50	60
John-Michael Liles	82	14	35	49	44
Pierre Turgeon	62	16	30	46	32
Ian Laperriere	82	21	24	45	116
Brett McLean	82	9	31	40	51
Patrice Brisbeois	80	10	28	38	55
Brett Clark	80	9	27	36	56
Antti Laaksonen	81	16	18	34	40
Steve Konowalchuk	21	6	9	15	14
Karlis Skrastins	82	3	11	14	65
Dan Hinote	73	5	8	13	48

PLAYER	GP	G	A	PTS	PIM
Brad Richardson	41	3	10	13	12
Cody McCormick	45	4	4	8	29
Bob Boughner	41	1	6	7	54
Brad May	54	3	3	6	82
Wojtek Wolski	9	2	4	6	4
Kurt Sauer	37	1	4	5	24
Ossi Vaananen	53	0	4	4	56
Jim Dowd	(COL) 18	2	1	3	2
	(NHL) 78	5	13	18	40
David Aebischer	(COL) 43	0	3	3	16
	(NHL) 50	0	1	1	3
Vitaly Kolesnik	8	0	1	1	2
Peter Budaj	34	0	1	1	4
Jose Theodore	(COL) 5	0	0	0	0
	(NHL) 43	0	1	1	2
Paul Healey	2	0	0	0	14

GOALIE	GP	MNS	GA	SO	GAA	W-L-T
Peter Budaj	34	1803	86	2	2.86	14-10-6
David Aebischer	(COL) 43	2477	123	3	2.98	25-14-2
	(NHL) 50	2895	149	3	3.09	29-17-2

GOALIE	GP	MNS	GA	SO	GAA	W-L-T
Jose Theodore	(COL) 5	296	15	0	3.04	1-3-1
	(NHL) 43	2410	137	0	3.41	18-18-6
Vitaly Kolesnik	8	370	20	0	3.24	3-3-0

## 2006-07 COLORADO AVALANCHE

44-31-7, 95 points, 4th Northwest Div.



PLAYER	GP	G	A	PTS	PIM
Joe Sakic	82	36	64	100	46
Andrew Brunette	82	27	56	83	36
Paul Stastny	82	28	50	78	42
Milan Hejduk	80	35	35	70	44
Wojtek Wolski	76	22	28	50	14
Tyler Aranson	82	16	33	49	26
John-Michael Liles	71	14	30	44	24
Brett Clark	82	10	29	39	50
Brett McLean	78	15	20	35	36
Marek Svatos	66	15	15	30	46
Ian Laperriere	81	8	21	29	133
Brad Richardson	73	14	8	22	28
Ken Klee	81	3	16	19	68
Mark Rycroft	66	6	6	12	31
Ben Guite	39	3	8	11	16
Patrice Brisbeois	33	1	10	11	22
Karlis Skrastins	68	0	11	11	30

PLAYER	GP	G	A	PTS	PIM
Ossi Vaananen	74	2	6	8	69
Pierre Turgeon	17	4	3	7	10
Kurt Sauer	48	0	6	6	24
Jordan Leopold	15	2	3	5	14
Jeff Finger	22	1	4	5	11
Antti Laaksonen	41	3	1	4	16
Brad May	(COL) 10	0	3	3	8
	(NHL) 24	0	4	4	21
Scott Parker	(NHL) 10	1	1	2	6
	(NHL) 21	1	1	2	28
Kyle Cumiskey	9	1	1	2	2
Peter Budaj	57	0	2	2	0
Cody McCormick	6	0	1	1	6
Jose Theodore	33	0	1	1	6
George Parros	(COL) 2	0	0	0	0
	(NHL) 34	1	0	1	102

GOALIE	GP	MNS	GA	SO	GAA	W-L-T
Peter Budaj	57	3199	143	3	2.68	31-16-6

GOALIE	GP	MNS	GA	SO	GAA	W-L-T
Jose Theodore	33	1748	95	0	3.26	13-15-1

FRANCHISE RECORD BOOK

# YEAR-BY-YEAR PLAYER STATISTICS

## 2007-08 COLORADO AVALANCHE

44-31-7, 95 points, 2nd Northwest Div.



PLAYER	GP	G	A	PTS	PIM
Paul Stastny	66	24	47	71	24
Andrew Brunette	82	19	40	59	14
Milan Hejduk	77	29	25	54	36
Wojtek Wolski	77	18	30	48	14
Joe Sakic	44	13	27	40	20
Marek Svatos	62	26	11	37	32
Ryan Smyth	55	14	23	37	50
John-Michael Liles	81	6	26	32	26
Tyler Arnason	70	10	21	31	16
Jaroslav Hlinka	63	8	20	28	16
Ben Guite	79	11	11	22	47
Brett Clark	57	5	16	21	33
Scott Hannan	82	2	19	21	55
Jeff Finger	72	8	11	19	40
Ian Laperriere	70	4	15	19	140
Peter Forsberg	9	1	13	14	8
Jordan Leopold	43	5	8	13	20
T.J. Hensick	31	6	5	11	2

PLAYER	GP	G	A	PTS	PIM
Cody McLeod	49	4	5	9	120
Ruslan Salei	(COL) 17	3	4	7	23
(NHL) 82	6	24	30	98	
David Jones	27	2	4	6	8
Kurt Sauer	54	1	5	6	41
Brad Richardson	22	2	3	5	8
Kyle Cumiskey	38	0	5	5	16
Cody McCormick	40	2	2	4	50
Karlis Skrastins	(COL) 43	1	3	4	20
Wyatt Smith	25	0	3	3	8
Jose Theodore	53	0	2	2	2
Adam Foote	(COL) 12	0	1	1	12
(NHL) 35	1	15	16	107	
Peter Budaj	75	0	1	1	2
Scott Parker	25	0	0	0	70
Johnny Boychuk	4	0	0	0	0
Tyler Weiman	1	0	0	0	0

GOALIE	GP	MNS	GA	SO	GAA	W-L-T
Jose Theodore	53	3028	123	3	2.44	28-21-3
Peter Budaj	35	1912	82	0	2.57	16-10-4

GOALIE	GP	MNS	GA	SO	GAA	W-L-T
Tyler Weiman	1	16	0	0	0.00	0-0-0

## 2008-09 COLORADO AVALANCHE

32-45-5, 69 points, 5th Northwest Div.



PLAYER	GP	G	A	PTS	PIM
Milan Hejduk	82	27	32	59	16
Ryan Smyth	77	26	33	59	62
Wojtek Wolski	78	14	28	42	28
John-Michael Liles	75	12	27	39	31
Paul Stastny	45	11	25	36	22
Marek Svatos	69	14	20	34	34
Tyler Arnason	71	5	17	22	14
T.J. Hensick	61	4	17	21	14
Ruslan Salei	60	4	17	21	72
Jordan Leopold	(COL) 74	6	14	20	18
Cody McLeod	79	15	5	20	162
Ian Laperriere	74	7	12	19	163
Chris Stewart	53	11	8	19	54
Darcy Tucker	63	8	8	16	67
David Jones	40	8	5	13	8
Brett Clark	76	2	10	12	32
Ben Guite	50	5	7	12	30
Cody McCormick	55	1	11	12	92
Joe Sakic	15	2	10	12	6

PLAYER	GP	G	A	PTS	PIM
Scott Hannan	81	1	9	10	26
Adam Foote	42	1	6	7	30
T.J. Gallardi	11	3	1	4	6
Daniel Tjarnqvist	37	2	2	4	8
Brian Wiltsie	42	1	3	4	14
Ray Macias	6	0	1	1	0
Peter Budaj	56	0	1	1	0
Kyle Cumiskey	6	0	0	0	0
Philippe Dupuis	8	0	0	0	4
Chris Durno	2	0	0	0	0
Matt Hendricks	4	0	0	0	13
Pat Ladin	3	0	0	0	2
Aaron MacKenzie	5	0	0	0	0
Lawrence Nycholat	(COL) 5	0	0	0	0
(NHL) 19	0	1	1	6	
Wes O'Neill	3	0	0	0	4
Derek Peltier	11	0	0	0	2
Michael Vernace	12	0	0	0	8
Andrew Raycroft	31	0	0	0	2

GOALIE	GP	MNS	GA	SO	GAA	W-L-T
Peter Budaj	56	3232	154	2	2.86	20-29-5

GOALIE	GP	MNS	GA	SO	GAA	W-L-T
Andrew Raycroft	31	1722	90	0	3.14	12-16-0

## 2009-10 COLORADO AVALANCHE

43-30-9, 95 points, 2nd Northwest Div.



PLAYER	GP	G	A	PTS	PIM
Paul Stastny	81	20	59	79	50
Chris Stewart	77	28	36	64	73
Matt Duchene	81	24	31	55	16
Wojtek Wolski	(COL) 62	17	30	47	21
Milan Hejduk	56	23	21	44	10
T.J. Gallardi	70	15	24	39	28
John-Michael Liles	59	6	25	31	30
Kyle Quincey	79	6	23	29	76
Ryan O'Reilly	81	8	18	26	18
Darcy Tucker	71	10	14	24	47
Ryan Wilson	61	3	18	21	36
Peter Mueller	(COL) 15	9	11	20	8
(NHL) 69	13	24	37	16	
Kyle Cumiskey	64	3	17	20	28
Brett Clark	61	7	13	20	20
Brandon Yip	32	11	8	19	22
Cody McLeod	74	7	11	18	138
David Jones	23	10	6	16	2
Matt Hendricks	56	9	7	16	74
Scott Hannan	81	2	14	16	40

PLAYER	GP	G	A	PTS	PIM
Marek Svatos	54	7	4	11	35
Adam Foote	67	0	9	9	64
Chris Durno	41	4	4	8	47
Ruslan Salei	14	1	5	6	10
Kevin Porter	(COL) 16	2	1	3	0
(NHL) 20	2	1	3	0	
Ryan Stoa	12	2	1	3	0
T.J. Hensick	7	1	2	3	0
Craig Anderson	71	0	3	3	16
Justin Mercier	9	1	1	2	0
David Koci	43	1	0	1	84
Tom Preissing	4	0	1	1	0
Stephane Yelle	(COL) 11	0	1	1	4
(NHL) 70	4	4	8	32	
Philippe Dupuis	4	0	1	1	2
Peter Budaj	15	0	1	1	0
Wes O'Neill	2	0	0	0	2
Darren Haydar	1	0	0	0	0
Brian Wiltsie	4	0	0	0	0
Derek Peltier	3	0	0	0	0

GOALIE	GP	MNS	GA	SO	GAA	W-L-T
Craig Anderson	71	4235	186	7	2.64	38-25-7

GOALIE	GP	MNS	GA	SO	GAA	W-L-T
Peter Budaj	15	728	32	1	2.64	5-5-2

# YEAR-BY-YEAR PLAYER STATISTICS

## 2010-11 COLORADO AVALANCHE

30-44-8, 68 points, 4th Northwest Div.



PLAYER	GP	G	A	PTS	PIM
Matt Duchene	80	27	40	67	33
Paul Stastny	74	22	35	57	56
Milan Hejduk	48	22	34	56	18
John Michael Liles	76	6	40	46	35
David Jones	77	27	18	45	28
Chris Stewart (COL)	36	13	17	30	38
Ryan O'Reilly	74	13	13	26	16
Daniel Winnik	80	11	15	26	35
Kevin Shattenkirk (COL)	46	7	19	26	20
Kevin Porter	74	14	11	25	27
Brandon Yip	71	12	10	22	54
Tomas Fleischmann (COL)	22	8	13	21	8
(NHL)	54	12	19	31	18
Philippe Dupuis	74	6	11	17	40
Ryan Wilson	67	3	13	16	68
T.J. Gallardi	35	7	8	15	12
Greg Mauldin	29	5	5	10	8
Erik Johnson (COL)	22	3	7	10	19
(NHL)	77	8	21	29	56
Ryan O'Byrne (COL)	64	0	10	10	71
(NHL)	67	0	10	10	75
Matt Hunwick (COL)	51	0	10	10	16
(NHL)	73	1	12	13	25

PLAYER	GP	G	A	PTS	PIM
Mark Oliver	18	2	7	9	18
Cody McLeod	71	5	3	8	189
Kyle Cumiskey	18	1	7	8	10
Adam Foote	47	0	35	8	33
Scott Hannan (COL)	23	0	6	6	6
Jonas Holos	39	0	6	6	10
Ryan Stoa	25	2	2	4	20
Jay McClement (COL)	24	1	3	4	12
(NHL)	80	7	13	20	30
David Van Der Gulik	6	1	2	3	2
Cameron Gaunce	11	1	0	1	16
David Koci	35	1	0	1	80
David Liffiton	4	1	0	1	17
Kyle Quincey	21	0	1	1	18
Peter Budaj	45	0	1	1	6
Craig Anderson (COL)	33	0	1	1	4
Colby Cohen (COL)	3	0	0	0	4
Shawn Belle (COL)	4	0	0	0	2
(NHL)	9	0	0	0	2
Peter Forsberg	2	0	0	0	4
Ray Macias	2	0	0	0	2
Brian Elliott (COL)	12	0	0	0	0
(NHL)	55	0	0	0	0

GOALIE	GP	MNS	GA	SO	GAA	W-L-T
Peter Budaj	45	2439	130	1	3.20	15-21-4
Craig Anderson (COL)	33	1810	99	0	3.28	13-15-3

GOALIE	GP	MNS	GA	SO	GAA	W-L-T
Brian Elliott (COL)	12	690	44	0	3.83	2-8-1
(NHL)	55	2983	166	3	3.34	15-27-9

## 2011-12 COLORADO AVALANCHE

41-35-6, 88 points, 3rd Northwest Div.



PLAYER	GP	G	A	PTS	PIM
Ryan O'Reilly	81	18	37	55	12
Paul Stastny	79	21	32	53	34
Gabriel Landeskog	82	22	30	52	51
David Jones	72	20	17	37	32
Milan Hejduk	81	14	23	37	14
Matt Duchene	58	14	14	28	8
Erik Johnson	73	4	22	26	26
Kyle Quincey (COL)	54	5	18	23	60
Ryan Wilson	59	1	20	21	33
Shane O'Brien	76	3	17	20	105
Jan Hejda	81	5	14	19	24
Daniel Winnik (COL)	63	5	13	18	42
Jay McClement	80	10	7	17	31
Peter Mueller	32	7	9	16	8
T.J. Gallardi (COL)	55	8	6	14	47
Chuck Kobasew	58	7	7	14	51
Jamie McGinn (COL)	17	8	5	13	11
(NHL)	78	20	17	37	37

PLAYER	GP	G	A	PTS	PIM
Stefan Elliott	39	4	9	13	8
Steve Downie (COL)	20	2	11	13	16
(NHL)	75	14	27	41	137
Cody McLeod	75	6	5	11	164
Mark Oliver	24	4	3	7	15
Kevin Porter	35	4	3	7	17
Ryan O'Byrne	74	1	6	7	57
Matt Hunwick	33	3	3	6	8
David Van Der Gulik	25	1	5	6	2
Joakim Lindstrom	16	2	3	5	0
Brad Malone	9	0	2	2	0
Semyon Varlamov	53	0	1	1	2
Tyson Barrie	10	0	0	0	0
Evan Brophy	3	0	0	0	0
Mike Connolly	2	0	0	0	2
Brandon Yip (COL)	10	0	0	0	8
J.S. Giguere	32	0	0	0	2

GOALIE	GP	MNS	GA	SO	GAA	W-L-T
J.S. Giguere	32	1820	69	2	2.27	15-11-3

GOALIE	GP	MNS	GA	SO	GAA	W-L-T
Semyon Varlamov	53	3151	136	4	2.59	26-24-3

## 2012-13 COLORADO AVALANCHE

16-25-7, 39 points, 5th Northwest Div.



PLAYER	GP	G	A	PTS	PIM
P.A. Parenteau	48	18	25	43	38
Matt Duchene	47	17	26	43	12
Paul Stastny	40	9	15	24	14
Jamie McGinn	47	11	11	22	26
John Mitchell	47	10	10	20	18
Ryan O'Reilly	29	6	14	20	4
Gabriel Landeskog	36	9	8	17	22
Tyson Barrie	32	2	11	13	10
Cody McLeod	48	8	4	12	83
Milan Hejduk	29	4	7	11	0
Jan Hejda	46	1	9	10	28
David Jones	33	3	6	9	6
Chuck Kobasew	37	5	4	9	21
Aaron Palushaj	25	2	7	9	8
Matt Hunwick	43	0	6	6	16
Mark Oliver	32	4	2	6	6

PLAYER	GP	G	A	PTS	PIM
Greg Zanon	44	0	6	6	28
Patrick Boredeau	46	2	3	5	70
Stefan Elliott	18	1	3	4	2
Erik Johnson	31	0	4	4	18
Shane O'Brien	28	0	4	4	60
Ryan O'Byrne (COL)	34	1	3	4	54
Ryan Wilson	12	0	3	3	8
Brad Malone	13	1	1	2	16
David Van Der Gulik	9	0	2	2	6
Steve Downie	2	0	1	1	6
Semyon Varlamov	35	0	1	1	0
Tomas Vincour (COL)	2	0	1	1	2
(NHL)	17	2	2	4	4
Sami Aittokallio	1	0	0	0	0
Jean-Sebastien Giguere	18	0	0	0	4
Michael Sgarbossa	6	0	0	0	4

GOALIE	GP	MNS	GA	SO	GAA	W-L-T
J.S. Giguere	18	908	43	0	2.84	5-4-4
Semyon Varlamov	35	1950	98	3	3.02	11-21-3

GOALIE	GP	MNS	GA	SO	GAA	W-L-T
Sami Aittokallio	1	49	2	0	2.45	0-0-0

FRANCHISE RECORD BOOK

# YEAR-BY-YEAR PLAYER STATISTICS

## 2013-14 COLORADO AVALANCHE

52-22-8, 112 points, 1st Central Division



PLAYER	GP	G	A	PTS	PIM
Matt Duchene	71	23	47	70	19
Gabriel Landeskog	81	26	39	65	71
Ryan O'Reilly	80	28	36	64	2
Nathan MacKinnon	82	24	39	63	26
Paul Stastny	71	25	35	60	22
Erik Johnson	80	9	30	39	61
Jamie McGinn	79	19	19	38	30
Tyson Barrie	64	13	25	38	20
PA Parenteau	55	14	19	33	30
John Mitchell	75	11	21	32	36
Andre Benoit	79	7	21	28	26
Nick Holden	54	10	15	25	22
Maxime Talbot	(COL) 70	7	18	25	43
	(NHL) 81	8	19	27	45
Jan Hejda	78	6	11	17	40
Cody McLeod	71	5	8	13	122
Patrick Bordeleau	82	6	5	11	115

PLAYER	GP	G	A	PTS	PIM
Alex Tanguay	16	4	7	11	4
Cory Sarich	54	1	9	10	38
Nate Guenin	68	1	8	9	46
Marc-Andre Cliche	76	1	6	7	17
Steve Downie	(COL) 11	1	6	7	36
Ryan Wilson	28	0	6	6	12
Brad Malone	32	3	2	5	23
Semyon Varlamov	63	0	3	3	2
Stefan Elliott	1	1	0	1	0
Paul Carey	12	0	0	0	0
Matt Hunwick	1	0	0	0	0
Karl Stollery	2	0	0	0	2
David Van Der Gulik	2	0	0	0	0
Sami Aittokallio	1	0	0	0	0
Reto Berra	(COL) 2	0	0	0	0
	(NHL) 31	0	0	0	2
J.S. Giguere	22	0	0	0	4

GOALIE	GP	MNS	GA	SO	GAA	W-L-T
Semyon Varlamov	63	3640	146	2	2.41	41-14-6
J.S. Giguere	22	1212	53	2	2.62	11-6-1

GOALIE	GP	MNS	GA	SO	GAA	W-L-T
Sami Aittokallio	1	40	3	0	4.50	0-1-0
Reto Berra	(COL) 2	72	7	0	5.83	0-1-1
	(NHL) 31	1720	88	0	3.07	9-18-3

## 2014-15 COLORADO AVALANCHE

39-31-12, 90 points, 7th Central Division



PLAYER	GP	G	A	PTS	PIM
Jarome Iginla	82	29	30	59	42
Gabriel Landeskog	82	23	36	59	79
Alex Tanguay	80	22	33	55	40
Matt Duchene	82	21	34	55	16
Ryan O'Reilly	82	17	38	55	12
Tyson Barrie	80	12	41	53	26
Nathan MacKinnon	64	14	24	38	34
John Mitchell	68	11	15	26	32
Erik Johnson	47	12	11	23	33
Zach Redmond	59	5	15	20	24
Max Talbot	(COL) 63	5	10	15	27
Nate Guenin	76	2	13	15	32
Nick Holden	78	5	9	14	28
Brad Stuart	65	3	10	13	16
Jan Hejda	81	1	12	13	42
Daniel Briere	57	8	4	12	18
Cody McLeod	82	7	5	12	191
Dennis Everberg	55	3	9	12	10
Marc-Andre Cliche	74	2	5	7	17
Jamie McGinn	19	4	2	6	6

PLAYER	GP	G	A	PTS	PIM
Joey Hishon	13	1	1	2	0
Borna Rendulic	11	1	1	2	6
Freddie Hamilton	(COL) 17	1	0	1	0
	(NHL) 18	1	0	1	0
Paul Carey	(COL) 10	0	1	1	0
	(NHL) 7	0	1	1	2
Tomas Vincour	(COL) 3	0	1	1	10
	(NHL) 1	0	1	1	0
Michael Sgarbossa	(COL) 3	0	1	1	10
	(NHL) 57	0	0	0	4
Andrew Agostino	(COL) 19	0	0	0	2
	(NHL) 30	0	0	0	18
Semyon Varlamov	(COL) 19	0	0	0	2
	(NHL) 5	0	0	0	2
Stefan Elliott	(COL) 5	0	0	0	2
	(NHL) 3	0	0	0	0
Ben Street	3	0	0	0	0
Ryan Wilson	3	0	0	0	0
Patrick Bordeleau	1	0	0	0	0
Duncan Siemens	1	0	0	0	0
Colin Smith	1	0	0	0	0
Reto Berra	19	0	0	0	0
Calvin Pickard	16	0	0	0	0

GOALIE	GP	MNS	GA	SO	GAA	W-L-T
Semyon Varlamov	57	3307	141	5	2.56	28-20-8
Calvin Pickard	16	895	35	0	2.35	6-7-3

GOALIE	GP	MNS	GA	SO	GAA	W-L-T
Reto Berra	19	748	33	1	2.65	5-4-1

## 2015-16 COLORADO AVALANCHE

39-39-4, 82 points, 6th Central Division



PLAYER	GP	G	A	PTS	PIM
Matt Duchene	76	30	29	59	24
Gabriel Landeskog	75	20	33	53	69
Nathan MacKinnon	72	21	31	52	20
Carl Soderberg	82	12	39	51	32
Tyson Barrie	78	13	36	49	31
Jarome Iginla	82	22	25	47	41
Blake Comeau	81	12	24	36	58
Francois Beauchemin	82	8	26	34	38
Mikhail Grigorenko	74	6	21	27	8
Erik Johnson	73	11	16	27	50
Nick Holden	82	6	16	22	24
Alex Tanguay	(COL) 52	4	18	22	24
	(NHL) 71	10	11	21	52
Jack Skille	74	8	6	14	11
Cody McLeod	82	8	5	13	138
Mikkel Boedker	(COL) 18	4	8	12	2
	(NHL) 80	17	34	51	12
Andreas Martinsen	55	4	7	11	47
Shawn Matthias	(COL) 20	6	5	11	8
	(NHL) 71	12	16	28	20
Zach Redmond	37	2	4	6	10

PLAYER	GP	G	A	PTS	PIM
Chris Wagner	(COL) 26	4	0	4	9
	(NHL) 43	4	2	6	28
Chris Bigras	31	1	2	3	16
Andrew Agostino	9	0	2	2	0
Andrew Bodnarчук	(COL) 21	0	2	2	6
	(NHL) 37	0	4	4	14
Nikita Zadorov	22	0	2	2	12
Reto Berra	14	0	1	1	2
Brandon Gormley	26	0	1	1	8
Calvin Pickard	20	0	1	1	0
Dennis Everberg	20	0	0	0	0
Eric Gelinas	(COL) 6	0	0	0	0
	(NHL) 40	1	5	6	16
Nate Guenin	29	0	0	0	2
Mikko Rantanen	9	0	0	0	2
Borna Rendulic	3	0	0	0	0
Ben Street	7	0	0	0	4
Brad Stuart	6	0	0	0	0
Semyon Varlamov	57	0	0	0	6
Roman Will	1	0	0	0	0

GOALIE	GP	MNS	GA	SO	GAA	W-L-T
Semyon Varlamov	57	3159	148	2	2.81	27-25-3
Calvin Pickard	20	985	42	1	2.56	7-6-1

GOALIE	GP	MNS	GA	SO	GAA	W-L-T
Reto Berra	14	721	29	2	2.41	5-8-0
Roman Will	1	18	1	0	3.33	0-0-0

FRANCHISE RECORD BOOK

# YEAR-BY-YEAR PLAYER STATISTICS

## 2016-17 COLORADO AVALANCHE

22-56-4, 48 points, 7th Central Division



PLAYER	GP	G	A	PTS	PIM
Nathan MacKinnon	82	16	37	53	16
Matt Duchene	77	18	23	41	12
Tyson Barrie	74	7	31	38	18
Mikko Rantanen	75	20	18	38	22
Gabriel Landeskog	72	18	15	33	62
Mikhail Grigorenko	75	10	13	23	18
Blake Comeau	77	8	12	20	58
Francois Beauchemin	81	5	13	18	32
Rene Bourque	85	12	6	18	86
Jarome Iginla (COL)	61	8	10	18	54
Erik Johnson	46	2	15	17	9
Sven Andrighetto (COL)	19	5	11	16	8
(NHL)	46	7	17	24	12
Carl Soderberg	80	6	8	14	22
Fedor Tyutin	69	1	12	13	38
Patrick Wiercioch	57	4	8	12	23
Matt Nieto (COL)	43	7	4	11	4
(NHL)	59	7	6	13	8
Nikita Zadorov	56	0	10	10	73
Mark Barberio (COL)	34	2	7	9	4
(NHL)	60	2	11	13	14

PLAYER	GP	G	A	PTS	PIM
Joe Colborne	62	4	4	8	34
Andreas Martinson (COL)	55	3	4	7	32
John Mitchell	65	3	4	7	45
J.T. Compher	21	3	2	5	4
Cody Goloubef	33	0	5	5	25
Calvin Pickard	50	0	2	2	2
Eric Gelinas	27	0	1	1	12
A.J. Greer	5	0	1	1	4
Rocco Grimaldi	4	0	1	1	2
Samuel Henley	1	1	0	1	2
Tyson Jost	6	1	0	1	0
Cody McLeod (COL)	28	1	0	1	52
Semyon Varlamov	24	0	1	1	0
Gabriel Bourque	6	0	0	0	0
Anton Lindholm	12	0	0	0	2
Spencer Martin	3	0	0	0	0
Duncan Siemens	3	0	0	0	2
Ben Smith (COL)	4	0	0	0	0
Jeremy Smith	10	0	0	0	0

GOALIE	GP	MNS	GA	SO	GAA	W-L-T
Calvin Pickard	50	2820	140	2	2.98	15-31-2
Semyon Varlamov	24	1348	76	1	3.38	6-17-0

GOALIE	GP	MNS	GA	SO	GAA	W-L-T
Jeremy Smith	10	543	32	0	3.54	1-6-1
Spencer Martin	3	179	13	0	4.36	0-2-1



Milan Hejduk is the only player to appear in over 1,000 games with the Colorado Avalanche.

# YEAR-BY-YEAR TEAM RESULTS

## 1979-1980 QUEBEC NORDIQUES

25-44-11, 61 points, 5th Adams Div.

GM	DATE	OPP.	SCORE	W/L	REC.
1	Oct. 10	Atl.	3-5	L	0-1-0
2	Oct. 13	at Mtl.	1-3	L	0-2-0
3	Oct. 18	at Colo.	5-2	W	1-2-0
4	Oct. 19	at Edm.	3-6	L	1-3-0
5	Oct. 21	at Chi.	3-0	W	2-3-0
6	Oct. 24	Hart.	2-2	T	2-3-1
7	Oct. 27	Buff.	0-3	L	2-4-1
8	Oct. 28	Mtl.	5-4	W	3-4-1
9	Oct. 31	Winn.	2-5	L	3-5-1
10	Nov. 2	at Atl.	4-4	T	3-5-2
11	Nov. 4	Det.	5-1	W	4-5-2
12	Nov. 7	Phila.	3-4	L	4-6-2
13	Nov. 10	at NYR	4-5	L	4-7-2
14	Nov. 11	St. L.	4-1	W	5-7-2
15	Nov. 14	at Minn.	2-7	L	5-8-2
16	Nov. 16	at Winn.	3-2	W	6-8-2
17	Nov. 18	Tor.	4-2	W	7-8-2
18	Nov. 20	Bos.	3-5	L	7-9-2
19	Nov. 22	at Bos.	4-7	L	7-10-2
20	Nov. 24	at Hart.	4-4	T	7-10-3
21	Nov. 25	Wash.	2-2	T	7-10-4
22	Nov. 27	at St. L.	2-4	L	7-11-4
23	Nov. 28	at Pitt.	2-7	L	7-12-4
24	Dec. 1	at Wash.	2-7	L	7-13-4
25	Dec. 2	Van.	3-1	W	8-13-4
26	Dec. 4	Colo.	1-3	L	8-14-4
27	Dec. 6	St. L.	5-2	W	9-14-4
28	Dec. 9	LA	3-2	W	10-14-4
29	Dec. 12	Winn.	5-0	W	11-14-4
30	Dec. 13	at Phila.	4-6	L	11-15-4
31	Dec. 15	at Det.	4-4	T	11-15-5
32	Dec. 16	Pitt.	4-1	W	12-15-5
33	Dec. 19	Colo.	6-3	W	13-15-5
34	Dec. 23	at Buff.	3-1	W	14-15-5
35	Dec. 27	at St. L.	0-3	L	14-16-5
36	Dec. 29	at Van.	2-6	L	14-17-5
37	Dec. 30	at Edm.	2-1	W	15-17-5
38	Jan. 2	NYR	3-3	T	15-17-6
39	Jan. 5	at Tor.	7-3	W	16-17-6
40	Jan. 9	Edm.	3-2	W	17-17-6
41	Jan. 11	at Atl.	3-4	L	17-18-6
42	Jan. 12	at St. L.	1-8	L	17-19-6
43	Jan. 16	Bos.	1-3	L	17-20-6
44	Jan. 19	at NYI	1-3	L	17-21-6
45	Jan. 20	Wash.	3-2	W	18-21-6
46	Jan. 23	Minn.	6-4	W	19-21-6
47	Jan. 26	at Wash.	1-1	T	19-21-7
48	Jan. 27	Det.	6-7	L	19-22-7
49	Jan. 30	Atl.	1-4	L	19-23-7
50	Feb. 2	at Bos.	2-7	L	19-24-7
51	Feb. 3	NYR	5-4	W	20-24-7
52	Feb. 6	Chi.	3-4	T	20-24-8
53	Feb. 9	at NYI	0-5	L	20-25-8
54	Feb. 10	at NYR	1-3	L	20-26-8
55	Feb. 14	at Mtl.	1-5	L	20-27-8
56	Feb. 17	at Winn.	5-6	L	20-28-8
57	Feb. 18	at Minn.	2-6	L	20-29-8
58	Feb. 19	Buff.	1-3	L	20-30-8
59	Feb. 23	at Pitt.	1-2	L	20-31-8
60	Feb. 24	Pitt.	2-0	W	21-31-8
61	Feb. 26	Hart.	9-5	W	22-31-8
62	Feb. 27	NYI	3-5	L	22-32-8
63	Mar. 2	LA	4-4	T	22-33-8
64	Mar. 5	Minn.	3-3	T	22-33-9
65	Mar. 8	at Tor.	2-3	L	22-34-9
66	Mar. 9	Tor.	5-4	W	23-34-9
67	Mar. 12	Edm.	3-6	L	23-35-9
68	Mar. 16	Van.	2-3	L	23-36-9
69	Mar. 19	at Chi.	2-5	L	23-37-9
70	Mar. 20	at Colo.	6-2	W	24-37-9
71	Mar. 22	at LA	1-4	L	24-38-9
72	Mar. 23	at Van.	6-2	W	25-38-9
73	Mar. 26	Chi.	2-7	L	25-39-9
74	Mar. 27	at Phila.	2-5	L	25-40-9
75	Mar. 29	at Det.	7-9	L	25-41-9
76	Mar. 30	NYI	6-9	L	25-42-9
77	Apr. 1	Phila.	3-3	T	25-42-10
78	Apr. 3	at Buff.	3-8	L	25-43-10
79	Apr. 4	at Hart.	2-9	L	25-44-10
80	Apr. 6	Mtl.	4-4	T	25-44-11

## 1980-1981 QUEBEC NORDIQUES

30-32-18, 78 points, 4th Adams Div.

GM	DATE	OPP.	SCORE	W/L	REC.
1	Oct. 9	at Cgy.	5-5	T	0-0-1
2	Oct. 10	at Edm.	7-4	W	1-0-1
3	Oct. 12	at Van.	2-8	L	1-1-1
4	Oct. 14	at Colo.	1-4	L	1-2-1
5	Oct. 16	at LA	4-6	L	1-3-1
6	Oct. 19	at Winn.	4-4	T	1-3-2
7	Oct. 22	at Minn.	2-4	L	1-4-2
8	Oct. 25	at Hart.	2-4	L	1-5-2
9	Oct. 26	at Chi.	4-7	L	1-6-2
10	Oct. 29	Van.	3-3	T	1-6-3
11	Nov. 1	Phila.	3-3	T	1-6-4
12	Nov. 2	Colo.	4-5	L	1-7-4
13	Nov. 4	at Mtl.	4-5	L	1-8-4
14	Nov. 9	at Phila.	1-3	L	1-9-4
15	Nov. 11	Chi.	6-6	T	1-9-5
16	Nov. 12	Winn.	5-1	W	2-9-5
17	Nov. 16	at Buff.	1-8	L	2-10-5
18	Nov. 18	Wash.	6-2	W	3-10-5
19	Nov. 19	Det.	2-1	W	4-10-5
20	Nov. 22	Cgy.	3-3	T	4-10-6
21	Nov. 24	LA	3-4	L	4-11-6
22	Nov. 26	Minn.	5-2	W	5-11-6
23	Nov. 30	NYI	3-7	L	5-12-6
24	Dec. 1	at St. L.	2-5	L	5-13-6
25	Dec. 4	at Det.	4-1	W	6-13-6
26	Dec. 6	at Tor.	2-5	L	6-14-6
27	Dec. 7	Tor.	4-4	T	6-14-7
28	Dec. 10	Bos.	4-6	L	6-15-7
29	Dec. 12	at Bos.	5-7	L	7-15-7
30	Dec. 14	Edm.	6-5	W	8-15-7
31	Dec. 17	St. L.	4-2	W	9-15-7
32	Dec. 20	at NYI	2-5	L	9-16-7
33	Dec. 21	Hart.	6-5	W	10-16-7
34	Dec. 23	Mtl.	2-2	T	10-16-8
35	Dec. 27	at Pitt.	4-6	L	10-17-8
36	Dec. 30	NYR	3-6	L	10-18-8
37	Jan. 3	Buff.	3-3	T	10-18-9
38	Jan. 4	at NYR	2-2	T	10-18-10
39	Jan. 6	at St. L.	3-6	L	10-19-10
40	Jan. 7	at Buff.	1-5	L	10-20-10
41	Jan. 10	at Mtl.	5-5	T	10-20-11
42	Jan. 11	Edm.	7-7	T	11-20-11
43	Jan. 13	Winn.	3-3	T	10-21-12
44	Jan. 15	at Phila.	4-1	W	11-21-12
45	Jan. 17	at Minn.	1-7	L	11-22-12
46	Jan. 18	at Chi.	2-7	L	11-23-12
47	Jan. 21	Buff.	5-6	L	11-24-12
48	Jan. 24	at NYI	4-7	L	11-25-12
49	Jan. 26	LA	5-7	L	11-26-12
50	Jan. 28	Det.	2-2	T	11-26-13
51	Jan. 31	NYI	5-1	W	12-26-13
52	Feb. 2	Hart.	4-2	W	13-26-13
53	Feb. 4	Minn.	6-2	W	14-26-13
54	Feb. 7	Phila.	5-3	W	15-26-13
55	Feb. 8	at Bos.	4-3	W	16-26-13
56	Feb. 12	at Cgy.	3-5	L	16-27-13
57	Feb. 13	at Edm.	4-2	W	17-27-13
58	Feb. 15	at Winn.	3-4	L	17-28-13
59	Feb. 17	at Colo.	6-3	W	18-28-13
60	Feb. 18	at LA	4-2	W	19-28-13
61	Feb. 20	at Van.	9-3	W	20-28-13
62	Feb. 22	at Wash.	11-7	W	21-28-13
63	Feb. 25	Bos.	5-3	W	22-28-13
64	Mar. 2	Pitt.	4-5	L	22-29-13
65	Mar. 4	Wash.	7-4	W	23-29-13
66	Mar. 8	Chi.	2-3	L	23-30-13
67	Mar. 10	NYR	6-4	W	24-30-13
68	Mar. 11	St. L.	5-5	T	24-30-14
69	Mar. 14	at Pitt.	3-3	T	24-30-15
70	Mar. 15	Colo.	3-0	W	25-30-15
71	Mar. 17	at Det.	4-3	W	26-30-15
72	Mar. 18	at Wash.	6-4	W	27-30-15
73	Mar. 22	at NYR	7-7	T	27-30-16
74	Mar. 23	Van.	3-3	T	27-30-17
75	Mar. 25	Cgy.	4-2	W	28-30-17
76	Mar. 29	Mtl.	4-0	W	29-30-17
77	Mar. 31	Pitt.	5-1	W	30-30-17
78	Apr. 1	at Hart.	4-5	L	30-31-17
79	Apr. 4	at Tor.	5-5	T	30-31-18
80	Apr. 5	Tor.	2-4	L	30-32-18

## 1981-1982 QUEBEC NORDIQUES

33-31-16, 82 points, 4th Adams Div.

GM	DATE	OPP.	SCORE	W/L	REC.
1	Oct. 6	Hart.	6-5	W	1-0-0
2	Oct. 8	at Bos.	7-5	W	2-0-0
3	Oct. 10	at Pitt.	1-2	L	2-1-0
4	Oct. 12	Minn.	2-4	L	2-2-0
5	Oct. 14	at Buff.	2-4	L	2-3-0
6	Oct. 17	Tor.	6-4	W	3-3-0
7	Oct. 19	Van.	6-3	W	4-3-0
8	Oct. 21	at Wash.	6-3	W	5-3-0
9	Oct. 22	at Phila.	2-3	L	5-4-0
10	Oct. 24	Det.	8-3	W	6-4-0
11	Oct. 27	at LA	7-8	L	6-5-0
12	Oct. 28	at Colo.	3-1	W	7-5-0
13	Oct. 31	at Edm.	4-11	L	7-6-0
14	Nov. 2	Mtl.	5-4	W	8-6-0
15	Nov. 4	St. L.	6-2	W	9-6-0
16	Nov. 7	Bos.	1-10	L	9-7-0
17	Nov. 9	Det.	5-3	W	10-7-0
18	Nov. 11	at Van.	5-6	L	10-8-0
19	Nov. 12	at Cgy.	2-3	L	10-9-0
20	Nov. 14	at Minn.	5-5	T	10-9-1
21	Nov. 17	Mtl.	7-2	W	11-9-1
22	Nov. 19	at Mtl.	1-1	T	11-9-2
23	Nov. 21	Hart.	7-3	W	12-9-2
24	Nov. 22	at Bos.	6-1	W	13-9-2
25	Nov. 24	Pitt.	1-7	L	13-10-2
26	Nov. 25	at Hart.	3-3	T	13-10-3
27	Nov. 28	NYR	4-4	W	14-10-3
28	Nov. 29	at NYR	7-7	T	14-10-4
29	Dec. 2	Edm.	9-8	W	15-10-4
30	Dec. 5	Bos.	3-5	L	15-11-4
31	Dec. 10	NYI	5-5	T	15-11-5
32	Dec. 12	St. L.	4-6	L	15-13-4
33	Dec. 13	at Buff.	4-4	T	15-13-5
34	Dec. 15	at NYI	7-10	L	15-14-5
35	Dec. 17	at Det.	3-2	W	16-14-5
36	Dec. 19	Buff.	7-3	W	17-14-5
37	Dec. 22	Mtl.	5-2	W	18-14-5
38	Dec. 27	at Mtl.	3-6	L	18-15-5
39	Dec. 29	Chi.	8-1	W	19-15-5
40	Jan. 2	Buff.	6-3	W	20-15-5
41	Jan. 5	Wash.	3-0	W	21-15-5
42	Jan. 10	NYI	3-1	W	22-15-5
43	Jan. 11	Hart.	6-2	W	23-15-5
44	Jan. 13	at St. L.	4-2	W	24-15-5
45	Jan. 16	at Minn.	1-4	L	24-16-5
46	Jan. 17	at Winn.	7-5	W	25-16-5
47	Jan. 19	Phila.	2-2	T	25-16-6
48	Jan. 20	at Hart.	2-4	L	25-17-6
49	Jan. 22	at Buff.	3-5	L	25-18-6
50	Jan. 23	Buff.	2-3	L	25-19-6
51	Jan. 26	Mtl.	3-8	L	25-20-6
52	Jan. 30	at Tor.	2-2	T	25-20-7
53	Jan. 31	at Hart.	4-4	T	25-20-8
54	Feb. 2	Colo.	8-7	W	26-20-8
55	Feb. 6	Phila.	4-3	W	27-20-8
56	Feb. 7	at Wash.	5-5	T	27-20-9
57	Feb. 11	at LA	4-4	T	27-20-10
58	Feb. 12	at Colo.	2-9	L	27-21-10
59	Feb. 14				

# YEAR-BY-YEAR TEAM RESULTS

## 1982-1983 QUEBEC NORDIQUES

34-34-12, 80 points, 4th Adams Div.

GM	DATE	OPP.	SCORE	W/L	REC.
1	Oct. 6	at Buff.	6-4	W	1-0-0
2	Oct. 7	at Phila.	5-9	L	1-1-0
3	Oct. 9	Buff.	6-4	W	2-1-0
4	Oct. 11	Mtl.	3-4	L	2-2-0
5	Oct. 14	LA	4-4	T	2-2-1
6	Oct. 16	Phila.	3-4	L	2-3-1
7	Oct. 20	at Det.	5-3	W	3-3-1
8	Oct. 21	Pitt.	8-4	W	4-3-1
9	Oct. 23	at Mtl.	5-9	L	4-4-1
10	Oct. 26	Tor.	9-4	W	5-4-1
11	Oct. 30	NYR	5-4	W	6-4-1
12	Nov. 2	Van.	2-5	L	6-5-1
13	Nov. 6	Minn.	4-1	W	7-5-1
14	Nov. 8	Edm.	5-5	T	7-5-2
15	Nov. 10	at Hart.	5-7	L	7-6-2
16	Nov. 11	at Bos.	3-2	W	8-6-2
17	Nov. 13	NJ	7-2	W	9-6-2
18	Nov. 16	Bos.	4-7	L	9-7-2
19	Nov. 18	at Mtl.	4-7	L	9-8-2
20	Nov. 21	at Edm.	9-7	W	10-8-2
21	Nov. 23	at Van.	2-5	L	10-9-2
22	Nov. 25	at Cgy.	3-2	W	11-9-2
23	Nov. 27	Chi.	1-3	L	11-10-2
24	Nov. 30	Winn.	8-6	W	12-10-2
25	Dec. 2	at Bos.	3-3	T	12-10-3
26	Dec. 4	Buff.	3-2	W	13-10-3
27	Dec. 7	Bos.	10-5	W	14-10-3
28	Dec. 9	at Phila.	1-4	L	14-11-3
29	Dec. 11	at Pitt.	7-4	W	15-11-3
30	Dec. 12	at Chi.	3-7	L	15-12-3
31	Dec. 14	Tor.	4-4	T	15-12-4
32	Dec. 18	Buff.	4-5	L	15-13-4
33	Dec. 19	at Buff.	1-3	L	15-14-4
34	Dec. 21	NYI	3-3	T	15-14-5
35	Dec. 23	Mtl.	6-3	W	16-14-5
36	Dec. 26	at Mtl.	4-4	T	16-14-6
37	Dec. 28	Hart.	4-1	W	17-14-6
38	Jan. 2	Wash.	4-7	L	17-15-6
39	Jan. 4	Mtl.	3-1	W	18-15-6
40	Jan. 7	at NYR	1-5	L	18-16-6
41	Jan. 8	at NYI	1-6	L	18-17-6
42	Jan. 10	at Nyr.	2-6	L	18-18-6
43	Jan. 12	at Buff.	1-2	L	18-19-6
44	Jan. 13	at Bos.	0-2	L	18-20-6
45	Jan. 15	Cgy.	7-2	W	19-20-6
46	Jan. 18	St. L.	3-1	W	20-20-6
47	Jan. 21	at Wash.	5-4	W	21-20-6
48	Jan. 22	at Pitt.	7-3	W	22-20-6
49	Jan. 25	Winn.	6-3	W	23-20-6
50	Jan. 27	at Hart.	2-5	L	23-21-6
51	Jan. 29	NJ	6-4	W	24-21-6
52	Feb. 1	Hart.	12-3	W	25-21-6
53	Feb. 3	at Bos.	3-5	L	25-22-6
54	Feb. 5	Buff.	0-0	T	25-22-7
55	Feb. 6	Wash.	4-4	T	25-22-8
56	Feb. 10	at Cgy.	3-3	T	25-22-9
57	Feb. 11	at Edm.	3-7	L	25-23-9
58	Feb. 13	at Chi.	5-4	W	26-23-9
59	Feb. 15	NYI	4-1	W	27-23-9
60	Feb. 17	at Minn.	3-6	L	27-24-9
61	Feb. 19	at St. L.	4-4	T	27-24-10
62	Feb. 22	at Mtl.	1-6	L	27-25-10
63	Feb. 24	Mtl.	3-6	L	27-26-10
64	Feb. 26	NYR	6-3	W	28-26-10
65	Mar. 1	Det.	5-5	T	28-26-11
66	Mar. 3	at Det.	3-5	L	28-27-11
67	Mar. 5	Hart.	10-3	W	29-27-11
68	Mar. 6	at Hart.	7-3	W	30-27-11
69	Mar. 8	Bos.	5-11	L	30-28-11
70	Mar. 12	Minn.	6-3	W	31-28-11
71	Mar. 15	at St. L.	3-5	L	31-29-11
72	Mar. 17	at LA	3-4	L	31-30-11
73	Mar. 18	at Van.	3-7	L	31-31-11
74	Mar. 20	at Winn.	2-3	L	31-32-11
75	Mar. 24	LA	7-3	W	32-32-11
76	Mar. 26	at Tor.	1-2	L	32-33-11
77	Mar. 27	at Buff.	6-6	T	32-33-12
78	Mar. 29	Bos.	3-4	L	32-34-12
79	Apr. 2	at Hart.	5-4	W	33-34-12
80	Apr. 3	Hart.	6-5	W	34-34-12

## 1983-1984 QUEBEC NORDIQUES

42-28-10, 94 points, 3rd Adams Div.

GM	DATE	OPP.	SCORE	W/L	REC.
1	Oct. 4	NYI	7-3	W	1-0-0
2	Oct. 6	at Bos.	3-9	L	1-1-0
3	Oct. 8	Buff.	9-2	W	2-1-0
4	Oct. 10	Mtl.	4-6	L	2-2-0
5	Oct. 13	at Hart.	4-4	T	2-2-1
6	Oct. 14	at NJ	6-4	W	3-2-1
7	Oct. 16	at Wash.	4-2	W	4-2-1
8	Oct. 18	Bos.	5-3	W	5-2-1
9	Oct. 19	at Tor.	8-1	W	6-2-1
10	Oct. 22	Minn.	11-2	W	7-2-1
11	Oct. 25	Phila.	2-4	L	7-3-1
12	Oct. 27	at Phila.	3-4	L	7-4-1
13	Oct. 29	at Det.	3-4*	L	7-5-1
14	Nov. 1	LA	8-4	W	8-5-1
15	Nov. 3	at Mtl.	2-3	L	8-6-1
16	Nov. 5	NYR	4-4	T	8-6-2
17	Nov. 6	at Buff.	7-1	W	9-6-2
18	Nov. 8	Edm.	4-7	L	9-7-2
19	Nov. 12	Bos.	4-6	L	9-8-2
20	Nov. 15	Det.	1-3	L	9-9-2
21	Nov. 17	at Hart.	4-2	W	10-9-2
22	Nov. 19	Hart.	4-4	T	10-9-3
23	Nov. 20	at NYR	5-6*	L	10-10-3
24	Nov. 22	at NYI	2-3	L	10-11-3
25	Nov. 24	at Bos.	6-3	W	11-11-3
26	Nov. 26	Buff.	3-2	W	12-11-3
27	Nov. 29	Wash.	6-3	W	13-11-3
28	Dec. 1	at Mtl.	6-3	W	14-11-3
29	Dec. 3	Chi.	3-2	W	15-11-3
30	Dec. 6	Cgy.	8-1	W	16-11-3
31	Dec. 10	at LA	6-4	W	17-11-3
32	Dec. 13	at Van.	2-6	L	17-12-3
33	Dec. 14	at Cgy.	2-4	L	17-13-3
34	Dec. 17	at Edm.	1-8	L	17-14-3
35	Dec. 20	Van.	6-4	W	18-14-3
36	Dec. 22	Mtl.	4-1	W	19-14-3
37	Dec. 27	Hart.	7-3	W	20-14-3
38	Dec. 29	at Buff.	5-8	L	20-15-3
39	Dec. 31	at Mtl.	2-4	L	20-16-3
40	Jan. 3	Mtl.	9-5	W	21-16-3
41	Jan. 5	at Bos.	8-3	W	22-16-3
42	Jan. 7	Tor.	4-2	W	23-16-3
43	Jan. 10	Pitt.	7-1	W	24-16-3
44	Jan. 12	at NJ	4-1	W	25-16-3
45	Jan. 14	Phila.	3-3	T	25-16-4
46	Jan. 17	Bos.	7-3	W	26-16-4
47	Jan. 19	at Bos.	3-4	L	26-17-4
48	Jan. 21	Chi.	4-4	T	26-17-5
49	Jan. 24	Winn.	3-5	L	26-18-5
50	Jan. 26	at NYI	5-1	W	27-18-5
51	Jan. 28	Hart.	3-0	W	28-18-5
52	Jan. 29	at Hart.	5-5	T	28-19-5
53	Feb. 4	NJ	3-5	L	28-19-6
54	Feb. 5	at Buff.	2-1	W	29-19-6
55	Feb. 7	Van.	2-4	L	29-20-6
56	Feb. 11	at Tor.	2-5	L	29-21-6
57	Feb. 13	Pitt.	6-1	W	30-21-6
58	Feb. 15	at Chi.	2-5	L	30-22-6
59	Feb. 17	at Winn.	6-3	W	31-22-6
60	Feb. 18	at Minn.	7-2	W	32-22-6
61	Feb. 21	Mtl.	3-2	W	33-22-6
62	Feb. 23	at NYR	2-4	L	33-23-6
63	Feb. 25	St. L.	3-3	T	33-23-7
64	Feb. 26	St. L.	5-0	W	34-23-7
65	Feb. 28	Det.	6-2	W	35-23-7
66	Mar. 3	Buff.	4-2	W	36-23-7
67	Mar. 4	at Buff.	1-1	T	36-23-8
68	Mar. 6	Cgy.	4-3	W	37-23-8
69	Mar. 8	at Pitt.	8-6	W	38-23-8
70	Mar. 9	at Wash.	3-5	L	38-24-8
71	Mar. 11	at Winn.	5-6*	L	38-25-8
72	Mar. 13	Edm.	5-6*	L	38-26-8
73	Mar. 17	at St. L.	6-4	W	39-26-8
74	Mar. 18	at Minn.	5-5	T	39-26-9
75	Mar. 20	at LA	3-1	W	40-26-9
76	Mar. 24	Hart.	2-3*	L	40-27-9
77	Mar. 25	at Hart.	6-6	T	40-27-10
78	Mar. 27	Bos.	4-6	L	40-28-10
79	Mar. 29	at Mtl.	5-2	W	41-28-10
80	Mar. 31	Buff.	4-1	W	42-28-10

\*Overtime Decision

## 1984-1985 QUEBEC NORDIQUES

41-30-9, 91 points, 2nd Adams Div.

GM	DATE	OPP.	SCORE	W/L	REC.
1	Oct. 11	at Van.	5-2	W	1-0-0
2	Oct. 13	at Cgy.	2-7	L	1-1-0
3	Oct. 14	at Edm.	2-9	L	1-2-0
4	Oct. 17	Buff.	4-1	W	2-2-0
5	Oct. 19	at Buff.	4-5	L	2-3-0
6	Oct. 20	at Tor.	12-3	W	3-3-0
7	Oct. 23	Mtl.	1-3	L	3-4-0
8	Oct. 26	Tor.	2-2	T	3-4-1
9	Oct. 27	NYR	2-5	L	3-5-1
10	Oct. 29	at Mtl.	2-4	L	3-6-1
11	Oct. 31	at Hart.	5-3	W	4-6-1
12	Nov. 1	at Bos.	1-7	L	4-7-1
13	Nov. 3	NYI	5-4	W	5-7-1
14	Nov. 6	Winn.	5-3	W	6-7-1
15	Nov. 10	Hart.	0-1	L	6-8-1
16	Nov. 13	LA	4-5*	L	6-9-1
17	Nov. 14	at St. L.	7-3	W	7-9-1
18	Nov. 16	at St. L.	2-4	L	7-10-1
19	Nov. 18	at Chi.	5-3	W	8-10-1
20	Nov. 20	Chi.	3-2*	W	9-10-1
21	Nov. 24	NYR	8-3	W	10-10-1
22	Nov. 25	at NYR	3-2*	W	11-10-1
23	Nov. 27	Wash.	2-9	L	11-11-1
24	Dec. 1	Hart.	8-4	W	12-11-1
25	Dec. 3	Bos.	3-3	T	12-11-2
26	Dec. 6	at Phila.	1-1	T	12-11-3
27	Dec. 8	NJ	7-3	W	13-11-3
28	Dec. 9	at Buff.	4-4	T	13-11-4
29	Dec. 11	Van.	3-4	L	13-12-4
30	Dec. 13	at Bos.	5-5	T	13-12-5
31	Dec. 15	at NJ	3-8	L	13-13-5
32	Dec. 18	Edm.	8-4	W	13-14-5
33	Dec. 20	at Det.	4-5	L	13-15-5
34	Dec. 22	Buff.	3-1	W	14-15-5
35	Dec. 23	at Chi.	3-2*	W	15-15-5
36	Dec. 27	Mtl.	3-5	L	15-16-5
37	Dec. 29	Pitt.	10-2	W	16-16-5
38	Dec. 31	at Mtl.	4-4	T	16-16-6
39	Jan. 2	Hart.	7-3	W	17-16-6
40	Jan. 4	at Wash.	5-3	W	18-16-6
41	Jan. 5	at Pitt.	8-3	W	19-16-6
42	Jan. 8	Edm.	8-4	W	20-16-6
43	Jan. 11	Cgy.	4-0	W	20-17-6
44	Jan. 13	Det.	5-2	W	21-17-6
45	Jan. 15	Mtl.	1-2	L	21-18-6
46	Jan. 19	Bos.	4-3	W	22-18-6
47	Jan. 22	Tor.	2-2	T	22-18-7
48	Jan. 24	at Mtl.	4-3	W	23-18-7
49	Jan. 25	Buff.	4-2	W	24-18-7
50	Jan. 27	at Buff.	2-3	L	24-19-7
51	Jan. 31	at Bos.	5-6	L	24-20-7
52	Feb. 2	at Det.	3-6	L	24-21-7
53	Feb. 3	Minn.	5-1	W	25-21-7
54	Feb. 7	Mtl.	4-5	L	25-22-7
55	Feb. 9	NJ	2-2	T	25-22-8
56	Feb. 10	at Hart.	10-4	W	26-22-8
57	Feb. 14	at Phila.	3-6	L	26-23-8
58	Feb. 16	at Pitt.	8-1	W	27

# YEAR-BY-YEAR TEAM RESULTS

## 1985-1986 QUEBEC NORDIQUES

43-31-6, 92 points, 1st Adams Div.

GM	DATE	OPP.	SCORE	W/L	REC.
1	Oct 10	Chi.	6-2	W	1-0-0
2	Oct 12	at Tor.	4-0	W	2-0-0
3	Oct 13	at Winn.	5-2	W	3-0-0
4	Oct 15	Hart.	4-1	W	4-0-0
5	Oct 17	at Phila.	2-1	W	5-0-0
6	Oct 19	Pitt.	4-3	W	6-0-0
7	Oct 21	at Mtl.	3-2	W	7-0-0
8	Oct 24	at NYI	5-6	L	7-1-0
9	Oct 26	at Pitt.	4-4	T	7-1-1
10	Oct 29	Mtl.	6-4	W	8-1-1
11	Oct 30	at Hart.	4-6	L	8-2-1
12	Nov 2	Phila.	3-5	L	8-3-1
13	Nov 5	Bos.	7-5	W	9-3-1
14	Nov 9	Hart.	3-4	L	9-4-1
15	Nov 13	at Chi.	4-5	L	9-5-1
16	Nov 14	at St. L.	3-5	L	9-6-1
17	Nov 16	Buff.	3-1	W	10-6-1
18	Nov 19	Edm.	4-5	L	10-7-1
19	Nov 22	at Buff.	4-7	L	10-8-1
20	Nov 23	at Wash.	0-3	L	10-9-1
21	Nov 26	Cgy.	3-3	T	10-10-1
22	Nov 28	at Bos.	3-0	W	11-10-1
23	Nov 30	Bos.	2-0	W	12-10-1
24	Dec 4	Van.	5-4	W	13-10-1
25	Dec 6	NYI	7-3	W	14-10-1
26	Dec 7	at NYI	4-1	W	15-10-1
27	Dec 10	Buff.	7-3	W	16-10-1
28	Dec 12	at Bos.	1-1	T	16-10-2
29	Dec 14	NJ	9-3	W	17-10-2
30	Dec 15	at NYI	2-6	L	17-11-2
31	Dec 18	at Mtl.	2-3	L	17-12-2
32	Dec 19	Mtl.	5-4*	W	18-12-2
33	Dec 22	Wash.	5-7	L	18-13-2
34	Dec 26	at Wash.	3-4	L	18-14-2
35	Dec 28	Det.	4-5	L	18-15-2
36	Dec 31	Hart.	5-1	W	19-15-2
37	Jan 2	at Hart.	3-2	W	20-15-2
38	Jan 4	at Det.	7-2	W	21-15-2
39	Jan 5	at NYR	5-4	W	22-15-2
40	Jan 7	St. L.	7-4	W	23-15-2
41	Jan 10	Edm.	5-3	W	24-15-2
42	Jan 11	at Tor.	5-1	W	25-15-2
43	Jan 14	Winn.	4-5	L	25-16-2
44	Jan 17	at Hart.	6-11	L	25-17-2
45	Jan 18	Hart.	2-5	L	25-18-2
46	Jan 20	Mtl.	3-2*	W	26-18-2
47	Jan 23	at NYR	4-0	W	27-18-2
48	Jan 25	Buff.	4-3	W	28-18-2
49	Jan 27	NYR	6-6	T	28-18-3
50	Jan 29	at Mtl.	3-5	L	28-19-3
51	Feb 1	Phila.	2-2	T	28-19-4
52	Feb 2	at Buff.	3-5	L	28-20-4
53	Feb 5	Mtl.	3-2	W	29-20-4
54	Feb 8	Chi.	8-5	W	30-20-4
55	Feb 9	at Bos.	4-3*	W	31-20-4
56	Feb 12	at LA	5-2	W	32-20-4
57	Feb 14	at Edm.	2-8	L	32-21-4
58	Feb 16	at Cgy.	6-5	W	33-21-4
59	Feb 18	LA	4-3	L	33-22-4
60	Feb 20	at NJ	3-4*	L	33-23-4
61	Feb 21	at Minn.	2-5	L	33-24-4
62	Feb 23	at Winn.	2-4	L	33-25-4
63	Feb 25	Bos.	4-7	L	33-26-4
64	Feb 28	at Buff.	6-2	W	34-26-4
65	Mar 1	Buff.	4-8	L	34-27-4
66	Mar 4	St. L.	3-6	L	34-28-4
67	Mar 6	at Bos.	5-4*	W	35-28-4
68	Mar 8	at Hart.	6-3	W	36-28-4
69	Mar 11	Van.	1-1	T	36-28-5
70	Mar 14	Cgy.	6-2	W	37-28-5
71	Mar 15	Minn.	3-2	W	38-28-5
72	Mar 17	at Mtl.	8-6	W	39-28-5
73	Mar 19	Tor.	5-2	W	40-28-5
74	Mar 22	Pitt.	4-7	L	40-29-5
75	Mar 24	at Minn.	1-0	W	41-29-5
76	Mar 26	at Van.	6-7	L	41-30-5
77	Mar 29	at LA	5-3	W	42-30-5
78	Apr 1	Det.	4-0	W	43-30-5
79	Apr 2	at NYI	5-6	L	43-31-5
80	Apr 5	Bos.	2-2	T	43-31-6

\*Overtime Decision

## 1986-1987 QUEBEC NORDIQUES

31-39-10, 72 points, 4th Adams Div.

GM	DATE	OPP.	SCORE	W/L	REC.
1	Oct 9	Det.	6-1	W	1-0-0
2	Oct 11	Minn.	4-4	T	1-0-1
3	Oct 13	at Van.	7-1	W	2-0-1
4	Oct 15	at Edm.	2-5	L	2-1-1
5	Oct 16	at Cgy.	4-2	W	3-1-1
6	Oct 18	at St. L.	3-4	L	3-2-1
7	Oct 21	Wash.	4-4	T	3-2-2
8	Oct 22	at NYI	7-1	W	4-2-2
9	Oct 25	Tor.	4-3	W	5-2-2
10	Oct 28	LA	6-2	W	6-2-2
11	Oct 30	at Phila.	3-6	L	6-3-2
12	Nov 1	at Hart.	2-2	T	6-3-3
13	Nov 2	Hart.	3-3	T	6-3-4
14	Nov 4	Winn.	3-6	L	6-4-4
15	Nov 8	Bos.	1-5	L	6-5-4
16	Nov 9	NVR	6-5	W	7-5-4
17	Nov 12	at Mtl.	3-4	L	7-6-4
18	Nov 14	at Wash.	4-1	W	8-6-4
19	Nov 15	at Pitt.	2-5	L	8-7-4
20	Nov 18	NYI	3-4*	L	8-8-4
21	Nov 21	at Buff.	6-1	W	9-8-4
22	Nov 22	Buff.	3-1	W	10-8-4
23	Nov 25	Mtl.	2-1	W	11-8-4
24	Nov 26	at NYR	2-4	L	11-9-4
25	Nov 29	Wash.	4-3	W	12-9-4
26	Dec 1	Hart.	4-1	W	13-9-4
27	Dec 3	at Hart.	1-2	L	13-10-4
28	Dec 4	at Bos.	2-3	L	13-11-4
29	Dec 6	Cgy.	2-3	L	13-12-4
30	Dec 9	St. L.	1-4	L	13-13-4
31	Dec 10	Buff.	7-3	W	14-13-4
32	Dec 14	Bos.	2-6	L	14-14-4
33	Dec 17	at Edm.	3-5	L	14-15-4
34	Dec 18	at Cgy.	2-6	L	14-16-4
35	Dec 20	at Minn.	4-1	W	15-16-4
36	Dec 21	at Winn.	4-4	T	15-16-5
37	Dec 27	NJ	2-2	T	15-16-6
38	Dec 30	Mtl.	6-3	W	16-16-6
39	Dec 31	at Mtl.	1-4	L	16-17-6
40	Jan 3	NVR	2-5	L	16-18-6
41	Jan 4	at Buff.	2-7	W	16-19-6
42	Jan 6	Van.	6-2	W	17-19-6
43	Jan 8	at NJ	4-4	T	17-19-7
44	Jan 10	at Mtl.	2-5	L	17-20-7
45	Jan 15	Edm.	1-4	L	17-21-7
46	Jan 17	at Det.	2-3	L	17-22-7
47	Jan 18	at Chi.	5-3	W	18-22-7
48	Jan 20	Bos.	3-5	L	18-23-7
49	Jan 23	at Hart.	2-3	L	18-24-7
50	Jan 24	NYI	1-2*	L	18-25-7
51	Jan 27	Hart.	4-2	W	19-25-7
52	Jan 30	at Buff.	1-3	L	19-26-7
53	Feb 1	LA	3-2	W	20-26-7
54	Feb 3	Mtl.	4-1	W	21-26-7
55	Feb 4	at Mtl.	3-4	L	21-27-7
56	Feb 7	Buff.	5-2	W	22-27-7
57	Feb 8	at Bos.	2-1	W	23-27-7
58	Feb 15	at Chi.	4-6	L	23-28-7
59	Feb 17	Winn.	3-3	T	23-28-8
60	Feb 20	at Det.	3-6	L	23-29-8
61	Feb 21	at St. L.	3-4*	L	23-30-8
62	Feb 24	Minn.	5-4	W	24-30-8
63	Feb 26	at Bos.	2-6	L	24-31-8
64	Feb 28	at Hart.	1-2	L	24-32-8
65	Mar 3	Pitt.	1-8	L	24-33-8
66	Mar 7	Buff.	5-5	T	24-33-9
67	Mar 8	at Buff.	1-5	L	24-34-9
68	Mar 10	Hart.	6-4	W	25-34-9
69	Mar 12	at Pitt.	3-6	L	25-35-9
70	Mar 14	at LA	6-3	W	26-35-9
71	Mar 17	at Van.	2-4	L	26-36-9
72	Mar 20	Tor.	5-4	W	27-36-9
73	Mar 21	Phila.	2-2	T	27-36-10
74	Mar 24	Mtl.	3-4	L	27-37-10
75	Mar 26	at Phila.	2-3*	L	27-38-10
76	Mar 28	Chi.	5-4	W	28-38-10
77	Mar 31	Bos.	3-4	L	28-39-10
78	Apr 2	at NYI	4-1	W	29-39-10
79	Apr 4	NJ	8-4	W	30-39-10
80	Apr 5	at Bos.	6-4	W	31-39-10

\*Overtime Decision

## 1987-1988 QUEBEC NORDIQUES

32-43-5, 69 points, 5th Adams Div.

GM	DATE	OPP.	SCORE	W/L	REC.
1	Oct 8	at Hart.	5-1	W	1-0-0
2	Oct 10	Bos.	6-5*	W	2-0-0
3	Oct 12	at Mtl.	5-2	W	3-0-0
4	Oct 16	at Buff.	2-2	T	3-0-1
5	Oct 17	Buff.	3-6	L	3-1-1
6	Oct 22	Minn.	3-5	L	3-2-1
7	Oct 24	Cgy.	5-7	L	3-3-1
8	Oct 27	Edm.	5-0	W	4-3-1
9	Oct 29	at Bos.	4-2	W	5-3-1
10	Oct 31	Pitt.	4-5*	L	5-4-1
11	Nov 1	Hart.	1-5	L	5-5-1
12	Nov 3	St. L.	4-3	W	6-5-1
13	Nov 6	at Wash.	4-1	W	7-5-1
14	Nov 7	at Hart.	5-3	W	8-5-1
15	Nov 9	Bos.	6-4	W	9-5-1
16	Nov 13	at Van.	4-6	L	9-6-1
17	Nov 14	at LA	7-8	L	9-7-1
18	Nov 18	at Edm.	1-4	L	9-8-1
19	Nov 19	at Cgy.	1-9	L	9-9-1
20	Nov 23	Mtl.	4-3*	W	10-9-1
21	Nov 25	at Pitt.	4-6	L	10-10-1
22	Nov 28	Phila.	3-6	L	10-11-1
23	Dec 1	Van.	1-3	L	10-12-1
24	Dec 3	at Buff.	3-6	L	10-13-1
25	Dec 5	NJ	3-2	W	11-13-1
26	Dec 8	Hart.	4-5	L	11-14-1
27	Dec 11	at Winn.	3-3	T	11-14-2
28	Dec 12	at Minn.	5-0	W	12-14-2
29	Dec 16	at Mtl.	4-5	L	12-15-2
30	Dec 20	Det.	4-2	W	13-15-2
31	Dec 22	Wash.	1-2	L	13-16-2
32	Dec 25	at Hart.	4-2	W	14-16-2
33	Dec 27	Hart.	5-3	W	15-16-2
34	Dec 29	Buff.	5-1	W	16-16-2
35	Dec 31	at NYR	1-6	L	16-17-2
36	Jan 2	at Bos.	1-5	L	16-18-2
37	Jan 3	at Buff.	1-2	L	16-19-2
38	Jan 6	at Chi.	6-1	W	17-19-2
39	Jan 9	Van.	2-4	L	17-20-2
40	Jan 13	at NYI	5-3	W	18-20-2
41	Jan 14	at NYR	5-8	L	18-21-2
42	Jan 16	at NYI	5-1	W	19-21-2
43	Jan 19	Edm.	4-4	T	19-21-3
44	Jan 21	at Tor.	5-4	W	20-21-3
45	Jan 23	St. L.	3-5	L	20-22-3
46	Jan 24	Mtl.	3-5	L	20-23-3
47	Jan 26	LA	5-3	W	21-23-3
48	Jan 28	at Bos.	0-3	L	21-24-3
49	Jan 30	at St. L.	2-5	L	21-25-3
50	Feb 2	Buff.	1-5	L	21-26-3
51	Feb 4	NYR	3-2	W	22-26-3
52	Feb 6	Bos.	0-3	L	22-27-3
53	Feb 7	Chi.	5-5	T	22-27-4
54	Feb 11	at LA	3-5	L	22-28-4
55	Feb 13	at Minn.	7-3	W	23-28-4
56	Feb 14	at Winn.	2-3	L	23-29-4
57	Feb 16	Winn.	3-7	L	23-30-4
58	Feb 20	at Mtl.	3-5	L	23-31-4
59	Feb 21	at Buff.	6-5	W	24-31-4
60	Feb 23	Mtl.	1-3	L	24-32-4
61	Feb 27	at Det.	3-2	W	25-32-4
62	Feb 27	at Det.	5-4	W	



# YEAR-BY-YEAR TEAM RESULTS

## 1988-1989 QUEBEC NORDIQUES



27-46-7, 61 points, 5th Adams Div.

GM	DATE	OPP.	SCORE	W/L	REC.
1	Oct. 6	at Hart.	5-2	W	1-0-0
2	Oct. 8	NJ	3-5	L	1-1-0
3	Oct. 9	Minn.	4-1	W	2-1-0
4	Oct. 12	at Phila.	6-5	W	3-1-0
5	Oct. 14	Buff.	4-5	L	3-2-0
6	Oct. 16	at Buff.	5-3	W	4-2-0
7	Oct. 20	at Phila.	2-5	L	4-3-0
8	Oct. 22	at NYR	3-7	L	4-4-0
9	Oct. 23	at NYR	2-8	L	4-5-0
10	Oct. 25	Chi.	4-7	L	4-6-0
11	Oct. 27	at Bos.	2-6	L	4-7-0
12	Oct. 29	NVY	3-2*	W	5-7-0
13	Nov. 1	LA	1-3	L	5-8-0
14	Nov. 3	at Pitt.	6-2	W	6-8-0
15	Nov. 5	St. L.	2-5	L	6-9-0
16	Nov. 8	Winn.	4-8	L	6-10-0
17	Nov. 10	at Wash.	1-4	L	6-11-0
18	Nov. 12	at St. L.	3-4	L	6-12-0
19	Nov. 13	at Chi.	5-5	T	6-12-1
20	Nov. 15	Bos.	5-5	T	6-12-2
21	Nov. 19	Phila.	2-5	L	7-12-2
22	Nov. 23	at Hart.	3-4	L	7-13-2
23	Nov. 24	Mtl.	5-3	W	8-13-2
24	Nov. 26	Hart.	2-4	L	8-14-2
25	Nov. 28	Edm.	4-7	L	8-15-2
26	Nov. 30	at Buff.	2-6	L	8-16-2
27	Dec. 1	at Det.	3-7	L	8-17-2
28	Dec. 3	Buff.	6-4	W	9-17-2
29	Dec. 6	at Cgy.	2-3	L	9-18-2
30	Dec. 7	at Edm.	3-8	L	9-19-2
31	Dec. 9	at Van.	4-2	W	10-19-2
32	Dec. 13	Wash.	1-4	L	10-20-2
33	Dec. 15	Mtl.	6-4	W	11-20-2
34	Dec. 17	at Bos.	2-2	T	11-20-3
35	Dec. 18	Bos.	4-2	W	12-20-3
36	Dec. 21	at Mtl.	4-6	L	12-21-3
37	Dec. 23	at Winn.	5-4	W	13-21-3
38	Dec. 28	Hart.	4-4	T	13-21-4
39	Dec. 29	Tor.	5-6	L	13-22-4
40	Dec. 31	at Tor.	1-6	L	13-23-4
41	Jan. 3	at Cgy.	1-5	L	13-24-4
42	Jan. 4	at Edm.	2-4	L	13-25-4
43	Jan. 8	Bos.	2-4	L	13-26-4
44	Jan. 10	Wash.	4-4	T	13-26-5
45	Jan. 12	at Phila.	2-7	L	13-27-5
46	Jan. 14	Buff.	1-1	T	13-27-6
47	Jan. 17	NJ	7-4	W	14-27-6
48	Jan. 19	at NY	5-4	W	15-27-6
49	Jan. 21	Cgy.	4-3	W	16-27-6
50	Jan. 23	Hart.	0-5	L	16-28-6
51	Jan. 26	at Minn.	3-5	L	16-29-6
52	Jan. 28	at Wash.	1-4	L	17-29-6
53	Jan. 30	at Det.	4-3	W	18-29-6
54	Feb. 2	Mtl.	1-6	L	18-30-6
55	Feb. 4	Minn.	6-3	W	19-30-6
56	Feb. 5	NYI	2-3	L	19-31-6
57	Feb. 9	at Pitt.	2-5	L	19-32-6
58	Feb. 11	Pitt.	8-1	W	20-32-6
59	Feb. 13	at Mtl.	3-2	W	21-32-6
60	Feb. 16	at Van.	2-3	L	21-33-6
61	Feb. 18	at LA	3-11	L	21-34-6
62	Feb. 21	Winn.	4-3	W	22-34-6
63	Feb. 23	at Hart.	2-4	L	22-35-6
64	Feb. 25	NYR	2-7	L	22-36-6
65	Feb. 28	Van.	2-3	L	22-37-6
66	Mar. 2	at Bos.	2-5	L	22-38-6
67	Mar. 4	Buff.	6-2	W	23-38-6
68	Mar. 5	at Buff.	8-2	W	24-38-6
69	Mar. 7	Tor.	4-6	L	24-39-6
70	Mar. 9	Mtl.	2-5	L	24-40-6
71	Mar. 14	LA	0-4	L	24-41-6
72	Mar. 16	at Bos.	2-2	T	24-41-7
73	Mar. 18	NYR	8-3	W	25-41-7
74	Mar. 22	at Mtl.	0-8	L	25-42-7
75	Mar. 23	Hart.	6-3	W	26-42-7
76	Mar. 25	Buff.	4-1	W	27-42-7
77	Mar. 29	at Chi.	1-3	L	27-43-7
78	Mar. 30	at St. L.	3-4*	L	27-44-7
79	Apr. 1	Bos.	4-5	L	27-45-7
80	Apr. 2	at Buff.	2-4	L	27-46-7

\*Overtime Decision

## 1989-1990 QUEBEC NORDIQUES



12-61-7, 31 points, 5th Adams Div.

GM	DATE	OPP.	SCORE	W/L	REC.
1	Oct. 5	at Buff.	3-4	L	0-1-0
2	Oct. 7	Bos.	4-1	W	1-1-0
3	Oct. 8	Hart.	6-9	L	1-2-0
4	Oct. 12	at Phila.	2-4	L	1-3-0
5	Oct. 14	at Minn.	2-3	L	1-4-0
6	Oct. 17	Cgy.	8-8	T	1-4-1
7	Oct. 19	at Chi.	5-3	W	2-4-1
8	Oct. 21	Minm.	7-2	W	3-4-1
9	Oct. 25	at Hart.	0-2	L	3-5-1
10	Oct. 28	Edm.	3-6	L	3-6-1
11	Oct. 28	Edm.	3-6	L	3-7-1
12	Oct. 31	Chi.	3-5	L	3-8-1
13	Nov. 2	at Hart.	1-6	L	3-9-1
14	Nov. 4	St. L.	2-5	L	3-10-1
15	Nov. 5	Wash.	0-3	L	3-11-1
16	Nov. 8	at NJ	3-6	L	3-12-1
17	Nov. 9	at NYI	7-5	W	4-12-1
18	Nov. 11	Van.	3-2	W	5-12-1
19	Nov. 14	Winn.	3-5	L	5-13-1
20	Nov. 16	at Pitt.	2-8	L	5-14-1
21	Nov. 18	Det.	1-8	L	5-15-1
22	Nov. 21	Cgy.	4-4	T	5-15-2
23	Nov. 22	at Hart.	4-2	W	6-15-2
24	Nov. 25	Buff.	2-3	L	6-16-2
25	Nov. 26	at NYR	1-3	L	6-17-2
26	Nov. 29	at Mtl.	2-5	L	6-18-2
27	Nov. 30	Mtl.	2-6	L	6-19-2
28	Dec. 2	Pitt.	4-7	L	6-20-2
29	Dec. 5	Bos.	3-3	T	6-20-3
30	Dec. 9	Phila.	6-6	T	6-20-4
31	Dec. 10	LA	4-8	L	6-21-4
32	Dec. 13	at Edm.	1-5	L	6-22-4
33	Dec. 14	at Cgy.	2-8	L	6-23-4
34	Dec. 17	at Van.	2-2	T	6-23-5
35	Dec. 21	at LA	1-6	L	6-24-5
36	Dec. 23	Buff.	5-6	L	6-25-5
37	Dec. 26	Hart.	3-3	T	6-25-6
38	Dec. 30	NYI	6-3	W	7-25-6
39	Jan. 3	at Tor.	4-5	L	7-26-6
40	Jan. 4	at Det.	1-4	L	7-27-6
41	Jan. 6	at NYI	2-5	L	7-28-6
42	Jan. 9	Mtl.	2-2	W	8-28-6
43	Jan. 11	at Bos.	1-3	L	8-29-6
44	Jan. 13	NJ	4-5	L	8-30-6
45	Jan. 16	at Winn.	8-6	W	9-30-6
46	Jan. 18	at Minn.	4-7	L	9-31-6
47	Jan. 23	Bos.	2-9	L	9-32-6
48	Jan. 24	at Mtl.	3-7	L	9-33-6
49	Jan. 27	Det.	6-8	L	9-34-6
50	Jan. 30	Buff.	2-5	L	9-35-6
51	Jan. 31	at Buff.	3-6	L	9-36-6
52	Feb. 3	Hart.	1-5	L	9-37-6
53	Feb. 4	Bos.	2-3	L	9-38-6
54	Feb. 6	at Wash.	2-12	L	9-39-6
55	Feb. 8	at Bos.	1-5	L	9-40-6
56	Feb. 10	at Mtl.	2-7	L	9-41-6
57	Feb. 13	Van.	5-3	W	10-41-6
58	Feb. 15	at St. L.	2-9	L	10-42-6
59	Feb. 17	at LA	1-7	L	10-43-6
60	Feb. 21	at Hart.	2-3	L	10-44-6
61	Feb. 22	Mtl.	5-6	L	10-45-6
62	Feb. 24	St. L.	1-6	L	10-46-6
63	Feb. 26	Pitt.	3-2	W	11-46-6
64	Feb. 28	at Tor.	4-5	L	11-47-6
65	Mar. 3	Buff.	3-3	T	11-47-7
66	Mar. 4	at Buff.	3-5	L	11-48-7
67	Mar. 7	at Winn.	3-6	L	11-49-7
68	Mar. 9	at Wash.	3-4	L	11-50-7
69	Mar. 10	at NJ	3-9	L	11-51-7
70	Mar. 13	Edm.	1-4	L	11-52-7
71	Mar. 15	Chi.	3-6	L	11-53-7
72	Mar. 17	Phila.	6-3	W	12-53-7
73	Mar. 18	at Mtl.	3-8	L	12-54-7
74	Mar. 21	at Hart.	1-4	L	12-55-7
75	Mar. 22	at Bos.	3-7	L	12-56-7
76	Mar. 24	Tor.	3-4*	L	12-57-7
77	Mar. 27	NYR	4-7	L	12-58-7
78	Mar. 29	Mtl.	2-5	L	12-59-7
79	Mar. 31	Hart.	2-3	L	12-60-7
80	Apr. 1	at Buff.	2-5	L	12-61-7

\*Overtime Decision

## 1990-1991 QUEBEC NORDIQUES



16-50-14, 46 points, 5th Adams Div.

GM	DATE	OPP.	SCORE	W/L	REC.
1	Oct. 4	at Hart.	3-3	T	0-0-1
2	Oct. 6	at Bos.	1-7	L	0-1-1
3	Oct. 7	Bos.	2-5	L	0-2-1
4	Oct. 10	at Tor.	8-5	W	1-2-1
5	Oct. 12	at Buff.	4-2	W	2-2-1
6	Oct. 13	Buff.	4-4	T	2-2-2
7	Oct. 16	Hart.	1-1	T	2-2-3
8	Oct. 18	at Phila.	4-5	L	2-3-3
9	Oct. 20	Det.	5-3	W	3-3-3
10	Oct. 21	Van.	2-3	L	3-4-3
11	Oct. 25	at Pitt.	3-6	L	3-5-3
12	Oct. 27	NYR	1-4	L	3-6-3
13	Oct. 29	at NYR	0-5	L	3-7-3
14	Nov. 1	at Chi.	2-6	L	3-8-3
15	Nov. 3	Minm.	0-2	L	3-9-3
16	Nov. 6	Wash.	1-4	L	3-10-3
17	Nov. 8	at Minn.	2-3	L	3-11-3
18	Nov. 10	Phila.	2-5	L	3-12-3
19	Nov. 11	at Mtl.	4-5*	L	3-13-3
20	Nov. 13	at St. L.	2-4	L	3-14-3
21	Nov. 15	at Wash.	0-6	L	3-15-3
22	Nov. 17	Chi.	2-7	L	3-16-3
23	Nov. 19	Mtl.	2-5	L	3-17-3
24	Nov. 21	at Hart.	4-4	T	3-17-4
25	Nov. 24	Winn.	4-11	L	3-18-4
26	Nov. 25	LA	4-4	T	3-18-5
27	Nov. 28	at Hart.	4-3	W	4-18-5
28	Dec. 1	Buff.	4-2	W	5-18-5
29	Dec. 2	Cgy.	5-5	T	5-18-6
30	Dec. 5	at Edm.	2-3	L	5-19-6
31	Dec. 7	at Cgy.	5-3	W	6-19-6
32	Dec. 10	at Wash.	3-2*	W	7-19-6
33	Dec. 13	at Det.	2-5	L	7-20-6
34	Dec. 15	NYI	2-7	L	7-21-6
35	Dec. 18	Mtl.	6-4	W	8-21-6
36	Dec. 19	at Mtl.	1-1	T	8-21-7
37	Dec. 22	NJ	1-4	L	8-22-7
38	Dec. 23	at Buff.	3-10	L	8-23-7
39	Dec. 26	Hart.	1-4	L	8-24-7
40	Dec. 29	Wash.	4-3	W	9-24-7
41	Dec. 31	at NYI	3-6	L	9-25-7
42	Jan. 3	at St. L.	7-8	L	9-26-7
43	Jan. 5	at Mtl.	0-3	L	9-27-7
44	Jan. 8	Bos.	4-2	W	10-27-7
45	Jan. 10	at Bos.	3-5	L	10-28-7
46	Jan. 12	St. L.	4-4	T	10-28-8
47	Jan. 13	NYI	3-4	L	10-29-8
48	Jan. 17	at Phila.	1-5	L	10-30-8
49	Jan. 22	Tor.	4-4	T	10-30-9
50	Jan. 24	at NJ	1-6	L	10-31-9
51	Jan. 26	Pitt.	5-6	L	10-32-9
52	Jan. 29	Winn.	2-5	L	10-33-9
53	Jan. 31	at Buff.	4-1	W	11-33-9
54	Feb. 2	Minm.	4-6	L	11-34-9
55	Feb. 7	Mtl.	1-5	L	11-35-9
56	Feb. 9	NJ	3-1	W	12-35-9
57	Feb. 10	Bos.	4-7	L	12-36-9
58	Feb.				

# YEAR-BY-YEAR TEAM RESULTS

## 1991-1992 QUEBEC NORDIQUES

20-48-12, 52 points, 5th Adams Div.

GM	DATE	OPP.	SCORE	W/L	REC.
1	Oct 5	Hart.	4-6	L	1-0-0
2	Oct 8	at NJ	5-6	L	1-1-0
3	Oct 10	at Minn.	2-3	L	1-2-0
4	Oct 12	Buff.	4-5	L	1-3-0
5	Oct 13	NYI	1-1	T	1-3-1
6	Oct 17	at Phila.	3-5	L	1-4-1
7	Oct 19	Det.	1-6	L	1-5-1
8	Oct 23	at Minn.	2-3*	L	1-6-1
9	Oct 24	Mtl.	0-5	L	1-7-1
10	Oct 26	NJR	3-5	L	1-8-1
11	Oct 29	Winn.	7-2	W	2-8-1
12	Oct 31	at NYR	4-5	L	2-9-1
13	Nov 2	SJ	6-3	W	3-9-1
14	Nov 7	at Chi.	2-4	L	3-10-1
15	Nov 10	Wash.	3-10	L	3-11-1
16	Nov 12	at Hart.	4-5	L	3-12-1
17	Nov 14	at Bos.	2-5	L	3-13-1
18	Nov 16	Edm.	2-6	L	3-14-1
19	Nov 18	Pitt.	3-7	L	3-15-1
20	Nov 21	Mtl.	5-2	W	4-15-1
21	Nov 23	at Mtl.	3-5	L	4-16-1
22	Nov 25	Hart.	5-2	W	5-16-1
23	Nov 27	at Buff.	4-4	T	5-16-2
24	Nov 28	at St. L.	2-5	L	5-17-2
25	Nov 30	Buff.	4-3	W	6-17-2
26	Dec 3	Van.	3-0	W	7-17-2
27	Dec 5	at Bos.	2-2	T	7-17-3
28	Dec 7	LA	7-5	W	8-17-3
29	Dec 10	Bos.	5-2	W	9-17-3
30	Dec 12	at Det.	1-4	L	9-18-3
31	Dec 14	at Wash.	4-4	T	9-18-4
32	Dec 17	at Wash.	1-3	L	9-20-3
33	Dec 19	at Cgy.	5-5	T	9-20-4
34	Dec 21	at SJ	1-4	L	9-21-4
35	Dec 22	at Van.	6-6	T	9-21-5
36	Dec 26	Mtl.	1-4	L	9-22-5
37	Dec 28	Hart.	4-1	W	10-22-5
38	Dec 30	Tor.	5-2	W	11-22-5
39	Jan 2	at Hart.	1-4	L	11-23-5
40	Jan 4	at NYI	2-5	L	11-24-5
41	Jan 8	at Buff.	2-4	L	11-25-5
42	Jan 9	at Bos.	4-4	T	11-26-5
43	Jan 11	NYR	2-7	L	11-27-5
44	Jan 14	Cgy.	3-5	L	11-28-5
45	Jan 21	Van.	3-5	L	11-29-5
46	Jan 23	at Chi.	2-4	L	11-30-5
47	Jan 25	Winn.	2-1	W	12-30-5
48	Jan 28	Bos.	2-4	L	12-31-5
49	Jan 29	at Tor.	2-5	L	12-32-5
50	Jan 31	at Winn.	4-4	T	12-32-6
51	Feb 2	at Edm.	2-8	L	12-33-6
52	Feb 5	at Cgy.	3-5	L	12-34-6
53	Feb 8	Phila.	0-3	L	12-35-6
54	Feb 9	NJ	1-2	L	12-36-6
55	Feb 11	Wash.	3-4	L	12-37-6
56	Feb 13	at Phila.	2-3	L	12-38-6
57	Feb 15	at Mtl.	4-4	T	12-38-7
58	Feb 18	Minn.	4-0	W	13-38-7
59	Feb 20	at Pitt.	4-4	T	13-38-8
60	Feb 22	at Hart.	0-4	L	13-39-8
61	Feb 23	at Mtl.	3-3	T	13-39-9
62	Feb 25	at SJ	4-7	L	13-40-9
63	Feb 27	at LA	2-4	L	13-41-9
64	Mar 3	Buff.	4-4	T	13-41-10
65	Mar 5	at Hart.	10-4	W	14-41-10
66	Mar 7	Det.	4-4	T	14-41-11
67	Mar 9	Hart.	2-0	W	15-41-11
68	Mar 11	Mtl.	5-4	W	16-41-11
69	Mar 14	Bos.	4-5*	L	16-42-11
70	Mar 15	at Buff.	4-6	L	16-43-11
71	Mar 17	at Tor.	3-4*	L	16-44-11
72	Mar 19	at Pitt.	3-6	L	16-45-11
73	Mar 21	Winn.	4-2	W	17-45-11
74	Mar 24	NYI	5-2	W	18-45-11
75	Mar 26	Chi.	4-5*	L	18-46-11
76	Mar 28	at NJ	2-5	L	18-47-11
77	Mar 31	Bos.	4-5*	L	18-48-11
78	Apr 12	at Bos.	1-1	T	18-48-12
79	Apr 14	Buff.	7-3	W	19-48-12
80	Apr 15	at Buff.	4-3	W	20-48-12

\*Overtime Decision

## 1992-1993 QUEBEC NORDIQUES

47-27-10, 104 points, 2nd Adams Div.

GM	DATE	OPP.	SCORE	W/L	REC.
1	Oct 8	at Buff.	5-4	W	1-0-0
2	Oct 10	Ott.	9-2	W	2-0-0
3	Oct 13	Phila.	6-3	W	3-0-0
4	Oct 15	at Det.	4-2	W	4-0-0
5	Oct 17	St. L.	5-6	L	4-1-0
6	Oct 21	at Phila.	1-1	T	4-1-1
7	Oct 22	at Minn.	2-5	L	4-2-1
8	Oct 24	at TB	2-3	L	4-3-1
9	Oct 27	TB	4-3	W	5-3-1
10	Oct 29	at NYR	6-3	W	6-3-1
11	Oct 31	Winn.	3-2	W	7-3-1
12	Nov 3	at Hart.	3-3	T	7-3-2
13	Nov 5	at Bos.	4-6	L	7-4-2
14	Nov 7	Chi.	4-7	L	7-5-2
15	Nov 8	Cgy.	5-5	T	7-5-3
16	Nov 11	at Ott.	7-3	W	8-5-3
17	Nov 12	at Pitt.	4-4	T	8-5-4
18	Nov 14	NYR	6-3	W	9-5-4
19	Nov 17	at Tor.	3-1	W	10-5-4
20	Nov 19	Mtl.	4-3	W	11-5-4
21	Nov 21	Hart.	8-2	W	12-5-4
22	Nov 22	Wash.	4-6	L	12-6-4
23	Nov 25	at Buff.	1-1	T	12-6-5
24	Nov 26	at Tor.	5-4*	W	13-6-5
25	Nov 28	NJ	3-6	L	13-7-5
26	Nov 30	Bos.	3-4	L	13-8-5
27	Dec 3	at Phila.	2-3*	L	13-9-5
28	Dec 5	Minn.	4-7	L	13-10-5
29	Dec 7	Buff.	4-3	W	14-10-5
30	Dec 10	at LA	5-4	W	15-10-5
31	Dec 12	at SJ	8-7*	W	16-10-5
32	Dec 13	at Van.	3-3	T	16-10-6
33	Dec 16	at Mtl.	5-1	W	17-10-6
34	Dec 17	Mtl.	3-8	L	17-11-6
35	Dec 20	NYI	5-3	W	18-11-6
36	Dec 21	at Pitt.	4-7	L	18-12-6
37	Dec 26	Ott.	4-2	W	19-12-6
38	Dec 27	at Ott.	6-1	W	20-12-6
39	Dec 29	NJ	4-1	W	21-12-6
40	Dec 31	at Hart.	6-2	W	22-12-6
41	Jan 2	Det.	2-6	L	22-13-6
42	Jan 5	at NYI	2-1	W	23-13-6
43	Jan 7	at Bos.	3-2*	W	24-13-6
44	Jan 9	at Hart.	2-4	L	24-14-6
45	Jan 14	Mtl.	3-5	L	24-15-6
46	Jan 16	SJ	4-1	W	25-15-6
47	Jan 19	at Ott.	5-2	W	26-15-6
48	Jan 22	at Buff.	2-6	L	26-16-6
49	Jan 23	Buff.	4-3	W	27-16-6
50	Jan 26	Bos.	4-4	T	27-16-7
51	Jan 28	at Phila.	6-3	W	28-16-7
52	Jan 29	at Wash.	3-3	T	28-16-8
53	Feb 2	LA	3-2	W	29-16-8
54	Feb 3	Bos.	1-4	L	29-17-8
55	Feb 9	Van.	1-5	L	29-18-8
56	Feb 12	at Cgy.	4-4	T	29-18-9
57	Feb 14	at Edm.	3-2*	W	30-18-9
58	Feb 17	Ott.	6-4	W	31-18-9
59	Feb 20	at TB	5-2	W	32-18-9
60	Feb 21	at NYI	5-2	W	33-18-9
61	Feb 23	Edm.	6-3	W	34-18-9
62	Feb 25	NYI	6-4	W	35-18-9
63	Feb 27	Hart.	3-5	L	35-19-9
64	Feb 28	at Ott.	4-6	L	35-20-9
65	Mar 2	at Winn.	7-4	W	36-20-9
66	Mar 4	at Chi.	3-3	T	36-20-10
67	Mar 6	NYR	10-2	W	37-20-10
68	Mar 8	Hart.	2-4	L	37-21-10
69	Mar 10	Buff.	4-7	L	37-22-10
70	Mar 13	at Mtl.	5-2	W	38-22-10
71	Mar 15	Tor.	4-2	L	39-22-10
72	Mar 18	Mtl.	2-5	L	39-23-10
73	Mar 20	at NJ	5-0	W	40-23-10
74	Mar 23	at Wash.	1-5	L	40-24-10
75	Mar 27	Phila.	8-3	W	41-24-10
76	Mar 28	at NYR	3-2	W	42-24-10
77	Mar 31	at Mtl.	6-2	W	43-24-10
78	Apr 1	at Ott.	4-2	W	44-24-10
79	Apr 3	Pitt.	3-5	L	44-25-10
80	Apr 6	Bos.	1-7	L	44-26-10
81	Apr 8	at Bos.	2-6	L	44-27-10
82	Apr 10	Hart.	6-3	W	45-27-10
83	Apr 11	at Buff.	3-1	L	45-27-10
84	Apr 13	Ott.	6-2	W	47-27-10

\*Overtime Decision

## 1993-1994 QUEBEC NORDIQUES

34-42-8, 76 points, 5th Northeast Div.

GM	DATE	OPP.	SCORE	W/L	REC.
1	Oct 6	at Ott.	5-5	T	0-0-1
2	Oct 9	at Bos.	3-7	L	0-1-1
3	Oct 10	at Pitt.	7-4	W	1-1-1
4	Oct 13	at NYR	4-6	L	1-2-1
5	Oct 16	at Mtl.	5-2	W	2-2-1
6	Oct 18	Mtl.	2-4	L	2-3-1
7	Oct 20	at Hart.	5-2	W	3-3-1
8	Oct 21	at Chi.	2-3	L	3-4-1
9	Oct 23	Dalh.	3-2	W	4-4-1
10	Oct 26	at Pitt.	7-3	W	4-5-1
11	Oct 28	at Pitt.	7-3	W	5-5-1
12	Oct 30	Det.	3-5	L	5-6-1
13	Nov 2	TB	8-2	W	6-6-1
14	Nov 4	at Phila.	1-4	L	6-7-1
15	Nov 6	NYR	2-4	L	6-8-1
16	Nov 7	Fla.	1-3	L	6-9-1
17	Nov 9	at Wash.	1-2	L	6-10-1
18	Nov 14	at TB	3-4	L	6-11-1
19	Nov 19	at Fla.	5-2	W	7-11-1
20	Nov 20	Winn.	5-5	T	7-11-2
21	Nov 23	Mtl.	1-1	T	7-11-3
22	Nov 25	LA	8-6	W	8-11-3
23	Nov 27	Buff.	2-2	T	8-11-4
24	Nov 30	Bos.	2-5	L	8-12-4
25	Dec 3	at NYI	3-2	W	9-12-4
26	Dec 4	Van.	3-1	W	10-12-4
27	Dec 7	Cgy.	4-4	T	10-12-5
28	Dec 9	at NYJ	3-2	W	11-12-5
29	Dec 11	Ott.	5-2	W	12-12-5
30	Dec 13	Wash.	5-3	W	13-12-5
31	Dec 16	at Phila.	2-3	L	13-13-5
32	Dec 19	SJ	2-6	L	13-14-5
33	Dec 21	at NYI	7-5	W	14-14-5
34	Dec 21	at Ott.	1-2	L	14-15-5
35	Dec 23	at Winn.	2-5	L	14-16-5
36	Dec 28	TB	1-4	L	14-17-5
37	Dec 29	NYI	5-3	W	15-17-5
38	Dec 31	at Pitt.	5-4	W	16-17-5
39	Jan 2	at Dalh.	6-4	W	17-17-5
40	Jan 4	at LA	1-5	L	17-18-5
41	Jan 5	Mtl.	0-4	L	17-19-5
42	Jan 6	at Edm.	6-1	W	17-20-5
43	Jan 11	at Cgy.	0-1	L	17-21-5
44	Jan 12	at Van.	3-4	L	17-22-5
45	Jan 15	Wash.	0-4	L	17-23-5
46	Jan 18	Pitt.	6-3	W	18-23-5
47	Jan 25	Phila.	6-4	W	19-23-5
48	Jan 27	Pitt.	0-3	L	19-24-5
49	Jan 29	at Hart.	3-2	W	20-24-5
50	Jan 31	at Bos.	3-4	L	20-25-5
51	Feb 1	Hart.	1-2	L	20-26-5
52	Feb 3	at NYI	4-3	W	21-26-5
53	Feb 5	NYI	2-3	L	21-27-5
54	Feb 8	Bos.	1-6	L	21-28-5
55	Feb 12	at Mtl.	2-5	L	21-29-5
56	Feb 14	NYR	2-1	W	21-30-5
57	Feb 17	at SJ	8-2	W	22-30-5
58	Feb 18	at Ana.	1-		

# YEAR-BY-YEAR TEAM RESULTS

## 1994-1995

### QUEBEC NORDIQUES

30-13-5, 65 points, 1st Northeast Div.

GM	DATE	OPP.	SCORE	W/L	REC.
1	Jan. 21	at Phila.	3-1	W	1-0-0
2	Jan. 24	Wash.	5-1	W	2-0-0
3	Jan. 27	at Buff.	7-3	W	3-0-0
4	Jan. 28	NVR	2-0	W	4-0-0
5	Jan. 31	Phila.	5-2	W	5-0-0
6	Feb. 2	at NJ	4-5	L	5-1-0
7	Feb. 4	NJ	2-0	W	6-1-0
8	Feb. 5	Hart.	3-1	W	7-1-0
9	Feb. 8	at Hart.	3-2	W	8-1-0
10	Feb. 9	at Bos.	4-3	W	9-1-0
11	Feb. 11	Ott.	5-2	W	10-1-0
12	Feb. 14	at NYI	3-2	W	11-1-0
13	Feb. 16	at Phila.	4-2	L	12-1-0
14	Feb. 18	at Wash.	2-4	L	12-2-0
15	Feb. 19	at Fla.	4-1	W	13-2-0
16	Feb. 21	at Phila.	4-5	L	13-3-0
17	Feb. 23	Phila.	6-6	T	13-3-1
18	Feb. 25	Bos.	1-1	T	13-3-2
19	Feb. 27	Pitt.	5-7	L	13-4-2
20	Mar. 1	TB	8-2	W	14-4-2
21	Mar. 4	Buff.	1-1	T	14-4-3
22	Mar. 6	NJ	6-3	W	15-4-3
23	Mar. 7	at Pitt.	5-4	W	16-4-3
24	Mar. 9	at Hart.	1-2	L	16-5-3
25	Mar. 11	NYI	2-1	W	17-5-3
26	Mar. 16	Pitt.	3-2	W	18-5-3
27	Mar. 18	at Mil.	4-5	L	18-6-3
28	Mar. 20	Fla.	5-4*	W	19-6-3
29	Mar. 22	Bos.	6-2	W	20-6-3
30	Mar. 25	NVR	2-1	W	21-6-3
31	Mar. 26	at Ott.	11-4	W	22-6-3
32	Mar. 28	at Buff.	3-5	L	22-7-3
33	Mar. 30	at NVR	5-4	W	23-7-3
34	Mar. 31	at Wash.	4-6	L	23-8-3
35	Apr. 2	Ott.	7-5	W	24-8-3
36	Apr. 5	at Mil.	5-6	L	24-9-3
37	Apr. 6	Mtl.	3-2	W	25-9-3
38	Apr. 8	at Ott.	2-2	T	25-9-4
39	Apr. 12	at Bos.	4-0	W	26-9-4
40	Apr. 14	Buff.	5-2	W	27-9-4
41	Apr. 16	Wash.	4-2	W	28-9-4
42	Apr. 18	at NYI	2-5	L	28-10-4
43	Apr. 20	at Fla.	2-5	L	28-11-4
44	Apr. 22	at Fla.	2-4	L	28-12-4
45	Apr. 26	Mtl.	1-1	T	28-12-5
46	Apr. 29	TB	4-1	W	29-12-5
47	Apr. 30	at NJ	2-4	L	29-13-5
48	May 3	Hart.	4-1	W	30-13-5

\*Overtime Decision

## 1995-1996

### COLORADO AVALANCHE

47-25-10, 104 points, 1st Pacific Div.

GM	DATE	OPP.	SCORE	W/L	REC.
1	Oct. 6	Det.	3-2	W	1-0-0
2	Oct. 7	at LA	2-4	L	1-1-0
3	Oct. 9	Pitt.	6-6	T	1-1-1
4	Oct. 11	Bos.	3-1	W	2-1-1
5	Oct. 13	at Wash.	1-3	L	2-2-1
6	Oct. 14	at St. L.	1-4	L	2-3-1
7	Oct. 18	Wash.	4-2	W	3-3-1
8	Oct. 23	Ana.	3-1	W	4-3-1
9	Oct. 25	at Cgy.	3-2	W	5-3-1
10	Oct. 27	Buff.	5-4	W	6-3-1
11	Oct. 30	at Dall.	6-1	W	7-3-1
12	Nov. 1	Cgy.	6-1	W	8-3-1
13	Nov. 3	at Winn.	5-2	W	9-3-1
14	Nov. 5	at Chi.	7-3	W	10-3-1
15	Nov. 9	Dall.	1-1	T	10-3-2
16	Nov. 11	at Van.	8-4	W	11-3-2
17	Nov. 15	at Ana.	3-7	L	11-4-2
18	Nov. 17	at Cgy.	5-3	W	12-4-2
19	Nov. 18	Cgy.	5-2	W	13-4-2
20	Nov. 20	at Edm.	3-2	T	13-4-3
21	Nov. 22	Chi.	6-2	W	14-4-3
22	Nov. 25	at Mtl.	2-2	T	14-4-4
23	Nov. 28	at NYI	7-3	W	15-4-4
24	Nov. 29	at NJ	3-4*	L	15-5-4
25	Dec. 1	at NVR	3-5	L	15-6-4
26	Dec. 3	Dal.	6-7	L	15-7-4
27	Dec. 5	SJ	12-2	W	16-7-4
28	Dec. 7	Edm.	3-5	L	16-8-4
29	Dec. 9	at Ott.	7-3	W	17-8-4
30	Dec. 11	at Tor.	5-1	W	18-8-4
31	Dec. 13	at Buff.	3-4	L	18-9-4
32	Dec. 15	at Hart.	2-4	L	18-10-4
33	Dec. 18	Van.	2-4	L	18-11-4
34	Dec. 20	at Edm.	4-1	W	19-11-4
35	Dec. 22	St. L.	3-1	W	20-11-4
36	Dec. 23	at LA	2-2	T	20-11-5
37	Dec. 26	at SJ	5-1	W	21-11-5
38	Dec. 29	Tor.	3-2	W	22-11-5
39	Jan. 3	NJ	0-1	L	22-12-5
40	Jan. 4	Phila.	2-2	T	22-12-6
41	Jan. 6	at Tor.	2-5	L	22-13-6
42	Jan. 9	at Bos.	3-0	W	23-13-6
43	Jan. 10	Fla.	4-4	T	23-13-7
44	Jan. 14	Cgy.	4-2	W	23-13-8
45	Jan. 16	at Pitt.	5-2	W	24-13-8
46	Jan. 17	at Det.	3-3	L	24-14-8
47	Jan. 22	NYI	4-3	W	25-14-8
48	Jan. 25	Van.	2-2	T	25-14-9
49	Jan. 27	at SJ	4-3*	W	26-14-9
50	Jan. 31	at Ana.	1-2	L	26-15-9
51	Feb. 1	Winn.	6-4	W	27-15-9
52	Feb. 3	NVR	7-1	W	28-15-9
53	Feb. 5	Mtl.	4-2	W	29-15-9
54	Feb. 7	TB	4-4	T	29-15-10
55	Feb. 9	Hart.	2-3*	L	29-16-10
56	Feb. 11	at Phila.	5-3	W	30-16-10
57	Feb. 15	at TB	2-4	L	30-17-10
58	Feb. 16	at Fla.	5-4*	W	31-17-10
59	Feb. 19	Edm.	7-5	W	32-17-10
60	Feb. 23	LA	6-2	W	33-17-10
61	Feb. 25	Ott.	4-2	W	34-17-10
62	Feb. 26	Ana.	3-2	W	35-17-10
63	Feb. 29	at Chi.	3-4	L	35-18-10
64	Mar. 1	Chi.	5-3	W	36-18-10
65	Mar. 3	Tor.	4-0	W	37-18-10
66	Mar. 5	SJ	3-5	L	37-19-10
67	Mar. 8	Det.	2-4	L	37-20-10
68	Mar. 9	at Van.	7-5	W	38-20-10
69	Mar. 13	at Ana.	0-4	L	38-21-10
70	Mar. 17	Edm.	8-1	W	39-21-10
71	Mar. 19	at Van.	4-3	W	40-21-10
72	Mar. 20	at LA	5-2	W	41-21-10
73	Mar. 22	at Det.	0-7	L	41-22-10
74	Mar. 24	at Winn.	5-2	W	42-22-10
75	Mar. 27	Winn.	1-3	L	42-23-10
76	Mar. 28	at SJ	8-3	W	43-23-10
77	Apr. 3	St. L.	3-6	L	43-24-10
78	Apr. 6	SJ	5-1	W	44-24-10
79	Apr. 7	at Dal.	4-1	W	45-24-10
80	Apr. 10	Ana.	7-3	W	46-24-10
81	Apr. 11	at St. L.	3-2	W	47-24-10
82	Apr. 14	LA	4-5*	L	47-25-10

\*Overtime Decision

## 1996-1997

### COLORADO AVALANCHE

49-24-9, 107 points, 1st Pacific Div.

GM	DATE	OPP.	SCORE	W/L	REC.
1	Oct. 4	at St. L.	2-4	L	0-1-0
2	Oct. 5	at Dal.	1-4	L	0-2-0
3	Oct. 8	SJ	6-0	W	1-2-0
4	Oct. 11	Ana.	6-8	T	1-2-1
5	Oct. 11	at Chi.	2-0	W	2-2-1
6	Oct. 15	Edm.	7-2	W	3-2-1
7	Oct. 17	Fla.	1-2	L	3-3-1
8	Oct. 19	Van.	9-2	W	4-3-1
9	Oct. 22	at Cgy.	1-5	L	4-4-1
10	Oct. 23	at Van.	4-1	W	5-4-1
11	Oct. 26	at Edm.	4-2	W	6-4-1
12	Oct. 28	Wash.	1-0	W	7-4-1
13	Oct. 30	St. L.	6-3	W	8-4-1
14	Nov. 2	Buff.	0-0	T	8-4-2
15	Nov. 6	at Ana.	1-1	T	8-4-3
16	Nov. 6	at SJ	4-1	W	9-4-3
17	Nov. 8	at Phx.	4-1	W	10-4-3
18	Nov. 9	Mtl.	5-2	W	11-4-3
19	Nov. 11	at NYI	6-2	W	12-4-3
20	Nov. 13	at Det.	4-1	W	13-4-3
21	Nov. 14	at Buff.	4-5	L	13-5-3
22	Nov. 16	Hart.	4-4	T	13-5-4
23	Nov. 20	Phx.	6-0	W	14-5-4
24	Nov. 22	NYI	3-2	W	15-5-4
25	Nov. 27	LA	2-5	L	15-6-4
26	Nov. 30	NJ	2-1	W	16-6-4
27	Dec. 4	Edm.	2-0	W	17-6-4
28	Dec. 6	St. L.	3-4	L	17-7-4
29	Dec. 7	at LA	2-4	L	17-8-4
30	Dec. 11	at Tor.	6-1	W	18-8-4
31	Dec. 14	at Cgy.	1-4	L	18-9-4
32	Dec. 17	Det.	4-3	W	19-9-4
33	Dec. 18	at Edm.	4-4	T	19-9-5
34	Dec. 21	Tor.	2-6	L	19-10-5
35	Dec. 23	Cgy.	4-3	W	20-10-5
36	Dec. 28	at LA	5-2	W	21-10-5
37	Dec. 29	Dal.	3-2	W	22-10-5
38	Dec. 31	at Chi.	4-1	W	23-10-5
39	Jan. 2	Cgy.	3-2	W	24-10-5
40	Jan. 4	Phila.	4-4	T	24-10-6
41	Jan. 6	at NVR	2-2	T	24-10-7
42	Jan. 8	at NJ	1-1	T	24-10-8
43	Jan. 9	at Ott.	2-0	W	25-10-8
44	Jan. 11	at Tor.	3-2	W	26-10-8
45	Jan. 15	TB	4-2	W	27-10-8
46	Jan. 20	at Fla.	4-2	W	28-10-8
47	Jan. 21	at TB	2-3*	L	28-11-8
48	Jan. 23	at Pitt.	4-3*	W	29-11-8
49	Jan. 25	at Bos.	1-4	L	29-12-8
50	Jan. 27	at Tor.	5-2	W	30-12-8
51	Jan. 29	LA	6-3	W	31-12-8
52	Feb. 1	at SJ	1-2	L	31-13-8
53	Feb. 2	at Ana.	5-2	W	32-13-8
54	Feb. 8	Chi.	2-4	L	32-14-8
55	Feb. 11	LA	3-1	W	33-14-8
56	Feb. 13	at Phx.	3-2	W	34-14-8
57	Feb. 15	at St. L.	5-2	W	35-14-8
58	Feb. 18	Bos.	3-2*	W	36-14-8
59	Feb. 21	at Edm.	4-3*	W	37-14-8
60	Feb. 23	Ott.	4-3	W	38-14-8
61	Feb. 25	at LA	1-3	L	38-15-8
62	Feb. 27	Dal.	2-6	L	38-16-8
63	Mar. 1	Chi.	2-1	W	39-16-8
64	Mar. 3	Van.	5-1	W	40-16-8
65	Mar. 5	at Mtl.	7-3	W	41-16-8
66	Mar. 8	at Wash.	3-6	L	41-17-8
67	Mar. 9	Ana.	2-2	T	41-17-9
68	Mar. 12	Cgy.	2-3	L	41-18-9
69	Mar. 14	Pitt.	6-3	W	42-18-9
70	Mar. 16	Det.	4-2	W	43-18-9
71	Mar. 18	Van.	4-2	W	44-18-9
72	Mar. 21	Ana.	4-3	W	45-18-9
73	Mar. 23	at Phila.	0-2	L	45-19-9
74	Mar. 25	at Hart.	4-0	W	46-19-9
75	Mar. 26	at Det.	5-6*	L	46-20-9
76	Mar. 29	Tor.	2-3	L	46-21-9
77	Apr. 2	at Cgy.	5-1	W	47-21-9
78	Apr. 4	at SJ	6-7*	L	47-22-9
79	Apr. 6	Phx.	2-1	W	48-22-9
80	Apr. 9	SJ	1-4	L	48-23-9
81	Apr. 11	at Dal.	2-1	W	49-23-9
82	Apr. 13	LA	2-4	L	49-24-9

\*Overtime Decision

# YEAR-BY-YEAR TEAM RESULTS

## 1997-1998 COLORADO AVALANCHE

39-26-17, 95 points, 1st Pacific Div.



GM	DATE	OPP.	SCORE	W/L	REC.
1	Oct. 1	Dal.	2-2	T	0-0-1
2	Oct. 3	at Cgy.	4-1	W	1-0-1
3	Oct. 5	at Edm.	3-0	W	2-0-1
4	Oct. 7	Bos.	3-2	T	3-0-1
5	Oct. 9	SJ	3-2	W	4-0-1
6	Oct. 11	Phx.	3-3	T	4-0-2
7	Oct. 15	at Edm.	6-2	W	5-0-2
8	Oct. 17	at Cgy.	5-6*	L	5-1-2
9	Oct. 19	at Van.	4-4	T	5-1-3
10	Oct. 22	Wash.	4-3	W	6-1-3
11	Oct. 24	Car.	3-3	T	6-1-4
12	Oct. 25	at Dal.	1-3	L	6-2-4
13	Oct. 28	Buff.	3-2	W	7-2-4
14	Oct. 30	at St. L.	2-2	T	7-2-5
15	Nov. 1	Cgy.	3-3	T	7-2-6
16	Nov. 5	NYR	2-4	L	7-3-6
17	Nov. 8	St. L.	4-1	W	8-3-6
18	Nov. 11	at Det.	2-0	W	9-3-6
19	Nov. 13	at Phila.	2-1	W	10-3-6
20	Nov. 14	at NJ	1-4	L	10-4-6
21	Nov. 16	at NYR	1-4	L	10-5-6
22	Nov. 18	at Wash.	6-6	T	10-5-7
23	Nov. 21	Tor.	3-1	W	11-5-7
24	Nov. 23	LA	1-2*	L	11-6-7
25	Nov. 26	at Fla.	3-3	T	11-6-8
26	Nov. 28	at Bos.	3-2	W	12-6-8
27	Nov. 29	at Car.	3-2	W	13-6-8
28	Dec. 2	Edm.	4-2	W	14-6-8
29	Dec. 4	at Chi.	2-1	W	15-6-8
30	Dec. 6	Van.	6-4	W	16-6-8
31	Dec. 8	at Mtl.	2-4	L	16-7-8
32	Dec. 10	at Tor.	2-2	T	16-7-9
33	Dec. 12	at Cgy.	1-3	L	16-8-9
34	Dec. 13	at Van.	5-2	W	17-8-9
35	Dec. 15	Tor.	3-2	W	18-8-9
36	Dec. 17	Det.	2-2	T	18-8-10
37	Dec. 19	Pitt.	3-3	T	18-8-11
38	Dec. 23	LA	5-1	W	19-8-11
39	Dec. 27	at Edm.	5-1	W	20-8-11
40	Dec. 29	Mtl.	1-1	T	20-8-12
41	Dec. 31	NYI	3-1	W	21-8-12
42	Jan. 2	at Buff.	2-2	T	21-8-13
43	Jan. 3	at Pitt.	5-4*	W	22-8-13
44	Jan. 6	Cgy.	1-3	L	22-9-13
45	Jan. 8	Van.	4-4	T	22-9-14
46	Jan. 10	Ott.	3-3	T	22-9-15
47	Jan. 12	Fla.	3-1	W	23-9-15
48	Jan. 14	at Ana.	2-0	W	24-9-15
49	Jan. 15	SJ	2-2	T	24-9-16
50	Jan. 21	at Dal.	2-3	L	24-10-16
51	Jan. 22	Ana.	3-4	L	24-11-16
52	Jan. 24	Dal.	2-3	L	24-12-16
53	Jan. 26	Edm.	2-1*	W	25-12-16
54	Jan. 28	Van.	6-1	W	26-12-16
55	Jan. 31	at SJ	2-5	L	26-13-16
56	Feb. 2	at Van.	2-1	W	27-13-16
57	Feb. 5	Chi.	4-2	W	28-13-16
58	Feb. 7	Phila.	3-2	W	29-13-16
59	Feb. 25	at Phx.	4-2	W	30-13-16
60	Feb. 26	Phx.	3-0	W	31-13-16
61	Feb. 28	Chi.	0-4	L	31-14-16
62	Mar. 2	Edm.	4-5*	L	31-15-16
63	Mar. 4	at Tor.	5-3	W	32-15-16
64	Mar. 5	at Ott.	2-4	L	32-16-16
65	Mar. 7	at NYI	4-2	W	33-16-16
66	Mar. 9	TB	1-2	L	33-17-16
67	Mar. 11	St. L.	3-2	W	34-17-16
68	Mar. 14	at LA	2-5	L	34-18-16
69	Mar. 15	at Ana.	3-5	L	34-19-16
70	Mar. 19	at Phx.	4-3	W	35-19-16
71	Mar. 21	at SJ	2-0	W	36-19-16
72	Mar. 26	NJ	0-2	L	36-20-16
73	Mar. 28	Ana.	5-3	W	37-20-16
74	Mar. 30	at Bos.	1-4	L	37-21-16
75	Apr. 1	at Det.	0-2	L	37-22-16
76	Apr. 2	at Chi.	1-2	L	37-23-16
77	Apr. 4	at St. L.	1-4	L	37-24-16
78	Apr. 6	LA	1-3	L	37-25-16
79	Apr. 11	at LA	3-4	L	37-26-16
80	Apr. 13	at Ana.	2-2	T	37-26-17
81	Apr. 16	SJ	4-1	W	38-26-17
82	Apr. 18	Det.	4-3	W	39-26-17

\*Overtime Decision

## 1998-1999 COLORADO AVALANCHE

44-28-10, 98 pts, 1st Northwest Div.



GM	DATE	OPP.	SCORE	W/L	REC.
1	Oct. 10	Ott.	3-4	L	0-1-0
2	Oct. 12	Buff.	0-3	L	0-2-0
3	Oct. 14	Bos.	0-3	L	0-3-0
4	Oct. 14	at Phx.	5-1	W	0-4-0
5	Oct. 18	at LA	5-5	T	0-4-1
6	Oct. 24	Edm.	6-4	W	1-4-1
7	Oct. 26	Phx.	1-5	L	1-5-1
8	Oct. 29	SJ	4-2	W	2-5-1
9	Oct. 31	at Nash.	2-3	L	2-6-1
10	Nov. 2	at Car.	3-2	W	3-6-1
11	Nov. 4	at Tor.	0-3	L	3-7-1
12	Nov. 6	at Edm.	5-2	W	4-7-1
13	Nov. 8	at Cgy.	1-3	L	4-8-1
14	Nov. 10	at Phx.	1-1	T	4-8-2
15	Nov. 11	TB	5-2	W	5-8-2
16	Nov. 15	at Van.	2-1	W	6-8-2
17	Nov. 17	NYI	5-2	W	7-8-2
18	Nov. 19	Van.	0-5	L	7-9-2
19	Nov. 21	at Mtl.	3-2	W	8-9-2
20	Nov. 25	at Edm.	0-3	L	8-10-2
21	Nov. 28	NJ	2-3	L	8-11-2
22	Dec. 2	Det.	4-2	W	9-11-2
23	Dec. 4	St. L.	2-0	W	10-11-2
24	Dec. 5	at St. L.	3-1	W	11-11-2
25	Dec. 8	at NYI	2-1	W	12-11-2
26	Dec. 9	at NYR	2-1	W	13-11-2
27	Dec. 12	at NJ	3-5	L	13-12-2
28	Dec. 14	St. L.	0-0	T	13-12-3
29	Dec. 17	at Van.	1-2	L	13-13-3
30	Dec. 19	at SJ	1-2	L	13-14-3
31	Dec. 21	at Ana.	4-2	W	14-14-3
32	Dec. 22	Ana.	0-1	L	14-15-3
33	Dec. 26	Dal.	2-4	L	14-16-3
34	Dec. 27	at Cgy.	2-1	W	15-16-3
35	Dec. 29	at Van.	4-2	W	16-16-3
36	Dec. 31	NYR	3-6	L	16-17-3
37	Jan. 2	at LA	2-4	L	16-18-3
38	Jan. 4	Mtl.	4-3	W	17-18-3
39	Jan. 6	Fla.	2-2	T	17-18-4
40	Jan. 9	at Det.	2-3	L	17-19-4
41	Jan. 10	at Chi.	3-2*	W	18-19-4
42	Jan. 12	Chi.	4-1	W	19-19-4
43	Jan. 16	St. L.	2-0	W	20-19-4
44	Jan. 19	at LA	5-4	W	21-19-4
45	Jan. 21	Cgy.	4-2	W	22-19-4
46	Jan. 27	at Ana.	4-3	W	23-19-4
47	Jan. 28	Ana.	6-2	W	24-19-4
48	Jan. 30	SJ	5-0	W	25-19-4
49	Feb. 2	at Bos.	3-2	W	26-19-4
50	Feb. 3	at Buff.	5-3	W	27-19-4
51	Feb. 5	at Det.	3-1	W	28-19-4
52	Feb. 7	at Dal.	3-0	W	29-19-4
53	Feb. 9	Cgy.	1-2	L	29-20-4
54	Feb. 13	Phx.	1-4	L	29-21-4
55	Feb. 14	Phila.	4-4	T	29-21-5
56	Feb. 19	at Nash.	4-2	W	29-21-6
57	Feb. 21	at Dal.	1-1	T	29-21-7
58	Feb. 23	Van.	4-4	T	29-21-8
59	Feb. 25	Pitt.	2-3	L	29-22-8
60	Feb. 27	Nash.	3-1	W	30-22-8
61	Mar. 1	Edm.	3-4	L	30-23-8
62	Mar. 3	at Fla.	7-5	W	31-23-8
63	Mar. 4	at TB	1-2	L	31-24-8
64	Mar. 7	at Pitt.	3-1	W	32-24-8
65	Mar. 9	at Wash.	3-2*	W	33-24-8
66	Mar. 11	at Phila.	5-3	W	34-24-8
67	Mar. 14	Det.	1-3	L	34-25-8
68	Mar. 18	Car.	3-2	W	35-25-8
69	Mar. 20	Chi.	5-5	T	35-25-9
70	Mar. 21	at Chi.	3-4	L	35-26-9
71	Mar. 24	Van.	5-2	W	36-26-9
72	Mar. 26	Wash.	3-1	W	37-26-9
73	Mar. 28	LA	7-2	W	38-26-9
74	Mar. 30	Cgy.	3-3	T	38-26-10
75	Mar. 31	at SJ	3-2	W	39-26-10
76	Apr. 3	Edm.	5-2	W	40-26-10
77	Apr. 5	LA	4-1	W	41-26-10
78	Apr. 7	Nash.	4-1	W	42-26-10
79	Apr. 11	at St. L.	4-2	W	43-26-10
80	Apr. 15	at Cgy.	1-5	L	43-27-10
81	Apr. 16	at Edm.	1-5	L	43-28-10
82	Apr. 18	Dal.	2-1	W	44-28-10

\*Overtime Decision

## 1999-2000 COLORADO AVALANCHE

42-28-11-1, 98 points, 1st Northwest Div.



GM	DATE	OPP.	SCORE	W/L	REC.
1	Oct. 5	at Nash.	3-2	W	1-0-0
2	Oct. 6	at Tor.	1-2	L	1-1-0
3	Oct. 8	at Pitt.	3-3	T	1-1-1
4	Oct. 11	at NYI	4-2	W	1-2-1
5	Oct. 11	at Bos.	3-4	T	1-2-2
6	Oct. 13	Bos.	2-1	W	2-2-2
7	Oct. 16	Ott.	3-1	W	3-2-2
8	Oct. 20	at Mtl.	2-1	W	4-2-2
9	Oct. 21	at Ott.	1-4	L	4-3-2
10	Oct. 23	at Atl.	3-2*	W	5-3-2
11	Oct. 27	at Det.	3-5	L	5-4-2
12	Oct. 28	at Phila.	4-5*	OL	5-5-2
13	Oct. 30	Phx.	3-5	L	5-6-2
14	Nov. 3	St. L.	5-0	W	6-6-2
15	Nov. 3	NYR	4-1	W	7-6-2
16	Nov. 11	at LA	2-5	L	7-7-2
17	Nov. 13	at Cgy.	5-2	W	8-7-2
18	Nov. 15	at Van.	2-2	T	8-7-3
19	Nov. 17	Fla.	1-2	L	8-8-3
20	Nov. 19	NYI	2-3	L	8-9-3
21	Nov. 22	at NYI	3-2*	W	9-9-3
22	Nov. 23	LA	2-6	L	9-10-3
23	Nov. 26	at Phx.	0-7	L	9-11-3
24	Nov. 27	Cgy.	3-1	W	10-11-3
25	Nov. 30	Phx.	4-0	W	11-11-3
26	Dec. 1	at Edm.	1-3	L	11-12-3
27	Dec. 4	Car.	3-1	W	12-12-3
28	Dec. 6	Van.	5-2	W	13-12-3
29	Dec. 8	at SJ	2-4	L	13-13-3
30	Dec. 10	at Ana.	2-1	W	14-13-3
31	Dec. 12	at Van.	3-2*	W	15-13-3
32	Dec. 15	Ana.	2-4	L	15-14-3
33	Dec. 17	at Det.	2-5	L	15-15-3
34	Dec. 18	at Nash.	2-2	T	15-15-4
35	Dec. 20	at Car.	4-2	W	16-15-4
36	Dec. 23	at Buff.	1-2	L	16-16-4
37	Dec. 27	St. L.	5-1	W	17-16-4
38	Dec. 29	LA	4-2	W	18-16-4
39	Jan. 3	Edm.	2-2	T	18-16-5
40	Jan. 5	Cgy.	4-0	W	19-16-5
41	Jan. 7	Mtl.	4-1	W	20-16-5
42	Jan. 9	at Chi.	3-5	L	20-17-5
43	Jan. 11	Nash.	4-2	W	21-17-5
44	Jan. 13	Pitt.	4-3	W	22-17-5
45	Jan. 15	Chi.	3-1	W	23-17-5
46	Jan. 17	Phx.	4-0	W	24-17-5
47	Jan. 19	SJ	0-0	T	24-17-7
48	Jan. 21	at Ana.	3-3	T	24-17-7
49	Jan. 23	at LA	2-3	L	24-18-7
50	Jan. 25	at SJ	4-3	W	25-18-7
51	Jan. 27	at Chi.	4-6	L	25-

# YEAR-BY-YEAR TEAM RESULTS

## 2000-01



### COLORADO AVALANCHE

52-16-10-4, 118 pts, 1st Northwest Div.

GM	DATE	OPP.	SCORE	W/L	REC.
1	Oct. 4	at Dal.	2-2	T	0-0-1-0
2	Oct. 7	at Edm.	1-1	T	0-0-2-0
3	Oct. 10	at Cgy.	3-1	W	1-0-2-0
4	Oct. 12	at Van.	5-2	W	2-0-2-0
5	Oct. 14	Cbj.	3-1	W	3-0-2-0
6	Oct. 17	at Wash.	4-3*	W	4-0-2-0
7	Oct. 18	at Cbj.	5-1	W	5-0-2-0
8	Oct. 20	Fla.	5-1	W	6-0-2-0
9	Oct. 25	Nash.	2-1*	W	7-0-2-0
10	Oct. 26	at Chi.	2-0	W	8-0-2-0
11	Oct. 28	Edm.	4-2	W	9-0-2-0
12	Oct. 30	Phx.	0-4	L	9-1-2-0
13	Nov. 1	at Van.	3-4	L	9-2-2-0
14	Nov. 3	Car.	5-3	W	10-2-2-0
15	Nov. 7	Minn.	2-0	W	11-2-2-0
16	Nov. 9	St. L.	3-3	T	11-2-3-0
17	Nov. 11	Ana.	3-1	W	12-2-3-0
18	Nov. 13	Pitt.	3-2*	W	13-2-3-0
19	Nov. 15	at Ana.	3-0	W	14-2-3-0
20	Nov. 16	at Phx.	3-6	L	14-3-3-0
21	Nov. 18	at LA	4-6	L	14-4-3-0
22	Nov. 22	Cgy.	5-2	W	15-4-3-0
23	Nov. 25	Cbj.	3-2*	W	16-4-3-0
24	Nov. 29	Phx.	2-1	W	17-4-3-0
25	Dec. 1	Dal.	4-2	W	18-4-3-0
26	Dec. 3	at NYR	6-3	W	19-4-3-0
27	Dec. 5	at NJ	1-6	L	19-5-3-0
28	Dec. 8	at TB	2-0	W	20-5-3-0
29	Dec. 9	at Fla.	4-2	W	21-5-3-0
30	Dec. 11	TB	2-2	T	21-5-4-0
31	Dec. 13	Phila.	3-3	T	21-5-5-0
32	Dec. 15	Det.	3-5	L	21-6-5-0
33	Dec. 19	Cgy.	0-3	L	21-7-5-0
34	Dec. 21	LA	3-2	W	22-7-5-0
35	Dec. 23	Van.	3-2*	W	23-7-5-0
36	Dec. 26	at Nash.	2-5	L	23-8-5-0
37	Dec. 27	Edm.	3-2	W	24-8-5-0
38	Dec. 29	Nash.	3-1	W	25-8-5-0
39	Jan. 2	LA	6-2	W	26-8-5-0
40	Jan. 4	SJ	2-2	T	26-8-6-0
41	Jan. 6	at Car.	2-2	T	26-8-7-0
42	Jan. 7	at Det.	3-4*	OL	26-8-7-1
43	Jan. 10	at Cbj.	4-2	W	27-8-7-1
44	Jan. 12	at Minn.	5-0	W	28-8-7-1
45	Jan. 14	at Chi.	2-2	T	28-8-8-1
46	Jan. 16	NYR	4-1	W	29-8-8-1
47	Jan. 18	Van.	7-3	W	30-8-8-1
48	Jan. 20	at SJ	2-1	W	31-8-8-1
49	Jan. 21	at Ana.	4-2	W	32-8-8-1
50	Jan. 26	Chi.	5-2	W	33-8-8-1
51	Jan. 27	at Nash.	5-1	W	34-8-8-1
52	Jan. 30	at St. L.	3-1	W	35-8-8-1
53	Feb. 1	at Van.	3-5	L	35-9-8-1
54	Feb. 7	Wash.	1-3	L	35-10-8-1
55	Feb. 9	Cgy.	3-5	L	35-11-8-1
56	Feb. 10	St. L.	3-4*	OL	35-11-8-2
57	Feb. 13	at Mil.	3-2*	W	36-11-8-2
58	Feb. 15	at Ott.	1-4	L	36-12-8-2
59	Feb. 17	at Tor.	5-5	T	36-12-9-2
60	Feb. 19	at Pitt.	5-1	W	37-12-9-2
61	Feb. 21	Bos.	8-2	W	38-12-9-2
62	Feb. 23	Minn.	4-1	W	39-12-9-2
63	Feb. 25	Atl.	5-2	W	40-12-9-2
64	Mar. 3	Buff.	2-3*	OL	40-12-9-3
65	Mar. 4	at Phx.	5-0	W	41-12-9-3
66	Mar. 5	at Atl.	4-2	W	42-12-9-3
67	Mar. 8	at St. L.	5-2	W	43-12-9-3
68	Mar. 10	at Dal.	3-2*	OL	43-12-9-4
69	Mar. 11	Dal.	3-2	W	44-12-9-4
70	Mar. 13	NJ	3-6	L	44-13-9-4
71	Mar. 17	Det.	5-3	W	45-13-9-4
72	Mar. 18	Minn.	4-3	W	46-13-9-4
73	Mar. 20	SJ	4-1	W	47-13-9-4
74	Mar. 22	at St. L.	3-1	W	48-13-9-4
75	Mar. 24	at Bos.	4-2	W	49-13-9-4
76	Mar. 28	at Edm.	1-4	L	49-14-9-4
77	Mar. 29	at NYR	1-0	W	50-14-9-4
78	Mar. 31	at LA	0-4	L	50-15-9-4
79	Apr. 2	Edm.	5-3	W	51-15-9-4
80	Apr. 4	Ana.	1-1	T	51-15-10-4
81	Apr. 7	at Det.	3-4	L	51-16-10-4
82	Apr. 8	at Minn.	4-2	W	52-16-10-4

\*Overtime Decision

## 2001-02



### COLORADO AVALANCHE

45-28-8-1, 99 pts, 1st Northwest Div.

GM	DATE	OPP.	SCORE	W/L	REC.
1	Oct. 3	at Pitt.	3-1	W	1-0-0-0
2	Oct. 9	Van.	5-4	W	2-0-0-0
3	Oct. 11	at Edm.	3-5	L	2-1-0-0
4	Oct. 13	at Van.	0-4	L	2-2-0-0
5	Oct. 16	TB	2-1	W	3-2-0-0
6	Oct. 18	Edm.	1-4	L	3-3-0-0
7	Oct. 20	at Cbj.	5-0	W	4-3-0-0
8	Oct. 21	at Chi.	2-4	L	4-4-0-0
9	Oct. 23	Car.	5-1	W	5-4-0-0
10	Oct. 25	Van.	4-1	W	6-4-0-0
11	Oct. 27	at Phx.	0-1	L	6-5-0-0
12	Oct. 28	at Ana.	3-2	W	7-5-0-0
13	Oct. 31	St. L.	0-1	L	7-6-0-0
14	Nov. 2	at Minn.	2-4	L	7-7-0-0
15	Nov. 3	at Tor.	1-4	L	7-8-0-0
16	Nov. 6	at Mil.	1-1	T	7-8-1-0
17	Nov. 8	at Ott.	0-1	L	7-9-1-0
18	Nov. 10	at Cgy.	0-2	L	7-10-1-0
19	Nov. 14	Minn.	1-0	W	8-10-1-0
20	Nov. 16	NYI	1-0	W	9-10-1-0
21	Nov. 18	at NJ	2-0	W	10-10-1-0
22	Nov. 20	at NYR	3-5	L	10-11-1-0
23	Nov. 21	at NYI	4-5	L	10-12-1-0
24	Nov. 24	Edm.	2-0	W	11-12-1-0
25	Nov. 27	Edm.	4-1	W	12-12-1-0
26	Nov. 30	at Van.	5-2	W	13-12-1-0
27	Dec. 1	at Cgy.	2-2	T	13-12-2-0
28	Dec. 3	Ott.	4-2	W	14-12-2-0
29	Dec. 5	at Det.	4-1	W	15-12-2-0
30	Dec. 7	at Buff.	4-1	W	16-12-2-0
31	Dec. 8	at Cbj.	2-0	W	17-12-2-0
32	Dec. 10	Ana.	1-1	T	17-12-3-0
33	Dec. 12	Cbj.	5-1	W	18-12-3-0
34	Dec. 14	SJ	0-3	L	18-13-3-0
35	Dec. 19	at Minn.	3-2	W	19-13-3-0
36	Dec. 19	Ana.	2-1	W	20-13-3-0
37	Dec. 21	Cgy.	2-2	T	20-13-4-0
38	Dec. 23	Minn.	6-3	W	21-13-4-0
39	Dec. 26	at Dal.	2-0	W	22-13-4-0
40	Dec. 27	at Chi.	1-3	L	22-14-4-0
41	Dec. 29	Phila.	2-5	L	22-15-4-0
42	Jan. 1	at Nash.	4-2	W	22-15-5-0
43	Jan. 3	NYR	3-2*	W	23-15-5-0
44	Jan. 5	at Det.	1-3	L	23-16-5-0
45	Jan. 9	Chi.	7-3	W	24-16-5-0
46	Jan. 12	at Edm.	2-2	T	24-16-6-0
47	Jan. 15	SJ	0-1*	OL	24-16-6-1
48	Jan. 17	Phx.	3-2*	W	25-16-6-1
49	Jan. 19	at SJ	3-1	W	26-16-6-1
50	Jan. 21	Buff.	3-2	W	27-16-6-1
51	Jan. 23	at Edm.	4-2	W	28-16-6-1
52	Jan. 24	at Cgy.	2-0	W	29-16-6-1
53	Jan. 26	at LA	4-2	W	30-16-6-1
54	Jan. 28	LA	4-6	L	30-17-6-1
55	Jan. 30	Nash.	2-5	L	30-18-6-1
56	Feb. 4	Det.	1-3	L	30-19-6-1
57	Feb. 8	at Minn.	6-0	W	31-19-6-1
58	Feb. 9	Chi.	2-3	L	31-20-6-1
59	Feb. 11	Bos.	5-2	W	32-20-6-1
60	Feb. 13	St. L.	3-1	W	33-20-6-1
61	Feb. 26	Cgy.	2-2	T	33-20-7-1
62	Feb. 28	Phx.	2-1*	W	34-20-7-1
63	Mar. 2	Dal.	1-2	L	34-21-7-1
64	Mar. 4	NJ	2-0	W	35-21-7-1
65	Mar. 6	Cbj.	4-1	W	36-21-7-1
66	Mar. 9	LA	4-3	W	37-21-7-1
67	Mar. 11	at St. L.	3-2	W	38-21-7-1
68	Mar. 14	at Atl.	0-2	L	38-22-7-1
69	Mar. 16	at Phila.	2-1	W	39-22-7-1
70	Mar. 17	at Nash.	5-4	W	40-22-7-1
71	Mar. 19	Wash.	0-3	L	40-23-7-1
72	Mar. 21	at LA	1-3	L	40-24-7-1
73	Mar. 23	Det.	0-2	L	40-25-7-1
74	Mar. 28	at SJ	3-2	W	41-25-7-1
75	Mar. 30	at Phx.	3-5	L	41-26-7-1
76	Apr. 1	Nash.	5-1	W	42-26-7-1
77	Apr. 3	at NYR	6-0	W	43-26-7-1
78	Apr. 5	at Dal.	1-3	L	43-27-7-1
79	Apr. 7	at St. L.	4-2	W	44-27-7-1
80	Apr. 9	Van.	1-2	L	44-28-7-1
81	Apr. 12	at Ana.	3-1	W	45-28-7-1
82	Apr. 14	Dal.	2-2	T	45-28-8-1

\*Overtime Decision

## 2002-03



### COLORADO AVALANCHE

42-19-13-8, 105 pts, 1st Northwest Div.

GM	DATE	OPP.	SCORE	W/L	REC.
1	Oct. 9	Dal.	1-1	T	0-0-1-0
2	Oct. 14	Bos.	1-2	L	0-1-1-0
3	Oct. 17	at LA	4-1	W	1-1-1-0
4	Oct. 19	at SJ	3-1	W	2-1-1-0
5	Oct. 20	at Ana.	2-3*	OL	2-1-1-1
6	Oct. 22	Edm.	3-3	T	2-1-2-1
7	Oct. 24	at Phx.	3-2	W	3-1-2-1
8	Oct. 27	Minn.	3-3	T	3-1-3-1
9	Oct. 29	at Minn.	2-3*	OL	3-1-3-2
10	Oct. 31	at Van.	5-1	W	4-1-3-2
11	Nov. 2	at Cgy.	4-4	T	4-1-4-2
12	Nov. 4	Van.	2-4	L	4-2-4-2
13	Nov. 6	Ott.	2-5	L	4-3-4-2
14	Nov. 8	Ana.	2-3*	OL	4-3-4-3
15	Nov. 10	Nash.	3-4	L	4-4-4-3
16	Nov. 12	Cbj.	5-4	W	5-4-4-3
17	Nov. 14	at Nash.	3-1	W	6-4-4-3
18	Nov. 15	at Dal.	2-4	L	6-5-4-3
19	Nov. 17	at Phx.	4-4	T	6-5-5-3
20	Nov. 21	Nash.	1-1	T	6-5-6-3
21	Nov. 23	at St. L.	3-1	W	7-5-6-3
22	Nov. 25	Chi.	1-0	W	8-5-6-3
23	Nov. 27	St. L.	4-4	T	8-5-7-3
24	Nov. 29	at Minn.	2-2	T	8-5-8-3
25	Nov. 30	at Edm.	2-1	W	8-6-8-3
26	Dec. 3	Cgy.	1-2	L	8-7-8-3
27	Dec. 6	Mil.	7-6*	W	9-7-8-3
28	Dec. 11	at Van.	1-3	L	9-8-8-3
29	Dec. 13	at Edm.	3-4*	OL	9-8-8-4
30	Dec. 14	at Cgy.	3-1	W	10-8-8-4
31	Dec. 16	Wash.	2-2	T	10-8-9-4
32	Dec. 19	Edm.	2-1	W	11-8-9-4
33	Dec. 21	Minn.	4-2	W	12-8-9-4
34	Dec. 23	Van.	5-3	W	13-8-9-4
35	Dec. 26	at St. L.	2-3	L	13-9-9-4
36	Dec. 27	Phila.	1-2*	OL	13-9-9-5
37	Dec. 29	LA	6-1	W	14-9-9-5
38	Jan. 1	at Nash.	7-3	W	15-9-9-5
39	Jan. 2	Fla.	1-4	L	15-10-9-5
40	Jan. 4	at SJ	6-1	W	16-10-9-5
41	Jan. 7	Cgy.	2-4	L	16-11-9-5
42	Jan. 9	Ana.	3-5	L	16-12-9-5
4					

# YEAR-BY-YEAR TEAM RESULTS

## 2003-04 COLORADO AVALANCHE



40-22-13-7, 100 points, 2nd Northwest Div.

GM	DATE	OPP.	SCORE	W/L	REC.
1	Oct. 10	Chi	5-0	W	1-0-0-0
2	Oct. 12	StL	1-2	L	1-1-0-0
3	Oct. 16	at Minn	5-2	W	2-1-0-0
4	Oct. 18	at Edm	3-6	L	2-2-0-0
5	Oct. 21	Bos	1-4	L	2-3-0-0
6	Oct. 23	Edm	6-1	W	3-3-0-0
7	Oct. 25	at Nsh	5-3	W	4-3-0-0
8	Oct. 26	Buff	1-3	L	4-4-0-0
9	Oct. 28	Cgy	4-2	W	5-4-0-0
10	Nov. 1	at NJ	3-4	L	5-5-0-0
11	Nov. 2	at NYR	3-2*	W	6-5-0-0
12	Nov. 4	Minn	4-4	T	6-5-1-0
13	Nov. 6	Phx	2-1	W	7-5-1-0
14	Nov. 9	at Chi	4-3*	W	8-5-1-0
15	Nov. 11	StL	3-2	W	9-5-1-0
16	Nov. 13	at Phx	3-3*	OL	9-5-1-1
17	Nov. 15	Dal	2-0	W	10-5-1-1
18	Nov. 18	Ana	2-1*	W	11-5-1-1
19	Nov. 20	NYR	4-3	W	12-5-1-1
20	Nov. 22	LA	0-2	L	12-6-1-1
21	Nov. 24	Nsh	3-4	L	12-7-1-1
22	Nov. 27	at Cgy	6-5*	W	13-7-1-1
23	Nov. 28	at Edm	4-1	W	14-7-1-1
24	Nov. 30	NJ	1-1	T	14-7-2-1
25	Dec. 4	at StL	2-2	T	14-7-3-1
26	Dec. 6	Cj	5-1	W	15-7-3-1
27	Dec. 8	Wash	4-1	W	16-7-3-1
28	Dec. 11	at Van	1-1	T	16-7-4-1
29	Dec. 13	at Cj	1-1	T	16-7-5-1
30	Dec. 17	Minn	2-3	L	16-8-5-1
31	Dec. 19	at Ana	0-1	L	16-9-5-1
32	Dec. 20	at LA	3-3	T	16-9-6-1
33	Dec. 26	at StL	3-3	T	16-9-7-1
34	Dec. 27	Phia	3-2*	W	17-9-7-1
35	Dec. 29	Van	2-1	W	17-10-7-1
36	Dec. 31	at Cgy	2-1	W	18-10-7-1
37	Jan. 2	at Van	4-2	W	19-10-7-1
38	Jan. 4	Minn	3-1	W	20-10-7-1
39	Jan. 6	Cj	6-0	W	21-10-7-1
40	Jan. 8	at Nsh	3-4*	OL	21-10-7-2
41	Jan. 10	at Dal	4-2	W	22-10-7-2
42	Jan. 11	at Chi	5-4*	W	23-10-7-2
43	Jan. 13	Ana	3-1	W	24-10-7-2
44	Jan. 15	Dal	4-1	W	25-10-7-2
45	Jan. 17	SJ	2-0	L	25-11-7-2
46	Jan. 19	at TB	5-4*	W	26-11-7-2
47	Jan. 21	at Fla	6-5	W	27-11-7-2
48	Jan. 22	at Atl	1-1	T	27-11-8-2
49	Jan. 24	at Pitt	5-3	W	28-11-8-2
50	Jan. 27	Edm	3-1	W	29-11-8-2
51	Jan. 29	at LA	3-3	T	29-11-9-2
52	Jan. 30	at Ana	3-4*	OL	29-11-9-3
53	Feb. 3	Car	3-1	W	30-11-9-3
54	Feb. 5	Det	2-3*	OL	30-11-9-4
55	Feb. 10	NYR	1-1	T	30-11-10-4
56	Feb. 12	at StL	4-0	W	31-11-10-4
57	Feb. 14	at Det	5-2	W	32-11-10-4
58	Feb. 16	Van	0-1	L	32-12-10-4
59	Feb. 18	Edm	1-5	L	32-13-10-4
60	Feb. 20	at Dal	1-5	L	32-14-10-4
61	Feb. 22	at Minn	3-1	W	33-14-10-4
62	Feb. 24	Cgy	0-2	L	33-15-10-4
63	Feb. 26	StL	2-2	T	33-15-11-4
64	Feb. 28	at Cj	4-5*	OL	33-15-11-5
65	Mar. 1	TB	0-3	L	33-16-11-5
66	Mar. 3	Van	5-5	T	33-16-12-5
67	Mar. 5	SJ	1-1	T	34-16-12-5
68	Mar. 7	Cgy	1-7	L	34-17-12-5
69	Mar. 8	at Van	9-2	W	35-17-12-5
70	Mar. 10	at Edm	3-2*	W	36-17-12-5
71	Mar. 12	at Phx	3-2	W	37-17-12-5
72	Mar. 14	Phx	4-1	W	38-17-12-5
73	Mar. 16	at Mtl	2-4	L	38-18-12-5
74	Mar. 18	at Ott	0-2	L	38-19-12-5
75	Mar. 20	at Tor	2-2	T	38-20-12-5
76	Mar. 23	Chi	2-2	T	38-20-13-5
77	Mar. 25	Det	1-3	L	38-21-13-5
78	Mar. 27	at Det	0-2	L	38-22-13-5
79	Mar. 29	LA	2-1	W	39-22-13-5
80	Mar. 31	at Minn	4-5*	OL	39-22-13-6
81	Apr. 2	at Cj	4-2	W	40-22-13-6
82	Apr. 4	Nsh	1-2*	OL	40-22-13-7

\*Overtime Decision

## 2005-06 COLORADO AVALANCHE



43-30-9, 95 points, 2nd Northwest Div.

GM	DATE	OPP.	SCORE	W/L	REC.
1	Oct. 5	at Edm	3-4	L	0-01-00
2	Oct. 8	at Dal	3-2	W	1-01-00
3	Oct. 10	Cgy	7-3	W	2-01-00
4	Oct. 12	Nash.	4-5	L	2-02-00
5	Oct. 14	Chi.	2-3	O**	2-02-01
6	Oct. 19	LA	4-5	L	2-03-01
7	Oct. 21	at Edm	7-1	W	3-03-01
8	Oct. 22	at Van	4-6	L	3-04-01
9	Oct. 25	Edm	5-3	W	4-04-01
10	Oct. 27	Van.	6-2	W	5-04-01
11	Oct. 29	Van.	4-3	W*	6-04-01
12	Nov. 3	Ana.	4-3	W	7-04-01
13	Nov. 5	Dal.	2-3	O**	7-04-02
14	Nov. 8	SJ	5-2	W	8-04-02
15	Nov. 10	at Van	5-3	W	9-04-02
16	Nov. 12	at Cgy	3-5	L	9-05-02
17	Nov. 14	Edm	2-5	L	9-06-02
18	Nov. 16	at Phx	3-1	W	10-06-02
19	Nov. 18	at Ana	3-2	W	11-06-02
20	Nov. 19	at LA	3-4	L	11-07-02
21	Nov. 21	Cgy	2-3	O**	11-07-03
22	Nov. 23	at Det	3-7	L	11-08-03
23	Nov. 25	at Cj	5-0	W	12-08-03
24	Nov. 27	Van.	6-2	W	13-08-03
25	Nov. 29	at Edm.	3-2	W	14-08-03
26	Nov. 30	at Van.	2-5	L	14-09-03
27	Dec. 4	Buff.	4-6	L	14-10-03
28	Dec. 7	Bos.	4-1	W	15-10-03
29	Dec. 9	at NJ	4-3	W**	16-10-03
30	Dec. 10	at Pitt.	3-4	L	16-11-03
31	Dec. 12	Ott.	2-6	L	16-12-03
32	Dec. 17	at NYL	4-5	L	16-13-03
33	Dec. 18	at NYR	2-1	W	17-13-03
34	Dec. 20	at Nash.	2-3	L	17-14-03
35	Dec. 22	at Mtl.	3-3	T	17-14-03
36	Dec. 23	at Minn.	3-5	L	18-15-03
37	Dec. 26	Phx	7-4	W	19-15-03
38	Dec. 28	LA	3-5	L	19-16-03
39	Dec. 30	at SJ	2-5	L	19-17-03
40	Dec. 31	at Phx	5-2	W	20-17-03
41	Jan. 3	Nash.	3-0	W	21-17-03
42	Jan. 5	at Minn.	4-2	W	22-17-03
43	Jan. 7	Cj	3-2	W**	23-17-03
44	Jan. 9	St. L.	6-1	W	24-17-03
45	Jan. 11	Mtl.	2-1	W	25-17-03
46	Jan. 14	at Phil.	4-3	W*	26-17-03
47	Jan. 17	Tor.	5-3	W	27-17-03
48	Jan. 19	at Chi.	2-4	L	27-18-03
49	Jan. 21	Det.	3-4	L	27-19-03
50	Jan. 24	Cgy	7-4	W	28-19-03
51	Jan. 26	Dal.	2-3	O**	28-19-04
52	Jan. 28	Van.	3-4	O**	28-19-05
53	Jan. 31	Minn.	3-2	W	29-19-05
54	Feb. 2	at Nash.	3-4	O*	29-19-06
55	Feb. 4	Det.	0-3	L	29-20-06
56	Feb. 7	Edm.	5-2	W	30-20-06
57	Feb. 9	at Minn.	2-1	W	31-20-06
58	Feb. 10	at Cj	4-1	W	32-20-06
59	Feb. 12	at Det.	3-6	L	32-21-06
60	Feb. 28	Minn.	4-2	W	33-21-06
61	Mar. 2	Cj	1-0	W	34-21-06
62	Mar. 4	at Dal.	3-5	L	34-22-06
63	Mar. 5	at Minn.	3-5	L	34-23-06
64	Mar. 7	at St. L.	2-1	W**	35-23-06
65	Mar. 9	at Chi.	2-1	W	36-23-06
66	Mar. 12	Cgy	3-0	W	37-23-06
67	Mar. 13	at Cgy	3-4	L	37-24-06
68	Mar. 19	at SJ	5-6	L	37-25-06
69	Mar. 20	at LA	5-0	W	38-25-06
70	Mar. 22	at Ana.	4-5	O*	38-25-07
71	Mar. 25	at St. L.	3-2	W*	39-25-07
72	Mar. 26	Edm.	3-4	O**	39-25-08
73	Mar. 28	Ana.	4-3	W	40-25-08
74	Mar. 31	at Cgy	3-6	L	40-26-08
75	Apr. 3	Chi.	4-3	W	41-26-08
76	Apr. 5	SJ	1-2	L	41-27-08
77	Apr. 8	St. L.	4-2	W	42-27-08
78	Apr. 9	Minn.	2-5	L	42-28-08
79	Apr. 11	Phx	6-4	W	43-28-08
80	Apr. 13	at Cgy	0-2	L	43-29-08
81	Apr. 15	at Van.	3-4	O*	43-29-09
82	Apr. 17	at Edm.	2-4	L	43-30-09

\*Overtime Decision \*\*Shootout Result

## 2006-07 COLORADO AVALANCHE



44-31-7, 95 points, 4th Northwest Div.

GM	DATE	OPP.	SCORE	W/L	REC.
1	Oct. 4	Dal	2-3	O*	00-00-01
2	Oct. 5	at Minn	2-3	O*	00-00-02
3	Oct. 8	Van	3-2	W	01-00-02
4	Nov. 30	at Edm	3-4	L	01-01-02
5	Oct. 16	Chi	3-5	L	01-02-02
6	Oct. 18	at Tor	4-1	W	02-02-02
7	Oct. 19	at Ott	2-1	W	03-02-02
8	Oct. 21	at Mtl	5-8	L	03-03-02
9	Oct. 23	LA	6-1	W	04-03-02
10	Oct. 25	Wash	3-5	L	04-04-02
11	Oct. 29	Minn	4-1	W	05-04-02
12	Nov. 1	at Cj	5-3	W	06-04-02
13	Nov. 2	at StL	1-4	L	06-05-02
14	Nov. 4	Van	3-2	W	07-05-02
15	Nov. 13	LA	5-6	L	07-06-02
16	Nov. 11	at Nash	0-1	L	07-07-02
17	Nov. 13	Edm	1-2	L	07-08-02
18	Nov. 15	SJ	3-4	L	07-09-02
19	Nov. 17	at Cj	3-0	W	08-09-02
20	Nov. 18	at Minn	2-1	W**	09-09-02
21	Nov. 20	at Dal	4-5	L	09-10-02
22	Nov. 22	Ana	3-2	W**	10-10-02
23	Nov. 25	Van	4-1	W	11-10-02
24	Nov. 28	at Cgy	2-5	L	11-11-02
25	Nov. 30	at Edm	7-3	W	12-11-02
26	Dec. 2	at Van	1-2	L	12-12-02
27	Dec. 5	Cj	0-3	L	12-13-02
28	Dec. 7	at SJ	5-2	W	13-13-02
29	Dec. 9	at LA	4-5	L	13-14-02
30	Dec. 11	Car	5-2	W	14-14-02
31	Dec. 13	St. L.	4-1	W	15-14-02
32	Dec. 15	Edm	4-1	W	16-14-02
33	Dec. 17	at Chi	1-2	L	16-15-02
34	Dec. 19	at Van	7-6	W	17-15-02
35	Dec. 23	StL	3-3	T	18-15-02
36	Dec. 27	Dal	4-5	L	18-16-02
37	Dec. 29	StL	2-4	L	18-17-02
38	Dec. 30	at StL	0-2	L	18-18-02
39	Jan. 1	at Nash	5-3	W	19-18-02
40	Jan. 5	TB	4-2	W	20-18-02
41	Jan. 6	at Minn	2-1	W**	21-18-02
42	Jan. 9	Det	3-4	O**	21-18-03
43	Jan. 11	Cgy	3-7	L	21-19-03
44	Jan. 13	at Ana	3-2	L	22-19-03

# YEAR-BY-YEAR TEAM RESULTS

## 2007-08 COLORADO AVALANCHE



44-31-7, 95 points, 2nd Northwest Div.

GM	DATE	OPP.	SCORE	W/L	REC.
1	Oct. 3	Dal	4-3	W	01-00-00
2	Oct. 4	at Nsh	0-4	L	01-01-00
3	Oct. 7	SJ	6-2	W	02-01-00
4	Oct. 12	at LA	1-4	L	02-02-00
5	Oct. 13	Cbj	5-1	W	03-02-00
6	Oct. 16	Cgy	5-4	W**	04-02-00
7	Oct. 19	at Chi	3-5	L	04-03-00
8	Oct. 21	at Min	2-3	L	04-04-00
9	Oct. 23	at Edm	4-2	W	05-04-00
10	Oct. 26	at Cgy	3-2	W*	06-04-00
11	Oct. 28	Min	3-1	W	07-04-00
12	Nov. 1	Pit	3-2	W	08-04-00
13	Nov. 3	Van	3-4	L	08-05-00
14	Nov. 5	Cgy	4-1	W	09-05-00
15	Nov. 7	Edm	4-3	W**	10-05-00
16	Nov. 9	at Van	1-2	O*	10-05-01
17	Nov. 11	Min	4-2	W	11-05-01
18	Nov. 16	at Dal	1-6	L	11-06-01
19	Nov. 18	at Min	1-4	L	11-07-01
20	Nov. 20	at Cgy	1-4	L	11-08-01
21	Nov. 22	at Edm	3-2	W	12-08-01
22	Nov. 24	Cgy	2-5	L	12-09-01
23	Nov. 28	Edm	4-2	W	13-09-01
24	Nov. 30	at SJ	2-3	L	13-10-01
25	Dec. 1	at LA	5-2	W	14-10-01
26	Dec. 3	SJ	2-3	L	14-11-01
27	Dec. 5	at Cbj	4-5	L	14-12-01
28	Dec. 7	Phi	2-1	W	15-12-01
29	Dec. 9	St. L	9-5	W	16-12-01
30	Dec. 12	at Chi	1-4	L	16-13-01
31	Dec. 13	at Nsh	2-1	W	17-13-01
32	Dec. 15	Nsh	3-1	W	18-13-01
33	Dec. 17	at LA	4-2	W	19-13-01
34	Dec. 19	at Ana	1-2	O*	19-13-02
35	Dec. 21	NYR	3-1	W**	20-13-02
36	Dec. 23	Van	3-1	W	21-13-02
37	Dec. 27	Det	2-4	L	21-14-02
38	Dec. 29	LA	1-3	L	21-15-02
39	Dec. 31	at Phx	3-4	O**	21-15-03
40	Jan. 2	Phx	2-5	L	21-16-03
41	Jan. 5	NYI	2-1	W*	22-16-03
42	Jan. 8	at Det	0-1	L	22-17-03
43	Jan. 9	at Wash	1-2	L	22-18-03
44	Jan. 12	at Car	5-4	W	23-18-03
45	Jan. 13	at Fla	4-3	W**	24-18-03
46	Jan. 15	at TB	4-0	W	25-18-03
47	Jan. 18	Chi	1-2	O**	25-18-04
48	Jan. 20	Cbj	3-1	W	26-18-04
49	Jan. 22	Nsh	0-4	L	26-19-04
50	Jan. 24	Min	2-3	L	26-20-04
51	Jan. 30	Chi	6-3	W	27-20-04
52	Feb. 1	at Det	0-2	L	27-21-04
53	Feb. 2	at St. L	6-4	W	28-21-04
54	Feb. 4	Phx	3-4	O*	28-21-05
55	Feb. 6	at SJ	3-1	W	29-21-05
56	Feb. 9	at Van	6-2	W	30-21-05
57	Feb. 12	Ana	1-2	L	30-22-05
58	Feb. 14	St. L	1-4	L	30-23-05
59	Feb. 17	at Chi	1-2	L	30-24-05
60	Feb. 18	Det	0-4	L	30-25-05
61	Feb. 20	at Ana	2-3	O**	30-25-06
62	Feb. 22	at Cgy	3-2	W**	31-25-06
63	Feb. 24	at Edm	2-3	L	31-26-06
64	Feb. 26	at Cgy	3-2	W**	32-26-06
65	Feb. 27	at Van	3-2	W**	33-26-06
66	Mar. 1	LA	5-2	W	34-26-06
67	Mar. 4	Van	2-1	W	35-26-06
68	Mar. 6	Ana	1-0	W	36-26-06
69	Mar. 8	Dal	3-1	W	37-26-06
70	Mar. 9	at Chi	0-3	L	37-27-06
71	Mar. 11	at Atl	5-2	W	38-27-06
72	Mar. 13	Edm	5-1	W	39-27-06
73	Mar. 15	NJ	2-4	L	39-28-06
74	Mar. 17	at Van	1-3	L	39-29-06
75	Mar. 20	at Cgy	1-2	L	39-30-06
76	Mar. 22	at Edm	5-7	L	39-31-06
77	Mar. 24	Cgy	2-0	W	40-31-06
78	Mar. 26	Van	6-3	W	41-31-06
79	Mar. 28	Edm	5-4	W**	42-31-06
80	Mar. 30	at Min	2-3	O*	42-31-07
81	Apr. 1	at Van	4-2	W	43-31-07
82	Apr. 6	Min	4-3	W**	44-31-07

\*Overtime Decision \*\*Shootout Result

## 2008-09 COLORADO AVALANCHE



32-45-5, 69 points, 5th Northwest Div.

GM	DATE	OPP.	SCORE	W/L	REC.
1	Oct. 9	Bos	4-5	L	00-01-00
2	Oct. 12	at Edm	2-3	L	00-02-00
3	Oct. 14	at Cgy	4-5	L	00-03-00
4	Oct. 16	at Phil	5-2	W	01-03-00
5	Oct. 18	at Dal	5-4	W	02-03-00
6	Oct. 20	at LA	4-3	W	03-03-00
7	Oct. 23	Edm	4-1	W	04-03-00
8	Oct. 25	Buf	2-1	W**	05-03-00
9	Oct. 28	at Cgy	0-3	L	05-04-00
10	Oct. 30	Cbj	2-4	L	05-05-00
11	Nov. 2	SJ	3-5	L	05-06-00
12	Nov. 3	at Chi	2-6	L	05-07-00
13	Nov. 6	Min	1-3	L	05-08-00
14	Nov. 8	Nsh	1-0	W	06-08-00
15	Nov. 12	at Van	2-1	W**	07-08-00
16	Nov. 15	at Edm	3-2	W**	08-08-00
17	Nov. 18	at Cgy	1-4	L	08-09-00
18	Nov. 20	Cgy	0-1	L	08-10-00
19	Nov. 22	at LA	4-3	W**	09-10-00
20	Nov. 24	at Ana	1-4	L	09-11-00
21	Nov. 26	St. L	3-1	W	10-11-00
22	Nov. 28	at Phx	1-2	L	10-12-00
23	Nov. 29	TB	4-3	W	11-12-00
24	Dec. 1	at Min	6-5	W	12-12-00
25	Dec. 4	at Dal	2-3	L	12-12-00
26	Dec. 5	at Dal	1-2	O**	12-13-01
27	Dec. 7	Van	5-4	W**	13-13-01
28	Dec. 9	LA	6-1	W	14-13-01
29	Dec. 12	Chi	3-4	L	14-14-01
30	Dec. 15	at Det	3-2	W	15-14-01
31	Dec. 16	at Phil	2-5	L	15-15-01
32	Dec. 18	at TB	2-1	W**	16-15-01
33	Dec. 21	at Fla	0-3	L	16-16-01
34	Dec. 23	Phx	5-4	W*	17-16-01
35	Dec. 27	Det	4-3	W**	18-16-01
36	Dec. 29	Nash	5-1	W	19-16-01
37	Dec. 31	at Phx	1-3	L	19-17-01
38	Jan. 2	Cbj	1-6	L	19-18-01
39	Jan. 4	Min	0-2	L	19-19-01
40	Jan. 6	at Nsh	2-1	W	20-19-01
41	Jan. 8	Chi	2-1	W	21-19-01
42	Jan. 10	Pit	5-3	W	22-19-01
43	Jan. 13	at Cbj	3-4	L	22-20-01
44	Jan. 15	at St. L	2-5	L	22-21-01
45	Jan. 16	Edm	2-3	L	22-22-01
46	Jan. 18	LA	6-2	W	23-22-01
47	Jan. 21	LA	5-6	L	23-23-01
48	Jan. 27	SJ	0-3	L	23-24-01
49	Jan. 29	Tor	4-7	L	23-25-01
50	Jan. 31	Ana	3-4	L	23-26-01
51	Feb. 2	Cgy	4-3	W	24-26-01
52	Feb. 5	Dal	3-2	W	25-26-01
53	Feb. 7	at St. L	1-4	L	25-27-01
54	Feb. 10	at Cbj	0-3	L	25-28-01
55	Feb. 11	at Min	2-3	L	25-29-01
56	Feb. 13	Mon	2-4	L	25-30-01
57	Feb. 15	at Det	6-5	W**	26-30-01
58	Feb. 17	Ott	3-2	W*	27-30-01
59	Feb. 20	at Wash	4-1	W	28-30-01
60	Feb. 22	at Car	2-5	L	28-31-01
61	Feb. 24	at Atl	3-4	L	28-32-01
62	Feb. 26	at NJ	0-4	L	28-33-01
63	Feb. 28	at NYR	1-6	L	28-34-01
64	Mar. 2	at NYI	2-4	L	28-35-01
65	Mar. 4	Det	2-3	L	28-36-01
66	Mar. 8	at Chi	5-1	W	29-36-01
67	Mar. 10	Atl	0-3	L	29-37-01
68	Mar. 12	Min	2-1	W**	30-37-01
69	Mar. 14	at Edm	3-2	W*	31-37-01
70	Mar. 15	at Van	2-4	L	31-38-01
71	Mar. 17	at Min	2-3	O**	31-38-02
72	Mar. 19	Edm	1-8	L	31-39-02
73	Mar. 22	at SJ	1-3	L	31-40-02
74	Mar. 25	Ana	2-7	L	31-41-02
75	Mar. 27	Van	1-4	L	31-42-02
76	Mar. 29	at Ana	1-4	L	31-43-02
77	Apr. 1	Phx	0-3	L	31-44-02
78	Apr. 5	at Van	4-1	W	32-44-02
79	Apr. 7	at SJ	0-1	O**	32-44-03
80	Apr. 9	Dal	2-3	O**	32-44-04
81	Apr. 11	Van	0-1	O*	32-44-05
82	Apr. 12	St. L	0-1	L	32-45-05

\*Overtime Decision \*\*Shootout Result

## 2009-10 COLORADO AVALANCHE



43-30-9, 95 points, 2nd Northwest Div.

GM	DATE	OPP.	SCORE	W/L	REC.
1	Oct. 1	SJ	5-2	W	01-00-00
2	Oct. 3	Van	3-0	W	02-00-00
3	Oct. 8	at Nsh	2-3	L	02-01-00
4	Oct. 12	at Chi	4-4	O**	02-01-01
5	Oct. 12	at Bos	4-3	W	03-01-01
6	Oct. 13	at Tor	4-1	W	04-01-01
7	Oct. 15	at Mtl	3-2	W	05-01-01
8	Oct. 17	at Det	4-3	W**	06-01-01
9	Oct. 21	at Min	2-3	O**	06-01-02
10	Oct. 23	Car	5-4	W	07-01-02
11	Oct. 24	Det	3-1	W	08-01-02
12	Oct. 27	at Edm	3-0	W	09-01-02
13	Oct. 28	at Cgy	3-2	W	10-01-02
14	Oct. 30	at SJ	1-3	L	10-02-02
15	Oct. 31	at Van	0-3	L	10-03-02
16	Nov. 4	Phx	4-1	W	11-03-02
17	Nov. 6	Chi	4-3	W**	12-03-02
18	Nov. 8	Edm	3-5	L	12-04-02
19	Nov. 11	at Chi	2-3	O**	12-04-03
20	Nov. 14	Van	2-8	L	12-05-03
21	Nov. 17	at Cgy	3-2	W	13-05-03
22	Nov. 18	at Edm	4-6	L	13-06-03
23	Nov. 20	at Van	2-5	L	13-07-03
24	Nov. 23	Phi	5-4	W	14-07-03
25	Nov. 25	Nsh	4-3	W	15-07-04
26	Nov. 27	at Min	3-5	L	14-08-04
27	Nov. 28	Min	2-3	O**	14-08-05
28	Nov. 30	at TB	3-0	W	15-08-05
29	Dec. 2	at Fla	5-6	O**	15-08-06
30	Dec. 3	at Pit	1-4	L	15-09-06
31	Dec. 5	at Cbj	3-2	W	16-09-06
32	Dec. 7	at St. L	4-0	W	17-09-06
33	Dec. 9	Min	0-1	L	17-10-06
34	Dec. 11	TB	2-1	W**	18-10-06
35	Dec. 13	Cgy	3-2	W	19-10-06
36	Dec. 15	Wsh	1-6	L	19-11-06
37	Dec. 19	Cbj	5-2	W	20-11-06
38	Dec. 21	at Min	4-3	W	21-11-06
39	Dec. 22	Ana	2-4	L	21-12-06
40	Dec. 26	Dal	4-1	W	22-12-06
41	Dec. 30	at Ott	4-3	W	23-12-06
42	Dec. 31	at Det	2-4	L	23-13-06
43	Jan. 2	at Cbj	3-2	W	24-13-06
44	Jan. 6	NYI	2-3	L	24-14-06
45	Jan. 8	at Atl	4-2	W	24-15-06

# YEAR-BY-YEAR TEAM RESULTS

## 2010-11 COLORADO AVALANCHE

30-44-8, 68 points, 4th Northwest Div.



GM	DATE	OPP.	SCORE	W/L	REC.
1	Oct. 7	Chi	4-3	W*	01-00-00
2	Oct. 11	at Phi	2-4	L	01-01-00
3	Oct. 12	at NJ	5-4	W**	02-01-00
4	Oct. 15	at NJ	2-2	W	03-01-00
5	Oct. 16	at NYI	5-5	L	03-02-00
6	Oct. 18	at TOR	3-1	W	04-02-00
7	Oct. 21	SJ	2-4	L	04-03-00
8	Oct. 23	LA	4-6	L	04-04-00
9	Oct. 26	at Van	3-4	O*	04-04-01
10	Oct. 28	at Cgy	6-5	W	05-04-01
11	Oct. 30	Cbj	5-1	W	06-04-01
12	Nov. 4	Van	1-3	L	06-05-01
13	Nov. 6	Dal	5-0	W	07-05-01
14	Nov. 9	Cgy	2-4	L	07-06-01
15	Nov. 12	at Cbj	5-1	W	08-06-01
16	Nov. 13	at Det	1-3	L	08-07-01
17	Nov. 15	STL	6-3	W	09-07-01
18	Nov. 17	SJ	4-3	W*	10-07-01
19	Nov. 19	NYR	5-1	W	11-07-01
20	Nov. 20	at Dal	4-3	W**	12-07-01
21	Nov. 24	at Van	2-4	L	12-08-01
22	Nov. 25	at Edm	2-3	L	12-09-01
23	Nov. 27	Min	7-4	W	13-09-01
24	Nov. 30	All	2-3	O*	13-09-02
25	Dec. 3	at Car	1-2	O*	13-09-03
26	Dec. 4	at TB	5-6	L	13-10-03
27	Dec. 7	at Fla	3-4	O*	13-10-04
28	Dec. 10	at Atl	4-2	W	14-10-04
29	Dec. 11	at Wash	3-2	W	15-10-04
30	Dec. 13	Chi	7-5	W	16-10-04
31	Dec. 15	at Chi	4-5	W	17-10-04
32	Dec. 17	Ott	6-5	W*	18-10-04
33	Dec. 19	Mtl	3-2	L	19-10-04
34	Dec. 21	LA	0-5	L	19-11-04
35	Dec. 23	Min	1-3	L	19-12-04
36	Dec. 27	Det	3-4	O*	19-12-05
37	Dec. 30	at Edm	4-3	W**	20-12-05
38	Dec. 31	at Cgy	2-3	L	20-13-05
39	Jan. 2	Van	1-2	L	20-14-05
40	Jan. 4	Buf	4-3	W*	21-14-05
41	Jan. 6	Phx	0-2	L	21-15-05
42	Jan. 8	NYI	3-4	O*	21-15-06
43	Jan. 10	Det	5-4	W	22-15-06
44	Jan. 12	at Chi	0-4	L	22-16-06
45	Jan. 14	at Min	4-1	W	23-16-06
46	Jan. 18	Van	1-3	W*	24-16-06
47	Jan. 20	Nsh	1-5	L	24-17-06
48	Jan. 22	Bos	2-6	L	24-18-06
49	Jan. 24	STL	4-3	W	25-18-06
50	Jan. 26	Phx	2-5	L	25-19-06
51	Feb. 3	Min	3-4	L	25-20-06
52	Feb. 5	Ana	0-3	L	25-21-06
53	Feb. 7	at Phx	0-3	L	25-22-06
54	Feb. 9	at Min	2-3	L	25-23-06
55	Feb. 11	at Cbj	1-3	L	25-24-06
56	Feb. 12	at Nsh	3-5	L	25-25-06
57	Feb. 14	Cgy	1-9	L	25-26-06
58	Feb. 16	Pit	2-3	O*	25-26-07
59	Feb. 19	at SJ	0-4	L	25-27-07
60	Feb. 22	at STL	4-3	W	26-27-07
61	Feb. 23	Edm	1-5	L	26-28-07
62	Feb. 26	at LA	3-4	L	26-29-07
63	Feb. 27	at Ana	2-3	L	26-30-07
64	Mar. 1	at SJ	1-2	O**	26-30-08
65	Mar. 5	Edm	1-5	L	26-31-08
66	Mar. 8	at Min	2-5	L	26-32-08
67	Mar. 11	Ana	2-6	L	26-33-08
68	Mar. 12	at Nsh	2-4	L	26-34-08
69	Mar. 16	at Van	2-4	L	26-35-08
70	Mar. 17	at Cgy	2-5	L	26-36-08
71	Mar. 19	at Edm	3-2	W**	27-36-08
72	Mar. 22	Cbj	5-4	W**	28-36-08
73	Mar. 24	Tor	3-4	L	28-37-08
74	Mar. 26	at LA	1-4	L	28-38-08
75	Mar. 28	at Ana	4-5	L	28-39-08
76	Mar. 31	Nsh	2-3	L	28-40-08
77	Apr. 1	at Phx	4-3	W**	29-40-08
78	Apr. 3	Cgy	1-2	L	29-41-08
79	Apr. 5	at STL	1-3	L	29-42-08
80	Apr. 7	at Dal	2-4	L	29-43-08
81	Apr. 8	Dal	2-3	L	29-44-08
82	Apr. 10	Edm	4-3	W*	30-44-08

\*Overtime Decision \*\*Shootout Result

## 2011-12 COLORADO AVALANCHE

41-35-6, 88 points, 3rd Northwest Div.



GM	DATE	OPP.	SCORE	W/L	REC.
1	Oct. 8	Det	0-3	L	00-01-00
2	Oct. 10	at Bos	1-0	W	01-01-00
3	Oct. 12	at Cbj	3-2	W**	02-01-00
4	Oct. 13	at Ott	7-1	W	03-01-00
5	Oct. 15	at Mtl	6-5	W**	04-01-00
6	Oct. 17	at NYR	3-2	W*	05-01-00
7	Oct. 20	Chi	1-3	L	05-02-00
8	Oct. 22	at Chi	5-4	W**	06-02-00
9	Oct. 26	at Cgy	2-4	L	06-03-00
10	Oct. 28	Edm	1-3	L	06-04-00
11	Oct. 30	LA	3-2	W	07-04-00
12	Nov. 2	Phx	1-4	L	07-05-00
13	Nov. 4	at Dal	6-7	O*	07-05-01
14	Nov. 6	Cgy	1-2	L	07-06-01
15	Nov. 8	at Det	2-5	L	07-07-01
16	Nov. 10	NYI	4-3	W**	08-07-01
17	Nov. 12	Cgy	3-4	L	08-08-01
18	Nov. 15	at Pit	3-6	L	08-09-01
19	Nov. 17	at Min	0-1	L	08-10-01
20	Nov. 18	Dal	3-0	W	09-10-01
21	Nov. 20	SJ	1-4	L	09-11-01
22	Nov. 23	Van	0-3	L	09-12-01
23	Nov. 26	Edm	5-2	W	10-12-01
24	Nov. 28	Dal	1-3	L	10-13-01
25	Jan. 30	NJ	2-1	W	11-13-01
26	Dec. 2	STL	3-2	W**	12-13-01
27	Dec. 4	Det	4-2	W	13-13-01
28	Dec. 6	at Van	0-6	L	13-14-01
29	Dec. 8	at Cgy	2-3	L	13-15-01
30	Dec. 9	at Edm	1-4	L	13-16-01
31	Dec. 13	SJ	4-3	W**	14-16-01
32	Dec. 15	at SJ	4-5	L	14-17-01
33	Dec. 17	Wsh	2-1	W	15-17-01
34	Dec. 19	Phi	3-2	W**	16-17-01
35	Dec. 21	STL	4-2	W	17-17-01
36	Dec. 23	TB	2-1	W*	18-17-01
37	Dec. 26	at Min	4-2	W	19-17-01
38	Dec. 27	Wpg	1-4	L	19-18-01
39	Dec. 29	Phx	3-2	W	20-18-01
40	Dec. 31	at Ana	4-2	W	21-18-01
41	Jan. 2	at LA	2-1	W**	22-18-01
42	Jan. 6	at Chi	4-0	W	23-18-01
43	Jan. 7	at STL	0-4	L	23-19-01
44	Jan. 10	Nsh	1-4	L	23-20-01
45	Jan. 12	at Nsh	2-3	O*	23-20-02
46	Jan. 30	at Nsh	2-1	W	24-20-02
47	Jan. 16	at Phx	1-6	L	24-21-02
48	Jan. 18	Fla	4-3	W*	25-21-02
49	Jan. 21	at LA	3-1	W	26-21-02
50	Jan. 22	at Ana	2-3	L	26-22-02
51	Jan. 24	Min	2-3	L	26-23-02
52	Jan. 31	at Edm	2-3	L	26-24-02
53	Feb. 2	Min	0-1	L	26-25-02
54	Feb. 4	Van	2-3	O**	26-25-03
55	Feb. 7	Chi	5-2	W	27-25-03
56	Feb. 10	Car	4-3	W*	28-25-03
57	Feb. 11	at STL	2-3	O*	28-25-04
58	Feb. 15	at Van	1-3	L	28-26-04
59	Feb. 17	at Edm	3-1	W	29-26-04
60	Feb. 19	at Wpg	1-5	L	29-27-04
61	Feb. 22	LA	4-1	W	30-27-04
62	Feb. 24	at Cbj	5-0	W	31-27-04
63	Feb. 25	at Det	4-3	W	32-27-04
64	Feb. 27	Ana	4-1	W	33-27-04
65	Mar. 1	Cbj	0-2	L	33-28-04
66	Mar. 3	Phi	1-5	L	33-29-04
67	Mar. 4	at Min	2-0	W	34-29-04
68	Mar. 6	Min	7-1	W	35-29-04
69	Mar. 8	at Nsh	2-4	L	35-30-04
70	Mar. 10	Edm	3-2	W**	36-30-04
71	Mar. 12	Ana	3-2	W*	37-30-04
72	Mar. 14	at Buf	5-4	W**	38-30-04
73	Mar. 15	at NJ	0-1	O**	38-30-05
74	Mar. 17	at NYR	3-1	W	39-30-05
75	Mar. 20	Cgy	2-1	W*	40-30-05
76	Mar. 22	at Phx	2-3	L	40-31-05
77	Mar. 24	Van	2-3	O*	40-31-06
78	Mar. 26	at SJ	1-5	L	40-32-06
79	Mar. 28	at Van	0-1	L	40-33-06
80	Mar. 30	at Cgy	4-1	W	41-33-06
81	Apr. 5	Cbj	2-5	L	41-34-06
82	Apr. 7	Nsh	1-6	L	41-35-06

\*Overtime Decision \*\*Shootout Result

## 2012-13 COLORADO AVALANCHE

16-25-7, 39 points, 5th Northwest Div.



GM	DATE	OPP.	SCORE	W/L	REC.
1	Jan. 19	at Min	2-4	L	00-01-00
2	Jan. 22	LA	3-1	W	01-01-00
3	Jan. 24	Cbj	4-0	W	02-01-00
4	Jan. 26	at SJ	0-4	L	02-02-00
5	Jan. 28	at Edm	1-4	L	02-03-00
6	Jan. 30	at Van	0-3	L	02-04-00
7	Jan. 31	at Cgy	6-3	W	03-04-00
8	Feb. 2	Edm	3-1	W	04-04-00
9	Feb. 4	Dal	2-3	L	04-05-00
10	Feb. 6	Ana	0-3	L	04-06-00
11	Feb. 11	Phx	2-3	O*	04-06-01
12	Feb. 14	at Min	4-3	W**	05-06-01
13	Feb. 16	at Edm	4-6	L	05-07-01
14	Feb. 18	Nsh	6-5	W	06-07-01
15	Feb. 20	STL	1-0	W*	07-07-01
16	Feb. 23	at LA	1-4	L	07-08-01
17	Feb. 24	at Ana	3-4	O*	07-08-02
18	Feb. 26	at SJ	2-3	O**	07-08-03
19	Feb. 28	Cgy	5-4	W	08-08-03
20	Mar. 3	at Cbj	1-2	O*	08-08-04
21	Mar. 5	at Det	1-2	L	08-09-04
22	Mar. 6	at Min	2-3	L	08-10-04
23	Mar. 8	Chi	6-2	W	09-10-04
24	Mar. 10	SJ	3-2	W*	10-10-04
25	Mar. 12	Edm	0-4	L	10-11-04
26	Mar. 14	at Min	3-5	L	10-12-04
27	Mar. 16	Min	4-6	L	10-13-04
28	Mar. 18	Chi	2-5	L	10-14-04
29	Mar. 20	Dal	4-3	W	11-14-04
30	Mar. 23	at Dal	2-5	L	11-15-04
31	Mar. 24	Van	2-3	L	11-16-04
32	Mar. 27	at Cgy	3-4	L	11-17-04
33	Mar. 28	at Van	1-4	L	11-18-04
34	Mar. 30	Nsh	1-0	W*	12-18-04
35	Apr. 1	at Det	2-3	L	12-19-04
36	Apr. 2	at Nsh	1-3	L	12-20-04
37	Apr. 5	Det	2-3	O*	12-20-05
38	Apr. 6	at Phx	0-4	L	12-21-05
39	Apr. 8	Cgy	1-3	L	12-22-05
40	Apr. 10	at Ana	4-1	W	13-22-05
41	Apr. 11	at LA	2-3	O**	13-22-06
42	Apr. 13	Van	4-3	W	14-22-06
43	Apr. 15	Cbj	3-4	O*	14-22-07
44	Apr. 19	Edm	1-4	L	14-23-07
45	Apr. 21	STL	5-3	W	15-23-07
46	Apr. 23	at STL			



# YEAR-BY-YEAR TEAM RESULTS

## 2013-14 COLORADO AVALANCHE



52-22-8, 112 points, 1st Central Div.

GM	DATE	OPP.	SCORE	W/L	REC.
1	Oct. 2	Ana	6-1	W	01-00-00
2	Oct. 4	Nsh	3-1	W	02-00-00
3	Oct. 8	at Tor	2-1	W	03-00-00
4	Oct. 10	at Bos	2-0	W	04-00-00
5	Oct. 12	at Wash	5-1	W	05-00-00
6	Oct. 15	Dal	3-2	W	06-00-00
7	Oct. 17	Det	2-4	L	06-01-00
8	Oct. 19	at Buf	4-2	W	07-01-00
9	Oct. 21	at Pit	1-0	W	08-01-00
10	Oct. 25	Car	4-2	W	09-01-00
11	Oct. 27	Wpg	3-2	W	10-01-00
12	Nov. 1	at Dal	3-2	W*	11-01-00
13	Nov. 2	Mtl	4-1	W	12-01-00
14	Nov. 6	Nsh	4-6	L	12-02-00
15	Nov. 8	Cgy	4-2	W	13-02-00
16	Nov. 10	Wsh	4-1	W	14-02-00
17	Nov. 12	at Car	1-2	L	14-03-00
18	Nov. 14	at STL	3-7	L	14-04-00
19	Nov. 16	Fla	1-4	L	14-05-00
20	Nov. 19	Chi	5-1	W	15-05-00
21	Nov. 21	at Phx	4-3	W*	16-05-00
22	Nov. 23	at LA	1-0	W*	17-05-00
23	Nov. 27	StL	1-4	L	17-06-00
24	Nov. 29	at Min	3-1	W	18-06-00
25	Nov. 30	Min	3-2	W**	19-06-00
26	Dec. 5	at Edm	2-8	L	19-07-00
27	Dec. 6	at Cgy	3-2	W	20-07-00
28	Dec. 8	at Van	1-3	L	20-08-00
29	Dec. 10	Phx	1-3	L	20-09-00
30	Dec. 12	at Wpg	4-3	W**	21-09-00
31	Dec. 14	Min	1-2	O*	21-09-01
32	Dec. 16	Dal	6-2	W	22-09-01
33	Dec. 17	at Dal	2-3	L	22-10-01
34	Dec. 19	Edm	4-2	W	23-10-01
35	Dec. 21	at LA	2-3	L	23-10-02
36	Dec. 23	at SJ	4-5	O*	23-10-03
37	Dec. 27	at Chi	2-7	L	23-11-03
38	Dec. 29	Wpg	1-2	O*	23-11-04
39	Dec. 31	Cbj	5-3	W	24-11-04
40	Jan. 2	Phi	2-1	W	25-11-04
41	Jan. 4	SJ	4-3	W	26-11-04
42	Jan. 6	Cgy	3-4	L	26-12-04
43	Jan. 8	Ott	4-3	W*	27-12-04
44	Jan. 10	Nhl	1-2	O*	27-12-05
45	Jan. 11	at NYI	4-2	W	28-12-05
46	Jan. 14	at Chi	3-2	W*	29-12-05
47	Jan. 16	NJ	2-1	W**	30-12-05
48	Jan. 18	at Nsh	5-4	W	31-12-05
49	Jan. 21	Tor	2-5	L	31-13-05
50	Jan. 24	at Fla	3-2	W	32-13-05
51	Jan. 25	at TB	2-5	L	32-14-05
52	Jan. 27	at Dal	4-3	W	33-14-05
53	Jan. 30	Min	5-4	W	34-14-05
54	Feb. 1	Buf	7-1	W*	35-14-05
55	Feb. 3	at NYR	1-5	L	36-14-05
56	Feb. 6	at Phi	1-3	L	36-16-05
57	Feb. 8	at NYI	5-2	W	37-16-05
58	Feb. 26	LA	4-6	L	37-17-05
59	Feb. 28	Phx	4-2	W	38-17-05
60	Mar. 2	TB	6-3	W	39-17-05
62	Mar. 4	at Chi	4-2	W	40-17-05
63	Mar. 6	at Det	3-2	W*	41-17-05
64	Mar. 8	StL	1-2	L	41-18-05
65	Mar. 10	Wpg	3-2	W*	42-18-05
66	Mar. 12	Chi	3-2	W	43-18-05
67	Mar. 14	Ana	4-6	L	43-19-05
68	Mar. 16	at Ott	3-1	W	44-19-05
69	Mar. 18	at Mtl	3-6	L	44-20-05
70	Mar. 19	at Wpg	4-5	O*	44-20-06
71	Mar. 21	Bos	0-2	L	44-21-06
72	Mar. 25	at Nsh	5-4	W**	45-21-06
73	Mar. 27	Van	3-2	W*	46-21-06
74	Mar. 29	SJ	3-2	W	47-21-06
75	Apr. 1	at Cbj	3-2	W*	48-21-06
76	Apr. 3	NJR	3-2	W**	49-21-06
77	Apr. 5	at StL	4-0	W	50-21-06
78	Apr. 6	Pit	2-3	O**	50-21-07
79	Apr. 8	at Edm	4-1	W	51-21-07
80	Apr. 10	at Van	4-2	W	52-21-07
81	Apr. 11	at SJ	1-5	L	52-22-07
82	Apr. 13	at Ana	2-3	O*	52-22-08

\*Overtime Decision \*\*Shootout Result

## 2014-15 COLORADO AVALANCHE



39-31-12, 90 points, 7th Central Div.

GM	DATE	OPP.	SCORE	W/L	REC.
1	Oct. 9	at Min	0-5	L	00-01-00
2	Oct. 11	Min	0-3	L	00-02-00
3	Oct. 13	at Bos	2-1	W	01-02-00
4	Oct. 14	at Tor	2-3	O*	01-02-01
5	Oct. 16	at Ott	3-5	L	01-03-01
6	Oct. 18	at Mtl	2-3	L	01-04-01
7	Oct. 21	Fla	3-4	O*	01-04-02
8	Oct. 24	Van	7-3	W	02-04-02
9	Oct. 26	at Wpg	1-2	O*	02-04-03
10	Oct. 28	SJ	2-3	O**	02-04-04
11	Oct. 30	NYI	5-0	W	03-04-04
12	Nov. 1	at StL	2-3	O**	03-04-05
13	Nov. 2	Ana	2-3	L	03-05-05
14	Nov. 4	Van	2-5	L	03-06-05
15	Nov. 6	Tor	4-3	W**	04-06-05
16	Nov. 8	at Phi	3-4	L	04-07-05
17	Nov. 11	at NYI	0-1	L	04-08-05
18	Nov. 13	at NYR	4-3	W**	05-08-05
19	Nov. 15	at NJ	3-2	W	06-08-05
20	Nov. 20	Wsh	2-3	L	06-09-05
21	Nov. 22	Car	4-3	W	07-09-05
22	Nov. 25	at Ari	4-3	W*	08-09-05
23	Nov. 26	Chi	2-3	L	08-10-05
24	Nov. 29	Dal	5-2	W	09-10-05
25	Dec. 1	Mtl	3-4	L	09-11-05
26	Dec. 4	at Cgy	3-4	O*	09-11-06
27	Dec. 5	at Wpg	2-6	L	09-12-06
28	Dec. 9	Nsh	0-3	L	09-13-06
29	Dec. 11	Wpg	4-3	W**	10-13-06
30	Dec. 13	StL	2-3	O*	10-13-07
31	Dec. 18	at Pit	0-1	O*	10-13-08
32	Dec. 20	at Buf	5-1	W	11-13-08
33	Dec. 21	at Det	2-1	W**	12-13-08
34	Dec. 23	StL	5-0	W	13-13-08
35	Dec. 27	at Chi	2-5	L	13-14-08
36	Dec. 29	StL	1-3	L	13-15-08
37	Dec. 31	Phi	4-3	W**	14-15-08
38	Jan. 1	Chi	2-1	W	15-15-08
39	Jan. 4	Cbj	4-4	L	15-16-08
40	Jan. 6	at Chi	2-0	W	16-16-08
41	Jan. 8	Ott	5-2	W	17-16-08
42	Jan. 10	Dal	4-3	W	18-16-08
43	Jan. 12	at Wash	1-2	L	18-17-08
44	Jan. 13	at Car	2-3	O**	18-17-09
45	Jan. 15	at Fla	4-2	W	19-17-09
46	Jan. 17	at TB	2-3	O**	19-17-10
47	Jan. 19	at StL	1-3	L	19-18-10
48	Jan. 21	Bos	3-2	W	20-18-10
49	Jan. 27	at Nsh	3-4	O*	20-18-11
50	Jan. 30	Nsh	3-0	W	21-18-11
51	Feb. 3	at Det	3-2	W**	22-18-11
52	Feb. 5	Det	0-3	L	22-19-11
53	Feb. 7	at Min	0-1	L	22-20-11
54	Feb. 8	at Wpg	3-5	L	22-21-11
55	Feb. 12	NYR	3-6	L	22-22-11
56	Feb. 14	Dal	4-1	W	23-22-11
57	Feb. 16	Ari	5-2	W	24-22-11
58	Feb. 18	LA	1-4	L	24-23-11
59	Feb. 20	Chi	4-1	W	25-23-11
60	Feb. 22	TB	5-4	W	26-23-11
61	Feb. 24	at Nsh	2-5	L	26-24-11
62	Feb. 27	at Dal	5-4	W**	27-24-11
63	Feb. 28	Min	1-3	L	27-25-11
64	Mar. 4	Pit	3-1	W	28-25-11
65	Mar. 7	at Cbj	4-0	W	29-25-11
66	Mar. 8	at Min	3-2	W	30-25-11
67	Mar. 10	LA	2-5	L	30-26-11
68	Mar. 12	NJ	2-1	W**	31-26-11
69	Mar. 14	Cgy	3-2	W	32-26-11
70	Mar. 19	at Ari	2-2	W	33-26-11
71	Mar. 20	at Ana	2-3	O*	33-26-12
72	Mar. 23	at Cgy	2-3	L	33-27-12
73	Mar. 25	at Edm	3-4	L	33-28-12
74	Mar. 26	at Van	4-1	W	34-28-12
75	Mar. 28	Buf	5-3	W	35-28-12
76	Mar. 30	Edm	1-4	L	35-29-12
77	Apr. 1	at SJ	1-5	L	35-30-12
78	Apr. 3	at Ana	4-2	W	36-30-12
79	Apr. 4	at LA	1-3	L	36-31-12
80	Apr. 7	Nsh	3-2	W	37-31-12
81	Apr. 9	Wpg	1-0	W**	38-31-12
82	Apr. 11	Chi	3-2	W	39-31-12

\*Overtime Decision \*\*Shootout Result

## 2015-16 COLORADO AVALANCHE



39-39-4, 82 points, 6th Central Div.

GM	DATE	OPP.	SCORE	W/L	REC.
1	Oct. 8	Min	4-5	L	00-01-00
2	Oct. 10	Dal	6-3	W	01-01-00
3	Oct. 14	Bos	2-6	L	01-02-00
4	Oct. 16	@ Ana	3-0	W	02-02-00
5	Oct. 18	@ LA	1-2	L	02-03-00
6	Oct. 21	Car	0-1	O*	02-03-01
7	Oct. 24	Cbj	3-4	L	02-04-01
8	Oct. 27	@ Fla	1-4	L	02-05-01
9	Oct. 29	@ TB	2-1	W	03-05-01
10	Oct. 30	@ Car	2-3	L	03-06-01
11	Nov. 1	SJ	3-4	L	03-07-01
12	Nov. 3	Cgy	6-3	W	04-07-01
13	Nov. 5	@ Ari	2-4	L	04-08-01
14	Nov. 6	NVR	1-2	L	04-09-01
15	Nov. 10	@ Phi	4-0	W	05-09-01
16	Nov. 12	@ Bos	3-2	W	06-09-01
17	Nov. 14	@ Mtl	6-4	W	07-09-01
18	Nov. 17	@ Tor	1-5	L	07-10-01
19	Nov. 19	@ Pit	3-4	L	07-11-01
20	Nov. 21	@ Wsh	3-7	L	07-12-01
21	Nov. 23	@ Wpg	4-1	W	08-12-01
22	Nov. 25	Ott	3-5	L	08-13-01
23	Nov. 28	Wpg	5-3	W	09-13-01
24	Nov. 30	@ NYI	3-5	L	09-14-01
25	Dec. 1	@ NJ	2-1	W	10-14-01
26	Dec. 3	@ NYR	2-1	W	11-14-01
27	Dec. 5	@ Min	0-3	L	11-15-01
28	Dec. 7	Min	2-1	W*	12-15-01
29	Dec. 9	Pit	2-4	L	12-16-01
30	Dec. 12	@ Nsh	3-2	W	13-16-01
31	Dec. 13	@ StL	3-1	W	14-16-01
32	Dec. 15	@ CHI	3-0	W	15-16-01
33	Dec. 17	NYI	2-1	W	16-16-01
34	Dec. 19	Edm	5-1	W	17-16-01
35	Dec. 21	Tor	4-7	L	17-17-01
36	Dec. 27	Ari	1-2	O*	17-17-02
37	Dec. 28	@ SJ	6-3	W	18-17-02
38	Dec. 31	@ Chi	0-4	O*	18-17-03
39	Jan. 2	Cg	0-4	L	18-18-03
40	Jan. 4	LA	4-1	W	19-18-03
41	Jan. 6	StL	4-3	W*	20-18-03
42	Jan. 8	Nsh	5-3	W	21-18-03
43	Jan. 10	@ Chi	3-6	L	21-19-03
44	Jan. 12	TB	0-4	L	21-20-03
45	Jan. 14	NJ	3-0	W	22-20-03
46	Jan. 16	@ Cbj	1-2	L	22-21-03
47	Jan. 18	@ Wpg	2-1	W	

# YEAR-BY-YEAR TEAM RESULTS

## 2016-2017 COLORADO AVALANCHE



22-56-4, 48 points, 7th Central Div.

GM	DATE	OPP.	SCORE	W/L	REC.
1	Oct. 15	Dal	6-5	W	01-00-00
2	Oct. 17	@Pit	4-3	W*	02-00-00
3	Oct. 18	@Wsh	0-3	L	02-01-00
4	Oct. 20	@TB	4-0	W	03-01-00
5	Oct. 22	@Fla	2-5	L	03-02-00
6	Oct. 26	Wpg	0-1	L	03-03-00
7	Oct. 29	@Ari	3-2	W	04-03-00
8	Nov. 01	Nsh	1-5	L	04-04-00
9	Nov. 03	@Chi	0-4	L	04-05-00
10	Nov. 05	Min	1-0	W	05-05-00
11	Nov. 06	@STL	1-5	L	05-06-00
12	Nov. 08	Ari	2-4	L	05-07-00
13	Nov. 11	Wpg	3-2	W*	06-07-00
14	Nov. 13	Bos	0-2	L	06-08-00
15	Nov. 15	LA	4-1	W	07-08-00
16	Nov. 17	@Dal	2-3	L	07-09-00
17	Nov. 19	@Min	3-2	W	08-09-00
18	Nov. 21	@Cbj	3-2	W*	09-09-00
19	Nov. 23	Edm	3-6	L	09-10-00
20	Nov. 26	Van	2-3	O**	09-10-01
21	Nov. 29	Nsh	3-5	L	09-11-01
22	Dec. 01	Cbj	2-3	L	09-12-01
23	Dec. 03	Dal	0-3	L	09-13-01
24	Dec. 06	@Nsh	3-4	L	09-14-01
25	Dec. 08	@Bos	4-2	W	10-14-01
26	Dec. 10	@Mtl	1-10	L	10-15-01
27	Dec. 11	@Tor	3-1	W	11-15-01
28	Dec. 14	Phi	3-4	L	11-16-01
29	Dec. 16	Fla	1-3	L	11-17-01
30	Dec. 18	@Wpg	1-4	L	11-18-01
31	Dec. 20	@Min	0-2	L	11-19-01
32	Dec. 22	Tor	0-6	L	11-20-01
33	Dec. 23	@Chi	2-1	W*	12-20-01
34	Dec. 27	Cgy	3-6	L	12-21-01
35	Dec. 29	@Dal	2-4	L	12-22-01
36	Dec. 31	NVR	2-6	L	12-23-01
37	Jan. 02	@Van	2-3	L	12-24-01
38	Jan. 04	@Cgy	1-4	L	12-25-01
39	Jan. 06	NVI	2-1	W*	13-25-01
40	Jan. 12	Ana	1-4	L	13-26-01
41	Jan. 14	Nsh	2-3	L	13-27-01
42	Jan. 17	Chi	4-6	L	13-28-01
43	Jan. 19	@Ana	1-2	L	13-29-01
44	Jan. 21	@SJ	2-3	O*	13-29-02
45	Jan. 23	SJ	2-5	L	13-30-02
46	Jan. 25	Van	2-3	L	13-31-02
47	Jan. 31	@Ana	1-5	L	13-32-02
48	Feb. 01	@LA	0-5	L	13-33-02
49	Feb. 04	Wpg	5-2	W	14-33-02
50	Feb. 07	Mtl	4-0	W	15-33-02
51	Feb. 09	Pit	1-4	L	15-34-02
52	Feb. 11	@NVR	2-4	L	15-35-02
53	Feb. 12	@NVI	1-5	L	15-36-02
54	Feb. 14	@NJ	2-3	L	15-37-02
55	Feb. 16	@Buf	0-2	L	15-38-02
56	Feb. 17	@Car	2-1	W*	16-38-02
57	Feb. 19	TB	2-3	O*	16-38-03
58	Feb. 21	LA	1-2	L	16-39-03
59	Feb. 23	@Nsh	2-4	L	16-40-03
60	Feb. 25	Buf	5-3	W	17-40-03
61	Feb. 28	@Phi	0-4	L	17-41-03
62	Mar. 02	@Ott	1-2	L	17-42-03
63	Mar. 04	@Wpg	1-6	L	17-43-03
64	Mar. 05	STL	0-3	L	17-44-03
65	Mar. 07	Car	3-1	W	18-44-03
66	Mar. 09	NJ	3-2	W	19-44-03
67	Mar. 11	Ott	2-4	L	19-45-03
68	Mar. 13	@Ari	0-1	L	19-46-03
69	Mar. 15	Det	3-1	W	20-46-03
70	Mar. 18	@Det	1-5	L	20-47-03
71	Mar. 19	@Chi	3-6	L	20-48-03
72	Mar. 21	STL	2-4	L	20-49-03
73	Mar. 23	Edm	4-7	L	20-50-03
74	Mar. 25	@Edm	1-4	L	20-51-03
75	Mar. 27	@Cgy	2-4	L	20-52-03
76	Mar. 29	Wsh	3-5	L	20-53-03
77	Mar. 31	STL	2-1	W**	21-53-03
78	Apr. 02	@Min	2-5	L	21-54-03
79	Apr. 04	Chi	4-3	W*	22-54-03
80	Apr. 06	Minn	3-4	L	22-55-03
81	Apr. 08	@Dal	3-4	O**	22-55-04
82	Apr. 09	@STL	2-3	L	22-56-04

\*Overtime Decision \*\*Shootout Result

FRANCHISE RECORD BOOK

# ALL-TIME RECORD VS. OPPONENTS

## ANAHEIM DUCKS

	GP	W	L	O
All-Time	85	38	31	16
Home	42	20	17	5
Away	43	18	14	11
Since '95	83	37	30	16
Home	41	20	16	5
Away	42	17	14	11

## ARIZONA COYOTES / WINNIPEG JETS

	GP	W	L	O
All-Time	124	59	47	18
Home	62	31	22	9
Away	62	28	25	9
Since '95	79	42	27	10
Home	39	21	12	6
Away	40	21	15	4

## BOSTON BRUINS

	GP	W	L	O
All-Time	142	55	72	15
Home	73	26	41	6
Away	69	29	31	9
Since '95	30	19	10	1
Home	16	8	8	0
Away	14	11	2	1

## BUFFALO SABRES

	GP	W	L	O
All-Time	141	60	59	22
Home	71	37	22	12
Away	70	23	37	10
Since '95	29	16	9	4
Home	15	9	4	2
Away	14	7	5	2

## CAROLINA HURRICANES / HARTFORD WHALERS

	GP	W	L	O
All-Time	142	73	45	24
Home	72	45	17	10
Away	70	28	28	14
Since '95	30	18	6	6
Home	15	11	1	3
Away	15	7	5	3

## CALGARY FLAMES

	GP	W	L	O
All-Time	158	65	71	22
Home	79	35	32	12
Away	79	30	39	10
Since '95	113	54	49	10
Home	57	28	23	6
Away	56	26	26	4

## CHICAGO BLACKHAWKS

	GP	W	L	O
All-Time	130	63	53	14
Home	64	34	21	9
Away	66	29	32	5
Since '95	85	47	30	8
Home	42	25	12	5
Away	43	22	18	3

## COLUMBUS BLUE JACKETS

	GP	W	L	O
All-Time	55	37	14	4
Home	28	19	8	1
Away	27	18	6	3

## DALLAS STARS / MINNESOTA NORTH STARS

	GP	W	L	O
All-Time	132	63	48	21
Home	66	38	16	12
Away	66	25	32	9
Since '95	87	40	30	17
Home	43	22	11	10
Away	44	18	19	7

## DETROIT RED WINGS

	GP	W	L	O
All-Time	121	50	61	10
Home	61	26	27	8
Away	60	24	34	2
Since '95	76	29	41	6
Home	38	14	19	5
Away	38	15	22	1

## EDMONTON OILERS

	GP	W	L	O
All-Time	158	74	72	12
Home	80	41	34	5
Away	78	33	38	7
Since '95	114	62	42	10
Home	58	34	21	3
Away	56	28	21	7

## FLORIDA PANTHERS

	GP	W	L	O
All-Time	37	21	10	6
Home	18	8	6	4
Away	19	13	4	2
Since '95	30	17	8	5
Home	15	7	5	3
Away	15	10	3	2

## LOS ANGELES KINGS

	GP	W	L	O
All-Time	128	54	61	13
Home	63	32	27	4
Away	65	22	34	9
Since '95	84	36	39	9
Home	41	22	18	1
Away	43	14	21	8

## MINNESOTA WILD

	GP	W	L	O
All-Time	94	43	39	12
Home	47	23	20	4
Away	47	20	19	8

## MONTREAL CANADIENS

	GP	W	L	O
All-Time	141	56	70	15
Home	70	37	28	5
Away	71	19	42	10
Since '95	28	17	8	3
Home	13	10	2	1
Away	15	7	6	2

# ALL-TIME RECORD VS. OPPONENTS

## NEW JERSEY DEVILS / COLORADO ROCKIES

	GP	W	L	O
All-Time	86	42	35	9
Home	42	24	14	4
Away	44	18	21	5
Since '95	32	16	12	4
Home	16	10	5	1
Away	16	6	7	3

## NASHVILLE PREDATORS

	GP	W	L	O
All-Time	74	31	32	11
Home	38	18	16	4
Away	36	13	16	7

## NEW YORK ISLANDERS

	GP	W	L	O
All-Time	81	39	36	6
Home	42	25	12	5
Away	39	14	24	1
Since '95	30	16	11	3
Home	16	11	2	3
Away	14	5	9	0

## NEW YORK RANGERS

	GP	W	L	O
All-Time	84	38	39	7
Home	42	22	17	3
Away	42	16	22	4
Since '95	32	18	13	1
Home	15	8	7	0
Away	17	10	6	1

## OTTAWA SENATORS

	GP	W	L	O
All-Time	47	28	15	4
Home	22	16	5	1
Away	25	12	10	3
Since '95	29	15	12	2
Home	14	8	5	1
Away	15	7	7	1

## PHILADELPHIA FLYERS

	GP	W	L	O
All-Time	84	30	38	16
Home	43	18	12	13
Away	41	12	26	3
Since '95	31	16	9	6
Home	17	9	3	5
Away	14	7	6	1

## PITTSBURGH PENGUINS

	GP	W	L	O
All-Time	84	39	35	10
Home	40	20	16	4
Away	44	19	19	6
Since '95	31	17	8	6
Home	15	7	4	4
Away	16	10	4	2

## SAN JOSE SHARKS

	GP	W	L	O
All-Time	90	44	34	12
Home	44	25	13	6
Away	46	19	21	6
Since '95	83	39	32	12
Home	41	22	13	6
Away	42	17	19	6

## ST. LOUIS BLUES

	GP	W	L	O
All-Time	131	59	57	15
Home	67	37	21	9
Away	64	22	36	6
Since '95	87	45	32	10
Home	45	27	12	6
Away	42	18	20	4

## TAMPA BAY LIGHTNING

	GP	W	L	O
All-Time	41	22	14	5
Home	21	14	4	3
Away	20	8	10	2
Since '95	31	17	9	5
Home	16	10	3	3
Away	15	7	6	2

## TORONTO MAPLE LEAFS

	GP	W	L	O
All-Time	78	39	29	10
Home	36	19	12	5
Away	42	20	17	5
Since '95	32	16	13	3
Home	13	7	6	0
Away	19	10	6	3

## VANCOUVER CANUCKS

	GP	W	L	O
All-Time	158	72	62	24
Home	79	37	29	13
Away	79	35	33	11
Since '95	113	56	41	16
Home	56	28	19	9
Away	57	28	22	7

## WASHINGTON CAPITALS

	GP	W	L	O
All-Time	81	31	41	9
Home	41	17	19	5
Away	40	14	22	4
Since '95	29	12	15	2
Home	15	7	7	1
Away	14	5	8	1

## WINNIPEG JETS

	GP	W	L	O
All-Time	37	17	14	6
Home	19	10	6	3
Away	18	7	8	3



# **PLAYOFF RECORD BOOK**



### 1996 COLORADO AVALANCHE

#### NAMES APPEARING ON THE STANLEY CUP:

Charlie Lyons, Pierre Lacroix, Marc Crawford, Joel Quenneville, Jacques Cloutier, Francois Giguere, Michel Goulet, Dave Draper, Jean Marinneau, Pat Karns, Matthew Sokolowski, Rob McLean, Mike Kramer, Brock Gibbins, Skip Allen, Paul Fikler, Leo Vyssokov

Rene Corbet, Adam Deadmarsh, Stephane Fliset, Adam Foote, Peter Forsberg, Alexei Gusarov, Dave Harman, Valeri Kamensky, Mike Keane, Jon Klemm, Uwe Krupp, Sylvain LeFebvre, Claude Lemieux, Curtis Leschyshyn, Troy Murray, Sandis Ozolinsh, Mike Ricci, Patrick Roy, Warren Rychel, Joe Sakic, Chris Simon, Craig Wolanin, Stephane Yelle, Scott Young



# 2001 STANLEY CUP CHAMPIONS

## 2001 COLORADO AVALANCHE

### NAMES APPEARING ON THE STANLEY CUP:

E. Stanley Kroenke, Pierre Lacroix, Bob Hartley,  
Jacques Cloutier, Bryan Trotter, Paul Fixter,  
Francis Giguere, Brian MacDonald, Michel  
Goulet, Jean Marinneau, Pat Karns, Matthew  
Sokolowski, Wayne Fleming, Mark Miller, Dave  
Randolph, Paul Goldberg, Gregorio Pradera,  
Brad Smith, Jim Hammett, Garth Joy, Steve  
Lyons, Joni Lehto, Orval Tessier, Charlotte  
Grahame

David Aebischer, Rob Blake, Raymond Bourque,  
Greg de Vries, Chris Dingman, Chris Drury,  
Adam Foote, Peter Forsberg, Milan Hejduk, Dan  
Hindle, Jon Klemm, Eric Messier, Bryan Muir,  
Ville Nieminen, Scott Parker, Shjon Pobern, Nolan  
Pratt, David Reid, Steven Reinprecht, Patrick  
Roy, Joe Sakic, Martin Skoula, Alex Tanguay,  
Stephane Yelle



# ALL-TIME PLAYOFF RECORD

TEAM	SERIES	W	L	GP	W	L	GF	GA	LAST MTG.	ROUND	RESULT
ANAHEIM	1	0	1	4	0	4	4	16	2006	CSF	L, 0-4
BOSTON	2	1	1	11	5	6	36	37	1983	DSF	L, 1-3
BUFFALO	2	2	0	8	6	2	35	27	1985	DSF	W, 3-2
CHICAGO	2	2	0	12	8	4	49	28	1997	COF	W, 4-2
DALLAS	4	2	2	24	14	10	66	62	2006	COF	W, 4-1
DETROIT	6	3	3	34	17	17	88	97	2008	CSF	L, 0-4
EDMONTON	2	1	1	12	7	5	35	30	1998	COF	L, 3-4
FLORIDA	1	1	0	4	4	0	15	4	1996	F	W, 4-0
HARTFORD	2	1	1	9	4	5	34	35	1987	DSF	W, 4-2
LOS ANGELES	2	2	0	14	8	6	33	23	2002	COF	W, 4-3
MINNESOTA	3	1	2	20	10	10	54	50	2014	WC1	L, 3-4
MONTREAL	5	2	3	31	14	17	85	105	1993	DSF	L, 2-4
NEW JERSEY	1	1	0	7	4	3	19	11	2001	F	W, 4-3
NY ISLANDERS	1	0	1	4	0	4	9	18	1982	ECF	L, 0-4
NY RANGERS	1	0	1	6	2	4	19	25	1995	COF	L, 2-4
PHILADELPHIA	2	0	2	11	4	7	29	39	1985	ECF	L, 2-4
PHOENIX	1	1	0	5	4	1	17	10	2000	COF	W, 4-1
ST. LOUIS	1	1	0	5	4	1	17	11	2001	CF	W, 4-1
SAN JOSE	4	2	2	25	12	13	62	71	2010	COF	L, 2-4
VANCOUVER	2	2	0	10	8	2	40	26	2001	COF	W, 4-0
<b>TOTALS</b>	<b>45</b>	<b>25</b>	<b>20</b>	<b>256</b>	<b>135</b>	<b>121</b>	<b>746</b>	<b>725</b>			

## PLAYOFF SERIES RESULTS VS. OPPONENTS

### ANAHEIM

2006 - CSF - Anaheim won series 4-0, outscoring Colorado 16-4

### BOSTON

1982 - DF - Quebec won series 4-3, outscoring Boston 28-26

1983 - DSF - Boston won series 3-1, outscoring Quebec 11-8

### BUFFALO

1984 - DSF - Quebec won series 3-0, outscoring Buffalo 13-5

1985 - DSF - Quebec won series 3-2, each team scoring 22 goals

### CHICAGO

1996 - CSF - Colorado won series 4-2, outscoring Chicago 21-14

1997 - COF - Colorado won series 4-2, outscoring Chicago 28-14

### DALLAS

1999 - WCF - Dallas won series 4-3, outscoring Colorado 23-16

2000 - WCF - Dallas won series 4-3, outscoring Colorado 14-13

2004 - COF - Colorado won series 4-1, outscoring Dallas 19-10

2006 - COF - Colorado won series 4-1, outscoring Dallas 18-15

### DETROIT

1996 - WCF - Colorado won series 4-2, outscoring Detroit 20-16

1997 - WCF - Detroit won series 4-2, outscoring Colorado 16-12

1999 - CSF - Colorado won series 4-2, outscoring Detroit 21-14

2000 - CSF - Colorado won series 4-1, outscoring Detroit 13-8

2002 - WCF - Detroit won series 4-3, outscoring Colorado 22-13

2008 - CSF - Detroit won series 4-0, outscoring Colorado 21-9

### EDMONTON

1997 - CSF - Colorado won series 4-1, outscoring Edmonton 19-11

1998 - COF - Edmonton won series 4-3, outscoring Colorado 16-19

### FLORIDA

1996 - F - Colorado won series 4-0, outscoring Florida 15-4

### HARTFORD

1986 - DSF - Hartford won series 3-0, outscoring Quebec 16-7

1987 - DSF - Quebec won series 4-2, outscoring Hartford 27-19

### LOS ANGELES

2001 - CSF - Colorado won series 4-3, outscoring Los Angeles 17-10

2002 - COF - Colorado won series 4-3, outscoring Los Angeles 16-13

### MINNESOTA WILD

2003 - COF - Minnesota won series 4-3, outscored by Colorado 17-16

2008 - COF - Colorado won series 4-2, outscoring Minnesota 17-12

2014 - WC1 - Minnesota won series 4-3, outscoring Colorado 22-20

### MONTREAL

1982 - DSF - Quebec won series 3-2, Montreal outscoring Quebec 16-11

1984 - DF - Montreal won series 4-2, outscoring Quebec 20-13

1985 - DF - Quebec won series 4-3, each team scoring 24 goals

1987 - DF - Montreal won series 4-3, outscoring Quebec 26-21

1993 - DSF - Montreal won series 4-2, outscoring Quebec 19-16

### NEW JERSEY

2001 - F - Colorado won series 4-3, outscoring New Jersey 19-11

### NEW YORK ISLANDERS

1982 - ECF - NY Islanders won series 4-0, outscoring Quebec 18-9

### NEW YORK RANGERS

1995 - COF - NY Rangers won series 4-2, outscoring Quebec 25-19

### PHILADELPHIA

1981 - PR - Philadelphia won series 2-3, outscoring Quebec 22-17

1985 - ECF - Philadelphia won series 4-2, outscoring Quebec 17-12

### PHOENIX

2000 - COF - Colorado won series 4-1, outscoring Phoenix 17-10

### ST. LOUIS

2001 - CF - Colorado won series 4-1, outscoring St. Louis 17-11

### SAN JOSE

1999 - COF - Colorado won series 4-2, outscoring San Jose 19-17

2002 - CSF - Colorado won series 4-3, outscoring San Jose 25-21

2004 - CSF - San Jose won series 4-2, outscoring Colorado 14-7

2010 - COF - San Jose won series 4-2, outscoring Colorado 19-11

### VANCOUVER

1996 - COF - Colorado won series 4-2, outscoring Vancouver 24-17

2001 - COF - Colorado won series 4-0, outscoring Vancouver 16-9

WC1 - Western Conference Round 1

PR - Preliminary Round

DSF - Division Semifinals

DF - Division Finals

COF - Conference Quarterfinal

CSF - Conference Semifinal

ECF - Eastern Conference Final

WCF - Western Conference Final

F - Stanley Cup Final



# FRANCHISE PLAYOFF RECORDS

## TEAM RECORDS

### STANLEY CUP CHAMPIONSHIPS

2 1996, 2001

### APPEARED IN FINALS

2 1996, 2001

### CONFERENCE FINALS

8 '82, '85, '96, '97, '99, '00, '01, '02

### APPEARED IN PLAYOFFS

22 (last: 2014)

### TOTAL GAMES PLAYED

256

### TOTAL GAMES WON

135

### TOTAL GAMES LOST

121

### MOST WINS, PLAYOFF YEAR

16 2001  
1996

### FEWEST WINS, PLAYOFF YEAR

0 1986 (0-3)

### FEWEST WINS, SERIES

0 2008 vs. Detroit  
2006 vs. Anaheim  
1986 vs. Hartford  
1982 vs. NY Islanders

### LARGEST MARGIN OF VICTORY, GAME

7 April 24, 1997 vs. Chicago (7-0)  
June 6, 1996 vs. Florida (8-1)

### LARGEST MARGIN OF DEFEAT GAME

7 May 31, 2002 at Detroit (0-7)

### MOST LOSSES, PLAYOFF YEAR

10 2002 (11-10)

### FEWEST LOSSES, PLAYOFF YEAR

3 1981 (2-3), 1983 (1-3)

### FEWEST LOSSES, SERIES

0 2001 vs. Vancouver  
1996 vs. Florida  
1984 vs. Buffalo

### MOST GAMES PLAYED

23 2001

### MOST GAMES PLAYED, SERIES

7 2014 vs. Minnesota  
2003 vs. Minnesota  
2002 vs. Detroit  
2002 vs. San Jose  
2002 vs. Los Angeles  
2001 vs. New Jersey  
2001 vs. Los Angeles  
2000 vs. Dallas  
1999 vs. Dallas  
1998 vs. Edmonton  
1987 vs. Montreal  
1985 vs. Montreal  
1982 vs. Boston

### FEWEST GAMES PLAYED

3 1986

### FEWEST GAMES PLAYED, SERIES

3 1986 vs. Hartford  
1984 vs. Buffalo

## TEAM RECORDS (cont.)

### MOST OVERTIME GAMES

7 1996

### MOST OVERTIME GAMES, SERIES

4 2014 vs. Minnesota  
1996 vs. Chicago

### MOST OVERTIME WINS - SERIES

3 2006 vs. Dallas  
1985 vs. Montreal

### SHORTEST PLAYOFF OVERTIME GAME

0:22 April 13, 1982 vs. Montreal

### LONGEST PLAYOFF OVERTIME GAME

44:33 May 8, 1996 vs. Chicago

## SCORING

### MOST GOALS, PLAYOFF YEAR

80 1996

### MOST GOALS, SERIES

28 1997 vs. Chicago (6 games)  
1982 vs. Boston (7 games)

### MOST GOALS, GAME

8 May 4, 2002 vs. San Jose (8-2)  
June 6, 1996 vs. Florida (8-1)

### MOST GOALS, PERIOD

5 April 19, 1982 vs. Boston (2nd)

### MOST GOALS AGAINST, YEAR

63 1985

### MOST GOALS AGAINST, SERIES

26 1987 vs. Montreal (7 games)  
1982 vs. Boston (7 games)

### MOST GOALS AGAINST, GAME

9 April 12, 1986 at Hartford (4-9)

### MOST GOALS AGAINST, PERIOD

5 2x (last: April 20, 1984 at Mtl)

### MOST GOALS BOTH TEAMS, SERIES

54 1982 vs. Boston (28-26)

### MOST GOALS BOTH TEAMS, GAME

13 3x (last: April 12, 1986  
at Hartford, 4-9)

### MOST GOALS BOTH TEAMS, PERIOD

7 2x (last: April 20, 1985 - 3rd)

### FEWEST GOALS, PLAYOFF YEAR

7 1983 (4 games)

### FEWEST GOALS, SERIES

4 2006 vs. Anaheim

### FEWEST GOALS, GAME

0 17x (last: April 21, 2014 at Minn.)

### FEWEST GOALS AGAINST

11 1983 (4 games)

### FEWEST GOALS AGAINST, SERIES

4 1996 vs. Florida (4 games)

### FEWEST GOALS AGAINST, GAME

0 21x (last: April 18, 2010 vs. SJS)

### MOST POWER PLAY GOALS

24 1996

## SCORING (cont.)

### MOST POWER-PLAY GOALS, SERIES

12 1987 vs. Hartford (6 games)  
1997 vs. Chicago (6 games)

### MOST POWER-PLAY GOALS, GAME

5 April 24, 1997 vs. Chicago  
April 14, 1987 vs. Hartford

### MOST PPG AGAINST

19 1999

### MOST PPG AGAINST, SERIES

8 1985 vs. Montreal (7 games),  
1985 vs. Philadelphia (6 games)

### MOST PPG AGAINST, GAME

4 April 12, 1986 at Hartford

### MOST SHORT-HANDED GOALS

2 8x (last: 2014 - 7 games)

### MOST SHORT-HANDED GOALS, SERIES

2 6x (last: 2014 vs. Minnesota)

### MOST SHORT-HANDED GOALS, GAME

2 April 28, 1993 at Montreal

### MOST SHG AGAINST

4 2008, 1997

### MOST SHG AGAINST, SERIES

3 1982 vs. Montreal (5 games)

### MOST SHG AGAINST, GAME

2 2x (last: 1999 vs. San Jose)

## SHOTS

### MOST SHOTS

665 1996

### MOST SHOTS, SERIES

218 1997 COF vs. Chicago

### MOST SHOTS, GAME

57 May 8, 1996 vs. Chicago

### MOST SHOTS, PERIOD

21 May 21, 2000 vs. Dallas (2nd)

### MOST SHOTS AGAINST

657 1999

### MOST SHOTS AGAINST, SERIES

245 2010 COF vs. San Jose (6 games)

### MOST SHOTS AGAINST, GAME

63 June 10, 1996 at Florida

### MOST SHOTS AGAINST, PERIOD

22 April 21, 2014 at Minnesota (1st)  
April 26, 2008 at Detroit (2nd)

### MOST SHOTS, BOTH TEAMS, GAME

119 June 10, 1996 at Florida (56-63)

### FEWEST SHOTS

106 1983 (4 games)

### FEWEST SHOTS, SERIES

73 1984 DSF vs. Buffalo (3 games)

## FRANCHISE PLAYOFF RECORDS

**SHOTS (cont.)****FEWEST SHOTS, GAME**

12 April 24, 2014 at Minnesota  
June 2, 2001 at New Jersey

**FEWEST SHOTS, PERIOD**

1 2x (last: May 24, 1999  
at Dallas - 3rd)

**FEWEST SHOTS AGAINST, SERIES**

83 1984 DSF vs Buffalo (3 games)

**FEWEST SHOTS AGAINST, GAME**

15 3x (last: May 21, 2000 vs. Dallas)

**FEWEST SHOTS AGAINST, PERIOD**

1 April 22, 2002 at Los Angeles (3rd)

**PENALTY MINUTES****MOST PENALTY MINUTES**

535 1985

**MOST PENALTY MINUTES, SERIES**

294 1987 DSF vs Hartford (6 games)

**MOST PENALTY MINUTES, GAME**

134 April 20, 1984 vs Montreal

**MOST PIM AGAINST**

561 1985

**MOST PIM AGAINST, SERIES**

317 1987 DSF vs Hartford (6 games)

**MOST PIM AGAINST, GAME**

123 2x (last: April 20, 1984 vs. Montreal)

**PENALTY MINUTES (cont.)****MOST PIM BOTH TEAMS, SERIES**

611 1987 (294-317, 6 games)

**MOST PIM BOTH TEAMS, GAME**

257 April 20, 1984 vs Montreal (134-123)

**SHUTOUTS****MOST SHUTOUTS, PLAYOFF YEAR**

4 2001 (23 games)

**MOST SHUTOUTS, SERIES**

2 2002 vs Los Angeles (7 games)  
2001 vs. Los Angeles (7 games)  
2001 vs. New Jersey (7 games)  
1997 vs Chicago (6 games)

**"PLAYOFF TRENDS"**

**45 playoff series in franchise history, 25-20 series record  
30 playoff series since moving to Denver, 19-11 series record**

**39 best-of-seven playoff series in franchise history, 22-17 record  
30 best-of-seven playoff series since moving to Denver, 19-11 series record**

When winning the first game of a playoff series.....	18-10 (15-5 as Avalanche)
When losing the first game of a playoff series .....	7-10 (4-6 as Avalanche)
When winning the first game of a playoff series (best-of-seven only) .....	16-10 (15-5 as Avalanche)
When losing the first game of a playoff series (best-of-seven only).....	6-7 (4-6 as Avalanche)
When winning the first two games of a playoff series.....	14-3 (12-1 as Avalanche)
When losing the first two games of a playoff series .....	3-7 (1-3 as Avalanche)
When splitting the first two games of a playoff series .....	8-10 (6-7 as Avalanche)
When winning the first two games of a playoff series (best-of-seven only) .....	12-3 (12-1 as Avalanche)
When losing the first two games of a playoff series (best-of-seven only).....	3-4 (1-3 as Avalanche)
When splitting the first two games of a playoff series (best-of-seven only).....	7-10 (6-7 as Avalanche)
When winning the first three games of a playoff series .....	5-0 (4-0 as Avalanche)
When losing the first three games of a playoff series.....	0-5 (0-3 as Avalanche)
When winning two of the first three games of a playoff series.....	14-7 (11-5 as Avalanche)
When losing two of the first three games of a playoff series.....	6-8 (4-3 as Avalanche)
When winning the first three games of a playoff series (best-of-seven only).....	4-0 (4-0 as Avalanche)
When losing the first three games of a playoff series (best-of-seven only) .....	0-4 (0-3 as Avalanche)
When winning two of the first three games of a playoff series (best-of-seven only).....	12-7 (11-5 as Avalanche)
When losing two of the first three games of a playoff series (best-of-seven only) .....	6-6 (4-3 as Avalanche)
When splitting the first four games of a playoff series.....	13-10 (8-5 as Avalanche)
When splitting the first four games of a playoff series (best-of-seven only).....	11-9 (8-5 as Avalanche)
Final Game of a Series (Game 5 or Game 7) .....	8-8 (4-6 as Avalanche)
Game 7 .....	6-7 (4-6 as Avalanche)

**PLAYOFF OVERTIME**

The Avalanche/Nordiques are 37-29 all-time in playoff overtime, including a 27-20 record since moving to Denver.

# INDIVIDUAL FRANCHISE PLAYOFF RECORDS

## POINTS

### MOST POINTS, CAREER

188 Joe Sakic

### MOST POINTS, PLAYOFF YEAR

34 Joe Sakic, 1996

### MOST POINTS, SERIES

- 12 Peter Forsberg, 2002 vs SJ (7 gm)
- Peter Stastny, 1982 vs Bos (7 gm)
- Joe Sakic 1997 CQF vs. Chi (6 gm)
- Joe Sakic 1999 CQF vs. SJ (6 gm)

### MOST POINTS, GAME

- 5 Peter Forsberg, April 24, 1998 vs. Edmonton (2g/3a)
- Risto Siltanen, April 14, 1987 at Hartford (5a)

## GOALS

### MOST GOALS, CAREER

84 Joe Sakic

### MOST GOALS, PLAYOFF YEAR

18 Joe Sakic, 1996

### MOST GOALS, SERIES

- 7 J. Sakic, 1996 CQF vs. Van (6 gm)
- R. Cloutier, 1982 DF vs. Bos (7 gm)

### MOST GOALS, GAME

- 3 9x (last: Valeri Kamensky, April 24, 1997 vs Chicago)

### MOST GOALS - PERIOD

- 3 Peter Forsberg, June 6, 1996 vs. Fla

### MOST POWER-PLAY GOALS, CAREER

27 Joe Sakic

### MOST PPG, PLAYOFF YEAR

- 7 Michel Goulet, 1985

### MOST POWER-PLAY GOALS, SERIES

- 4 V. Kamensky, 1997 CQF vs. Chi

### MOST POWER-PLAY GOALS, GAME

- 3 V. Kamensky, April 24, 1997 vs. Chi

### MOST GAME-WINNING GOALS, CAREER

19 Joe Sakic

### MOST GWG, PLAYOFF YEAR

- 6 Joe Sakic, 1996

### MOST GAME-WINNING GOALS, SERIES

- 3 Peter Forsberg, 2002 CSF vs. SJ
- Peter Forsberg, 2000 CSF vs. Det

### MOST OVERTIME GOALS, CAREER

8 Joe Sakic

### MOST OVERTIME GOALS, PLAYOFF YEAR

- 2 Joe Sakic, 2004
- Peter Forsberg, 2002
- Milan Hejduk, 1999
- Joe Sakic, 1996
- Peter Stastny, 1985

### MOST OVERTIME GOALS, SERIES

- 2 Joe Sakic, 2004 vs. SJ
- Milan Hejduk, 1999 vs. SJ

## ASSISTS

### MOST ASSISTS, CAREER

104 Joe Sakic

### MOST ASSISTS, PLAYOFF YEAR

19 Peter Stastny, 1985

### MOST ASSISTS, SERIES

- 10 Peter Stastny, 1985 DSF vs. Buffalo (5 games)

### MOST ASSISTS, GAME

- 5 Risto Siltanen, April 14, 1987 at Hart.

## SHOTS

### MOST SHOTS-ON-GOAL, YEAR

98 Joe Sakic, 1996

### MOST SHOTS-ON-GOAL, SERIES

34 Joe Sakic, 1996 CQF vs Van

### MOST SHOTS-ON-GOAL, GAME

- 11 C. Lemieux, May 9, 1997 at Edm
- C. Lemieux, May 8, 1996 at Chi

## PENALTY MINUTES

### MOST PENALTY MINUTES, CAREER

357 Dale Hunter

### MOST PENALTY MINUTES, YEAR

99 Basil McRae, 1987

### MOST PENALTY MINUTES, SERIES

50 B. McRae, 1987 vs. Hart. (6 gm)

### MOST PENALTY MINUTES, GAME

31 Kim Clackson, April 8, 1981 at Phi

## HAT TRICKS

### MOST HAT TRICKS, PLAYOFF YEAR

- 3 1987 (P. Stastny, M. Goulet, J. Ogrodnick)

### MOST HAT TRICKS, SERIES

- 3 1987 DSF vs Hartford (P. Stastny, M. Goulet, J. Ogrodnick)

### MOST HAT TRICKS, GAME

- 1 9x (last: Valeri Kamensky, April 24, 1997 vs. Chicago)

## FATEST GOALS

### FATEST GOAL FROM START OF GAME

0:29 W. Palement, April 16, 1982 at Bos

### FATEST GOAL BY OPPONENT, START OF GAME

0:07 Terry Murray, April 12, 1981 vs. Phi

### FATEST GOAL FROM START OF PERIOD

0:22 Dale Hunter, April 13, 1982 at Mtl

### FATEST GOAL BY OPPONENT FROM START OF PERIOD

0:07 Terry Murray, April 12, 1981 vs. Phi

### FATEST TWO GOALS, ONE PLAYER

1:12 Dale Hunter, April 10, 1982 vs Mtl

### FATEST TWO GOALS BY OPPONENT

1:04 J. Lehtinen, April 24, 2006 at Dal

### FATEST THREE GOALS, ONE PLAYER

10:54 Peter Forsberg, June 6, 1996 vs Fla

### FATEST THREE GOALS BY OPPONENT

12:37 D. Andreychuk, April 14, 2006 at Buf

## SHUTOUTS

### MOST SHUTOUTS, CAREER

18 Patrick Roy

### MOST SHUTOUTS, PLAYOFF YEAR

4 Patrick Roy, 2001

### MOST SHUTOUTS, SERIES

- 2 Patrick Roy, 2002 CSF vs. SJ (7 gm)
- Patrick Roy, 2001 F vs. NJ (7 gm)
- Patrick Roy, 2001 CSF vs. LA (7 gm)
- Patrick Roy, 2000 CF vs. Dal (7 gm)
- Patrick Roy, 1997 CQF vs Chi (6 gm)

## SAVES

### MOST SAVES, PLAYOFF YEAR

598 Patrick Roy, 1999  
Patrick Roy, 1996

### MOST SAVES, SERIES

223 Craig Anderson, 2010 CQF vs. SJS

### MOST SAVES, GAME

63 Patrick Roy, June 10, 1996 at Fla

### MOST SAVES, GAME (REGULATION ONLY)

44 Patrick Roy, May 11, 1999 at Det

### MOST SAVES, PERIOD

22 Semyon Varlamov, April 21, 2014 at Minnesota (1st)

# FRANCHISE PLAYOFF LEADERS

## GAMES PLAYED

Joe Sakic	172
Adam Foote	170
Peter Forsberg	140
Stephane Yelle	117
Milan Hejduk	112
Jon Klemm	94
Adam Deadmarsh	88
Dale Hunter	86
Alex Tanguay	83
Sandis Ozolinsh	82

## GOALS

Joe Sakic	84
Peter Forsberg	58
Michel Goulet	34
Milan Hejduk	34
Chris Drury	26
Valeri Kamensky	25
Claude Lemieux	24
Peter Stastny	24
Adam Deadmarsh	22
Anton Stastny	20

## ASSISTS

Joe Sakic	104
Peter Forsberg	101
Peter Stastny	57
Sandis Ozolinsh	47
Milan Hejduk	42
Adam Foote	35
Valeri Kamensky	35
Adam Deadmarsh	34
Anton Stastny	32
Alex Tanguay	32

## POINTS

Joe Sakic	188
Peter Forsberg	159
Peter Stastny	81
Milan Hejduk	76
Sandis Ozolinsh	65
Michel Goulet	64
Valeri Kamensky	60
Adam Deadmarsh	56
Claude Lemieux	55
Anton Stastny	52

## PENALTY MINUTES

Dale Hunter	357
Adam Foote	298
Paul Gillis	154
Peter Forsberg	145
Randy Moller	140
Basil McRae	133
Claude Lemieux	121
Wilf Paiement	114
Michel Goulet	98

## POWER-PLAY GOALS

Joe Sakic	27
Peter Forsberg	15
Michel Goulet	14
Milan Hejduk	14
Peter Stastny	11
Valeri Kamensky	10
Sandis Ozolinsh	10
Claude Lemieux	9
Adam Deadmarsh	7
Anton Stastny	7

## SHORT-HANDED GOALS

Joe Sakic	4
Brent Ashton	2
Peter Forsberg	2
Michel Goulet	2
Andre Savard	2
Dale Hunter	2

## GAME-WINNING GOALS

Joe Sakic	19
Peter Forsberg	12
Chris Drury	11
Alex Tanguay	6
Milan Hejduk	5
Dale Hunter	5
Valeri Kamensky	5
Claude Lemieux	5
Sandis Ozolinsh	4
Peter Stastny	4

## OVERTIME GOALS

Joe Sakic	8
Chris Drury	3
Peter Forsberg	3
Dale Hunter	3
Peter Stastny	3
Milan Hejduk	2

## APPEARANCES

Patrick Roy	133
Dan Bouchard	30
Mario Gosselin	29
Jose Theodore	19
David Aebischer	13
Semyon Varlamov	7
Craig Anderson	6
Stephane Fiset	6
Ron Hextall	6
Clint Malarchuk	6

## WINS

Patrick Roy	81
Mario Gosselin	16
Dan Bouchard	12
Jose Theodore	8
David Aebischer	6
John Garrett	3
Semyon Varlamov	3
Craig Anderson	2
Ron Hextall	2

## MINUTES

Patrick Roy	8245
Dan Bouchard	1808
Mario Gosselin	1753
Jose Theodore	1087
David Aebischer	697
Semyon Varlamov	432
Ron Hextall	372
Craig Anderson	366
John Garrett	323
Clint Malarchuk	283

## SHUTOUTS

Patrick Roy	18
David Aebischer	1
Craig Anderson	1
Dan Bouchard	1

## GOALS-AGAINST AVERAGE

### Minimum 10 Games

David Aebischer	2.07
Patrick Roy	2.18
Jose Theodore	3.09
Mario Gosselin	3.29
Dan Bouchard	3.32

## SAVE PERCENTAGE

### Minimum 10 Games

Patrick Roy	.922
David Aebischer	.922
Jose Theodore	.904
Mario Gosselin	.881
Dan Bouchard	.871

# SINGLE SEASON PLAYOFF LEADERS

## GAMES PLAYED

23	Rob Blake	2001
23	Greg deVries	2001
23	Chris Drury	2001
23	Adam Foote	2001
23	Milan Hejduk	2001
23	Dan Hinote	2001
23	Eric Messier	2001
23	Ville Nieminen	2001
23	Shjon Podein	2001
23	Martin Skoula	2001
23	Alex Tanguay	2001
23	Stephane Yelle	2001

## GOALS

18	Joe Sakic	1996
13	Joe Sakic	2001
13	Claude Lemieux	1997
11	Chris Drury	2001
11	Michel Goulet	1985
10	Peter Forsberg	1996
10	Valeri Kamensky	1996
9	Peter Forsberg	2002
9	Joe Sakic	2002
9	Michel Goulet	1987
9	John Ogradnick	1987

## ASSISTS

19	Peter Stastny	1985
18	Peter Forsberg	2002
17	Joe Sakic	1997
16	Milan Hejduk	2001
16	Peter Forsberg	1999
16	Joe Sakic	1996
15	Alex Tanguay	2001
14	Valeri Kamensky	1997
14	Sandis Ozolins	1996
14	Marian Stastny	1982

## POINTS

34	Joe Sakic	1996
27	Peter Forsberg	2002
26	Joe Sakic	2001
25	Joe Sakic	1997
24	Peter Forsberg	1999
23	Milan Hejduk	2001
23	Claude Lemieux	1997
23	Peter Stastny	1985
22	Valeri Kamensky	1997
22	Valeri Kamensky	1996

## PENALTY MINUTES

99	Basil McRae	1987
97	Dale Hunter	1985
73	Paul Gillis	1985
65	Paul Gillis	1987
62	Adam Foote	1997
58	Wilf Paiement	1985
56	Dale Hunter	1987
55	Claude Lemieux	1996
53	Gord Donnelly	1987
52	Dale Hunter	1982

## POWER-PLAY GOALS

7	Michel Goulet	1985
6	Joe Sakic	1996
5	Valeri Kamensky	1997
5	Joe Sakic	2001
4	S. Konowalchuk	2004
4	Joe Sakic	2002
4	Milan Hejduk	2001
4	Claude Lemieux	1997
4	Michel Goulet	1987
4	Peter Stastny	1982

## SHORT-HANDED GOALS

2	Andre Savard	1984
2	Michel Goulet	1982
1	(18) Players Tied	

## GAME-WINNING GOALS

6	Joe Sakic	1996
4	Peter Forsberg	2002
4	Peter Forsberg	2000
4	Chris Drury	1999
4	Claude Lemieux	1997
3	(3) Players Tied	

## OVERTIME GOALS

2	Joe Sakic	2004
2	Peter Forsberg	2002
2	Milan Hejduk	1999
2	Joe Sakic	1996
2	Peter Stastny	1985

## POINTS BY ROOKIE

17	Marian Stastny	1982
12	Milan Hejduk	1999
10	Nathan MacKinnon	2014
10	Ville Nieminen	2001
10	Peter Stastny	1981
8	Chris Drury	1999
7	Mark Kumpel	1985
7	Anton Stastny	1981

## APPEARANCES

23	Patrick Roy	2001
22	Patrick Roy	1996
21	Patrick Roy	2002
19	Patrick Roy	1999
17	Patrick Roy	2000
17	Patrick Roy	1997
17	Mario Gosselin	1985
11	David Aebischer	2004
11	Mario Gosselin	1987
11	Dan Bouchard	1982

## WINS

16	Patrick Roy	2001
16	Patrick Roy	1996
11	Patrick Roy	2002
11	Patrick Roy	2000
11	Patrick Roy	1999
10	Patrick Roy	1997
9	Mario Gosselin	1985
7	Mario Gosselin	1987
6	David Aebischer	2004
5	Dan Bouchard	1984

## MINUTES

1454	Patrick Roy	1996
1451	Patrick Roy	2001
1241	Patrick Roy	2002
1173	Patrick Roy	1999
1059	Mario Gosselin	1985
1039	Patrick Roy	2000
1034	Patrick Roy	1997
677	Dan Bouchard	1982
662	David Aebischer	2004
654	Mario Gosselin	1987

## SHUTOUTS

4	Patrick Roy	2001
3	Patrick Roy	2002
3	Patrick Roy	2000
3	Patrick Roy	1997
3	Patrick Roy	1996
1	Craig Anderson	2010
1	David Aebischer	2004
1	Patrick Roy	2003
1	Patrick Roy	1999
1	Dan Bouchard	1981

## GOALS-AGAINST AVERAGE

### Minimum 2 series or 10 Games

1.70	Patrick Roy	2001
1.79	Patrick Roy	2000
2.08	David Aebischer	2004
2.10	Patrick Roy	1996
2.21	Patrick Roy	1997
2.51	Patrick Roy	2002
2.66	Patrick Roy	1999
3.04	Jose Theodore	2006
3.06	Mario Gosselin	1985
3.15	Jose Theodore	2008

## SAVE PERCENTAGE

### Minimum 2 series or 10 Games

.934	Patrick Roy	2001
.932	Patrick Roy	1997
.928	Patrick Roy	2000
.922	David Aebischer	2004
.921	Patrick Roy	1996
.920	Patrick Roy	1999
.909	Patrick Roy	2002
.906	Jose Theodore	2008
.902	Jose Theodore	2006

# ALL-TIME PLAYOFF SCORING LEADERS

## PLAYOFF SCORING LEADERS

	PLAYER	GP	G	A	PTS	PIM	PP	SH	GW	OT
1	Joe Sakic	172	84	104	188	78	27	4	19	8
2	Peter Forsberg	140	58	101	159	145	15	2	12	3
3	Peter Stastny	64	24	57	81	96	11	1	4	3
4	Milan Hejduk	112	34	42	76	28	14	0	5	2
5	Sandis Ozolinsh	82	18	47	65	96	10	0	4	1
6	Michel Goulet	66	34	30	64	98	14	2	3	0
7	Valeri Kamensky	64	25	35	60	72	10	0	5	0
8	Adam Deadmarsh	88	22	34	56	94	7	0	2	0
9	Claude Lemieux	62	24	31	55	121	9	0	5	1
10	Anton Stastny	66	20	32	52	31	7	0	1	0
11	Chris Drury	80	26	24	50	22	4	0	11	3
	Alex Tanguay	83	18	32	50	28	6	0	6	1
13	Dale Hunter	86	17	29	46	357	2	2	5	3
14	Rob Blake	68	16	27	43	54	6	0	1	0
15	Adam Foote	170	7	35	42	298	2	0	1	0
16	Mike Ricci	51	9	24	33	51	3	0	2	0
17	Scott Young	51	14	18	32	26	2	1	2	1
18	Alain Cote	67	9	15	24	44	0	0	1	0
19	Wilf Paiement	45	13	10	23	114	1	0	1	1
20	Marian Stastny	29	5	17	22	7	1	0	1	0
	Stephane Yelle	117	5	17	22	56	1	1	1	1
22	Steven Reinprecht	50	10	10	20	10	0	0	2	0
23	Raymond Bourque	34	5	14	19	20	3	0	1	0
	Uwe Krupp	34	4	15	19	37	1	0	2	1
25	Paul Stastny	22	8	10	18	14	2	1	2	1
	Greg de Vries	75	6	12	18	48	0	0	1	0
27	Andrew Brunette	19	8	9	17	10	4	0	1	1
	Theoren Fleury	18	5	12	17	20	2	0	0	0
	Mario Marois	45	2	15	17	68	0	0	0	0
	Jean-Francois Sauve	29	7	10	17	10	4	0	1	0
31	Paul Gillis	35	3	13	16	154	0	0	0	0
32	Dan Hinote	69	6	9	15	63	0	1	0	0
33	Alexei Gusarov	55	0	14	14	34	0	0	0	0
	Mike Keane	63	7	7	14	50	0	0	2	1
	Robert Picard	16	2	12	14	12	1	0	0	0
	Martin Skoula	68	1	13	14	18	0	0	0	0
37	Brent Ashton	21	8	5	13	22	1	2	1	0
	John Ogradnick	13	9	4	13	6	3	0	2	0
39	Real Cloutier	23	7	5	12	20	1	0	1	0
	Jon Klemm	94	6	6	12	41	1	0	1	0
	Shjon Podein	59	8	4	12	34	0	0	2	0
42	John-Michael Liles	36	4	7	11	16	3	0	0	0
	Brad Maxwell	18	2	9	11	35	1	0	0	0
	Aaron Miller	60	3	8	11	34	0	0	0	0
	Randy Moller	48	5	6	11	138	2	0	1	0
	Risto Siltanen	16	1	10	11	10	1	0	0	0
47	Rene Corbet	29	5	5	10	31	1	0	1	0
	<b>Nathan MacKinnon</b>	<b>7</b>	<b>2</b>	<b>8</b>	<b>10</b>	<b>4</b>	<b>0</b>	<b>0</b>	<b>1</b>	<b>1</b>
	Ville Nieminen	23	4	6	10	20	3	0	1	0
50	Alain Lemieux	15	4	5	9	0	4	0	0	0
	Normand Rochefort	59	5	4	9	56	0	0	2	0
	Wojtek Wolski	15	3	6	9	4	1	0	1	0
53	Mark Kumpel	20	4	4	8	4	0	0	1	1
	Sylvain Lefebvre	71	0	8	8	55	0	0	0	0
	Eric Messier	72	3	5	8	22	0	0	0	0
	Dave Reid	35	1	7	8	6	0	0	0	0
57	Ryan O'Reilly	13	3	4	7	2	0	0	1	1
	Dave Pichette	19	2	5	7	36	1	0	1	0
	Jacques Richard	19	3	4	7	25	1	0	0	0
	Patrick Roy (G)	133	0	7	7	20	0	0	0	0
	Marek Svatos	14	2	5	7	4	0	0	1	1
	Marc Tardif	22	2	5	7	20	0	0	0	0
63	Bob Bassen	5	2	4	6	0	0	0	0	0
	Jeff Brown	14	3	3	6	2	2	0	0	0
	<b>Matt Duchene</b>	<b>8</b>	<b>0</b>	<b>6</b>	<b>6</b>	<b>2</b>	<b>0</b>	<b>0</b>	<b>0</b>	<b>0</b>
	Riku Hahl	34	2	4	6	4	0	0	0	0
	Keith Jones	13	3	3	6	17	1	0	0	0
	Jason Lafreniere	12	1	5	6	2	1	0	0	0
	Lane Lambert	13	2	4	6	30	0	0	0	0
	Claude Lapointe	11	2	4	6	16	0	0	0	0
	Curtis Leschyshyn	26	2	4	6	18	1	0	0	0
	Owen Nolan	11	3	3	6	8	0	0	0	0
	Pat Price	33	1	5	6	79	0	0	0	0
74	Dave Andreychuk	17	3	2	5	18	2	0	0	0
	Tyler Amason	10	2	3	5	2	1	0	0	0

# ALL-TIME PLAYOFF SCORING LEADERS

## PLAYOFF SCORING LEADERS

	PLAYER	GP	G	A	PTS	PIM	PP	SH	GW	OT
	Jim Dowd	9	2	3	5	20	0	1	0	0
	Steve Duchesne	6	0	5	5	6	0	0	0	0
	Eric Lacroix	24	1	4	5	25	0	0	0	0
	Jamie McGinn	7	2	3	5	2	0	0	0	0
	Basil McRae	22	4	1	5	133	0	0	1	0
	Ruslan Salei	11	1	4	5	4	1	0	0	0
	Chris Simon	23	2	3	5	56	0	0	1	0
	Ryan Smyth	8	2	3	5	2	1	0	1	0
84	Bruce Bell	16	2	2	4	21	1	0	0	0
	Bob Boughner	11	0	4	4	6	0	0	0	0
	Brett Clark	10	2	2	4	2	0	1	0	0
	Chris Dingman	16	0	4	4	14	0	0	0	0
	Steven Finn	23	0	4	4	39	0	0	0	0
	Pat Hickey	15	1	3	4	21	1	0	0	0
	Nick Holden	7	3	1	4	8	2	0	0	0
	Mike Hough	15	0	4	4	28	0	0	0	0
	Steve Konowalchuk	13	4	0	4	16	4	0	1	0
	<b>Gabriel Landeskog</b>	<b>7</b>	<b>3</b>	<b>1</b>	<b>4</b>	<b>8</b>	<b>0</b>	<b>0</b>	<b>1</b>	<b>0</b>
	Mats Sundin	6	3	1	4	6	1	0	0	0
	Blake Wesley	19	2	2	4	30	0	0	1	0
	Brandon Yip	6	2	2	4	6	0	0	0	0
97	Wendel Clark	6	1	2	3	6	0	0	0	0
	Andre Dupont	21	0	3	3	26	0	0	0	0
	Robbie Ftorek	5	1	2	3	17	1	0	0	0
	Dale Hoganson	11	0	3	3	12	0	0	0	0
	Darius Kasparaitis	21	0	3	3	18	0	0	0	0
	Ian Laperriere	19	1	2	3	46	0	0	0	0
	Jordan Leopold	7	0	3	3	0	0	0	0	0
	Cody McLeod	23	2	1	3	53	0	1	0	0
	Derek Morris	7	0	3	3	6	0	0	0	0
	PA Parenteau	7	1	2	3	2	0	0	0	0
	Andre Savard	9	3	0	3	2	0	2	1	0
	Teemu Selanne	10	0	3	3	2	0	0	0	0
	Karlis Skrastins	20	0	3	3	12	0	0	0	0
	Chris Stewart	6	3	0	3	4	0	0	1	0
	Ryan Wilson	8	0	3	3	2	0	0	0	0
	Craig Wolanin	17	2	1	3	16	0	0	0	0
113	Pierre Aubry	17	1	1	2	30	0	0	1	0
	Matthew Barnaby	11	0	2	2	27	0	0	0	0
	<b>Tyson Barrie</b>	<b>3</b>	<b>0</b>	<b>2</b>	<b>2</b>	<b>0</b>	<b>0</b>	<b>0</b>	<b>0</b>	<b>0</b>
	Bates Battaglia	7	0	2	2	4	0	0	0	0
	Bo Berglund	7	2	0	2	4	0	0	1	1
	Kyle Cumiskey	6	1	1	2	2	0	0	0	0
	Jeff Finger	5	0	2	2	4	0	0	0	0
	T.J. Galiardi	6	0	2	2	6	0	0	0	0
	Mario Gosselin (G)	29	0	2	2	4	0	0	0	0
	Dave Hannan	13	0	2	2	2	0	0	0	0
	<b>Erik Johnson</b>	<b>7</b>	<b>1</b>	<b>1</b>	<b>2</b>	<b>2</b>	<b>0</b>	<b>0</b>	<b>0</b>	<b>0</b>
	Andrei Kovalenko	10	1	1	2	4	0	0	0	0
	Antti Laaksonen	9	0	2	2	2	0	0	0	0
	Pierre Lacroix	8	0	2	2	10	0	0	0	0
	Brad Larsen	21	1	1	2	13	0	0	0	0
	Andrei Nikolishin	11	0	2	2	4	0	0	0	0
	Martin Rucinsky	6	1	1	2	4	1	0	0	0
	Warren Rychel	30	1	1	2	61	0	0	0	0
	Louis Sleigher	11	1	1	2	46	0	0	0	0
	Pierre Turgeon	5	0	2	2	6	0	0	0	0
	Brian Willisie	10	1	1	2	4	0	0	1	0
134	Craig Anderson (G)	6	0	1	1	0	0	0	0	0
	Peter Andersson	2	0	1	1	0	0	0	0	0
	Serge Aubin	22	0	1	1	10	0	0	0	0
	Andre Benoit	7	0	1	1	6	0	0	0	0
	Daniel Bouchard (G)	30	0	1	1	38	0	0	0	0
	Patrice Brisebois	9	0	1	1	4	0	0	0	0
	Mike Eagles	7	1	0	1	12	0	0	0	0
	Tom Fitzgerald	7	0	1	1	20	0	0	0	0
	Nate Guenin	7	0	1	1	4	0	0	0	0
	Ben Guite	10	1	0	1	14	0	1	0	0
	Scott Hannan	15	0	1	1	8	0	0	0	0
	Darby Hendrickson	6	1	0	1	2	0	0	0	0
	T.J. Hensick	2	0	1	1	0	0	0	0	0
	Joey Hishon	3	0	1	1	2	0	0	0	0
	David Jones	10	0	1	1	6	0	0	0	0
	Paul Kariya	1	0	1	1	0	0	0	0	0
	Janne Laukkanen	6	1	0	1	2	0	0	0	0
	Cody McCormick	4	0	1	1	7	0	0	0	0

# ALL-TIME PLAYOFF SCORING LEADERS

## PLAYOFF SCORING LEADERS

	PLAYER	GP	G	A	PTS	PIM	PP	SH	GW	OT
	Brett McLean	8	0	1	1	4	0	0	0	0
	Jeff Odgers	25	1	0	1	39	0	0	1	0
	Brad Richardson	9	1	0	1	6	0	0	0	0
	Kurt Sauer	22	1	0	1	12	0	0	0	0
	Gaston Therrien	8	0	1	1	4	0	0	0	0
	Ossi Vaananen	12	0	1	1	18	0	0	0	0
	Wally Weir	23	0	1	1	96	0	0	0	0
159	David Aebischer (G)	13	0	0	0	0	0	0	0	0
	Serge Bernier	1	0	0	0	0	0	0	0	0
	Craig Billington (G)	3	0	0	0	0	0	0	0	0
	Patrick Bordeleau	7	0	0	0	10	0	0	0	0
	Paul Carey	3	0	0	0	0	0	0	0	0
	Peter Budaj (G)	4	0	0	0	0	0	0	0	0
	Gino Cavallini	4	0	0	0	0	0	0	0	0
	Kim Clackson	5	0	0	0	33	0	0	0	0
	Marc-Andre Cliche	7	0	0	0	2	0	0	0	0
	Richard David	1	0	0	0	0	0	0	0	0
	Gilbert Delorme	2	0	0	0	5	0	0	0	0
	Gord Donnelly	14	0	0	0	53	0	0	0	0
	Shean Donovan	5	0	0	0	2	0	0	0	0
	Andre Dore	9	0	0	0	8	0	0	0	0
	Chris Durno	1	0	0	0	0	0	0	0	0
	Anders Eldebrink	1	0	0	0	0	0	0	0	0
	Stephane Fiset (G)	6	0	0	0	0	0	0	0	0
	Bob Fitchner	3	0	0	0	10	0	0	0	0
	John Garrett (G)	5	0	0	0	0	0	0	0	0
	Jean-Marc Gaulin	1	0	0	0	0	0	0	0	0
	Chris Gratton	11	0	0	0	27	0	0	0	0
	Jean Hamel	9	0	0	0	18	0	0	0	0
	Jan Hejda	7	0	0	0	6	0	0	0	0
	Matt Hendricks	6	0	0	0	0	0	0	0	0
	Ron Hextall (G)	5	0	0	0	0	0	0	0	0
	Jaroslav Hlinka	1	0	0	0	0	0	0	0	0
	Bill Huard	1	0	0	0	0	0	0	0	0
	Kerry Huffman	3	0	0	0	0	0	0	0	0
	Terry Johnson	2	0	0	0	0	0	0	0	0
	Dave Karpa	3	0	0	0	0	0	0	0	0
	Jari Kurri	4	0	0	0	0	0	0	0	0
	Rick Lapointe	3	0	0	0	0	0	0	0	0
	Paul MacDermid	3	0	0	0	2	0	0	0	0
	Clint Malarchuk (G)	7	0	0	0	15	0	0	0	0
	Brad Malone	6	0	0	0	2	0	0	0	0
	Greg Malone	2	0	0	0	0	0	0	0	0
	Jimmy Mann	18	0	0	0	82	0	0	0	0
	Bryan Marchment	7	0	0	0	4	0	0	0	0
	Brad May	3	0	0	0	0	0	0	0	0
	Chris McAllister	1	0	0	0	0	0	0	0	0
	Tony McKegney	7	0	0	0	0	0	0	0	0
	Bryan Muir	24	0	0	0	2	0	0	0	0
	Troy Murray	8	0	0	0	19	0	0	0	0
	Lee Norwood	3	0	0	0	2	0	0	0	0
	John Paddock	2	0	0	0	0	0	0	0	0
	Scott Parker	5	0	0	0	4	0	0	0	0
	Steve Patrick	3	0	0	0	6	0	0	0	0
	Scott Pearson	3	0	0	0	0	0	0	0	0
	Michel Plasse (G)	1	0	0	0	0	0	0	0	0
	Kevin Porter	4	0	0	0	0	0	0	0	0
	Kyle Quincey	6	0	0	0	8	0	0	0	0
	Yves Sarault	5	0	0	0	2	0	0	0	0
	Brent Severyn	8	0	0	0	12	0	0	0	0
	Jeff Shantz	6	0	0	0	4	0	0	0	0
	Wyatt Smith	1	0	0	0	0	0	0	0	0
	Garth Snow (G)	1	0	0	0	0	0	0	0	0
	Trevor Stienburg	1	0	0	0	0	0	0	0	0
	Ryan Stoa	1	0	0	0	2	0	0	0	0
	Maxime Talbot	7	0	0	0	4	0	0	0	0
	Jose Theodore (G)	19	0	0	0	0	0	0	0	0
	Jocelyn Thibault (G)	3	0	0	0	0	0	0	0	0
	Pascal Trepanier	2	0	0	0	0	0	0	0	0
	Darcy Tucker	6	0	0	0	2	0	0	0	0
	Radim Vrbata	9	0	0	0	0	0	0	0	0
	<b>Semyon Varlamov</b>	<b>7</b>	<b>0</b>	<b>0</b>	<b>0</b>	<b>0</b>	<b>0</b>	<b>0</b>	<b>0</b>	<b>0</b>
224	John Wensink	3	0	0	0	0	0	0	0	0



# YEAR-BY-YEAR PLAYOFF RESULTS

## 1981

### PRELIMINARY ROUND

4/8 @ PHILADELPHIA	4-6	L
4/9 @ PHILADELPHIA	5-8	L
4/11 PHILADELPHIA	2-0	W
4/12 PHILADELPHIA	4-3*	W
4/14 @ PHILADELPHIA	2-5	L

PHILADELPHIA WON BEST-OF-FIVE SERIES 3-2

## 1982

### DIVISION SEMIFINALS

4/7 @ MONTREAL	1-5	L
4/8 @ MONTREAL	3-2	W
4/10 MONTREAL	2-1	W
4/11 MONTREAL	2-6	L
4/13 @ MONTREAL	3-2*	W

QUEBEC WON BEST-OF-FIVE SERIES 3-2

### DIVISION FINALS

4/15 @ BOSTON	3-4	L
4/16 @ BOSTON	4-8	L
4/18 BOSTON	3-2*	W
4/19 BOSTON	7-2	W
4/21 @ BOSTON	4-3	W
4/23 BOSTON	5-6*	L
4/25 @ BOSTON	2-1	W

QUEBEC WON BEST-OF-SEVEN SERIES 4-3

### WALES CONFERENCE FINALS

4/27 @ NY ISLANDERS	1-4	L
4/29 @ NY ISLANDERS	2-5	L
5/1 NY ISLANDERS	4-5*	L
5/4 NY ISLANDERS	2-4	L

NEW YORK WON BEST-OF-SEVEN SERIES 4-0

## 1983

### DIVISION SEMIFINALS

4/5 @ BOSTON	3-4*	L
4/7 @ BOSTON	2-4	L
4/9 BOSTON	2-1	W
4/10 BOSTON	1-2	L

BOSTON WON BEST-OF-FIVE SERIES 3-1

## 1984

### DIVISION SEMIFINALS

4/4 @ BUFFALO	3-2	W
4/5 @ BUFFALO	6-2	W
4/7 BUFFALO	4-1	W

QUEBEC WON BEST-OF-FIVE SERIES 3-0

### DIVISION FINALS

4/12 MONTREAL	4-2	W
4/13 MONTREAL	1-4	L
4/15 @ MONTREAL	1-2	L
4/16 @ MONTREAL	4-3*	W
4/18 MONTREAL	0-4	L
4/20 @ MONTREAL	3-5	L

MONTREAL WON BEST-OF-SEVEN SERIES 4-2

## 1985

### DIVISION SEMIFINALS

4/10 BUFFALO	5-2	W
4/11 BUFFALO	3-2	W
4/13 @ BUFFALO	4-6	L
4/14 @ BUFFALO	4-7	L
4/16 BUFFALO	6-5	W

QUEBEC WON BEST-OF-FIVE SERIES 3-2

### DIVISION FINALS

4/18 @ MONTREAL	2-1*	W
4/21 @ MONTREAL	6-4	L
4/23 MONTREAL	7-6*	W
4/25 MONTREAL	1-3	L
4/27 @ MONTREAL	5-1	W
4/30 MONTREAL	2-5	L
5/2 @ MONTREAL	3-2*	W

QUEBEC WON BEST-OF-SEVEN SERIES 4-3

### WALES CONFERENCE FINALS

5/5 PHILADELPHIA	2-1*	W
5/7 PHILADELPHIA	2-4	L
5/9 @ PHILADELPHIA	2-4	L
5/12 @ PHILADELPHIA	5-3	W
5/14 PHILADELPHIA	1-2	L
5/16 @ PHILADELPHIA	0-3	L

PHILADELPHIA WON BEST-OF-SEVEN 4-2

## 1986

### DIVISION SEMIFINALS

4/9 HARTFORD	2-3*	L
4/10 HARTFORD	1-4	L
4/12 @ HARTFORD	4-9	L

HARTFORD WON BEST-OF-FIVE SERIES 3-0

## 1987

### DIVISION SEMIFINALS

4/8 @ HARTFORD	2-3*	L
4/9 @ HARTFORD	4-5	L
4/11 HARTFORD	5-1	W
4/12 HARTFORD	4-1	W
4/14 @ HARTFORD	7-5	W
4/16 HARTFORD	5-4*	W

QUEBEC WON BEST-OF-SEVEN SERIES 4-2

### DIVISION FINALS

4/20 @ MONTREAL	7-5	W
4/22 @ MONTREAL	2-1	W
4/24 MONTREAL	2-7	L
4/26 MONTREAL	2-3*	L
4/28 @ MONTREAL	2-3	L
4/30 MONTREAL	3-2	W
5/2 @ MONTREAL	3-5	L

MONTREAL WON BEST-OF-SEVEN SERIES 4-3

## 1993

### DIVISION SEMIFINALS

4/18 MONTREAL	3-2*	W
4/20 MONTREAL	4-1	W
4/22 @ MONTREAL	1-2*	L
4/24 @ MONTREAL	2-3	L
4/26 MONTREAL	4-5*	L
4/28 @ MONTREAL	2-6	L

MONTREAL WON BEST-OF-SEVEN SERIES 4-2

## 1995

### CONFERENCE QUARTERFINALS

5/6 NY RANGERS	5-4	W
5/8 NY RANGERS	3-8	L
5/10 @ NY RANGERS	3-4	L
5/12 @ NY RANGERS	2-3*	L
5/14 NY RANGERS	4-2	W
5/16 @ NY RANGERS	2-4	L

NEW YORK WON BEST-OF-SEVEN SERIES 4-2

## 1996

### CONFERENCE QUARTERFINALS

4/16 VANCOUVER	5-2	W
4/18 VANCOUVER	4-5	L
4/20 @ VANCOUVER	4-0	W
4/22 @ VANCOUVER	3-4	L
4/25 VANCOUVER	5-4*	W
4/27 @ VANCOUVER	3-2	W

COLORADO WON BEST-OF-SEVEN SERIES 4-2

### CONFERENCE SEMIFINALS

5/2 CHICAGO	2-3*	L
5/4 CHICAGO	5-1	W
5/6 @ CHICAGO	3-4*	L
5/8 @ CHICAGO	3-2*	W
5/11 CHICAGO	4-1	W
5/13 @ CHICAGO	4-3*	W

COLORADO WON BEST-OF-SEVEN SERIES 4-2

### WESTERN CONFERENCE FINALS

5/19 @ DETROIT	3-2*	W
5/21 @ DETROIT	3-0	W
5/23 DETROIT	4-6	L
5/25 DETROIT	4-2	W
5/27 @ DETROIT	2-5	L
5/29 DETROIT	4-1	W

COLORADO WON BEST-OF-SEVEN SERIES 4-2

### STANLEY CUP CHAMPIONSHIP

6/4 FLORIDA	3-1	W
6/6 FLORIDA	8-1	W
6/8 @ FLORIDA	3-2	W
6/10 @ FLORIDA	1-0*	W

COLORADO WON BEST-OF-SEVEN SERIES 4-0

## 1997

### CONFERENCE QUARTERFINALS

4/16 CHICAGO	6-0	W
4/18 CHICAGO	3-1	W
4/20 @ CHICAGO	3-4*	L
4/22 @ CHICAGO	3-6	L
4/24 CHICAGO	7-0	W
4/26 @ CHICAGO	6-3	W

COLORADO WON BEST-OF-SEVEN SERIES 4-2

### CONFERENCE SEMIFINALS

5/2 EDMONTON	5-1	W
5/4 EDMONTON	4-1	W
5/7 @ EDMONTON	3-4	L
5/9 @ EDMONTON	3-2*	W
5/11 EDMONTON	4-3	W

COLORADO WON BEST-OF-SEVEN SERIES 4-1

### WESTERN CONFERENCE FINALS

5/15 DETROIT	2-1	W
5/17 DETROIT	2-4	L
5/19 @ DETROIT	1-2	L
5/22 @ DETROIT	0-6	L
5/24 DETROIT	6-0	W
5/26 @ DETROIT	1-3	L

DETROIT WON BEST-OF-SEVEN SERIES 4-2

## 1998

### CONFERENCE QUARTERFINALS

4/22 EDMONTON	2-3	L
4/24 EDMONTON	5-2	W
4/26 @ EDMONTON	5-4*	W
4/28 @ EDMONTON	3-1	W
4/30 EDMONTON	1-3	L
5/2 @ EDMONTON	0-2	L
5/4 EDMONTON	0-4	L

EDMONTON WON BEST-OF-SEVEN SERIES 4-3

## 1999

### CONFERENCE QUARTERFINALS

4/24 @ SAN JOSE	3-1	W
4/26 @ SAN JOSE	2-1*	W
4/28 SAN JOSE	2-4	L
4/30 SAN JOSE	3-7	L
5/1 SAN JOSE	6-2	W
5/3 @ SAN JOSE	3-2*	W

COLORADO WON BEST-OF-SEVEN SERIES 4-2

### CONFERENCE SEMIFINALS

5/7 DETROIT	2-3*	L
5/9 DETROIT	0-4	L
5/11 @ DETROIT	5-3	W
5/13 @ DETROIT	6-2	W
5/16 DETROIT	3-0	W
5/18 @ DETROIT	5-2	W

COLORADO WON BEST-OF-SEVEN SERIES 4-2

### WESTERN CONFERENCE FINALS

5/22 @ DALLAS	2-1	W
5/24 @ DALLAS	2-4	L
5/26 DALLAS	0-3	L
5/28 DALLAS	3-2*	W
5/30 @ DALLAS	7-5	W
6/1 DALLAS	1-4	L
6/3 @ DALLAS	1-4	L

DALLAS WON BEST-OF-SEVEN SERIES 4-3

## YEAR-BY-YEAR PLAYOFF RESULTS

## 2000

## CONFERENCE QUARTERFINALS

4/13	PHOENIX	6-3	W
4/15	PHOENIX	3-1	W
4/17	@PHOENIX	4-2	W
4/19	@PHOENIX	2-3	L
4/21	PHOENIX	2-1	W

COLORADO WON BEST-OF-SEVEN SERIES 4-1

## CONFERENCE SEMIFINALS

4/27	DETROIT	2-0	W
4/29	DETROIT	3-1	W
5/1	@DETROIT	1-3	L
5/3	@DETROIT	3-2*	W
5/5	DETROIT	4-2	W

COLORADO WON BEST-OF-SEVEN SERIES 4-1

## WESTERN CONFERENCE FINALS

5/13	@DALLAS	2-0	W
5/15	@DALLAS	2-3	L
5/19	DALLAS	2-0	W
5/21	DALLAS	1-4	L
5/23	@DALLAS	2-3*	L
5/25	DALLAS	2-1	W
5/27	@DALLAS	2-3	L

DALLAS WON BEST-OF-SEVEN SERIES 4-3

## 2001

## CONFERENCE QUARTERFINALS

4/12	VANCOUVER	5-4	W
4/14	VANCOUVER	2-1	W
4/16	@VANCOUVER	4-3*	W
4/18	@VANCOUVER	5-1	W

COLORADO WON BEST-OF-SEVEN SERIES 4-0

## CONFERENCE SEMIFINALS

4/26	LOS ANGELES	3-4*	L
4/28	LOS ANGELES	2-0	W
4/30	@LOS ANGELES	4-3	W
5/2	@LOS ANGELES	3-0	W
5/4	LOS ANGELES	0-1	L
5/6	@LOS ANGELES	0-1*	L
5/9	LOS ANGELES	5-1	W

COLORADO WON BEST-OF-SEVEN SERIES 4-3

## WESTERN CONFERENCE FINALS

5/12	ST. LOUIS	4-1	W
5/14	ST. LOUIS	4-2	W
5/16	@ST. LOUIS	3-4*	L
5/18	@ST. LOUIS	4-3*	W
5/21	ST. LOUIS	2-1*	W

COLORADO WON BEST-OF-SEVEN SERIES 4-1

## STANLEY CUP CHAMPIONSHIP

5/26	NEW JERSEY	4-0	W
5/29	NEW JERSEY	1-2	L
5/31	@NEW JERSEY	3-1	W
6/2	@NEW JERSEY	2-3	L
6/4	NEW JERSEY	1-4	L
6/7	@NEW JERSEY	4-0	W
6/9	NEW JERSEY	3-1	W

COLORADO WON BEST-OF-SEVEN SERIES 4-3

## 2002

## CONFERENCE QUARTERFINALS

4/18	LOS ANGELES	4-3	W
4/20	LOS ANGELES	5-3	W
4/22	@LOS ANGELES	1-3	L
4/23	@LOS ANGELES	1-0	W
4/25	LOS ANGELES	0-1*	L
4/27	@LOS ANGELES	1-3	L
4/29	LOS ANGELES	4-0	W

COLORADO WON BEST-OF-SEVEN SERIES 4-3

## CONFERENCE SEMIFINALS

5/1	SAN JOSE	3-6	L
5/4	SAN JOSE	8-2	W
5/6	@SAN JOSE	4-6	L
5/8	@SAN JOSE	4-1	W
5/11	SAN JOSE	3-5	L
5/13	@SAN JOSE	2-1*	W
5/15	SAN JOSE	1-0	W

COLORADO WON BEST-OF-SEVEN SERIES 4-3

## WESTERN CONFERENCE FINALS

5/18	@DETROIT	3-5	L
5/20	@DETROIT	4-3*	W
5/22	DETROIT	1-2*	L
5/25	DETROIT	3-2	W
5/27	@DETROIT	2-1*	W
5/29	DETROIT	0-2	L
5/31	@DETROIT	0-7	L

DETROIT WON BEST-OF-SEVEN SERIES 4-3

## 2003

## CONFERENCE QUARTERFINALS

4/10	MINNESOTA	2-4	L
4/12	MINNESOTA	3-2	W
4/14	@MINNESOTA	3-0	W
4/16	@MINNESOTA	3-1	W
4/19	MINNESOTA	2-3	L
4/21	@MINNESOTA	2-3*	L
4/22	MINNESOTA	2-3*	L

MINNESOTA WON BEST-OF-SEVEN SERIES 4-3

## 2004

## CONFERENCE QUARTERFINALS

4/7	DALLAS	3-1	W
4/9	DALLAS	5-2	W
4/12	@DALLAS	3-4*	L
4/14	@DALLAS	3-2*	W
4/17	DALLAS	5-1	W

COLORADO WON BEST-OF-SEVEN SERIES 4-1

## CONFERENCE SEMIFINALS

4/22	@SAN JOSE	2-5	L
4/24	@SAN JOSE	1-4	L
4/26	SAN JOSE	0-1	L
4/28	SAN JOSE	1-0*	W
5/1	@SAN JOSE	2-1*	W
5/4	SAN JOSE	1-3	L

SAN JOSE WON BEST-OF-SEVEN SERIES 4-2

## 2006

## CONFERENCE QUARTERFINALS

4/22	@DALLAS	5-2	W
4/24	@DALLAS	5-4*	W
4/26	DALLAS	4-3*	W
4/28	DALLAS	1-4	L
4/30	@DALLAS	3-2*	W

COLORADO WON BEST-OF-SEVEN SERIES 4-1

## CONFERENCE SEMIFINALS

5/5	@ANAHEIM	0-5	L
5/7	@ANAHEIM	0-3	L
5/9	ANAHEIM	3-4*	L
5/11	ANAHEIM	1-4	L

ANAHEIM WON BEST-OF-SEVEN SERIES 4-0

## 2008

## CONFERENCE QUARTERFINALS

4/9	@MINNESOTA	3-2*	W
4/11	@MINNESOTA	2-3*	L
4/14	MINNESOTA	2-3*	L
4/15	MINNESOTA	5-1	W
4/17	@MINNESOTA	3-2	W
4/19	MINNESOTA	2-1	W

COLORADO WON BEST-OF-SEVEN SERIES 4-2

## CONFERENCE SEMIFINALS

4/24	@DETROIT	3-4	L
4/26	@DETROIT	1-5	L
4/29	DETROIT	3-4	L
5/1	DETROIT	2-8	L

DETROIT WON BEST-OF-SEVEN SERIES 4-0

## 2010

## CONFERENCE QUARTERFINALS

4/14	@SAN JOSE	2-1	W
4/16	@SAN JOSE	5-6*	L
4/18	SAN JOSE	1-0*	W
4/20	SAN JOSE	1-2*	L
4/22	@SAN JOSE	0-5	L
4/24	SAN JOSE	2-5	L

SAN JOSE WON BEST-OF-SEVEN SERIES 4-2

## 2014

## FIRST ROUND

4/17	MINNESOTA	5-4*	W
4/19	MINNESOTA	4-2	W
4/21	@MINNESOTA	0-1*	L
4/24	@MINNESOTA	1-2	L
4/26	MINNESOTA	4-3*	W
4/28	@MINNESOTA	2-5	L
4/30	MINNESOTA	4-5*	L

MINNESOTA WON BEST-OF-SEVEN SERIES 4-3

\*OVERTIME DECISION

## MOST SAVES BY AVALANCHE GOALTENDER, SINGLE PLAYOFF GAME

Sv	Goaltender	Date	Opponent	Result
63	Patrick Roy	June 10, 1996	at Florida	W, 1-0 3OT
56	Patrick Roy	May 16, 2001	at St. Louis	L, 3-4 2OT
53	Patrick Roy	April 20, 1997	at Chicago	L, 3-4 2OT
51	Craig Anderson	April 18, 2010	vs. San Jose	W, 1-0 OT
50	Jose Theodore	April 30, 2006	at Dallas	W, 3-2 OT



# MISCELLANEOUS



## **AVALANCHE COMMUNICATIONS**

### **COMMUNICATIONS STAFF**

**Jean Martineau** – Senior V.P. of Communications & Team Services, Jean.Martineau@ColoradoAvalanche.com, (303) 405-6005

**Brendan McNicholas** – Executive Director of Media Services, Brendan.McNicholas@ColoradoAvalanche.com, (303) 405-6010

**Danielle Bernstein** – Media Relations Assistant, Danielle.Bernstein@ColoradoAvalanche.com, (303) 405-6053

### **WEBSITE CONTACT**

**Ron Knabenbauer** – Website Coordinator, Ron.Knabenbauer@ColoradoAvalanche.com, (303) 405-6006

### **IMPORTANT PHONE NUMBERS**

**Pepsi Center:** (303) 405-1100; **PR Fax (Arena):** (303) 893-0614; **Press Box:** (303) 575-1926

**INTERVIEWS:** Media requesting access to players or staff for interviews must contact Jean Martineau or Brendan McNicholas of the Avalanche Communications Department.

**CREDENTIALS:** Credential requests must go through Danielle Bernstein of the Avalanche Communications Department. Single-game credentials will be granted to NHL accredited media with a written request submitted no later than 24 hours prior to game time. Full-season credentials will be granted only to those representing NHL accredited media who cover the Avalanche on a regular daily basis. All credentials are issued at the sole discretion of the Colorado Avalanche Hockey Club. Freelance writers and photographers requesting credentials will only be considered if they have provided a written verification of assignment. Credentials requested for those representing internet websites will only be considered if that website is affiliated with an accredited print, radio or television media outlet. In addition, the Avalanche does not credential "bloggers" unless they are affiliated with a traditional media outlet and does not credential online-only radio stations.

**MEDIA ENTRANCE:** Members of the working media enter Pepsi Center through the media entrance located inside the loading dock.

**MEDIA PARKING:** Media parking is available on a limited basis. Contact a member of the Avalanche communications staff for more information.

**PRESS ROOM/PHOTO DARK ROOM:** The working media room is located at ice level near the bottom of the press elevators. Access to the working media room is reserved for those members of the media filing reports for daily newspapers or news outlets. The Avalanche will rely on members to maintain a courteous, professional atmosphere in the working media room. No smoking is allowed in working media areas at any time.

**PRESS SEATING:** Press seating at Pepsi Center is assigned and is located on press level (level P). The elevator is located near the press room on the north side of the arena.

**PRESS DINING ROOM:** The media dining area is located on ice level near the Nuggets locker room. Food and beverages will be available to the working media beginning two hours prior to game time.

**PHOTOGRAPHERS:** Only those photographers on assignment will be allowed access to designated photography locations at rink level and in overhead positions. Spaces are reserved for local dailies, wire service photographers and visiting team photographers or photographers representing national media. Photography positions will be assigned by the Avalanche Communications Department. Photographers should check for location assignments in the press room before the game. Because of limited photography locations, it is not possible to accommodate freelance photographers. Photographers who are not assigned to ice-level positions may not shoot or stand in these areas.

**DRESSING ROOMS:** The dressing rooms will be open after the game to working media. The officials' dressing room is off limits to the media per NHL rules.

**WIRELESS INTERNET:** Wireless internet is available in the press box and media work room. Access passwords will be posted in the media room and the press box.

**AVALANCHE PRACTICE FACILITY:** During non-game days, the Avalanche practice at the South Suburban Family Sports Center, located in southeast Denver near the intersection of Arapahoe Road and Peoria Road (6901 South Peoria Street, Englewood, CO 80112)...From Denver International Airport take I-70 West to I-225 South...I-225 to I-25 South...exit Arapahoe Road and go left... travel for two miles to Peoria...make a right onto Peoria...facility is two blocks on the right...media may enter through the main entrance on the south end of the facility.

## AVALANCHE BROADCAST TEAM



Seen in more than three million homes in a 10 state territory, Altitude is the television home of the Denver Nuggets, Colorado Avalanche, Colorado Mammoth, Colorado Rapids, Denver Outlaws, University of Denver sports (including hockey, basketball, soccer, volleyball, gymnastics and lacrosse), University of Colorado and Air

Force Academy weekly shows, CHSAA High School Football Game of the Week, as well as other local and regional sports, entertainment and public service programming. A full list of Altitude programming and other information can be found at [www.altitudesports.com](http://www.altitudesports.com)



**MICHAEL HAYNES**  
TELEVISION PLAY-BY-PLAY  
ANNOUNCER



**PETER McNAB**  
TELEVISION COLOR  
ANALYST



**MARC MOSER**  
RADIO PLAY-BY-PLAY  
ANNOUNCER



**KYLE KEEFFE**  
HOST



**LAUREN GARDNER**  
SIDELINE REPORTER/  
HOST



**MARK RYCROFT**  
HOST

## ALTITUDE SPORTS RADIO

Altitude 950 (AM 950) is the Colorado Avalanche's flagship station in Denver. Select games will also air on FM 92.5 The Wolf. Altitude 950 is also the radio home of the Denver Nuggets and the Colorado Avalanche. The station provides local and national sports talk content along the Front Range on AM 950 and worldwide on [altitude950.com](http://altitude950.com).

Altitude 950 also broadcasts Avalanche games on its radio affiliates outside of the Denver metro area, including the following stations:

KRWZ 950 AM  
KWOF 92.5 FM

Denver, CO  
Denver, CO – The Wolf  
(Combination Night Radio)  
Pepsi Center In-House Signal  
Colorado Springs, CO  
Wray, CO  
Sterling, CO  
Grand Junction, CO  
Silt, CO

KNFO 106.1 FM  
KRSJ 100.5 FM  
KIUP 930 AM  
KAVP 1450 AM  
KSIR 1010 AM  
KBFS 1450 AM  
KYDT 103.1 FM  
KGGG 1340 AM

Mountain Towns, CO  
Durango, CO  
Durango, CO  
Montrose, CO  
Fort Morgan, CO  
Sundance, SD, WY  
Sundance, SD, WY  
Garden City, KS

A full list of the Altitude Radio Network's 2017-2018 affiliates can be found at [www.altitude950.com](http://www.altitude950.com) and [www.coloradoavalanche.com](http://www.coloradoavalanche.com).

## ALTITUDE EXECUTIVES

Kenny Miller	Executive Vice President & General Manager/Executive Producer
Phillip Mallios	Sr. Vice President – Affiliate Sales & Marketing
David Zur	Sr. Vice President – Operations & Engineering
Dave Fleck	Sr. Vice President – Partnership Marketing & Media Sales
Billi Capra	Vice President of Broadcast Services
Michael Ceilley	Vice President of Strategic Partnerships & Digital Sales
Doug Menzies	Senior Producer/ Director – Avalanche
Scott Bay	Senior Producer/ Director – Nuggets
Jason Kosmicki	Executive Producer, Altitude Radio Network

MISCELLANEOUS



*Kroenke Sports & Entertainment*

**MEMORIES ARE PLAYED HERE.**

Kroenke Sports & Entertainment is committed to providing world class sports and entertainment for both live and broadcast audiences.

We will welcome fans into our venues as family, providing respect and care from the purchase of a ticket, to the drive home.

We will celebrate the best in sport and entertainment by recognizing the diversity and human spirit around us, and by working within our community to improve the lives of all those within the community.

We will strive to perform this mission within a viable and self-sustaining business model.

MISCELLANEOUS



**JIM MARTIN**  
PRESIDENT &  
CHIEF EXECUTIVE OFFICER



**MATT HUTCHINGS**  
EXECUTIVE VICE PRESIDENT &  
CHIEF OPERATING OFFICER



**BEN BOYLAN**  
EXECUTIVE VICE PRESIDENT  
PARTNERSHIP MARKETING &  
MEDIA SALES



**BRUCE GLAZER**  
EXECUTIVE VICE PRESIDENT &  
CHIEF FINANCIAL OFFICER



**KEN MILLER**  
EXECUTIVE VICE PRESIDENT & GENERAL  
MANAGER/EXECUTIVE OFFICER, ALTITUDE  
SPORTS & ENTERTAINMENT



**STEPHEN STIENEKER**  
EXECUTIVE VICE PRESIDENT &  
GENERAL COUNSEL



**DECLAN BOLGER**  
SENIOR VICE PRESIDENT, MARKETING &  
CHIEF MARKETING OFFICER



**DAVID BURKE**  
SENIOR VICE PRESIDENT &  
CHIEF TICKETING OFFICER



**BRENDA EGGER**  
SENIOR VICE PRESIDENT,  
GENERAL MANAGER, RADIO



**DAVE JOLETTE**  
SENIOR VICE PRESIDENT,  
VENUE OPERATIONS



**BILLI CAPRA**  
VICE PRESIDENT,  
BROADCAST SERVICES

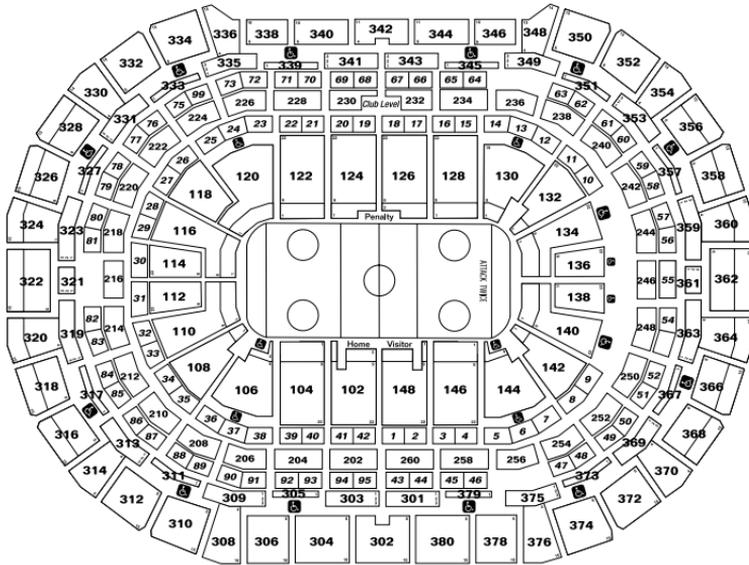


**TOMAGO COLLINS**  
VICE PRESIDENT,  
COMMUNICATIONS



**DEB DOWLING-CANINO**  
VICE PRESIDENT, COMMUNITY RELATIONS  
& FAN DEVELOPMENT

# PEPSI CENTER MAP/AVS IN THE COMMUNITY



MISCELLANEOUS

## GIVING BACK TO OUR COMMUNITY

The Colorado Avalanche is committed to improving the lives of families and children in Colorado through a comprehensive program of education, health & fitness, community initiatives and special events. Our players, coaches and staff are active participants in the community, dedicating many off-the-ice hours

to visiting schools, hosting youth hockey clinics, lifting the spirits of young patients in the hospital and attending fundraising events that benefit Kroenke Sports Charities. Since arriving in Denver in 1995, the Colorado Avalanche Charity Fund has made donations in excess of \$16 million to local charities throughout Colorado.

## COMMUNITY RELATIONS

The Colorado Avalanche is proud to support a number of youth programs that focus on education, health & fitness and teamwork. Every year, players and coaches can be found in the classroom using hockey principles to keep students excited about learning. The team is also committed to helping children with health and athletic programs by having the players and coaches share their knowledge about fitness, nutrition and hockey skills.

**The education, health & fitness and athletic programs of the Colorado Avalanche include:**

- Av for a Day
- Break the Ice
- Denver Prep League
- Floor Hockey
- Future Goals
- NHL Green
- Olympics Clinic
- Playworks League
- Team Fit

For more information on the Avalanche's community programs, visit [www.coloradoavalanche.com](http://www.coloradoavalanche.com).

## KROENKE SPORTS CHARITIES EVENTS

- Colorado Avalanche Charity Golf Classic - 9.12.17
- Mile High Dreams Gala - 11.15.17
- Children's Hospital Colorado Visit - 12.15.17
- Avalanche Charity Brunch hosted by Avs Better Halves - 3.11.18

Proceeds from all special events benefit Kroenke Sports Charities, which supports education, health & fitness initiatives for children and families. For more information about events, contact (303) 405-1325 or visit [www.coloradoavalanche.com](http://www.coloradoavalanche.com)

## HOCKEY TOURNAMENTS

- Avalanche Alumni Open: Adult Hockey Tournament
- Quebec International Pee Wee Qualifier & Tournament

## SIGNATURE COMMUNITY PARTNERS

- Colorado Adaptive Sports Foundation
- Denver Public Schools
- Gold Crown Foundation
- Special Olympics Colorado

# SEASON SCHEDULE

## OCTOBER

SUN	MON	TUE	WED	THU	FRI	SAT
	1	2	3	4 ALT 5:00 NYR	5	6 ALT 12:00pm NJ
8 ALT 11:00am BOS	9	10 BOS	11 BOS	12	13 ANA	14 DAL
15	16 NSH	17	18	19 STL	20	21
22	23 DAL	24	25	26	27 VGG	28 CHI
29	30	31	HOME	AWAY	NHL GLOBAL SERIES STOCKHOLM, SWEDEN	

## NOVEMBER

SUN	MON	TUE	WED	THU	FRI	SAT
				1 ALT 7:00 CAR	2	3 ALT 5:00 PHI
4 ALT 4:00 NYI	5	6	7	8	9	10 ALT 12:00pm OTT
11	12	13	14	15	16 ALT 7:00 WAS	17 ALT 6:00 NSH
18	19 ALT 4:00 DET	20	21	22 ALT 7:00 DAL	23	24 ALT 2:00 MIN
25	26	27	28 ALT 7:30 WPG	29	30	31 ALT 8:00 CGY

## DECEMBER

ALL TIMES ARE MOUNTAIN AND ARE SUBJECT TO CHANGE.

SUN	MON	TUE	WED	THU	FRI	SAT
					1 ALT 7:00 NJ	2
3 ALT 6:00 DAL	4	5 ALT 7:00 BUF	6	7 ALT 5:30 TB	8	9 ALT 5:00 FLA
10	11 ALT 5:00 PIT	12 ALT 5:00 WAS	13	14 ALT 7:00 FLA	15	16 ALT 7:00 TB
17	18 ALT 7:00 PIT	19	20	21 ALT 8:30 LA	22	23 ALT 6:00 ARI
24	25	26	27 ALT 7:00 ARI	28	29 ALT 7:00 TOR	30
31 ALT 6:00 NYI						

## JANUARY

SUN	MON	TUE	WED	THU	FRI	SAT
		1 ALT 7:00 WPG	2	3 ALT 7:00 CBJ	4	5 ALT 7:00 MIN
6	7	8	9	10	11	12 ALT 7:00 DAL
13	14	15 ALT 7:00 ANA	16	17 ALT 7:00 SJ	18	19 ALT 7:00 NYR
20	21 ALT 5:00 TOR	22 ALT 5:30 MTL	23	24 ALT 6:00 STL	25	26 NHL ALL-STAR WEEKEND
27	28 NHL ALL-STAR WEEKEND	29	30 ALT 8:00 VAN	31		

## FEBRUARY

LISTEN TO AVALANCHE GAMES ON 950AM

SUN	MON	TUE	WED	THU	FRI	SAT
				1 ALT 7:00 EDM	2 ALT 2:00 WPG	3
4	5 ALT 7:00 SJ	6	7	8 ALT 6:00 STL	9 ALT 5:00 CAR	10
11 ALT 5:00 BUF	12	13	14 ALT 7:30 MTL	15	16 ALT 8:00 WPG	17
18 ALT 7:00 EDM	19	20 ALT 8:00 VAN	21	22 ALT 7:00 EDM	23	24 ALT 2:00 CGY
25	26 ALT 7:00 VAN	27	28 ALT 7:30 CGY	29	30	31

## MARCH

SUN	MON	TUE	WED	THU	FRI	SAT
				1 ALT 7:00 MIN	2	3
4 ALT 7:00 NSH	5	6 ALT 6:30 CHI	7	8 ALT 5:00 CBJ	9	10 ALT 7:00 ARI
11	12	13 ALT 6:30 MIN	14	15 ALT 2:00 STL	16	17 ALT 7:00 NSH
18 ALT 7:00 DET	19	20 ALT 6:30 CHI	21	22 ALT 7:00 LA	23	24 ALT 1:00 VGG
25	26 ALT 8:00 VGG	27	28 ALT 8:00 PHI	29	30 ALT 7:00 CHI	31

## APRIL

SUN	MON	TUE	WED	THU	FRI	SAT
1 ALT 7:00 ANA	2 ALT 8:30 LA	3	4	5 ALT 8:30 SJ	6	7 ALT 7:00 STL

### HOME PRESEASON GAMES

Tuesday Sept. 19 vs. VGG 7:00pm  
Thursday Sept. 21 vs. DAL 7:00pm  
Sunday Sept. 24 vs. MIN 7:00pm

## TO PURCHASE AVALANCHE TICKETS

**IN PERSON** AT THE PEPSI CENTER BOX OFFICE  
Monday-Friday: 10:00am - 6:00pm  
Saturday: 10:00am - 3:00pm

**BY PHONE** AT 303.893.TIXS

**ONLINE** AT [WWW.ALTITUDETICKETS.COM](http://WWW.ALTITUDETICKETS.COM)



ALT = ALTITUDE SPORTS & ENTERTAINMENT  
ALT2 = VISIT [WWW.ALTITUDESPORTS.COM](http://WWW.ALTITUDESPORTS.COM) FOR CHANNEL NUMBERS

Check local listings with your cable or satellite provider. Programming subject to change.

CENTURYLINK = CH 690 & HD 1690  
COMCAST = CH 25 & HD 725  
DIRECTV = CH 681  
DISH = CH 413



SEASON SCHEDULE



# Altitude sports

*Mike Haynes*

*Peter McNab*



## YOUR TV HOME OF THE COLORADO AVALANCHE

Televising 81 games throughout the regular season  
with pre and post game shows for every game.

COMCAST CH 25 & 725    DISH CH 413  
DIRECTV CH 681    CENTURYLINK CH 690 & HD 1690

 [TWITTER.COM/ALTITUDETV](https://twitter.com/ALTITUDETV)

 [FACEBOOK.COM/ALTITUDETV](https://facebook.com/ALTITUDETV)

**PROUD PARTNER**  
**OF THE**  
**COLORADO**  
**AVALANCHE.**



**INTRODUCING PEPSI® ZERO SUGAR**  
**ZERO CALORIES. MAX TASTE.**

PEPSI, PEPSI ZERO SUGAR AND THE PEPSI GLOBE ARE REGISTERED  
TRADEMARKS OF PEPSICO, INC.